

MIKE ANDERSON WELCOMING PRESS CONFERENCE



Table of Contents

This is Arkansas Basketball	
Quick Facts	3
Television Roster	
Roster	5
Bud Walton Arena	
Razorback Nation	8-9
Game Day	10-11
Tradition	12-13
1994 National Champions	14-15
Fastest 40 Minutes	
Strength & Conditioning	18-19
Facilities	20-21
Proposed Practice Facility	22-23
Museum	24-25
Community Service	26-27
Academic Support	
Nike	
In the NBA	
Media Attention	34-35
SEC on ESPN	36-37
Fayetteville	38-39
Campus Life	
Cheer/Pom Squads	42
Razorback Coaches	
Head Coach Mike Anderson	44-48
Assoc. Head Coach Melvin Watl	kins 49
Asst. Coach Matt Zimmerman	50
Asst. Coach TJ Cleveland	
Dir. of Operations Jeff Daniels	
Dir. of S-A Sup. Scotty Thurma	ın 52
Video Coor. Mike Anderson Jr.	
Strength Coach David Deets	
Support Staff	54-56

2011-12 Razorbacks	
Kikko Haydar	58-60
Julysses Nobles	
Marshawn Powell	
Michael Sanchez	
Rickey Scott	
Mardracus Wade	
Marvell Waithe	
Devonta Abron, Charlie Hende	
Rashad Madden, Hunter Mickel	
Davion Spivey, Matt Thomps	
BJ Young	
2010-11 Season Review	
Season Notes	84
Results	
Statistics	
Game-by-Game Pts-Rbs-Asst	
Game-by-Game Statistics	
Superlatives	
Box Scores	
SEC Standings	
SEC Individual Statistics	97-98
SEC Team Statistics	
Arkansas Basketball	> > 100
Bud Walton Arena	102-105
Bud Walton Arena Records	
History	
In the Final Four	
The National Championship.	
Memorable Games	•••••
Honors and Awards	
All-Time Final Rankings	
All-Americans	126-27
1 111 1 1111C11Cu113	120-27

Dir. of S-A Sup. Scotty Thurman 52 Video Coor. Mike Anderson Jr 53 Strength Coach David Deets 53 Support Staff	Memorable Games
	THE STATE OF THE S

All-Time NBA Roster	128
NBA Superlatives	129
Lettermen	. 130-132
Razorback Records	
1,000-Point Scorers	. 134-137
Scoring Records	
30-Point Games	
Field Goal Records	
Free Throw Records	. 142-143
Rebounding Records	. 144-145
Three-Point Shooting	
Steal Records	
Assist Records	
Block Records	149
Team Records	. 150-154
Year-by-Year Comparison	. 155-157
100-Point Games	158
Miscellaneous Records	159
In the Postseason	
Postseason Records	161
All-Time Series/Records	. 162-171
Year-by-Year Records	172
Coaching Records	173
Year-by-Year Results	. 174-188
Media Information/Opponents	3
Media Information	. 190-191
Opponents	
The Southeastern Conference	
Arkansas' SEC Leaders	
SEC Tournament	198
The University of Arkansas	
University of Arkansas	
Chancellor G. David Gearhar	t 202
Athletic Director Jeff Long	203
Senior Staff	
Razorback Support Services	
Razorback Foundation, Inc	208

Credits

The 2011-12 University of Arkansas Men's Basketball Media Guide was written, desgned and edited by Associate Media Relations Director Phil Pierce. Layout assistance and cover design provided by Andrew Reynolds. Contributors include the Fayetteville Chamber of Commerce, the Southeastern Conference Media Relations Office and Arkansas' 2011-12 opponents. Photography by Walt Beazley with contributing photos provided by Wesley Hitt, Gary Arakaki, NBAE Photos; Jon Biever, Sports Illustrated; Roy Cordell, Arkansas University Relations; David Coyle; Scott Cunningham, NBAE Photos/Getty Images; Garrett Ellwood, NBAE Photos; Tom Ewart; Jesse Garrabrant, NBAE Photos; Bill Smith, NBAE Photos; James "Bone Crusher" Smith; Sports Illustrated; Mike Stone; Arkansas University Relations; Gary Yandell; David Yerby. Printing was completed by MultiAd of Peoria, Ill.

J 9951 WAZUI DACKI
General Information
Location: Fayetteville, Ark.
Enrollment:
Founded:
Colors: Cardinal (PMS 200) and White
Nickname:
Conference: Southeastern
Arena (Capacity): .Bud Walton Arena (19,200)
Administration
Chancellor:Dr. G. David Gearheart
System President: Dr. Donald R. Bobbitt
Athletic Director:
Faculty Representative: Dr. Sharon Hunt
raculty Representative
Basketball Staff
Head Coach: Mike Anderson
(Tulsa, 1982) / first year
. , , , , , , , , , , , , , , , , , , ,
Career Record:200-98 (.671), nine years
Record at Arkansas: 0-0 (.000), first year
NCAA Tournament Record:7-6 (.538)
Post-Season NIT Record: 2-1 (.667)
Associate Head Coach: Melvin Watkins

Tread Coucification with a finderson
(Tulsa, 1982) / first year
Career Record:200-98 (.671), nine years
Record at Arkansas: 0-0 (.000), first year
NCAA Tournament Record:7-6 (.538)
Post-Season NIT Record: 2-1 (.667)
Associate Head Coach: Melvin Watkins
(UNC Charlotte, 1977) / 1st
Assistant Coaches: Matt Zimmerman
(Arkansas, 1990) / 1st
T.J. Cleveland
(Arkansas, 2002) / 1st
Director of Basketball Operations: Jeff Daniels
(Montevallo, 1982) / 1st
Director of Student-Athlete Development:
Scotty Thurman (Philander-Smith, 2003) / 2nd
Video Coordinator: Michael Anderson Jr.
(Missouri, 2011) / 1st
Head Trainer: Dave England
(Arkansas, 1980) / 24th
Director of Athletic Performance: David Deets
(Northeastern [Okla.] State, 2000) / 1st
Dir. of S-A Academic Support:Felecia Saine
(Arkansas-Little Rock, 1993) / 2nd
Executive Assistant:Terry Mercer
Executive Assistant:Amanda Creamer
Basketball Office Phone:479-575-6389
Basketball Office Fax:479-575-6525

Media Relations

Associate MRD/Basketball	:Phil Pierce
Pierce's E-mail:	ppierce@uark.edu
Office Phone:	479-575-7430
Office Fax:	479-575-7481
Cell Phone:	479-283-3353
Office Address:	Media Relations
Uı	niversity of Arkansas
	131 Barnhill Arena
Fay	yetteville, AR 72701
Athletic Web Site: www.Ar	kansasRazorbacks.com
Bud Walton Arena Press R	ow:479-575-6622
Arkansas Ticket Office:	479-575-5151;
80	00-982-HOGS (4647)

2010-11 Review

Record:	18-13
SEC Record (Finish):7-9 (T3rd	d, West)
SEC Tournament Record:	0-1
NCAA Tournament:	N/A
Final Associated Press Ranking:	N/A
Final ESPN/USA Today Ranking:	N/A
Highest Ranking During Year:	
0 0 0 0 0 0 0 0 0 0 0 0 0 0 0 0 0 0 0 0	,

2011-12 Preview
Starters Returning:one (most starts)
Jr. F Marshawn Powell, 6-7, 220
Starters Lost: four (most starts)
Sr. G Marcus Britt, 6-3, 198
Sr. G Rotnei Clarke, 6-0, 184
Sr. F Delvon Johnson, 6-9, 220
Sr. G Jeff Peterson, 6-0, 192
Other Returning Lettermen:six
So. G Kikko Haydar, 5-10, 170
Jr. G Julysses Nobles, 6-1, 170
Sr. F Michael Sanchez, 6-8, 236
So. G Rickey Scott, 6-3, 195
So. G Mardracus Wade, 6-2, 170
Sr. F Marvell Waithe, 6-9, 216
Other Lettermen Lost:two
Jr. F Glenn Bryant, 6-7, 190
Sr. G/F Jemal Farmer, 6-5, 213
Newcomers: seven
Fr. F Devonta Abron, 6-7, 225
So. F Charlie Henderson, 6-5, 190
Fr. G Rashaad Madden, 6-5, 195
• • •

Fr. F Hunter Mickelson, 6-10, 220

So. G Davion Spivey, 6-2, 208 Fr. G Matt Thompson, 6-4, 184 Fr. G B.J. Young, 6-3, 170

2011-12 Quick Facts

All-Time Records
Overall:
Overall Conference: 751-485 (.608), 88 years
Overall Conference Championships: 24
(2 SEC, 22 Southwest Conference)
Southeastern Conference Record: 165-155
(.516), 20 years
SEC Overall Championships:2
(1992, 1994)
SEC Divisional Championships:4
(1992, 1993, 1994, 1995)
Southwest Conference: 586-330
(.640), 68 years
SWC Championships:
(1926, 1927, 1928, 1929, 1930, 1935, 1936,
1938, 1941, 1942, 1944, 1949, 1950, 1958,
1977, 1978, 1979, 1981, 1982, 1989, 1990,
1991)
Overall Conference Tournament:43-29
(.597)
Overall Conference Tournament Championships: 7
(1 SEC, 6 SWC)
SEC Tournament:
SEC Tournament Championships:1 (2000)
SWC Tournament:
SWC Tournament Championships:6
(1977, 1979, 1982, 1989, 1990, 1991)
NCAA Tournament Bida.
NCAA Tournament Bids:
NCAA Tournament Record: 40-29 (.578)
National Championships:
National Runner-up Finishes:
(1941, 1945, 1978, 1990, 1994, 1995)
NCAA Regional Finals (Elite Eight):6**
(1978, 1979, 1990, 1991, 1994, 1995)
NCAA Regional Semifinals (Sweet 16):10***
(1978, 1979, 1981, 1983, 1990, 1991, 1993,
1994, 1995, 1996)
155 1, 1550, 1550)

- * Arkansas also received a bid in 1944 but was unable to participate due to a car accident. Total number of NCAA Tournament appearances is 29. ** - Beginning in 1975 when each team was
- required to win at least two games to reach the
- *** Beginning in 1975 when each team was required to win at least one game to reach the

NIT Appearances	:	5
	(2 post-season,	
NIT Record:		9-6
NIT Final Fours:.		
	(1 post-season.	1 pre-season)

All-Time Honors
All-America Selections:
Overall All-Conference (first-team selections):95
All-SEC (first team):11
All-SWC (first team):84
All-Conference Tournament Selections: 37
All-SEC Tournament:
All-SWC Tournament:
2011 Home Attendance Average: 11,884
National Rank: 29th
(18th straight year in top 30)
Bud Walton Arena Record (1994-2011): 237-62
(.793)
Barnhill Arena Record (1958-93): 304-94



2011-12 Television Roster



Rashad Madden 6-5 • Fr. • G Lepanto, Ark.



Mardracus Wade 6-2 • So. • G Memphis, Tenn.



Rickey Scott 6-3 • So. • G Irving, Texas



Devonta Abron 6-8 • Fr. • F Seagoville, Texas



Charlie Henderson 6-5 • So. • F Columbia, Mo.



BJ Young 6-3 • Fr. • G St. Louis, Mo.



Davion Spivey 6-2 • So. • G Ruston, La.



Matt Thompson 6-4 • Fr. • G Plano, Texas



Kikko Haydar 5-10 • So. • G Fayetteville, Ark.



Hunter Mickelson 6-10 • Fr. • F Jonesboro, Ark.



Marvell Waithe 6-9 • Sr. • F Toronto, Canada



Julysses Nobles 6-1 • Jr. • G Jackson, Miss.



Michael Sanchez 6-8 • Sr. • F Springdale, Ark.



Marshawn Powell 6-7 • Jr. • F Newport News, Va.



Mike Anderson Head Coach First Year

RAZORBACKS

2011-12 Roster

Alphabetical

No.	Player	Pos.	Ht.	Wt.	Class-Exp.	Hometown (Previous School)	
4	Devonta Abron	F	6-8	250	FR-HS	Seagoville, Texas (Seagoville HS)	
20	Kikko Haydar	G	5-10	165	SO-1L	Fayetteville, Ark. (Fayetteville HS)	
5	Charlie Henderson	F	6-5	190	SO-TR	Columbia, Mo. (Rock Bridge HS/Westminster College)	
00	Rashad "Ky" Madden	G	6-5	178	FR-HS	Lepanto, Ark. (East Poinsett County)	
21	Hunter Mickelson	F	6-10	234	FR-HS	Jonesboro, Ark. (Westside HS)	
23	Julysses Nobles	G	6-1	193	JR-2L	Jackson, Miss. (Callaway HS)	
33	Marshawn Powell	F	6-7	227	JR-2L	Newport News, Va. (The Miller [Charlottesville, Va.] School)	
31	Michael Sanchez	F	6-8	235	SR-3L	Springdale, Ark. (Har-Ber HS)	
3	Rickey Scott	G	6-3	195	SO-1L	Irving, Texas (MacArthur HS)	
14	Davion Spivey	G	6-2	208	SO-TR	Ruston, La. (Ruston HS/Holmes CC)	
15	Matt Thompson	G	6-4	186	FR-HS	Plano, Texas (John Paul II HS)	
1	Mardracus Wade	G	6-2	178	SO-1L	Memphis, Tenn. (Hargrave [Va.] Military)	
22	Marvell Waithe	F	6-9	195	SR-1L	Toronto, Canada (Sir Wilfrid Laurier CI, Tallahassee CC)	
11	BJ Young	G	6-3	175	FR-HS	St. Louis, Mo. (McCluer North HS)	

Numerical						
No.	Player	Pos.	Ht.	Wt.	Class-Exp.	Hometown (Previous School)
00	Rashad "Ky" Madden	G	6-5	178	FR-HS	Lepanto, Ark. (East Poinsett County)
1	Mardracus Wade	G	6-2	178	SO-1L	Memphis, Tenn. (Hargrave [Va.] Military)
3	Rickey Scott	G	6-3	195	SO-1L	Irving, Texas (MacArthur HS)
4	Devonta Abron	F	6-8	250	FR-HS	Seagoville, Texas (Seagoville HS)
5	Charlie Henderson	F	6-5	190	SO-TR	Columbia, Mo. (Rock Bridge HS/Westminster College)
11	BJ Young	G	6-3	175	FR-HS	St. Louis, Mo. (McCluer North HS)
14	Davion Spivey	G	6-2	208	SO-TR	Ruston, La. (Ruston HS/Holmes CC)
15	Matt Thompson	G	6-4	186	FR-HS	Plano, Texas (John Paul II HS)
20	Kikko Haydar	G	5-10	165	SO-1L	Fayetteville, Ark. (Fayetteville HS)
21	Hunter Mickelson	F	6-10	234	FR-HS	Jonesboro, Ark. (Westside HS)
22	Marvell Waithe	F	6-9	195	SR-1L	Toronto, Canada (Sir Wilfrid Laurier CI, Tallahassee CC)
23	Julysses Nobles	G	6-1	193	JR-2L	Jackson, Miss. (Callaway HS)
31	Michael Sanchez	F	6-8	235	SR-3L	Springdale, Ark. (Har-Ber HS)
33	Marshawn Powell	F	6-7	227	JR-2L	Newport News, Va. (The Miller [Charlottesville, Va.] School)

Coaches and Staff

Head Coach:	. Mike Anderson (Tulsa, 1982)
Associate Head Coach:	. Melvin Watkins (Charlotte, 1977)
Assistant Coach:	. Matt Zimmerman (Arkansas, 1990)
Assistant Coach:	. TJ Cleveland (Arkansas, 2002)
Director of Basketball Operations:	. Jeff Daniels
Director of Student-Athlete Development:	. Scotty Thurman
Video Coordinator:	. Michael Anderson Jr.
Athletic Trainer:	. Dave England

Pronunciation Guide

Devonta Abron	De-VON-tay	A-brun
Kikko Haydar	KEY-co	High-dar
Charlie Henderson		
Rashad "Ky" Madden		
Hunter Mickelson		
Julysses Nobles	Jew-LISS-is	
Marshawn Powell	Mar-SHAWN	
Michael Sanchez		
Rickey Scott		
Davion Spivey	DAY-vee-on	SPY-vee
Matt Thompson		
Mardracus Wade	Mar-DRE-cus	
Marvell Waithe	Mar-VELLE	WAITH
B.J. Young		

I'M USED TO SEEING **COVERING THEIR EARS B**

BUD WALTON ARENA



ALL TIME WINNING PERCENTAGE AT BUD WALTON ARENA (237-62)

"...I ALWAYS THOUGHT
THAT WHEN WE HAD THIS
PLACE ROCKING IT WAS
WORTH
MATIC. IF WE GET IT TO
WHERE I THINK WE CAN, IT
WILL BE WORTH 15."

- >>> KNOWN BY MANY AS 'THE BASKETBALL PALACE OF MID-AMERICA'
- >>> ARKANSAS HAS RANKED IN THE TOP 30 IN NATIONAL ATTENDANCE EVERY YEAR SINCE BUD WALTON ARENA OPENED IN 1993

HOME OF THE RAZORBACK

- >>> 57 TIMES THE ARENA HAS HELD MORE THAN 20,000 FANS
- >>> LISTED BY DOUG GOTTLIEB AND ANDY KATZ OF ESPN ON THEIR BUCKET LIST OF ARENAS TO WATCH A GAME.

THE CALL OF THE

RAZORBACK NATION







LACKING A MAJOR PROFES-SIONAL SPORTS TEAM OF ANY KIND, THE ENTIRE **STATE OF ARKANSAS HAS** BANDED BEHIND THE RAZORBACKS FOR OVER 100 YEARS. FROM TEXAR-KANA TO WEST MEMPHIS, BELLA VISTA, CROSSETT AND EVERWHERE IN BETWEEN, THE NEARLY 3 **MILLION** INHABITANTS OF THE NATURAL STATE HAVE CREATED ONE NATION UNDER HOGS. THE CAPITAL CITY...

FAYETTEVILLE.

INENER SEEN **JITHE FAN**

RAZORBACK GAME DAY

THE EXPERIENCE



I'M LOOKING FORWARD TO BRAZORBACKS

TRADITION





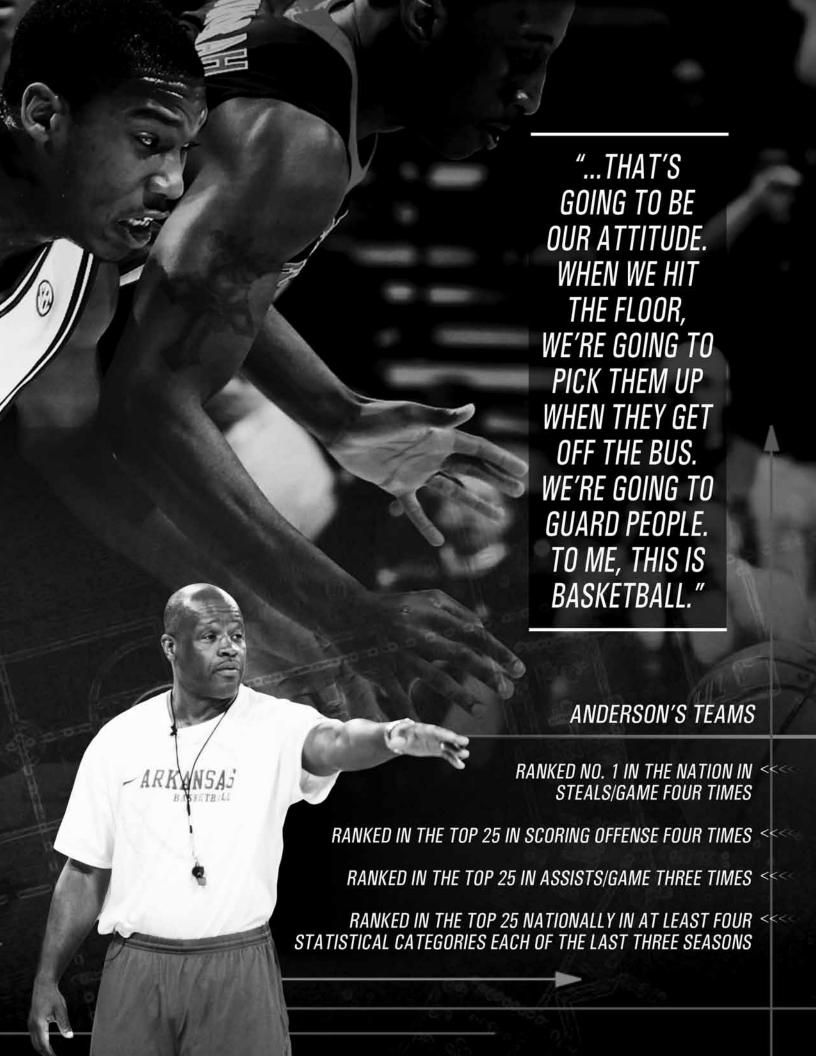
...THIS PROGRAM WILL BE BACK

1994 NATIONAL CHAMPIONSHIP TEAM



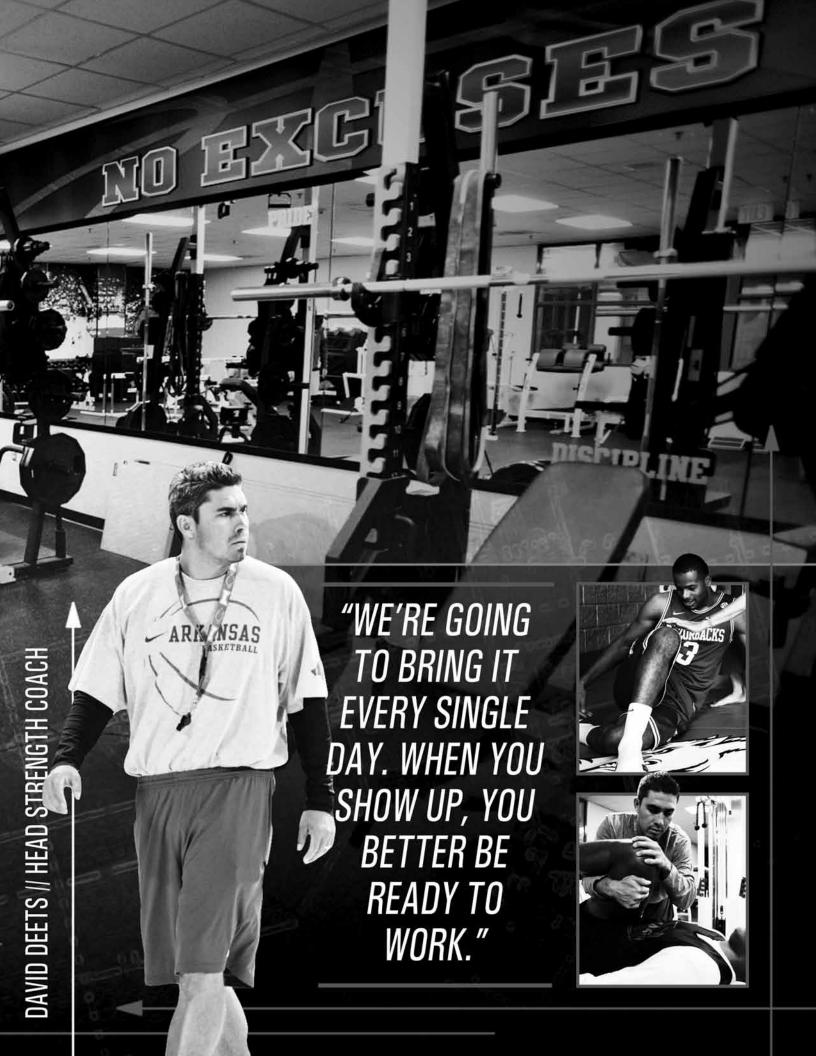
WE'RE GOING TO PLAY SKEIB WF'RE GOING T BASKETBA

FASTEST 40 MINUTES IN BASKETBALL



NOONE

STRENGTH & CONDITIONING



WE'RE TALKING ABOUT ANDPOI

FACILITIES



WE WANT TO WINA

FUTURE RAZORBACK BASKETBALL FACILITY



ON OCTOBER 18, 2011 THE UNIVERSITY OF ARKANSAS ATHLETIC DEPARTMENT AN-NOUNCED ITS LONG TERM PLANS FOR FACILITIES IM-PROVEMENTS. INCLUDED IN THE ANNOUNCEMENT WAS A BASKETBALL PRACTICE FA-CILITY WHICH IS TENTATIVE-LY SET TO RESIDE JUST SOUTH OF BUD WALTON ARENA. INCLUDED IN THE BUILDING ARE COURTS FOR BOTH THE MEN'S AND WOMEN'S BASKETBALL TEAMS, LOCKER ROOMS, NEW OFFICES FOR THE BAS-KETBALL STAFF, UPDATED STRENGTH AND CONDITION-ING AND TRAINING FACILI-TIES AMONG OTHER THINGS. THE BUILDING IS ESTIMATED TO BE ANYWHERE FROM 70,000-85,000 SQUARE FEET AND COST APPROXIMATELY \$20-25 MILLION.





- RESTROOMS. E ATHLETIC TRAINING
- MEIGHT ROOM

- PLAYER LOCKER ROOMS
- E EQUIPMENT ROOM
- **STAFF LOCKERS**
- III MECHANICAL / ELECTRICAL
- M STORAGE
- 11 CIRCULATION
- 12 VERTICAL CIRCULATION
- III RECEPTION / WAITING AREA
- E RESTROOMS
- E STAFF OFFICES E COACHES' OFFICES
- ES CONFERENCE ROOM
- COACHES, BYTCOMA # FUTURE ROOFTOP TERRACE
- E COPY / KITCHEN AREA
- 12 VERTICAL CIRCULATION

RE HAN RADITION

RAZORBACK BASKETBALL MUSEUM



E'RE GOING

COMMUNITY SERVICE



OF AN EDUCA

ACADEMICS



THE RAZORBACK ACADEMIC-CENTER PROVIDES A PLACE FOR STUDENT-ATHLETES TO STUDY, MEET WITH TUTORS OR USE COMPUTERS AND IS LOCATED NEAR THE CENTER OF CAMPUS ON THE CLUB LEVEL OF RAZORBACK STADIUM. THE CENTER HAS HELPED NUMEROUS STUDENT-ATHLETES EARN THEIR DEGRESS, INCLUDING FOUR MEMBERS OF THE 2011 RAZORBACK BASKETBALL TEAM.








THE RAZORBACKS AND NIKE



IN NOVEMBER OF 2009, THE UNIVERSITY ANNOUNCED A FIVE-YEAR AGREEMENT BETWEEN THE RAZORBACKS AND NIKE, INC., EFFECTIVE JULY 1, 2010. THE DEAL MADE THE WORLD'S LEADING DESIGNER, MARKETER AND DISTRIBUTOR OF ATHLETIC FOOTWEAR AND APPAREL THE EXCLUSIVE PROVIDER FOR RAZORBACK ATHLETICS.


REAFAN

RAZORBACKS IN THE NBA



ERE'S ONE THING I'VE LEA **MUST BE ABLE** Hogs wil

MEDIA ATTENTION



THE COUNTRY

SEC ON ESPN



THE SOUTHEASTERN CON-FERENCE SIGNED A 15-YEAR, \$2 BILLION DEAL WITH ESPN THAT GUAR-ANTEES THAT EVERY SEC INTERCONFERENCE GAME WILL BE BROADCAST ON NETWORK TELEVISION, IN-**CLUDING SEVERAL ON THE ESPN FAMILY OF NET-**WORKS.





THE SOUTHEASTERN AND BIG EAST CON-FERENCES CHANGED THE FORMAT OF THE TOURNAMENT IN 2011 TO INCLUDE GAMES BY ALL 12 SEC SCHOOLS AND 12 BIG EAST UNIVERSITIES IN ON-CAMPUS ARENAS. THIS SEASON ARKANSAS WILL PLAY CONNECTICUT ON THE ROAD.



12/3 - UCONN

1/17 - KENTUCKY

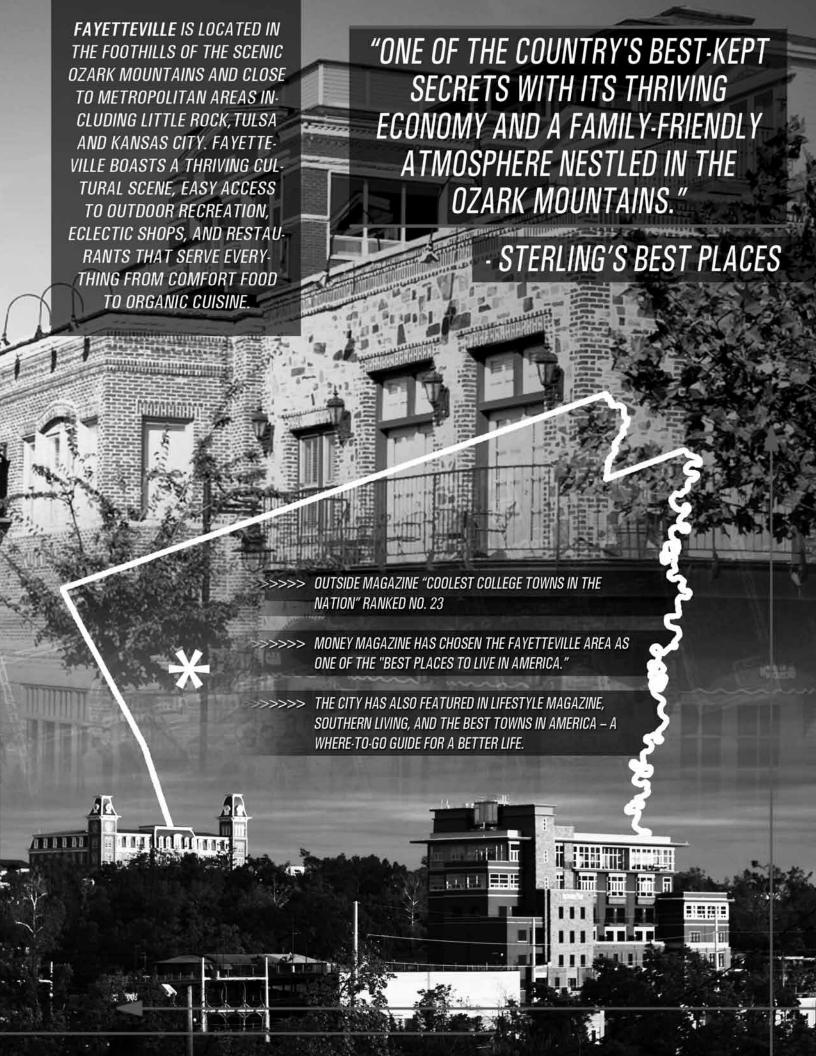
1/31 - VANDERBILT

2/18 - FLORIDA

2/23 - ALABAMA

2/28 OLE MISS

FAYETTEVILLE, ARKANSAS



IT'S GREAT RAZORBACK

CAMPUS LIFE



offices of the Fulbright College of Arts and Sciences as well as classrooms and meeting spaces.



SENIOR WALK

Begun by the Class of 1906, Senior Walk contains the names of more than 120,000 graduates, beginning with the first class inscribed at the foot of the Old Main steps. It is a unique, much-loved tradition of the University, covering nearly five miles of paved walks throughout the campus.



ARTS AND CULTURE

From art galleries and symphonies to film series and rock concerts, the University of Arkansas has a multitude of events and facilities to supplement your educational experience.

LEADERSHIP & COMMUNITY

The Center for Leadership and Community Engagement offers several leadership and service programs for students, student groups, faculty, and staff. Programs include a student leadership certificate program, retreats, Emerging Leaders, LeaderShape, and several volunteer opportunities through the Volunteer Action Center.

MULTICULTURAL CENTER

The Multicultural Center exists to enhance the University of Arkansas academic experience by preparing students for life in a diverse society.

CALENDAR OF EVENTS

Campus events, from conferences to concerts, are listed in this calendar that can be searched and customized to your personal interests.

RESIDENTIAL LIFE

16 halls including an on-campus apartment complex and over 20 dining choices.

GREEK LIFE

Social organizations that facilitate academic, cultural, moral and social development of students at the university.

LEADERSHIP PROGRAMS

The Office of First Year Experience has a variety of leadership opportunities available to students. Leadership programs at the University of Arkansas include the Arkansas Student Leadership Academy and Emerging Leaders

RECREATION

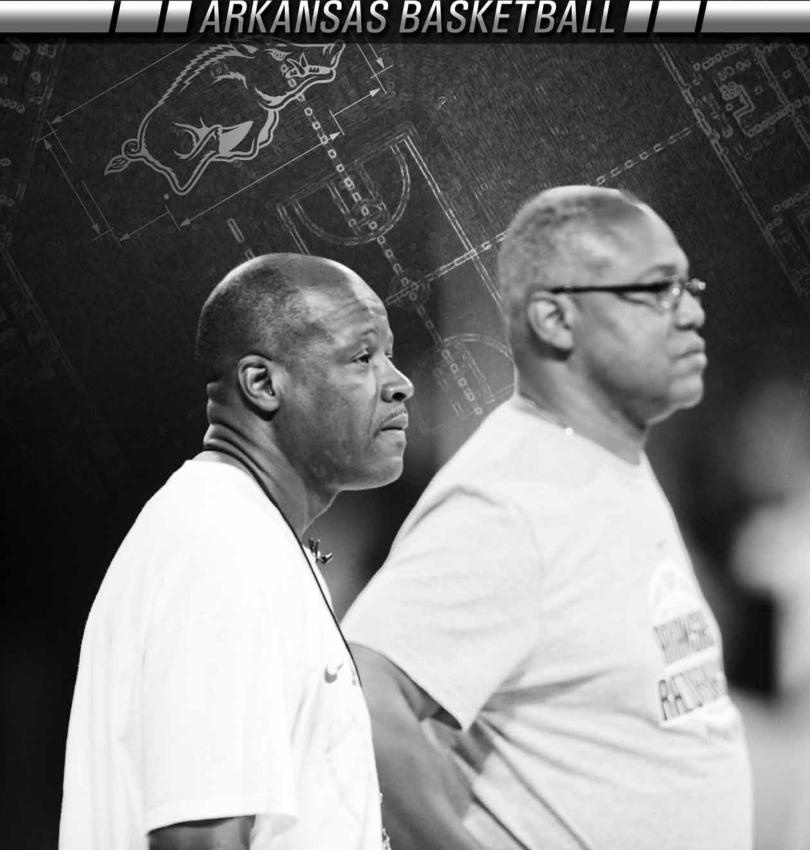
Based at the Health, Physical Education and Recreation Building (HPER), the university provides competitive sports and recreational opportunities that encourage a healthy lifestyle for the college student and the university community.

PUBLICATIONS, BROADCASTS & MULTIMEDIA

The university boasts two radio stations, a 101-year-old student newspaper, numerous magazines, a publishing press and more



ARKANSAS BASKETBALL



Head Coach Mike Anderson

The Razorback Nation welcomed home one of its own on March 23, 2011, when Mike Anderson was named the 12th head men's basketball coach in Arkansas history. A longtime assistant and associate head coach at Arkansas, Anderson spent nine years as a head coach at the University of Alabama-Birmingham and Missouri, before returning to the Razorbacks. He is now charged with bringing back the winning tradition that was synonymous with the Razorback program throughout the decades of the '80s and '90s.

"It is a tremendous honor to be named the head men's basketball coach at the University of Arkansas," Anderson said. "I am extremely excited to once again be a part of this special University and Razorback Athletics. With the continued passionate support of all Razorback fans, I am confident that we will have the opportunity to succeed on and off the court and continue to build on the University of Arkansas' championship tradition."

Over the past five years, Anderson was the head coach at Missouri where he inherited a program that had been sub-.500 for two consecutive years and had the Tigers dancing to the Sweet 16 three years later. He guided Missouri to an overall record of 111-56 (.665) with 13 wins over ranked opponents, four NCAA Tournament victories and a 75-13 mark at home.

Adapting his style of play from his mentor and Hall of Fame coach, Nolan Richardson, Anderson's teams are known for playing "The Fastest 40 Minutes in Basketball." His up-tempo style and tough defense allowed Missouri to make the biggest turnaround in college basketball during the 2008-09 season when the Tigers went from 16-16 in Anderson's second season to 31-7 a year later. The turnaround of the Missouri program was not lost on the national pundits as he was named the National Association of Basketball Coaches (NABC) National Coach of the Year and the Clair Bee Coach of the Year in 2009 after he led the Tigers to the Big 12 Tournament championship and NCAA Tournament Elite 8.

Anderson's teams are regulars among the nation's elite in several statistical categories and his up-tempo game plan keeps opponents and fans alike on their toes. The 2010-11 Missouri Tigers ranked No. 2 in the nation in steals per game (9.7) and turnover margin (5.4), 10th in the country in scoring offense (80.8) and among the top 30 in four other categories (scoring margin, assists per game, assist-turnover ratio, blocked shots per game).

Anderson guided Missouri to the NCAA Tournament in each of his final three years with the program. His 2008-09 squad



marched all the way to the Elite 8 before falling to Connecticut and along the way defeated nationally ranked Marquette and Memphis. He returned the Tigers to the post season in 2009-10, leading Mizzou to the second round of the tournament and completed the trifecta with a second round exit in 2010-11.

Missouri's success is due in large part to Anderson and his coaching staff who searched for the best talent available to fill the needs of "The Fastest 40 Minutes in Basketball." That search led to back-to-back Big 12 Newcomers of the Year, Missouri's first Big 12 Defensive Player of the Year and Sixth Man of the Year and multiple All-Big 12 honors. Missouri's 2010 recruiting class was the best in the Big 12 and ranked in the top 10 in the nation by every recruiting service.

Now known as a builder of programs, Anderson's first head coaching stop was at UAB where in four years he amassed an 89-41 (.685) record with the Blazers. His teams made four consecutive post season appearances including three NCAA Tournament runs and his 2003-04 squad went all the way to the Sweet 16 as it defeated No. 2 Kentucky in the second round.



More than 5,000 fans came to Bud Walton Arena on a cold and rainy Saturday to see Mike Anderson get introduced as the 13th Head Coach in Razorback history.

RAZORBACKS

He was named the Ray Meyer Conference USA Coach of the Year in 2004 after leading the Blazers to an overall record of 22-10 and a share of the league's regular season championship. UAB's first round NCAA Tournament victory over Washington that season was the Blazer's first since the 1986 season and the Sweet 16 run was a first since the 1981 UAB season.

While many believed that UAB would be rebuilding following its run to the Sweet 16, Anderson and his coaches went back to work developing talent and recruiting and produced a 22-11 record the following year. The Blazers advanced to the second round of the NCAA Tournament and defeated Southeastern Conference Western Division Champion, LSU, in the first round of the Big Dance.

Anderson's success at both UAB and Missouri made him the ideal candidate to fill Arkansas' coaching vacancy when it opened. A 10-day search ended when Vice Chancellor and Director of Athletics Jeff Long made his hiring official on the evening of March 23.

"We are extremely excited to welcome home Mike Anderson to the University of Arkansas as our new head men's basketball coach," Long said. "Mike is one of the outstanding head coaches in college basketball. His teams play an exciting brand of basketball that has already proven successful at both UAB and Missouri.

"Under Mike's leadership, I am confident the Razorbacks will be successful in the future on and off the court. The decision to hire Mike Anderson as head coach is based on my firm belief that he is the right person to lead the Razorback program today and in the years to come."

A part of the history and tradition that is Arkansas basketball, Anderson was a volunteer assistant, assistant, recruiting coordinator and assistant head coach over 17 seasons with the Arkansas basketball program with Richardson. During that run, the Razorbacks made 15 post season appearances, five Sweet 16s, four Elite 8s, three Final Fours, finished as National runner-up in 1995 and won the NCAA Tournament in 1994.

Anderson was a part of perhaps the greatest run of basketball in Arkansas history as it matched many of the biggest names in the sport in total wins, NCAA Tournament appearances and Final Fours. The Razorbacks won five outright conference championships in his 17 years on the bench, won an SEC Western Division title as well as Arkansas' only SEC Tournament Championship in 2000.

Anderson's coaching career began as a volunteer assistant coach at his alma mater, Tulsa, where he worked with Richardson for three years before moving to Arkansas. His teams were 69-22 (.758) in those three seasons and earned two NCAA Tournament berths.

He played two seasons for Tulsa after transferring to the Golden Hurricane program from Jefferson (Ala.) Junior College. A two-year starter, Anderson averaged 12 points per game. His hard-nosed play helped Tulsa win the NIT Championship in 1981 and make the NCAA Tournament in 1982. He earned his degree in Education in the spring of '82 from Tulsa.

Born in Birmingham, Ala., Anderson was an all-state and all-city guard at Jackson Olin High School. He averaged 19 points as a senior and took his team to the state semifinals as a junior

Anderson and his wife Marcheita have four children; Darcheita (husband Keith), Michael Jr., Yvonne and Suney and four grandchildren, Aiyanna, Mikayla, Kaila and Anderson Keith. Michael Jr., is a recent graduate of Missouri where he played for his father and Yvonne is a junior point guard at the University of Texas and was the Missouri High School Player of the Year in 2008.

Head Coach Mike Anderson

MIKE ANDERSON QUICK FACTS

Born: Dec. 12, 1959

Family: wife - Marcheita; children - Darcheita, Michael Jr., Yvonne

Named Head Coach at Arkansas: March 23, 2011

Years of D-I Collegiate Head Coaching Exp.: 9

Head Coaching Record:

200-98 (.671), nine years, 2002-11 111-57 (.661) in five years at Missouri, 2006-11 89-41 (.685) in four years at Ala.-Birmingham, 2002-06

Coaching Honors

Missouri – 2009 NABC National Coach of the Year, 2009 Clair Bee Coach of the Year, 2009 U.S. Olympic Trials court coach

UAB – 2004 C-USA Coach of the Year

Coaching History:

2011-Present – Arkansas, head coach 2006-11 – Missouri, head coach

2002-06 - Alabama-Birmingham, head coach

1985-02 - Arkansas, assistant coach

Assist. head coach (00-02), Asst. coach (89-00), volunteer asst. coach (85-89)

1982-85 – Tulsa, volunteer assistant coach

Season Records and Post-Season Experience as a Collegiate Coach:

Missouri (Head Coach)

2011 (23-11) - NCAA 2nd rd

2010 (23-11) - NCAA 2nd rd

2009 (31-7) - NCAA Elite 8

2008 (16-16)

2007 (18-12)

Alabama-Birmingham (Head Coach)

2006 (24-7) – NCAA 1st rd

2005 (22-11) - NCAA 2nd rd

2004 (22-10) - NCAA Sweet 16, C-USA Co-Champions

2003 (21-13) - NIT Quarterfinals

Arkansas (Assistant Coach)

2002 (14-15)

2001 (20-11) - NCAA 1st rd

2000 (19-15) - NCAA 1st rd, SEC Tournament Champ.

1999 (23-11) - NCAA 2nd rd

1998 (24-9) - NCAA 2nd rd

1997 (18-14) - NIT runner-up

1996 (20-13) - NCAA Sweet 16

1995 (32-7) - NCAA runner-up, SEC West Champion

1994 (31-3) - National Champions, SEC Champion

1993 (22-9) - NCAA Sweet 16

1992 (26-8) - NCAA 2nd rd, SEC Champion

1991 (34-4) - NCAA Elite 8, SWC Champion

1990 (30-5) – NCAA Final Four, SWC Champion

1989 (25-7) - NCAA 2nd rd, SWC Champion

1988 (21-9) - NCAA 1st rd

1987 (19-14) - NIT 2nd rd

1986 (12-16)

Tulsa (Assistant Coach)

1985 (23-6) - NCAA 1st rd

1984 (27-4) - NCAA 1st rd

1983 (19-12) - NIT 1st rd

Player History:

1981-82 – Tulsa, two-year letterman

1980-81 - Jefferson (Ala.) Junior College

1976-79 - Jackson Olin (Ala.) High School

Education:

1982 - Tulsa

1979 - Jackson Olin (Ala.) High School

Head Coach Mike Anderson

MIKE ANDERSON AGAINST ALL OPPONENTS

	Record	Home/Away/Neutral	Last Meeting (W or L)
Air Force	1-0	0-0/0-0/1-0	2003 L
Alabama A&M Alcorn State	3-0 1-0	3-0/0-0/0-0	2005 W
Arizona	0-1	1-0/0-0/0-0 0-0/0-0/0-1	2006 W 2005 L
Arkansas	1-1	1-0/0-1/0-0	2008 L
Arkansas-Pine Bluff	3-0	3-0/0-0/0-0	2011 W
Army	1-0	1-0/0-0/0-0	2007 W
Austin Peay	1-0	1-0/0-0/0-0	2010 W
Baylor Belmont	4-3 1-0	3-0/0-2/1-1 1-0/0-0/0-0	2011 W 2005 W
Birmingham-Southern	2-0	2-0/0-0/0-0	2003 W 2004 W
California	1-1	1-0/0-1-0-0	2009 W
Centenary	2-0	2-0/0-0/0-0	2009 W
Central Arkansas	1-0	1-0/0-0/0-0	2011 W
Central Florida Central Michigan	1-0 1-0	0-0/1-0/0-0 1-0/0-0/0-0	2006 W 2008 W
Charlotte	3-2	0-2/1-0/2-0	2005 L
Chattanooga	3-0	1-0/0-0/2-0	2010 W
Cincinnati	1-3	1-0/0-2/0-1	2011 L
Clemson	2-0	0-0/0-0/2-0	2010 W
Colorado Columbia	9-1 1-0	5-0/4-1/0-0 0-0/0-0/1-0	2011 W 2003 W
Connecticut	0-1	0-0/0-0/1-0	2009 L
Coppin State	3-0	3-0/0-0/0-0	2009 W
Cornell	1-0	0-0/0-0/1-0	2009 W
Davidson	1-0	1-0/0-0/0-0	2007 W
DePaul East Carolina	3-3 4-1	2-0/0-2/1-1	2006 L 2006 W
Evansville	4- i 1-0	2-1/2-0/0-0 1-0/0-0/0-0	2006 W 2007 W
Fairfield	1-0	0-0/0-0/1-0	2009 W
Fairleigh Dickinson	1-0	1-0/0-0/0-0	2010 W
Fordham	1-0	1-0/0-0/0-0	2008 W
Georgetown	0-1 2-0	0-0/0-1/0-0	2011 L
Georgia Georgia Southern	2-0 1-0	1-0/1-0/0-0 1-0/0-0/0-0	2010 W 2004 W
Houston	5-0	3-0/2-0/0-0	2006 W
Illinois	2-3	0-0/0-0/2-3	2011 W
Iowa State	8-2	4-1/4-1/0-0	2011 W
Kansas Kansas State	1-10 4-6	1-5/0-4/0-1	2011 L 2011 L
Kentucky	4-0 1-1	4-1/0-5/0-0 0-0/0-0/1-1	2011 L 2006 L
La Salle	1-0	0-0/0-0/1-0	2011 W
Lipscomb	1-0	1-0/0-0/0-0	2007 W
Louisiana-Lafayette	1-0	1-0/0-0/0-0	2003 W
Louisiana Tech Louisville	2-0 0-4	2-0/0-0/0-0	2005 W 2005 L
LSU	0-4 1-1	0-1/0-1/0-2 0-0/0-0/1-1	2005 L 2005 W
Marguette	4-1	1-0/1-1/2-0	2009 W
Marshall	3-1	1-1/2-0/0-0	2006 W
Maryland	1-0	0-0/0-0/1-0	2008 W
Massachusetts	1-0	0-0/0-0/1-0	2006 W
McNeese State Memphis	1-0 3-5	1-0/0-0/0-0 2-2/0-3/1-0	2008 W 2009 W
Michigan State	0-1	0-0/0-0/0-1	2008 L
Minnesota	0-1	0-0/0-1/0-0	2006 L
Mississippi State	1-3	1-1/0-2/0-0	2008 L
Missouri-Kansas City Murray State	2-0 2-0	2-0/0-0/0-0	2010 W
Nebraska	7-7	2-0/0-0/0-0 4-2/3-3/0-2	2009 W 2011 L
Nicholls State	1-0	1-0/0-0/0-0	2003 W
North Alabama	1-0	1-0/0-0/0-0	2011 W
North Carolina A&T	2-0	2-0/0-0/0-0	2008 W
North Florida	1-0	1-0/0-0/0-0	2011 W
Northern Illinois Oklahoma	1-0 3-2	1-0/0-0/0-0 3-0/0-2/0-0	2011 W 2011 W
Oklahoma State	5-3	2-1/2-2/1-0	2011 L
Old Dominion	3-0	3-0/0-0/0-0	2011 W
Oral Roberts	3-1	2-0/0-1/1-0	2011 W
Oregon	2-0	1-0/1-0/0-0	2011 W
Prairie View A&M Presbyterian	1-0 1-0	1-0/0-0/0-0 1-0/0-0/0-0	2008 W 2011 W
Purdue	1-1	1-0/0-1/0-0	2011 W 2008 W
Rice	1-0	0-0/1-0/0-0	2006 W
Richmond	1-3	1-1/0-2/0-0	2010 L
Saint Louis	3-0	1-0/1-0/1-0	2005 W
Savannah State Siena	1-0 1-0	1-0/0-0/0-0 0 0/1 0/0 0	2010 W 2003 W
SIU-Edwardsville	1-0 1-0	0-0/1-0/0-0 1-0/0-0/0-0	2003 W 2009 W
SMU	2-0	0-0/1-0/1-0	2006 W
South Alabama	2-0	1-0/1-0/0-0	2005 W
South Carolina State	1-0	1-0/0-0/0-0	2006 W

	Record	Home/Away/Neutral	Last Meeting (W or L)
South Florida	7-0	3-0/4-0/0-0	2006 W
Southern	2-0	2-0/0-0/0-0	2008 W
Southern California	1-1	0-0/0-0/1-1	2009 W
Southern Miss	5-1	3-0/2-1/0-0	2006 W
St. John's	0-1	0-0/0-1/0-0	2003 L
Stephen F. Austin	1-0	1-0/0-0/0-0	2007 W
Stetson	2-0	2-0/0-0/0-0	2009 W
TCU	3-0	2-0/1-1/0-0	2005 L
Tennessee-Martin	1-0	1-0/0-0/0-0	2010 W
Texas	3-2	2-0/1-2/0-0	2011 L
Texas-El Paso	1-1	0-0/0-1/1-0	2006 W
Texas-Pan American	1-0	0-0/0-0/1-0	2010 W
Texas A&M	0-6	0-2/0-3/0-1	2011 L
Texas A&M-Corpus Christi	1-0	1-0/0-0/0-0	2003 W
Texas Tech	6-1	3-0/1-1/2-0	2011 W
Tulane	3-4	3-1/0-3/0-0	2006 W
Tulsa	1-0	1-0/0-0/0-0	2006 W
UNLV	0-1	0-0/0-1/0-0	2003 L
Valdosta State	1-0	1-0/0-0/0-0	2006 W
Vanderbilt	1-1	1-0/0-1/0-0	2011 W
Virginia Commonwealth	3-0	2-0/1-0/0-0	2006 W
Washington	1-0	0-0/0-0/1-0	2004 W
West Alabama	1-0	1-0/0-0/0-0	2003 W
West Virginia	0-1	0-0/0-0/0-1	2010 L
Western Illinois	2-0	2-0/0-0/0-0	2011 W
Western Kentucky	0-1	0-1/0-0/0-0	2006 L
Western Michigan	0-1	0-0/0-0/0-1	2004 L
Wyoming	1-0	0-0/0-0/1-0	2011 W
Xavier	0-1	0-0/0-0/0-1	2009 L



The Andersons, Mike and Marcheita

ZORBACKS



Mike Anderson leads the crowd in "Calling the Hogs" at his introductory press conference with Athletic Director Jeff Long (left) and Arkansas Chancellor Dr. G. David Gearhart (right).

Mike Anderson's Record

Overall:200-98 (.671)
Home:128-23
Away:39-54
Neutral:33-21
At Arkansas:0-0 (.000)
Home:
Away:0-0
Neutral:0-0
At Missouri: 111-57 (.661)
Home:79-11
Away:16-32
Neutral:16-14
At UAB:89-41 (.685)
Home:51-9
Away:23-24
Neutral:15-8
In Season Openers: 9-0
At Arkansas:0-0
Home: 8-0, 0-0 at Ark.
Away: 0-0, 0-0 at Ark.
Away: 0-0, 0-0 at AIK.
Neutral: 1-0, 0-0 at Ark.
In Home Openers: 9-0
At Arkansas0-0
In Road Openers: 5-4
(road or neutral)
At Arkansas:0-0
In Conference Openers: 5-4
At Arkansas:0-0
Home: 5-1, 0-0 at Ark.
Away: 0-3, 0-0 at Ark.
In Conf. Home Openers: 7-2
At Arkansas:0-0
In Conf. Road Openers: 4-5
At Arkansas:0-0
Against Ranked Teams: 16-34
At Arkansas:0-0
Home: 8-9, 0-0 at Ark.
Away:2-18, 0-0 at Ark.
Neutral: 6-7, 0-0 at Ark.
One-Possession Games: 24-22
(three points or less)
At Arkansas:0-0
Home: 10-5, 0-0 at Ark.
Away: 9-13, 0-0 at Ark.
Neutral: 5-4, 0-0 at Ark.
In Games Decided by Five
Points or Less: 33-37
At Arkansas:0-0
Home: 14-10, 0-0 at Ark.
Away: 13-19, 0-0 at Ark.
Neutral: 6-8, 0-0 at Ark.

In Overtime Games: 4-5
At Arkansas:0-0
Home: 3-0, 0-0 at Ark.
Away: 1-4, 0-0 at Ark.
Neutral: 0-1, 0-0 at Ark.
Conference Games: 85-57
At Arkansas:0-0
Home: 54-17, 0-0 at Ark.
Away: 31-40, 0-0 at Ark.
Conference Tournaments:11-8
At Arkansas:0-0
NCAA Tournaments: 7-6
At Arkansas:0-0
Scoring Below 50 Points: 0-2
At Arkansas:0-0
Home:0-0
Away:0-2
Neutral:0-0
Scoring 50-59 Points: 2-14
At Arkansas:0-0
Home:0-4
Away:1-6
Neutral:1-4
Scoring 60-69 Points: 26-33
At Arkansas:0-0
Home:10-9
Away:11-17
Neutral:5-7
Scoring 70-79 Points: 52-33
At Arkansas:0-0
Home:30-8
Away: 14-17
Neutral:8-8
Scoring 80-89 Points: 75-14
At Arkansas:0-0
Home:50-2
Away:11-10
Neutral:14-2
Scoring 90-99 Points: 32-1
At Arkansas:0-0
Home:29-0
Away:2-1
Neutral:1-0
Scoring 100 or More Points:13-1
At Arkansas:0-0
Home:
Away:0-1
Neutral: 4-0

Head Coach Mike Anderson

"I'm very excited with the announcement and hiring of coach Anderson. It's a start to a new era that will be exciting and up tempo, that will warrant the support of the fans and bring back Arkansas basketball to the prominence where it belongs."

• Ronnie Brewer, Former Razorback, current Chicago Bull



"Under Mike's leadership, I am confident the Razorbacks will be successful in the future on and off the court. The decision to hire Mike Anderson as head coach is based on my firm belief that he is the right person to lead the Razorback program today and in the years to come."

• Jeff Long, Arkansas Athletic Director


Head Coach Mike Anderson


"When Arkansas hired Mike Anderson, they made a statement to all of college basketball, that not only is Arkansas going to be in the thick of things in the SEC every year, but they are back to being a major player on the national stage as well. Bud Walton Arena will quickly become one of the most feared arenas in the country for visiting teams. Mike Anderson is the perfect fit at the perfect time for that program."

• Jimmy Dykes, ESPN Analyst, Arkansas graduate



The support for Anderson at Arkansas has come from all across the state and inlcuded former Razorbacks who have come to various events just to hear their former coach speak.





"I have watched Coach Anderson's progression as a head coach with much admiration. He has been a mentor to me as my coach and now as a colleague. The University of Arkansas is blessed to have this man, who holds Razorback Basketball close to his heart, as its new head coach. In his pursuit of excellence, Coach Anderson will reshape and redefine the culture of Arkansas Basketball. Wow, this is great day! Welcome home Coach A!"

• Corliss Williamson, former Razorback and NBA player, current Head Coach at Central Arkansas



Coach Anderson was a guest in the television booth of Arkansas' football season opener, even gettting an opportunity to call a punt return for a touch-down

ZORBACKS

Associate Head Coach Melvin Watkins



A coaching veteran at the highest levels, Associate Head Coach Melvin Watkins begins his first year with the Razorbacks in 2011-12, following head coach Mike Anderson from Missouri. A 34-year coaching career for Watkins has seen him as a longtime assistant, associate head and head coach at Charlotte, Texas A&M and

Arkansas' recruiting coordinator and Associate Head Coach, Watkins was retained on staff at Missouri when Anderson took the head coaching duties at the school before the

2004-05 season and a fabulous relationship blossomed. Following a pair of sub-.500 seasons with the Tigers, the Anderson-Watkins combination immediately turned Missouri into a winning program as the team went 18-12 in their first year together. Two years later, Missouri was dancing to the Elite 8 and winning the Big 12 Tournament, reaching heights that the Tigers had not seen in many years.

One of the best recruiters and assistants in the nation, Watkins was named Rivals.com's Top Assistant Coach in both 2009 and 2010 as he helped Missouri advance to a pair of NCAA Tournaments, go a combined 54-18 and win the Big 12 Tournament Championship during those years.

A stickler for recruiting players that are accountable both on the floor and in life, Watkins places heavy demand on his players' academic pursuits. While head coach at Texas A&M, 14 of the 17 players that completed their eligibility went on to earn degrees while the three that failed to do so began their professional basketball careers. His players during that time earned 15 Academic All-Big 12 first- or second-team honors.

Watkins joined the Missouri staff following an eight-year run as a head coach at both Texas A&M and his alma-mater Charlotte. He spent six years roaming the sidelines for the Aggies between 1999

and 2004 and helped rebuild the struggling program. His efforts in recruiting landed him eight top 100 recruits nationally including Texas A&M's No. 4 all-time leading scorer Bernard King, 2005 NBA first round pick Antoine Wright and 2007 first-team All-American and current Chicago Bull Acie Law.

Prior to landing the head coaching job at Texas A&M, Watkins was the head coach at Charlotte for two seasons and led his team to a pair of 20-win seasons and two NCAA Tournaments. After a 19-year stint with the 49ers as an assistant and associate head coach, Watkins was given the head coaching title for the 1997 season and led his squad to a 22-9 mark and second-round appearance in the NCAA Tournament. The fantastic first year for Watkins earned him Conference USA Ray Meyer Coach of the Year honors. Watkins second year at the helm of the program saw him guide the 49ers to a record of 20-11, a Conference USA divisional championship and another secondround NCAA Tournament run.

Charlotte fans knew about Watkins long before he took over the program for the 1996-97 season as he was an all-conference point guard for the school from 1973-77 and led the 49ers to the Final Four in 1977. Watkins then served as an assistant coach at the school for 10 years before getting promoted to associate head coach, a position that he served in for nine years. During his 19-year stint as an assistant and associate, Charlotte had three 20-win seasons, made five post-season tournaments and won three conference and conference tournament championships. Watkins was involved in every 20-win season in Charlotte history before leaving the program for Texas

Following his standout career on the hardwood as a collegiate, Watkins was drafted by the Buffalo Braves in the fourth round of the 1977 draft. His 49ers number (32) was retired following his senior season along with teammate Cedric Maxwell.



The Watkins family: Burrell, Melvin and Manuale.

MELVIN WATKINS QUICK FACTS

Joined the staff: April 6, 2011

Years of Coaching Experience: 34

Coaching Honors:

2010 – Rivals.com Top Assistant Coach

2009 - Rivals.com Top Assistant Coach

1997 - C-USA Coach of the Year

Coaching History:

Arkansas (Associate Head Coach)

Missouri (Assistant Coach, 2005-11)

Big 12 Tournament Champion ('09), Three NCAA bids, One NIT bid

Texas A&M (Head Coach, 1999-04)

Charlotte (Head Coach, 1997-98)

C-USA Division Champion, Two NCAA bids

Charlotte (Associate Head Coach, 1988-96)

Two Conference Championships, Metro Tournament Championship ('92), Three NCAA bids, One NIT bid

Charlotte (Assistant Coach, 1978-87)

Playing History:

1977 - Buffalo Braves (NBA) 1973-77 - UNC-Charlotte 1969-73 - Reidsville (N.C.) High School

Personal:

Education: Charlotte – bachelor's in economics (1977)

Family: wife Burrell; sons Manuale and Marcus; daughter Keia and son-in-law

David; grandson Nathan.

Watkins prep career at Reidsville High School saw him earn High School All-America honors as a senior in 1973. That season he acted as team captain and led his team to a state championship. Watkins was a three-year starter for Reidsville.

Along with his myriad duties as a coach, Watkins somehow finds time to be an invaluable member of the Columbia, Mo.; College Station, Texas; and Charlotte, N.C., communities. He is an active participant in Habitat for Humanity "Home Building Project," was a co-chair of the Battered Women's Shelter and is a member of the "100 Black Men of Charlotte" organization, a nationally known group that mentors young people and raises funds to assist individuals in their efforts to go to college.

Watkins and his wife Burrell are the parents of sons, Manuale and Marcus and daughter, Keia. Marcus played basketball for Missouri while Keia is a graduate of the Missouri Medical School. Watkins is also the grandfather to Nathan, Keia and her husband, David's son born in 2010.

Assistant Coach Matt Zimmerman



An Arkansas native and University of Arkansas graduate, Matt Zimmerman returns to the Razorbacks for the 2011-12 season, this time as a member of the coaching staff. A 17-year basketball coaching veteran at both the high school and collegiate ranks, Zimmerman has been with Arkansas head coach Mike Anderson for each of the past nine seasons as an assistant with stops at Missouri and Alabama-Birmingham.

Known for his tireless work ethic and recruiting, Zimmerman is a high energy coach whose personality is infectious on the court. Working with both the guards and the posts, he takes great pride in the individual development of his players and has watched some of his recent protégés at Missouri, Matt Lawrence, Kim English and Marcus Denmon become some of the best players in Tiger history. Denmon completed his Missouri career as the No. 2 three-point shooter in school history while English earned All-Big 12 honors and was joined by Denmon in the back court to create one of the most feared guard tandems in recent memory in the Big 12 conference.

Prior to joining Anderson at Arkansas, Zimmerman was an assistant at Missouri and helped the Tigers compile a 111-57 record in Columbia. While just 34-28 in his first two seasons, the individual improvements of the Tigers were evident in year three as Missouri was credited with the best turnaround in the nation in 2008-09, going 31-7 overall, winning the Tigers' first Big 12 Tournament Championship and advancing to the NCAA Elite 8. That 2008-09 team's trip to the NCAA Tournament was the first of three straight post-season appearances for the Tigers.

Zimmerman's first collegiate coaching position was at Alabama-Birmingham (UAB) when he joined Anderson for his first season with the Blazers in 2002-03. In four seasons, UAB advanced to four post season tournaments including three straight NCAA bids and a dramatic Sweet 16 run in 2004. That year the Blazers knocked off the No. 1 overall seed in the tournament and No. 2 ranked Kentucky after defeating Southeastern Conference Western Division Champion LSU in the first round. Along with its postseason accomplishments, UAB also won a share of the Conference USA championship in 2004 with its impressive 12-4 C-USA record.

Zimmerman's coach career began in the high school ranks in Arkansas where he spent seven years as a head coach at both Dardanelle and Planview-Rover high schools. He amassed an impressive 74-46 record as the head coach at Dardanelle over four

seasons and guided his team in 2000 to the quarterfinals of the state's Class AAA tournament. The Sand Lizards ended the 2000 season with a record of 24-11 and a No. 7 ranking. After a 17-10 record and state tournament appearance in 2001, Zimmerman led his team to a District 4A tournament championship in 2002 with an 18-12 record. He earned District Coach of the Year honors in each of his final three seasons and was named the KARV Dream Team Coach of the Year and River Valley Radio Coach of the Year in 2000.

As the head coach and athletics director at Planview-Rover, Zimmerman led the Panthers to three conference championships and was selected as the South Conference's Outstanding Boys Coach in 1996. His girls' team competed in the 1997 state tournament and finished with a state ranking of No. 10.

A veteran of the "Fastest 40 Minutes of Basketball" style that Anderson employs, Zimmerman learned the basics of the system when he was a manager for his alma mater and then head coach Nolan Richardson. In his three years working with the Razorbacks, Arkansas won two Southwest Conference Championships, two SWC Tournament titles and made three NCAA Tournament appearances. He was a part of Arkansas' 1990 Final Four team which ended the year 30-5 and also assisted with Razorback Basketball Camps throughout his tenure as manager and high school coach.

A 1990 graduate of Arkansas with a degree in physical education, Zimmerman joined the United State Army after he earned his degree. He would spend five years in the military, earning the rank of captain and graduating from Airborne School in 1991 and serving with the 1st Infantry Division (The Big Red One) between 1991-95. His other experiences in the military included Platoon Leader, Shop Officer, Company Executive Office and Battalion S-1.

MATT ZIMMERMAN QUICK FACTS

Joined the staff: April 6, 2011

Years of Coaching Experience: 16

Coaching Honors:

1996 - 4B South Conference Outstanding Boys Coach

Coaching History:

Arkansas (Assistant Coach)

Missouri (Assistant Coach, 2007-11)

Big 12 Tournament Champion ('09), Three NCAA bids

Alabama-Birmingham (Assistant Coach, 2003-06)
C-USA Co-Champion ('04), Three NCAA bids, One NIT bid

Dardanelle High School (Head Coach, 1999-02)

Plainview-Rover High School (Head Coach, 1996-98)

Playing History:

1982-86 - Wonderview (Ark.) High School

Personal:

Education: Arkansas – bachelor's in physical education (1990)



RAZORBACKS



A former Razorback and one of the best young recruiters in the nation, T.J. Cleveland returns to the University of Arkansas for the 2011-12 season. A nine-year coaching and staff veteran since his playing days at Arkansas, Cleveland's career path back to Fayetteville mirrors that of his mentor, Razorback head coach Mike Anderson.

A player for the Razorbacks from 1998-2002, Cleveland joined Anderson's staff at the University of Alabama-Birmingham (UAB) upon

graduation as a video coordinator and was named an assistant coach prior to the 2005-06 season. Cleveland joined his former coach at the University of Missouri for the 2006-07 season and in five seasons with the Tigers became known as a tireless worker and recruiter as well as one of the up and coming young coaches in the college game.

Following his fourth season with Missouri, Cleveland was asked to participate and was featured at Nike's Top Up & Coming Assistants Villa 7 Consortium. Those accolades were again extended to Cleveland following the 2010-11 season and made his second trip to the event in July.

Assistant Coach TJ Cleveland

TJ CLEVELAND QUICK FACTS

Joined the staff: April 6, 2011

Years of Coaching Experience: 9

Coaching Honors:

2010 - Nike Villa 7 Consortium NCAA's Top Up & Coming Assistant

Coaching History:

Arkansas (Assistant Coach)

Missouri (Assistant Coach, 2007-11)

Big 12 Tournament Champion ('09), Three NCAA bids

Alabama-Birmingham (Assistant Coach, 2003-06)

C-USA Co-Champion ('04), Three NCAA bids, One NIT bid

Playing History:

1998-02 - Arkansas

1995-98 - Minor (Ala.) High School

Personal

Education: Arkansas – bachelor's in communications (2002)

During his tenure with Missouri, Cleveland worked predominantly with the Tiger guards and his players flourished under his tutelage. In 2006-07, Cleveland's first season at Missouri, he mentored Stefhon Hannah to Big 12 Newcomer of the Year accolades. Another Cleveland trainee, J.T. Tiller, took co-Big 12 Defensive Player of the Year honors in 2008-09 and in between and since there have been several Missouri players that have either led or been at the top of the Big 12 and national rankings.

Along with the individuals that Cleveland has helped coach, executing Anderson's style of play from the guard position has been instrumental in the team success that Cleveland has enjoyed both as a player and coach. Missouri ranked second in the nation in turnover margin each of the last three seasons and led the nation in steals in 2010 with 10.9 per game and assists in 2009

with 18.4 per contest. Cleveland's last team at Missouri ranked No. 2 in the nation in both steals per game (9.7) and turnover margin (5.4). The Tigers also ranked among the nation's top 30 in five other statistical categories including scoring offense (10), assists per game (15), assist-turnover ratio (24), blocked shots per game (26) and scoring margin (27).

Cleveland's coaching career started at UAB where he worked his way up from video coordinator to assistant coach. In his one year as a coach with the Blazers, UAB advanced to the first round of the NCAA Tournament and ranked third in the nation in steals per game at 10.9 per contest. UAB also led Conference USA in assists, assist-turnover ratio, turnover margin and field goal percentage while ranking second in scoring, scoring margin and steals. Former Blazer Carldell Johnson ranked ninth in the nation in steals per game that year with 6.3 per outing, while also ranking 20th in steals per game at 2.6.

As a player for the Razorbacks, Cleveland was instrumental in Arkansas' 2000 run to the SEC Tournament title, the only SEC Tournament championship in school history. During Arkansas' four-day run to the tournament title, Cleveland scored 23 points, grabbed 10 rebounds, dished 10 assists and made 11 steals, all off the bench. His best game in the tournament came in the semifinals against LSU where he shot 50 percent from three, grabbed two rebounds and made seven steals.

During Cleveland's four-year career at Arkansas, the Razorbacks compiled a 76-50 overall record and made three trips to the NCAA Tournament. A two-year captain, Cleveland led the team in steals three times in his four seasons in Fayetteville and continues to rank tied for fifth on Arkansas' all-time steals list. Cleveland led the Razorbacks in assists two times and three-point percentage in 1999-00. His 112 assists in Southeastern Conference games ranks seventh on the Arkansas career charts.

As a prep player for Minor High School in Birmingham, Ala., Cleveland was an all-state and all-metro player as well as the MVP of the state tournament as a senior when he led his team to the state championship.

A 2000 graduate from Arkansas with a degree in communications, he is married to Ami (Watson).



Ami and TJ Cleveland

Support Staff



Jeff Daniels
Director of Operations

Beginning his first season with the Razorbacks in 2011-12, Jeff Daniels assumes the role of Director of Operations for the Arkansas men's basketball program. Joining Arkansas from Missouri where he spent five years on head coach Mike Anderson's staff, Daniels is a veteran of the game.

In his duties with the Razorbacks, Daniels is tasked with team travel, facility scheduling, the men's basketball budget and overseeing the administration of Mike Anderson's Razorback camps.


Daniels has been with Anderson for the past six years, one at Alabama-Birmingham and the past five at Missouri. He joined his longtime friend at the Division I level after a 10-year coaching career at Montevallo and Division II Valdosta State. His coaching career at his alma mater, Montevallo, began in 1995 when he was named the program's fifth head coach. His teams were well known for their defensive prowess and he guided the Falcons to steady improvements throughout his tenure. He was named the Gulf South Conference Coach of the Year in 2002 before accepting a position as associate head coach at Valdosta State in 2003.

In two seasons with Valdosta State, the Blazers went 43-13, won a Gulf South Conference championship and ranked as high as No. 3 in the nation. Daniels defensive mindset was instilled in the Blazers arsenal and Valdosta State ranked No. 1 in the nation in field goal percentage defense each of his two years with the program.

Daniels' coaching career began as a graduate assistant coach at Montevallo. He spent two years as a graduate assistant before accepting the full-time assistant position in 1986 on Rob Spivery's staff, helping guide the Falcons to its most successful stint in the programs history. Daniels first met Anderson during his junior college playing days as the two began their post-high school careers at Jefferson State Community College in 1979-80. The teammates reached the National Junior College Athletic Association's national title game, losing to a Nolan Richardson coached Western Texas team.

Following his JUCO days, Daniels began a two-year playing career at Montevallo. Daniels was awarded the Dean's Trophy for scholastic achievement as a junior and was named a captain prior to his senior campaign.

A native of Birmingham, Ala., Daniels attended Huffman High School. He and his wife, Robbie, have two children, son Andrew (15) and daughter, Makenzie (11).



The Daniels Family (L to R): Jeff, Andrew, Makenzie and Robbie



Scotty Thurman Director of Student-Athlete Development

No stranger to Arkansas Basketball, Scotty Thurman returned to the Razorbacks as Director of Student-Athlete Development for the 2010-11 season following a very good professional basketball and business career.

The man who hit the most famous shot in Arkansas basketball history, Thurman joined the Razorbacks in the summer of 2010 to assist Arkansas athletes in their growth as individuals off the court. Tasked with developing programs that make Arkansas' players more well-rounded people, Thurman takes his charge very seriously and has already scheduled several opportunities for the Razorbacks.

Along with his duties as a mentor to Arkansas' student-athletes, Thurman has also been tasked with bridging the gap between Arkansas' current and former players. Those results are also noticable as great Razorbacks like Ronnie Brewer, Lee Mayberry and others have already heard the call of one of their own. Thurman also assists with the mentorship of current student-athletes, academics and scheduling.

As a player for the Razorbacks, Thurman was with the program for three years before beginning his professional career. He was an All-American as a junior and still ranks 10th on Arkansas' all-time scoring list with 1,650 points. He continues to hold Arkansas' single season record for three-point baskets in a season with 102 and ranks second on the career three-point chart with 267. His signature moment, however, came in the finals of the 1994 NCAA Tournament when his three-point basket as time ticked down secured Arkansas a national champion-ship against the Duke Blue Devils.

Following his first stint with the Razorbacks, Thurman played 11 seasons of professional basketball overseas in Lebanon, Greece, Cyprus and Italy. His successful pro career came to a close after the 2006 season and he moved to Little Rock, Ark., where he eventually began working for the Episcopal Collegiate School as a teacher and coach.

Thurman received a bachelor's degree from Philander Smith College in 2003. He and his wife Regina have two children, Scotty Jr., and Romani.



The Thurman Family (L to R): Scotty Jr., Scotty, Romani and Regina

RAZORBACKS



Mike Anderson Jr.
Video Coordinator

Mike Anderson Jr. has been around the Arkansas basketball program for years, but begins his first year as a member of the staff in 2011-12. The son of Head Coach Mike Anderson, Anderson Jr. grew up with the Arkansas program as

his dad was an assistant with the Razorbacks for 17 years.

Anderson Jr. is the video coordinator for the Razor-backs and in that role he is in charge of collecting game tapes, breaking down practice and game footage for instructional use as well as organizing scouting video for the Razorback coaching staff.

Prior to accepting the video coordinator's role at Arkansas, Anderson Jr. was a graduate assistant at his alma mater, Missouri for two seasons. He assisted with practice set up and execution while working toward his master's degree.

A student-athlete at both Alabama-Birmingham and Missouri, Anderson Jr. earned four letters between the two schools. As a senior at Missouri, he played in 21 games and averaged 5.6 minutes per contest. He recorded a positive assist-turnover ratio in each of his three seasons with the Tigers and his final year added five steals to his career statistics. Anderson Jr. was a member of Missouri's 2008-09 team that went to the NCAA Regional Finals and ranked as high as No. 9 in the nation.

Anderson Jr. played one season at UAB before following his father to Missouri. That year he saw action in seven games and nabbed four steals in 26 minutes. The Blazers lost in the finals of the Conference-USA Tournament and played in the NCAA Championships first round.

A native of Fayetteville, Anderson Jr. earned his bachelor's degree in general studies with an emphasis in communication and sociology from Missouri in 2008. He is the son of Mike and Marcheita Anderson.



Support Staff David Deets

Strength Coach



Beginning his first season with the Razorback men's basketball program, David Deets is no stranger to Mike Anderson's style of basketball. He is a five-year veteran of the uptempo system having worked with Anderson and his staff at the Univer-

sity of Missouri for five seasons before joining them at Arkansas.

One of the most well respected men's basketball strength coaches in the country, Deets has been a featured speaker at national conferences and was one of seven individuals in Nike Basketball's SPARQ program. The Nike SPARQ program developed new testing measures for several sports with Deets contributing to the basketball standards.

Since his arrival at Arkansas, Deets has wasted no time in transforming the Razorback strength and conditioning area into one that will best serve Arkansas and Anderson's style. He has reorganized the room for more efficient training and renovated the overall look of the space.

Prior to joining Anderson and his staff at Arkansas, Deets spent five years at Missouri. He was instrumental in the renovations of Sally O. Nichols weight room and mentored four National Strength and Conditioning All-Americans. Deets off-season etiquette with the Tigers was instrumental in Missouri's three NCAA tournament runs and Big 12 Tournament Championship in 2009.

After graduating from Northeastern State University in 2000, Deets went on to a graduate assistantship at Oklahoma State. He would spend one year with the Cowboys before landing his first full-time job at Northwestern State in Natchitoches, La. As head strength and conditioning coach, Deets oversaw all the aspects of strength training for NSU's 14 intercollegiate sports. His career path would then take Deets to Texas Christian and back to Oklahoma State before settling in at Missouri prior to the 2006-07 season.

Deets earned his degree from Northeastern State in Health and Human Performance in 2000. The Newcastle, Okla., native and his wife Angela have two daughters, Emery Rose, four, and Violet Beatrice, one.



The Deets Family (L to R): Violet, Emery, David and Angela.

Support Staff



Felecia Saine **Director of Student-Athlete Academic Support and** Achievement

In her second year working with the Arkansas basketball team, Felecia Saine is no stranger to Razorback athletics as she begins her second stint at Arkansas, this time

as the Director of Student-Athlete Academic Support and Achievement. Saine joins the Razorbacks after a six-plusyear stint as the Assistant to the Director of Athletics for Academics at Georgetown University where she worked with the Hoya men's basketball team.

A native of Little Rock, Ark., Saine earned a bachelor's degree in business administration, finance from the University of Arkansas at Little Rock before receiving her Masters of Education, Sport Management from the Fayetteville campus in 1998. While earning her graduate degree, Saine worked with the Razorback football team as an academic counselor until 2002 when she took on the role of Academic Coordinator for Men's Basketball with the Razorbacks until her departure for Georgetown

An active participant in national organizations and forums, Saine is a member of the National Association of Academic Advisors for Athletics and the Black Coaches Association.



Phil Pierce **Associate Media Relations** Director

Phil Pierce joined the University of Arkansas Athletic Department in the fall of 1996 and over the past 15 years has been a part of many Razorback sports and memorable moments. Currently he is the media relations contact for the men's basketball and men's golf

teams while also overseeing the production of Razorback Game Day, Arkansas' official men's basketball game day program.

Joining the men's athletics department in 1996 as an intern, Pierce worked with four NCAA Championship track and field teams as well as the cross country and golf programs. Hired as an assistant communications director for women's athletics in January of 1998, Pierce worked primarily with the women's cross country/track and soccer programs, but also covered the media relations aspects for the swimming & diving and tennis teams at various points.

Following the blending of the Arkansas athletic departments, Pierce took over the media relations responsibilities for the baseball team and assisted with football. In the fall of 2009, he moved to the men's basketball and golf programs.

During Pierce's 15 years with the Razorbacks he has overseen the media responsibilities of four NCAA Championship track teams, 17 Southeastern Conference cross country and track titles, a College World Series run and was the media coordinator for eight NCAA Indoor Track and Field Championships. In addition he helped build Arkansas men's athletics first web site and was a part of nine years of Razorback soccer radio broadcasts.

A 1996 graduate of Baldwin-Wallace (Ohio) College, Pierce received a Bachelor's degree in sports management and business administration. While at Baldwin-Wallace he worked in the sports information office for three years and with all of the Yellow Jackets 20 varsity sports. A native of Darien, Conn., Pierce, his wife, Stephanie, and son Matthew, reside in Fayette-



Dave England Head Basketball Athletic Trainer

Dave England is in his 24th season as the head athletic trainer for the men's basketball team while also working with baseball, men's and women's tennis, men's golf and Razorback spirit

In his 29th full year and his 29th season as a member of the Arkansas ath-

letic training staff, England has been responsible for basketball since the 1983-84 season.

In 2004, he received the District 6 Athletic Trainer Service Award from the National Athletic Trainers Association. He was honored in 2000 as the Arkansas Athletic Trainers' Association Trainer of the Year.

England also worked at Arkansas as a student and graduate assistant athletic trainer. He returned to Fayetteville following a stint in the St. Louis Cardinals baseball organization.

A 1980 graduate of Arkansas with a bachelor's of science degree in education, England worked the 1976 Cotton Bowl and 1978 Orange Bowl football games as a student athletic trainer. He was a graduate assistant for Dean Weber in 1980-81

and went with the Hogs to the 1980 Hall of Fame Bowl. He also worked with baseball during those days and went to the 1979 College World Series where the Razorbacks finished second.

He then accepted an offer to work with the Cardinals. After spending some time in the lower levels of the organization, he worked his way up to the position of head trainer for the Cardinals' Double-A team in Little Rock. He returned to Arkansas in January 1984 as an assistant and was promoted to head athletic trainer in 1989.

In working with Razorback basketball, England has been to 16 NCAA tournaments and two NITs. He's made three trips to the Final Four and worked with the 1994 NCAA champions and the 1995 national runner-up. He returned to the College World Series with the baseball Hogs in 1985, 1987 and 2004 while the 2002 club advanced to a Super Regional. While working with football he has been to the Liberty and Cotton bowls twice, and the Orange, Holiday and Hall of Fame bowls.

One of the founding members of the Arkansas Athletic Trainers' Association in 1987, England was inducted into the AATA Hall of Fame in 1999.

He has two daughters, Jennifer, 28, and Alyson, 19, and a granddaughter, Ellie, nine months. He is married to the former Heather Cullum, who is the Director of Guest Services for the Athletic Department.

RAZORBACKS



Terry Mercer
Executive Assistant

A major component of the University of Arkansas basketball program, Terry Mercer is in her 34th year as the executive assistant for Razorback basketball. Her friendly demeanor welcomes visitors to the

basketball offices at Bud Walton Arena.

Mercer, whose career has spanned five head coaches, was one of the first people to welcome Mike Anderson back to Fayetteville as the two spent 17 years together in the head Razorbacks' first stint with the program.

She handles all correspondence for Coach Anderson and helps with the administrative details of the Mike Anderson Razorback Basketball Camp in addition to organizing Anderson's hectic schedule. Other duties include coordinating Coach Anderson's speaking engagements and handling the day-to-day business for Associate Head Coach Melvin Watkins.

Mercer has enjoyed the success of the Razorback program, making four trips to the Final Four and 23 NCAA Tournament excursions.

A native of Princeton, N.C., where she graduated from Saratoga High School in 1972, she worked for Southern Piping Company in Wilson, N.C., for six years before her husband, Elton, was transferred to Fayetteville.

She and Elton have a daughter, Heather, 32, a son, Jacob, 26, and two granddaughters. Heather is married to Dennis Starr, and they are the parents of Caitlyn, nine, and Kenleigh, six.





Joining Arkansas Head Coach Mike Anderson from Missouri is Amanda Creamer, Executive Assistant. No stranger to Arkansas, Creamer was a student at the University and later assisted with the

recruiting efforts and summer camps for three years.

Most recently, Creamer was the executive assistant to Mike Anderson at Missouri before returning to her alma mater. With the Tigers she maintained the day-to-day aspects of the office, handled Coach Anderson's schedule and oversaw student workers, among other duties.

Prior to moving to Columbia, Mo., Creamer was the office manager for the women's basketball team at Alabama-Birmingham for two years. In that capacity she assisted with the statistical crew for home games along with her other day-to-day tasks for the Blazers and their Dragon Club.

A native of Harrison, Ark., Creamer earned her bachelor's degree in journalism from Arkansas in 2000 and is close to earning her masters in the same discipline. In six years with the Razorbacks she worked as a student assistant in the Women's Communications Office as well as an intern in the Men's Sports Information Office. She began her work with men's basketball during the summer of 2001.

In addition to her work in athletic departments, Creamer has also worked with the Columbia (Mo.) Chamber of Commerce in various capacities.



Robert Kisabeth
Equipment Manager

Joining Arkansas after a stint with the Cleveland Browns of the National Football League, Robert Kisabeth brings four years of experience to his new position with the Razorbacks.

A native of Tiffin, Ohio, Kisabeth started down his career path while earning his undergraduate degree at Bowling Green State University in Bowling Green, Ohio. While with the Falcons, he worked with several Olympic sports as well as the football team, fitting student-athletes, assisting with team budgets, meeting with sales representatives and supervising student managers.

During the summer of his junior year, Kisabeth spent time with the Browns, eventually joining the staff upon his graduation in 2009. He spent time specifically with the team's quarterbacks during practice sessions while also handling the preparation, packing and logisitics of equipment for travel, repairing helmets and hardware, preparing footballs for games, practice and charity events, while also sustaining records using state-of-theart inventory software.

In his duties with the Razorbacks, Kisabeth has assumed the equipment duties for the men's and women's basketball, track and field and cross country teams. He is tasked with placing all equipment orders, keeping inventory and supervising the student managers program.

Kisabeth earned his undergraduate degree in Education/Sports Management Marketing focus with a marketing minor in May of 2009 from Bowling Green State University. He graduated Magna Cum Laude.

Managers / Student Assistants



Will Bartlett Manager



Kanon Brewer Manager



Blaine Brewington Manager



Alan Chaney Manager



Stanley Churchwell Manager



Ryne Colvin Manager



Brice Cox Weight Room Assistant



Alyson England Office Assistant



Ryne Eubanks Student Athletic Trainer



McKenzie Pierce Manager



Chris Sartorius Manager



Dylan Shields Manager



Phil Tabet Manager




Tyler Wayman Manager



ARKANSAS BASKETBALL



2011-12 RAZORBACKS



Milo Isyder

Guard • 5-10 • 165 • Sophomore • 1L Fayetteville, Ark. (Fayetteville HS)

2011-12 Preview:

Played limited minutes as a true freshman walk-on ... according to Coach Anderson "one of the most tenacious guys on the team who keeps coming after you on defense and has a good basketball IQ"

2010-11 (Freshman):

Saw limited action as a true freshman, playing in nine games and averaging 1.8 points and 0.4 rebounds ... made his first career shot against Mississippi Valley State, a three-point basket ... played a career high five minutes against North Carolina A&T, scoring eight points, getting one steal, dishing an assist and hitting 3-of-4 baskets, all career highs ... hit 3-of-4 free throws in Arkansas' win over Florida A&M while also grabbing a career high two rebounds and getting two steals ... UA Athletic Director's List (3.50-3.99) for fall semester ... UA Academic Champion (4.0) for spring semester ... SEC First-Year Honor Roll ... was a keynote speaker for the groundbreaking of Ozark Hall, the home of the Honors College.

In High School:


A two-time all-conference and all-state player ... named the Big 6, 7A West and regional MVP as a senior ... led Fayetteville High School to back-to-back-to-back 7A West conference titles ... point guard for the undefeated (30-0) 7A state championship team his junior year where Fayetteville was ranked No. 8 in the nation ... paced the Bulldogs to three state final four appearances, finishing third as a sophomore, champions as a junior and runner-up as a senior ... averaged 20.1 points, 2.5 rebounds, 5.0 assists and 3.0 steals per game as a senior ... posted a career high 33-point performance against Dobbyns Bennett ... named player of the game for the West at the Arkansas High School All-Star game.

Personal:

Son of Adnan and Paula Haydar ... born Dec. 16, 1991 ... majoring in exercise science-pre professional ... third athlete in Arkansas history to earn a Bodenhamer Fellowship ... his parents are both professors at Arkansas ... born Fuad Haydar but goes by the name Kikko.



2011-12 RAZORBACKS



KIKKO	KIKKO HAYDAR'S CAREER STATISTICS																								
(Overall)					To	otal		3-	PT					F	Reboun	ds									
Year	GP	GS	Min	Avg	FG	FGA	Pct	FG	FGA	Pct	FT	FTA	Pct	Off	Def	Tot	Avg	PF	F0	Ast	T0	Blk	Stl	Pts	Avg
2010-11	9	0	24	2.7	5	15	.333	3	8	.375	3	4	.750	1	3	4	0.4	7	0	4	1	0	4	16	1.8
TOTAL	9	0	24	2.7	5	15	.333	3	8	.375	3	4	.750	1	3	4	0.4	7	0	4	1	0	4	16	1.8
(SEC Only)					To	otal		3-	PT					F	Reboun	ds									
Year	GP	GS	Min	Avg	FG	FGA	Pct	FG	FGA	Pct	FT	FTA	Pct	Off	Def	Tot	Avg	PF	F0	Ast	T0	Blk	Stl	Pts	Avg
2010-11	2	0	4	2.0	1	5	.200	0	2	.000	0	0	.000	0	0	0	0.0	0	0	0	0	0	1	2	1.0
TOTAL	_	0	_			_	.200	0	_	.000	0	0	.000	0	0	0	0.0	0	0	0	0	0	-	_	1.0

Killo Leyder Ceme-by-Ceme

2010-11

Min	FG-A	3-A	FT-A	Reb	PF	Α	T0	Blk	Stl	Pts
2	0-0	0-0	0-0	0	1	0	0	0	0	0
5	0-1	0-0	0-0	1	2	0	1	0	0	0
2	1-2	1-2	0-0	0	1	1	0	0	0	3
5	3-4	2-3	0-0	1	2	1	1	0	1	8
1	0-0	0-0	0-0	0	1	0	0	0	0	0
0	0-0	0-0	0-0	0	0	0	0	0	0	0
4	1-4	0-1	0-0	0	0	0	0	0	1	2
5	0-3	0-1	3-4	2	0	1	0	0	2	3
0	0-1	0-1	0-0	0	0	0	0	0	0	0
24	5-15	3-8	3-4	4	7	4	1	0	4	16
	2 5 2 5 1 0 4 5	2 0·0 5 0·1 2 1·2 5 3·4 1 0·0 0 0·0 4 1·4 5 0·3 0 0·1	2 0.0 0.0 5 0.1 0.0 2 1.2 1.2 5 3.4 2.3 1 0.0 0.0 0 0.0 0.0 4 1.4 0.1 5 0.3 0.1 0 0.1 0.1	2 0-0 0-0 0-0 5 0-1 0-0 0-0 2 1-2 1-2 0-0 5 3-4 2-3 0-0 1 0-0 0-0 0-0 0 0-0 0-0 0-0 4 1-4 0-1 0-0 5 0-3 0-1 3-4 0 0-1 0-0	2 0·0 0·0 0·0 0·0 0 5 0·1 0·0 0·0 1 2 1·2 1·2 0·0 0 5 3·4 2·3 0·0 1 1 0·0 0·0 0·0 0 0 0·0 0·0 0·0 0 4 1·4 0·1 0·0 0 5 0·3 0·1 3·4 2 0 0·1 0·1 0·0 0	2 0-0 0-0 0-0 0 1 5 0-1 0-0 0-0 1 2 2 1-2 1-2 0-0 0 1 5 3-4 2-3 0-0 1 2 1 0-0 0-0 0-0 0 0 1 0 0-0 0-0 0-0 0 0 0 4 1-4 0-1 0-0 0 0 5 0-3 0-1 3-4 2 0 0 0-1 0-1 0-0 0 0	2 0-0 0-0 0-0 0 1 0 5 0-1 0-0 0-0 1 2 0 2 1-2 1-2 0-0 0 1 1 5 3-4 2-3 0-0 1 2 1 1 0-0 0-0 0-0 0-0 0 1 0 0 0-0 0-0 0-0 0-0 0 0 0 4 1-4 0-1 0-0 0 0 0 5 0-3 0-1 3-4 2 0 1 0 0-1 0-1 0-0 0 0 0	2 0·0 0·0 0·0 0·0 0 1 0 0 5 0·1 0·0 0·0 1 2 0 1 2 1·2 1·2 0·0 0 1 2 1 1 1 0·0 0·0 0·0 1 2 1 1 1 0·0 0·0 0·0 0 1 2 1 1 1 0·0 0·0 0·0 0 0 1 0 0 0 0·0 0·0 0·0 0 0 0 0 0 4 1·4 0·1 0·0 0 0 0 0 0 5 0·3 0·1 3·4 2 0 1 0 0 0·1 0·1 0·1 0·0 0 0 0 0	2 0·0 0·0 0·0 0·0 0 1 0 0 0 5 0·1 0·0 0·0 1 2 0 1 0 2 1·2 1·2 0·0 0 1 1 0 0 5 3·4 2·3 0·0 1 2 1 1 0 1 0·0 0·0 0·0 0 1 0 0 0 0·0 0·0 0·0 0 1 0 0 0 0 0·0 0·0 0·0 0 0 0 0 0 0 4 1·4 0·1 0·0 0 0 0 0 0 0 0 0·1 0·1 0·1 0·0 0 0 0 0 0 0 0·1 0·1 0·1 0·0 0 0 0 0 0	2 0-0 0-0 0-0 0 1 0 0 0 0 0 0 5 0-1 0-0 0 0 1 2 0 1 0 0 0 0 0 0 0 0 0 0 0 0 0









Guard • 6-1 • 193 • Junior • 2L Jackson, Miss. (Callaway HS)

2011-12 Preview:

Strong defender on the ball ... takes care of the ball at the point ... named an honors candidate by *Lindy's* Sports College Basketball preview ... according to Coach Anderson "blue collar guy whose on-the-ball pressure is

good, has a great eye for distributing the basketball and commands the respect and leadership of the team."

2010-11 (Sophomore):

Improved his scoring, three-point shooting and rebounding significantly between freshman and sophomore seasons ... more than doubled his scoring and hit 42 percent of his three-point shots ... averaged 8.4 points, 2.8 rebounds and 2.97 assists ... led the team in assists (92) and steals (35) ... scored in double figures 11 times ... ranked 11th in the SEC in assists per game (3.0) ... scored a career high 19 points and three three-point baskets against Seton Hall ... scored 16 points including hitting 10-of-10 from the charity stripe, mostly in the closing moments, against Auburn while grabbing a career best seven defensive and eight total rebounds ... made a career high four three-point baskets against Texas-Arlington on his way to 15 points ... then career high six defensive boards against South Carolina and then career high tying six total rebounds ... season best eight assists to just three turnovers in win over Tennessee ... scored 12 points and grabbed five rebounds against No. 25 Texas A&M ... played 30 minutes, scored 10 points, dished four assists and had just one turnover against No. 22 Kentucky ... Athletic Department Honor Roll (3.0-3.49) during spring semester.

2009-10 (Freshman):

Started the first 14 games of the season ... averaged 4.0 points, 1.7 rebounds and 2.6 assists ... ranked second on the Razorbacks in assists (74) and steals (34) ... 1.5 assist-turnover ratio ... played all 40 minutes against No. 20 Louisville with seven assists and three turnovers ... scored a career best 17 points against Morgan St. on 57% shooting and eight free throws ... career best 11 assists vs. three turnovers against East Tennessee State ... scored only two points but played tireless defense in road upset of No. 18 Ole Miss with two steals and two assists in the game ... made four steals and scored six points against Georgia in the first round of the SEC Tournament.



In High School:

Led Callaway High School (33-6) to the Mississippi Class 4A and overall state championship ... finalist for the state's Mr. Basketball award ... averaged 20.9 points, 6.3 assists and 5.1 rebounds ... ranked No. 46 point guard in the nation by ESPN ... earned his team's best defense and best offense awards as a senior ... team captain ... earned the most assists award three years ... team MVP twice ... averaged 11.0 points and 6.0 assists as a sophomore, and 13.0 points and 7.0 assists as a junior ... signed with the Razorbacks after also receiving offers from Florida State, Baylor, Wichita State, Alabama-Birmingham, Tulane and Georgia State.

Personal:

Son of Julia Nobles and James Williams ... born July 12, 1990 ... majoring in criminal justice.



JULYS	JULYSSES NUBLES, CAREER STATISTICS																								
(Overall)					To	otal		3-	PT					F	Reboun	ds									
Year	GP	GS	Min	Avg	FG	FGA	Pct	FG	FGA	Pct	FT	FTA	Pct	Off	Def	Tot	Avg	PF	FO	Ast	TO	Blk	Stl	Pts	Avg
2009-10	28	14	513	18.3	36	90	.400	12	33	.364	28	51	.549	4	43	47	1.7	50	1	74	49	0	34	112	4.0
2010-11	31	12	768	24.8	80	208	.385	29	69	.420	72	102	.706	11	76	87	2.8	78	3	92	77	2	35	261	8.4
TOTAL	59	26	1281	21.7	116	298	.389	41	102	.402	100	153	.654	15	119	134	2.3	128	4	166	126	2	69	373	6.3
(SEC Only)					To	otal		3-	PT					F	Reboun	ds									
Year	GP	GS	Min	Avg	FG	FGA	Pct	FG	FGA	Pct	FT	FTA	Pct	Off	Def	Tot	Avg	PF	F0	Ast	TO	Blk	Stl	Pts	Avg
2009-10	13	0	133	10.2	12	28	.429	5	14	.357	2	7	.286	1	12	13	1.0	12	0	12	9	0	10	31	2.4
2009-10 2010-11	13 16	0 7			12 38	28 110	.429 .345	5 12	14 33	.357 .364	2 42	7 59	.286 .712	1 8	12 42	13 50	1.0 3.1	12 40	0 2	12 47	9 38	0 2	10 12	31 130	2.4 8.1

2011-12 RAZORBACKS

Julyses Mobles Came-by-Came

2010-11

2010-11											
Opponent	Min	FG-A	3-A	FT-A	Reb	PF	Α	T0	Blk	Stl	Pts
Grambling St.*	22	2-4	1-3	0-1	3	4	4	0	0	1	5
Fla. Gulf Coast*	22	3-5	1-2	0-2	1	2	7	4	0	3	7
SE Missouri St.*	28	5-9	1-1	2-2	2	2	5	1	0	2	13
UAB*	32	4-11	0-2	2-2	1	5	2	1	0	4	10
Oklahoma	15	1-5	0-1	4-4	1	1	1	1	0	1	6
Troy	28	0-6	0-2	8-10	5	3	2	3	0	1	8
vs Seton Hall	27	7-12	3-4	2-2	3	1	1	3	0	1	19
Miss. Valley St.	14	2-4	2-2	0-0	5	4	5	1	0	0	6
vs Texas A&M	31	3-5	0-2	6-10	5	4	2	3	0	1	12
Texas Southern	29	2-5	0-1	1-2	2	0	5	7	0	1	5
N. Carolina A&T	17	3-7	2-4	0-0	0	2	1	4	0	3	8
UTA	25	4-6	4-5	3-4	0	3	5	3	0	2	15
at Texas	22	1-7	0-2	0-0	3	1	2	6	0	3	2
Tennessee*	32	2-7	1-2	2-2	2	3	8	3	0	3	7
at LSU*	29	1-10	0-6	2-2	0	5	1	1	0	0	4
Alabama*	37	2-7	0-1	6-8	3	3	2	1	0	2	10
at South Carolina*	23	3-5	0-0	6-7	6	5	4	2	0	2	12
Florida*	25	1-8	1-2	3-6	3	3	3	2	0	2	6
Auburn*	26	3-6	0-2	10-10	8	3	4	5	1	0	16
at Vanderbilt	24	3-9	1-3	0-1	4	1	4	1	0	1	7
Georgia	18	2-5	0-1	1-2	4	2	2	2	0	0	5
Mississippi	27	4-8	1-1	5-6	4	2	3	1	0	0	14
at Mississippi St.	19	4-9	1-4	0-0	1	1	1	1	0	0	9
LSU	24	1-2	0-0	3-5	3	2	2	3	0	1	5
Florida A&M	16	2-7	1-2	2-4	2	2	1	1	0	0	7
at Alabama	14	0-3	0-0	0-0	3	0	2	4	0	0	0
Kentucky	30	4-10	2-4	0-1	1	4	1	1	1	0	10
at Auburn	29	1-7	0-0	2-4	3	1	2	4	0	0	4
Mississippi St.	28	3-5	2-3	0-0	3	1	3	3	0	1	8
at Mississippi*	30	4-9	3-4	2-5	2	4	5	4	0	0	13
vs Tennessee*	25	3-5	2-3	0-0	4	4	2	1	0	0	8

2009-10

Opponent	Min	FG-A	3-A	FT-A	Reb	PF	Α	TO	Blk	Stl	Pts
Alcorn St.*	32	3-8	1-1	1-2	3	3	9	2	0	5	8
vs Louisville*	40	2-3	0-1	5-8	4	1	7	3	0	4	9
Appalachian St.*	44	2-6	1-3	4-4	2	3	7	3	0	1	9
Morgan St.*	37	4-7	1-1	8-12	3	3	6	3	0	3	17
ETSU*	35	2-8	0-3	1-3	2	4	11	3	0	1	5
S. Alabama*	18	1-3	1-2	0-0	2	5	0	3	0	0	3
at Oklahoma*	22	1-4	0-1	1-2	1	3	1	3	0	0	3
Miss. Valley St.*	29	3-5	2-3	2-2	6	3	6	1	0	2	10
Delaware St.*	16	1-1	0-0	0-0	2	2	3	2	0	1	2
Alabama St.*	30	2-3	1-2	3-6	1	1	4	5	0	2	8
Stephen F. Austin*	15	0-3	0-1	1-2	1	3	3	4	0	0	1
Missouri St.*	16	0-2	0-0	0-0	1	1	2	4	0	0	0
Baylor*	12	0-2	0-0	0-0	2	1	1	2	0	1	0
UAB*	9	0-1	0-1	0-1	1	2	0	1	0	0	0
at Mississippi State	2	0-1	0-0	0-0	0	0	0	0	0	0	0
Alabama	2	0-0	0-0	0-0	0	0	0	0	0	0	0
at Kentucky	9	2-2	0-0	0-0	0	0	1	0	0	1	4
Mississippi St.	3	0-0	0-0	0-1	0	0	0	0	0	0	0
at Ole Miss	19	1-4	0-2	0-0	2	0	2	0	0	2	2
at Georgia	11	0-2	0-1	0-0	0	1	0	2	0	1	0
Auburn	5	0-0	0-0	0-0	0	0	2	0	0	2	0
LSU	16	2-3	1-2	1-2	4	1	2	1	0	1	6
at Alabama	14	0-2	0-1	0-0	2	2	1	0	0	1	0
S. Carolina	15	2-3	1-2	0-2	1	1	1	3	0	0	5
at Auburn	13	0-2	0-1	0-0	0	3	1	0	0	1	0
Vanderbilt	10	1-2	1-2	0-0	1	3	1	2	0	1	3
OLE MISS	14	4-7	2-3	1-2	3	1	1	1	0	0	11
vs Georgia	25	3-6	0-0	0-2	3	3	2	1	0	4	6

513 36-90 12-33 28-51

Totals 768 80-208 29-69 72-102 87 78 92 77 2 35 261







Forward • 6-7 • 227 • Junior • 2L

Newport News, Va. (The Miller School [Charlottesville, Va.])

2011-12 Preview:

Completely healed from foot injuries that plagued him last season ... should return to form that made him unanimous selection to SEC All-Freshman team in 2010 ... named an honors candidate by *Lindy's Sports College Basketball*

preview ... ranks 10th on Arkansas' career scoring average (14.0) and sixth in career rebounding average (6.1) for SEC games ... according to Coach Anderson "very versatile forward, has a lot of basketball instincts and knows how to score around the basket, should be one of our leading rebounders and one of the most experienced players on the team."

2010-11 (Sophomore):

Missed two games early as coaches eased him back from an off-season broken foot ... after a slow start, finished the year second on the team in scoring (10.8), rebounding (4.5) and shooting percentage (46.6) ... scored in double figures 15 times with four double-doubles ... ranked 30th in the SEC in points per game (10.8) and tied for 21st in points per game in league competition (13.0) ... season best 22 points and 10 rebounds in upset of No. 22 Kentucky including five offensive boards in career best 39 minutes ... scored in double digits in 12 of 16 SEC games ... 21 points against South Carolina on 7-11 from the floor and 7-12 from charity stripe ... double-double against Mississippi State with 14 points and career best 13 rebounds ... 19 points on 7-of-13 shooting and 5-of-8 at the free throw line against Ole Miss ... honorable mention preseason All-America (Athlon), preseason first-team All-SEC (Athlon, Blue Ribbon, SEC Coaches), preseason second-team All-SEC (SEC Media), No. 9 inside-out threat (Athlon-Hoops Superlative).

2009-10 (Freshman):

Rivals.com third-team Freshman All-American ... unanimous selection to SEC All-Freshman team by league coaches ... SEC All-Freshman team by Sporting News ... third leading scorer among freshmen in Arkansas history (Scotty Thurman, Joe Johnson) ... second leading rebounder among freshmen in school history (Sidney Moncrief) ... No. 6 freshman in the nation in field goal percentage (.500) ... averaged 14.9 points and 6.7 rebounds ... ranked No. 78 in the nation and No. 6 among freshmen in field goal percentage (50.0) ... led the team in rebounds, blocked shots, points, games played, games

started and field goal percentage ... SEC Freshman of the Week on Feb. 1 after the Miss. St. and Ole Miss games ... led the team in scoring 10 and rebounding 13 times ... tallied seven 20-point games ... scored in double figures in 23 of 32 games ... three double-doubles ... career high 29 points against Appalachian St. ... SEC career high 27 points against Vanderbilt ... scored 26 points on 10-16 from the floor and 6-7 from the line against South Carolina and 23 at Auburn for his first back-to-back 20-point games ... in first conference game scored 25 points against Miss. St. with eight rebounds (five offensive), three assists and two steals ... named No. 18 Impact Freshman by *Foxsports.com* in the preseason ... in the summer attended the Kevin Durant and LeBron James Skills Academies.


In High School:

Averaged 22.0 points, 10.0 rebounds and 3.0 blocked shots as a senior ... the Miller School in Charlottesville, Va., went 32-4 his senior year and won the Virginia Independent Schools Division II title over Atlantic Shores where he scored 15 points in a 69-61 victory ... He tallied 14 points in a 48-45 victory over Blue Ridge to claim the Division I title ... ranked the No. 16 power forward and No. 47 overall prospect by Scout.com ... ranked the No. 25 power forward and No. 73 prospect by ESPN ... averaged 22.0 points, 12.0 rebounds and 3.0 blocked shots as a junior on a club that went 34-3 ... state player of the year in both 2007 and 2008 ... also played one year of lacrosse at the Miller School ... signed with Arkansas after also considering Pittsburgh, Kansas State, Clemson, Virginia Tech, Virginia, Maryland, Florida State, New Mexico, North Carolina State, LaSalle and Massachusetts.

Personal:

Son of James and Anna Powell ... born Jan. 15, 1990 ... he is majoring in sociology.

2011-12 RAZORBACKS



WARSE	MARSHAWN POWELL'S CAREER STATISTICS																								
(Overall)					To	ital		3-	PT					F	Reboun	ds									
Year	GP	GS	Min	Avg	FG	FGA	Pct	FG	FGA	Pct	FT	FTA	Pct	Off	Def	Tot	Avg	PF	F0	Ast	TO	Blk	Stl	Pts	Avg
2009-10	32	32	992	31.0	190	380	.500	8	37	.216	90	142	.634	74	141	215	6.7	87	2	45	66	42	32	478	14.9
2010-11	28	18	628	22.4	117	251	.466	7	28	.250	62	94	.660	46	81	127	4.5	72	3	29	41	14	21	303	10.8
TOTAL	60	50	1620	27.0	307	631	.487	15	65	.231	152	236	.644	120	222	342	5.7	159	5	74	107	56	53	781	13.0
(SEC Only)					To	ıtal		3-	PT					F	Reboun	ds									
Year	GP	GS	Min	Avg	FG	FGA	Pct	FG	FGA	Pct	FT	FTA	Pct	Off	Def	Tot	Avg	PF	F0	Ast	TO	Blk	Stl	Pts	Avg
2009-10	16	16	509	31.8	99	196	.505	2	16	.125	41	61	.672	42	69	111	6.9	44	1	25	34	19	14	241	15.1
2010-11	16	15	417	26.1	77	166	.464	5	17	.294	49	72	.681	32	52	84	5.3	47	2	15	25	8	15	208	13.0
TOTAL	32	31	926	28.9	176	362	.486	7	33	.212	90	133	.677	74	121	195	6.1	91	3	40	59	27	29	449	14.0

2011-12 RAZORBACKS

Marshawn Powell Ceme-by-Ceme

2010-11


2010-11											_
Opponent	Min	FG-A	3-A	FT-A	Reb	PF	A	TO	Blk	Stl	Pts
Grambling St.	15	3-7	1-1	0-0	5	1	2	0	0	0	7
UAB	25	3-11	0-2	0-1	4	2	0	1	1	1	6
Oklahoma	12	1-4	0-0	0-0	2	1	1	0	1	0	2
Troy	20	2-3	0-0	4-5	4	1	0	4	0	2	8
vs Seton Hall	24	5-10	0-0	2-4	10	3	0	2	0	0	12
Miss. Valley St.	23	7-14	0-1	3-4	2	2	1	0	2	1	17
vs Texas A&M*	10	3-5	1-3	0-0	1	5	0	2	0	0	7
Texas Southern	1	0-0	0-0	0-0	1	0	0	0	0	0	0
UTA	23	3-7	0-1	3-4	5	3	2	1	1	2	9
at Texas	18	4-11	0-1	1-2	3	2	1	2	0	0	9
Tennessee*	27	7-12	0-1	0-1	3	2	3	1	0	1	14
at LSU*	21	7-12	0-0	1-1	6	4	0	0	0	0	15
Alabama*	31	5-15	0-1	7-11	3	3	1	1	1	1	17
at South Carolina*	26	7-11	0-0	7-12	5	5	0	2	0	0	21
at Florida*	25	4-8	0-2	2-3	6	2	0	3	0	0	10
Auburn*	27	4-9	0-0	5-8	11	2	1	0	1	1	13
at Vanderbilt*	16	3-6	0-1	0-1	4	4	0	1	0	1	6
Georgia*	28	5-12	1-2	5-8	3	2	1	1	1	1	16
Mississippi	27	7-13	0-1	5-8	4	2	0	0	1	2	19
at Mississippi St.*	21	2-8	0-1	0-0	5	3	0	3	1	1	4
LSU*	21	4-5	0-0	6-6	1	3	0	3	0	3	14
Florida A&M*	21	7-9	0-0	0-2	5	1	5	0	0	0	14
at Alabama*	20	2-5	0-0	1-2	3	2	1	3	0	0	5
Kentucky*	39	9-19	2-3	2-2	10	2	1	2	0	0	22
at Auburn*	19	0-4	0-1	4-4	1	4	2	2	1	1	4
Mississippi St.*	35	5-12	2-3	2-2	13	5	4	2	0	1	14
at Mississippi*	34	6-15	0-1	2-3	6	2	1	1	2	2	14
vs Tennessee*	19	2-4	0-2	0-0	1	4	2	4	1	0	4
Totals	628	117-251	7-28	62-94	127	72	29	41	14	21	303

2009-10

Opponent	Min	FG-A	3-A	FT-A	Reb	PF	Α	T0	Blk	Stl	Pts
Alcorn St.*	29	7-13	0-2	3-6	11	3	1	2	5	1	17
vs Louisville*	35	5-15	0-1	5-9	11	2	2	2	0	0	15
Appalachian St.*	32	13-20	2-4	1-2	7	4	1	2	2	0	29
Morgan St.*	35	7-12	0-1	3-6	3	2	2	1	1	0	17
ETSU*	25	2-4	0-0	0-1	3	5	3	3	1	0	4
S. Alabama*	28	0-6	0-0	4-8	5	4	2	4	1	1	4
at Oklahoma*	27	6-10	0-0	0-0	8	4	0	1	1	0	12
Miss. Valley St.*	23	5-13	1-2	4-5	7	1	2	1	2	0	15
Delaware St.*	34	8-11	1-1	4-10	9	0	2	3	1	2	21
Alabama St.*	20	5-7	0-0	3-3	6	3	1	2	1	2	13
Stephen F. Austin*	38	4-15	0-2	1-1	6	1	1	0	3	2	9
Missouri St.*	34	6-10	1-2	4-6	7	2	0	1	1	3	17
Baylor*	23	6-15	0-0	2-4	6	3	1	1	1	1	14
UAB*	37	8-15	0-0	6-7	3	3	1	5	1	2	22
Texas*	35	6-11	1-4	5-7	6	4	0	0	1	4	18
at Mississippi St.*	33	10-16	0-0	5-7	8	3	3	2	0	2	25
Alabama*	35	8-13	0-1	2-2	10	2	0	2	0	1	18
Florida*	33	7-10	0-2	0-0	4	2	0	1	2	0	14
at Kentucky*	26	4-12	0-0	1-4	8	4	0	1	0	0	9
Mississippi St.*	29	3-6	0-2	3-4	9	4	2	2	2	1	9
at Ole Miss*	34	7-13	0-3	5-6	6	1	3	1	3	0	19
at Georgia*	33	4-9	1-1	2-5	9	4	2	3	1	1	11
Auburn*	34	7-16	0-1	5-6	6	3	3	1	0	1	19
LSU*	24	3-7	0-0	3-4	5	2	0	1	2	0	9
at Alabama*	34	5-10	0-0	0-0	4	3	3	2	1	0	10
South Carolina*	36	10-16	0-1	6-7	8	1	0	2	1	0	26
at Auburn *	31	10-16	0-1	3-3	7	3	3	5	0	3	23
at LSU *	23	2-3	0-0	1-2	2	5	2	7	0	1	5
Vanderbilt*	31	12-21	1-2	2-5	9	4	2	2	2	1	27
at Tennessee*	35	4-16	0-1	0-0	10	1	1	1	3	3	8
Mississippi*	38	3-12	0-1	3-6	6	2	1	1	2	0	9
vs Georgia*	28	3-7	0-2	4-6	6	2	1	4	1	0	10

Totals 992 190-380 8-37 90-142 215 87 45 66 42 32 47







MICHAR SANCHIA

Forward • 6-8 • 235 • Senior • 3L Springdale, Ark. (Har-Ber HS)

2011-12 Preview:

Healthy after nearly a year-and-a-half on the sideline with plantar fasciitis and other foot ailments ... great motor and effort ... according to Coach Anderson "does all the dirty work in the trenches, whether it is take charges, grab

loose balls, deflections, he'll be in a position now where he will have a chance to score, up-tempo basketball will allow him to showcase his God-given abilities."

2010-11 (Junior):

Missed the first 11 games of the season with a stress fracture and reaction in his foot ... destroyed his career highs in almost every category in upset at No. 19 Vanderbilt with 20 points on 8-of-12 shooting and 4-of-6 from the free throw line in a season high 33 minutes ... averaged 3.5 points and 2.4 rebounds per game ... made his first start since his redshirt freshman year against Ole Miss and grabbed a season best five rebounds ... grabbed a season best three offensive boards in upset of No. 22 Kentucky ... came up with a pair of rebounds in the closing moments against Alabama to secure a victory ... scored eight points, grabbed four rebounds, had one assist and two steals against Tennessee at the SEC Tournament ... UA Athletic Department Honor Roll (3.00-3.49) for fall and spring semesters.

2009-10 (Sophomore):

Missed the first five and final 23 games of the season to plantar fasciitis ... played in four contests in late November and early December ... averaged 4.0 points and 1.8 rebounds per contest in 58 minutes of action ... posted a season best seven points at Oklahoma and grabbed a season high three rebounds against Delaware St.

2008-09 (Freshman):

Played in all 30 games with 28 starts ... averaged 5.9 points, 4.9 rebounds (third on the team) and 23.3 minutes ... Hit 44.8 (56-125) percent of his shots and 72.2 (65-90) percent of his free throws ... averaged 5.1 points and 3.7 rebounds in SEC play ... led the team in rebounding four times ... double digits in scoring six times and rebounding four times ... scored five points and grabbed a season best 12 rebounds in the season opener against Southeastern Louisiana ... grabbed another 12 rebounds and added 12 points against California-Davis for his first double-double ... first Razorback to open a season with three straight double-figure rebounding efforts since

Derek Hood in 1997 with 11 rebounds at Missouri State ... scored 12 points and six rebounds in upset of No. 4 Oklahoma ... played with Reach USA, a division of Sports Reach (a Christian sports ministry), in a summer tour of China averaging 8.2 points and 7.0 rebounds on a team that went 1-3-1 against the third-ranked professional team in the country ... named to SEC Academic Honor Roll

2007-08 (Redshirt):


Redshirted his true freshman year because of Arkansas' depth at the front court ... averaged 9.0 points and 4.5 rebounds in two exhibition games in Cancun over Labor Day weekend ... scored the game-winning basket in the final seconds against Quintana Roo ... named to Lon Farrell Academic Honor roll in the fall.

In High School:

Averaged 15.8 points, 13.8 rebounds and 7.0 assists for Har-Ber High School ... led the Wildcats to a 24-6 record and the Class 7A championship game as a senior ... recorded a double-double in every conference game he played ... first-team All-Arkansas, all-state and Class 7A state all-tournament team ... all-area by the Morning News ... scored 16 points and grabbed seven rebounds in state title game and 18 points and 14 boards in state semifinal ... averaged 18.0 points 11.0 rebounds as a junior ... Har-Ber went 15-14 as a team ... as a sophomore averaged 18.0 points and 12.0 rebounds ... was ranked among the top 50 sophomores in the nation by Scout.com ... invited to the NBA Players Association Camp and Reebok ABCD camp ... played AAU basketball while considering his college and prep school options for the Arkansas Hawks and averaged 20.0 points and 13.0 rebounds ... was an honors graduate and a member of the Fellowship of Christian Athletes ... signed with Arkansas after also considering Kentucky, Wake Forest, Colorado, Michigan, New Mexico, New Mexico State and Tennessee.

Personal:

Son of Albert and Kim Sanchez ... born Aug. 21, 1988 ... earned his degree in operations management in 2011 and currently pursuing his masters in engineering ... his mother played basketball at Arkansas and his father ran track for the Razorbacks.



MICHAEL SANCHEZ'S CAREER STATISTICS																									
(Overall)		Total					3-	3-PT Rebounds																	
Year	GP	GS	Min	Avg	FG	FGA	Pct	FG	FGA	Pct	FT	FTA	Pct	Off	Def	Tot	Avg	PF	F0	Ast	TO	Blk	Stl	Pts	Avg
2008-09	30	28	699	23.3	56	125	.448	0	1	.000	65	90	.722	48	100	148	4.9	85	1	20	40	6	18	177	5.9
2009-10	4	0	58	14.5	3	11	.273	0	1	.000	10	17	.588	3	4	7	1.8	12	1	3	7	0	2	16	4.0
2010-11	20	1	280	14.0	23	56	.411	0	0	.000	24	41	.585	18	30	48	2.4	40	0	10	23	2	10	70	3.5
TOTAL	54	29	1037	19.2	82	192	.427	0	2	.000	99	148	.669	69	134	203	3.8	137	2	33	70	8	30	263	4.9
(SEC Only)			Total 3-PT						Rebounds																
Year	GP	GS	Min	Avg	FG	FGA	Pct	FG	FGA	Pct	FT	FTA	Pct	Off	Def	Tot	Avg	PF	F0	Ast	T0	Blk	Stl	Pts	Avg
2008-09	16	14	352	22.0	24	58	.414	0	1	.000	33	47	.702	23	36	59	3.7	45	0	5	21	1	9	81	5.1
2010-11	16	1	228	14.3	16	44	.364	0	0	.000	18	28	.643	14	24	38	2.4	31	0	8	20	2	7	50	3.1
TOTAL	32	15	580	18.1	40	102	.392	0	1	.000	51	75	.680	37	60	97	3.0	76	0	13	41	3	16	131	4.1

2011-12 RAZORBACKS

Micheel Senchez Came-by-Came

2010-11

Opponent	Min	FG-A	3-A	FT-A	Reb	PF	Α	TO	Blk	Stl	Pts
UTA	6	2-2	0-0	0-0	2	3	0	1	0	0	4
at Texas	8	1-1	0-0	0-1	1	3	0	0	0	1	2
Tennessee	12	0-0	0-0	1-2	4	2	1	3	0	1	1
at LSU	12	0-3	0-0	2-2	3	1	0	1	0	0	2
Alabama	8	0-1	0-0	2-4	2	2	0	0	0	1	2
at South Carolina	2	0-0	0-0	0-0	1	1	0	0	0	0	0
Florida	14	2-5	0-0	0-0	1	2	0	1	0	1	4
Auburn	11	1-1	0-0	0-0	1	1	1	1	1	0	2
at Vanderbilt	33	8-12	0-0	4-6	3	3	2	2	0	1	20
Georgia	8	0-1	0-0	0-0	1	3	0	1	0	1	0
Mississippi*	23	0-3	0-0	3-7	5	3	2	2	0	0	3
at Mississippi St.	12	0-2	0-0	0-0	3	3	0	1	1	0	0
LSU	18	2-4	0-0	1-2	5	2	1	2	0	1	5
Florida A&M	15	3-7	0-0	0-0	3	3	1	2	0	0	6
at Alabama	21	1-4	0-0	2-2	2	4	1	1	0	1	4
Kentucky	12	0-2	0-0	0-0	4	2	0	1	0	0	0
at Auburn	22	2-4	0-0	3-3	2	0	0	3	0	0	7
Mississippi St.	10	0-1	0-0	0-0	0	1	0	1	0	0	0
at Mississippi	10	0-1	0-0	0-0	1	1	0	0	0	0	0
vs Tennessee	23	1-2	.0-0	6-12	4	0	1	0	0	2	8

2009-10

Opponent	Min	FG-A	3-A	FT-A	Reb	PF	Α	T0	Blk	Stl	Pts
S. Alabama	16	0-0	0-0	6-10	2	3	2	2	0	0	6
at Oklahoma	24	3-7	0-1	1-1	2	5	0	4	0	1	7
Miss. Valley St.	14	0-4	0-0	2-4	3	3	1	1	0	1	2
Delaware St.	4	0-0	0-0	1-2	0	1	0	0	0	0	1
Totals	58	3-11	0-1	10-17	7	12	3	7	0	2	16

2008-09

Totals

Upponent	Min	FG-A	3-A	FI-A	Keb	PF_	A	10	Blk	Stl	Pts
SE Louisiana*	25	2-6	0-0	1-2	12	5	1	1	1	1	5
California-Davis*	30	5-8	0-0	2-3	12	2	0	0	1	0	12
at Missouri St.*	39	2-4	0-0	4-4	11	3	1	4	1	0	8
at South Alabama*	20	2-3	0-0	0-1	2	4	1	0	0	1	4
Florida A&M*	27	1-5	0-0	6-8	6	3	0	1	0	1	8
Texas Southern*	29	4-5	0-0	2-4	4	2	2	0	0	2	10
N.C. Central*	24	3-6	0-0	8-9	8	2	4	3	0	1	14
Austin Peay*	13	0-0	0-0	4-4	1	4	1	0	0	0	4
Stephen F. Austin*	16	1-2	0-0	1-1	6	3	0	4	0	0	3
Northwestern St.*	24	1-6	0-0	0-0	10	1	3	1	0	0	2
Oklahoma*	24	5-9	0-0	2-5	6	4	1	1	0	1	12
vs North Texas*	21	2-3	0-0	0-0	3	1	0	1	1	1	4
Texas*	27	1-4	0-0	2-2	4	4	1	1	1	1	4
Mississippi St.*	18	1-2	0-0	1-4	2	3	0	1	0	0	3
at Mississippi*	23	0-3	0-0	0-0	1	2	0	1	0	1	0
at Florida*	17	2-2	0-0	1-1	0	4	0	1	0	1	5
Auburn*	27	2-5	0-0	4-6	2	3	1	1	0	1	8
Alabama*	30	4-9	0-1	5-8	5	0	0	1	0	0	13
at LSU*	17	0-2	0-0	0-0	1	1	0	1	0	1	0
Tennessee	22	1-2	0-0	0-2	2	2	0	1	0	0	2
at Mississippi St.	19	0-0	0-0	4-6	7	4	0	2	0	1	4
at Auburn *	25	3-8	0-0	3-4	6	3	0	2	0	0	9
Kentucky*	28	4-5	0-0	0-0	3	1	0	1	0	1	8
LSU*	19	2-3	0-0	1-1	4	4	1	3	0	0	5
at South Carolina*	9	1-4	0-0	0-0	2	3	0	1	1	0	2
at Alabama*	13	0-1	0-0	4-4	4	4	0	2	0	0	4
Georgia*	25	1-3	0-0	2-2	6	4	1	2	0	1	4
Mississippi*	35	3-7	0-0	5-5	7	4	1	1	0	2	11
at Vanderbilt*	25	0-2	0-0	3-4	7	3	1	0	0	0	3
vs Florida*	28	3-6	0-0	0-0	4	2	0	2	0	0	6
Totals	699	56-125	0-1	65-90	148	85	20	40	6	18	177



2011-12 Razorbacks



Rickey Secti

Guard • 6-3 • 195 • Sophomore • 1L

Irving, Texas (MacArthur HS)

2011-12 Preview:

Plays well in transition ... physically strong and athletic ... known as a solid perimeter defender ... according to Coach Anderson "can really pass the basketball, could be a great finisher, needs repetition and competition,

rebounds well for a guard and can really push the ball up the floor."

2010-11 (Freshman):

Missed significant time due to a stress reaction in his foot and shortly after getting rolled on during a game ... played in just 13 games and only four after mid December ... averaged 3.3 points and 1.1 rebounds with 14 assists and nine steals in 161 total minutes ... made his first career start against Oklahoma and scored five points and took two charges ... scored eight points, took two charges and led the team with four assists against Seton Hall ... played a career high 20 minutes against UAB, scoring five points and recording a career best two steals ... hit his first career three-point basket against Auburn ... UA Athletic Department Honor Roll (3.00-3.49) for fall and spring semesters ... SEC First-Year Honor Roll.

In High School:

Four-year letterwinner at MacArthur High School in Irving, Texas ... led the Dallas-Fort Worth, Texas area in scoring at 22.9 points per game as a senior ... led MacArthur to a 21-11 record his senior year ... named the 7-5A most valuable player as well as first-team all-district 7-5A ... Texas Association of Basketball Coaches all-state selection, second-team all-area ... Dallas Morning News' MVP of the Colony Basketball Tournament ... all-star participant and Academic All-American all-star participant ... led the Cardinals in scoring in each of his final two seasons ... three-time first-team all-district selection and four time honoree by the district ... led MacArthur to two state playoffs ... rated a three-star prospect by Scout. com and a four star by Rivals.com ... Rivals.com has Scott as the No. 75 freshman in the nation and ranks him as the No. 1 best defender among the class of 2010 shooting guards stating "name the perimeter position that needs to be stymied, and Scott, who is a natural defender, will be up for the challenge" ... second-team all-district player in football as a sophomore ... active participant in Big Dogs, a non-profit youth pals organization mentoring




children ... signed with the Razorbacks after also considering Baylor, Kansas State, Memphis, Missouri, SMU and Texas Tech.

Personal:

Son of Rickey Sr. and Cynthia Scott ... born Dec. 15, 1991 ... he is enrolled in the Fulbright College of Arts and Sciences.

2011-12 RAZORBACKS



RICKEY	sc.	OT.	Γ'S	CAR	EEF	R ST	ATIS	STIC	S																
(Overall)					To	otal		3-	PT					F	Reboun	ds									
Year	GP	GS	Min	Avg	FG	FGA	Pct	FG	FGA	Pct	FT	FTA	Pct	Off	Def	Tot	Avg	PF	F0	Ast	TO	Blk	Stl	Pts	Avg
2010-11	13	5	161	12.4	17	45	.378	1	8	.125	8	12	.667	3	11	14	1.1	9	0	14	12	1	9	43	3.3
TOTAL	13	5	161	12.4	17	45	.378	1	8	.125	8	12	.667	3	11	14	1.1	9	0	14	12	1	9	43	3.3
(SEC Only)					To	otal		3-	PT					F	Reboun	ds									
Year	GP	GS	Min	Avg	FG	FGA	Pct	FG	FGA	Pct	FT	FTA	Pct	Off	Def	Tot	Avg	PF	F0	Ast	TO	Blk	Stl	Pts	Avg
2010-11	4	0	28	7.0	1	5	.200	1	3	.333	2	2	1.000	0	2	2	0.5	2	0	1	2	0	2	5	1.3
TOTAL	4	0	28	7.0	1	5	.200	1	3	.333	2	2	1.000	0	2	2	0.5	2	0	1	2	0	2	5	1.3

Bickey Scott Came-by-Came

2010-11

201011											
Opponent	Min	FG-A	3-A	FT-A	Reb	PF	Α	T0	Blk	Stl	Pts
Grambling St.	13	3-3	0-0	1-2	1	2	0	2	0	0	7
Fla. Gulf Coast	16	3-5	0-0	1-1	4	0	3	3	0	0	7
SE Missouri St.	8	0-2	0-0	0-0	0	0	1	0	1	1	0
UAB	20	2-5	0-2	1-1	0	0	1	0	0	2	5
Oklahoma*	15	2-4	0-0	1-2	0	1	0	1	0	0	5
Troy*	3	1-2	0-0	0-0	0	0	0	0	0	0	2
vs Seton Hall*	21	4-11	0-1	0-1	3	1	4	0	0	2	8
Miss. Valley St.*	20	1-5	0-1	2-3	3	1	2	1	0	2	4
vs Texas A&M*	17	0-3	0-1	0-0	1	2	2	3	0	0	0
at South Carolina	4	0-0	0-0	0-0	0	0	0	0	0	1	0
at Florida	7	0-2	0-0	2-2	2	0	0	0	0	0	2
Auburn	11	1-2	1-2	0-0	0	1	1	1	0	1	3
at Mississippi	6	0-1	0-1	0-0	0	1	0	1	0	0	0
Totals	161	17-45	1-8	8-12	14	9	14	12	1	9	43









Marineous Wado

Guard • 6-2 • 178 • Sophomore • 1L Memphis, Tenn. (Hargrave [Va.] Military Academy)

2011-12 Preview:

Long athletic guard who can get up and down the floor ... known more for his defense out of high school ... spent considerable time with the weights in the off season ... according to Coach Anderson "good basketball"

IQ, really worked on his shot and could be a guy that can knock down shots for us, can really defend, talks on the floor when on defense."

2010-11 (Freshman):

One of five players and the only freshman to play in all 31 games ... averaged 4.0 points and 1.2 rebounds with 25 steals ... shot 87.2 percent from the free throw line (41-47) ... career high 11 points including 7-of-8 from the free throw line against Seton Hall ... scored nine points against Georgia, going 2-of-4 from the floor and 4-of-4 from the charity stripe ... career high four steals against No. 25 Texas A&M ... career best three defensive and five total rebounds against North Carolina A&T while also matching a career best with two steals and dishing a career best four assists ... named one of the toughest perimeter defenders in *Athlon's* preseason prospectus.


In High School:

Spent his final season of high school at Hargrave (Va.) Military Academy averaging 20.1 points, 4.0 rebounds, 5.0 assists and 5.0 steals per game ... Named to the all-prep team and led Hargrave to the National Prep Tournament Final Four ... played at Memphis Mitchell High School prior to his senior year averaging more than 23 points per game as a junior ... three-time all-district and all-regional performer for Mitchell ... all-state as a freshman and the freshman of the year for class AA ... four star recruit by Scout.com and the No. 23 shooting guard in the nation ... Rivals.com has him ranked as the No. 4 best defender among shooting guards stating "full of passion for the task and blessed with natural defensive ability, Wade will give SEC guards headaches" ... Rivals also ranks him as a three-star recruit and the No. 27 shooting guard ... signed with the Razorbacks after also considering Alabama, Baylor, Massachusetts, Ole Miss, Mississippi State, Missouri, Oregon State and Vanderbilt.

Personal:

Son of Cannon and Pamela Davis ... born June 1, 1991 ... he is enrolled in the Fulbright College of Arts and Sciences.






MARDE	RAC	US	WA	DE'S	S CA	AREE	ER S	TA	ST	ICS															
(Overall)					To	otal		3-	PT					F	Reboun	ds									
Year	GP	GS	Min	Avg	FG	FGA	Pct	FG	FGA	Pct	FT	FTA	Pct	Off	Def	Tot	Avg	PF	F0	Ast	TO	Blk	Stl	Pts	Avg
2010-11	31	3	532	17.2	37	98	.378	9	44	.205	41	47	.872	18	18	36	1.2	58	1	23	26	0	25	124	4.0
TOTAL	31	3	532	17.2	37	98	.378	9	44	.205	41	47	.872	18	18	36	1.2	58	1	23	26	0	25	124	4.0
(SEC Only)					To	otal		3-	PT					F	Reboun	ds									
Year	GP	GS	Min	Avg	FG	FGA	Pct	FG	FGA	Pct	FT	FTA	Pct	Off	Def	Tot	Avg	PF	F0	Ast	T0	Blk	Stl	Pts	Avg
2010-11	16	0	275	17.2	17	43	.395	4	18	.222	20	24	.833	9	9	18	1.1	29	1	8	15	0	10	58	3.6
TOTAL	16	0	275	17.2	17	43	.395	4	18	.222	20	24	.833	9	9	18	1.1	29	1	8	15	0	10	58	3.6

2011-12 Razorbacks


Marireous Waie Came-by-Came

2010-11

2010-11											
Opponent	Min	FG-A	3-A	FT-A	Reb	PF	Α	T0	Blk	Stl	Pts
Grambling St.	10	0-3	0-2	0-0	0	3	0	1	0	0	0
Fla. Gulf Coast	19	3-5	1-3	2-2	1	2	1	1	0	2	9
SE Missouri St.	12	0-3	0-1	0-0	1	1	1	2	0	0	0
UAB	4	0-0	0-0	0-0	1	1	0	0	0	0	0
Oklahoma	22	3-5	0-0	2-2	0	4	2	1	0	2	8
Troy	19	1-3	1-3	2-2	1	3	1	0	0	0	5
vs Seton Hall	16	2-3	0-1	7-8	3	2	0	1	0	0	11
Miss. Valley St.	17	2-4	0-2	0-0	0	4	1	0	0	2	4
vs Texas A&M	25	2-7	1-3	2-2	1	1	0	1	0	4	7
Texas Southern*	21	2-6	1-3	2-3	2	0	0	0	0	1	7
N. Carolina A&T*	27	1-6	0-3	2-2	5	2	4	1	0	2	4
UTA*	13	0-2	0-1	0-0	1	0	2	0	0	0	0
at Texas	9	0-1	0-0	0-0	0	2	1	0	0	1	0
Tennessee	18	1-1	1-1	0-0	0	4	1	2	0	0	3
at LSU	19	1-2	0-1	2-3	1	3	1	1	0	2	4
Alabama	23	3-4	0-0	2-2	2	2	1	1	0	1	8
at South Carolina	27	1-3	0-0	3-4	2	3	1	2	0	1	5
at Florida	10	0-2	0-2	0-0	1	0	0	0	0	0	0
Auburn	3	0-0	0-0	0-0	0	0	0	0	0	0	0
at Vanderbilt	23	1-2	0-0	3-4	1	5	0	1	0	1	5
Georgia	21	2-4	1-2	4-4	0	2	0	1	0	1	9
Mississippi	30	1-4	0-3	0-0	1	3	0	2	0	1	2
at Mississippi State	22	2-5	1-2	1-1	2	0	0	1	0	0	6
LSU	14	1-2	0-0	4-4	0	0	0	0	0	0	6
Florida A&M	22	1-3	0-2	2-2	0	1	1	3	0	1	4
at Alabama	20	2-6	0-3	0-0	4	2	2	1	0	1	4
Kentucky	10	0-3	0-2	0-0	2	2	1	0	0	1	0
at Auburn	10	0-2	0-1	1-2	1	1	0	2	0	1	1
Mississippi St.	8	0-1	0-0	0-0	0	1	0	1	0	0	0
at Mississippi	17	2-2	1-1	0-0	1	1	1	0	0	0	5
vs Tennessee	21	3-4	1-2	0-0	2	3	1	0	0	0	7
Totals	532	37-98	9-44	41-47	36	58	23	26	0	25	124









Marvell Watthe

Forward • 6-9 • 195 • Senior • 1L

Toronto, Canada (Sir Wilfrid Laurier CI/Tallahassee CC)

2011-12 Preview:

Former Mr. Basket-ball in Canada, should be better after a year in the program ... very good rebounder with an ability to shoot the outside shot ... according to Coach Anderson "I like his length and his athletic ability, he

can block shots and really rebound the basketball, this season he will have an opportunity to showcase his skills, he brings energy."

2010-11 (Junior):

Played in 23 games in his first year with the program including five starts ... averaged 3.6 points and 3.3 rebounds with 11 blocks and eight steals ... recorded his first career double-double against Florida Gulf Coast (10-13) ... excellent off the bench at South Carolina with eight points on 50% from the floor including a three and two boards ... earned his first start against Mississippi Valley State scoring seven points and grabbing six rebounds ... led Arkansas in rebounding three times ... played a career high 21 minutes against North Carolina A&T and scored 10 points, grabbed four rebounds and shot 80% from the floor.

At Tallahassee Community College:

National Junior College Athletic Association (NJCAA) preseason All-American ... fourth-team Super Sophomore by Sporting News ... two-time first-team All-Panhandle Conference player ... Florida Community College Activities Association (FCCAA) all-tournament selection ... All-FCCAA and NJCAA Region VIII ... member of PC Media's All-Freshman team and a FCAA Player of the week ... as a sophomore led Tallahassee Community College in scoring with 15.5 points per game while grabbing 6.9 rebounds per contest and shooting nearly 50 percent from the floor, 30 percent from three point and nearly 78 percent from the free throw line ... led the Eagles to a 25-6 record in 2009-10 and a spot in the FCCAA Championship game ... his freshman year he averaged 18.9 points and 8.6 rebounds at TCC for a team that went 15-13 ... exploded onto the JUCO scene in his first game with 21 points and a school record 23 rebounds to notch the first 20-20 game in Tallahassee history ... rated as a three-star recruit by Scout.com and Rivals.com coming out of TCC ... was one of three ranked power forwards from the junior college ranks by Scout ... signed with the Razorbacks after also considering Rutgers.

In High School:

Mr. Basketball in Canada in 2006 ... three-star prospect by both *Rivals* and *Scout* ... averaged 35 points, 12 rebounds, three assists and three blocks as a senior and scored 40-plus points two times in his prep career ... tournament all-star at the Humber College Classic ... participant at the Nike Hoops Summit as well as the U.S.-International All-Star game ... considered Duquesne, Rutgers and Cincinnati before signing with Loyola Univ. Chicago, but was not cleared by the NCAA Clearinghouse which led to a year of prep school and eventually to junior college.

Personal:

Son of Florence Haughton and Francis Waithe ... born Oct. 20, 1987 ... he is majoring in criminal justice.

2011-12 RAZORBACKS



MARVE	ELL	WA	ITHE	E'S (CAR	EER	STA	ATIS	STIC	S															
(Overall)					To	otal		3-	PT					F	Reboun	ds									
Year	GP	GS	Min	Avg	FG	FGA	Pct	FG	FGA	Pct	FT	FTA	Pct	Off	Def	Tot	Avg	PF	F0	Ast	TO	Blk	Stl	Pts	Avg
2010-11	23	5	263	11.4	28	70	.400	7	33	.212	19	33	.576	23	53	76	3.3	23	1	10	19	11	8	82	3.6
TOTAL	23	5	263	11.4	28	70	.400	7	33	.212	19	33	.576	23	53	76	3.3	23	1	10	19	11	8	82	3.6
(SEC Only)					To	otal		3-	PT					F	Reboun	ds									
Year	GP	GS	Min	Avg	FG	FGA	Pct	FG	FGA	Pct	FT	FTA	Pct	Off	Def	Tot	Avg	PF	F0	Ast	TO	Blk	Stl	Pts	Avg
2010-11	9	0	61	6.8	5	14	.357	2	7	.286	3	5	.600	2	9	11	1.2	7	1	0	2	0	1	15	1.7
TOTAL	9	0	61	6.8	5	14	.357	2	7	.286	3	5	.600	2	9	11	1.2	7	1	0	2	0	1	15	1.7

Marvell Watthe Came-by-Came

2010-11

2010-11											
Opponent	Min	FG-A	3-A	FT-A	Reb	PF	Α	TO	Blk	Stl	Pts
Grambling St.	16	1-3	0-1	1-2	7	2	2	1	0	0	3
Fla. Gulf Coast	22	3-7	1-3	3-6	13	1	0	3	1	0	10
SE Missouri St.	20	2-5	1-3	0-0	4	2	0	3	1	2	5
UAB	1	0-0	0-0	0-0	0	0	0	0	0	0	0
Oklahoma	19	4-7	0-2	0-0	6	0	1	1	1	1	8
Troy	9	2-3	1-2	0-0	1	0	0	1	1	0	5
vs Seton Hall	8	0-3	0-1	0-0	4	1	2	0	0	0	0
Miss. Valley St.*	17	2-5	0-1	3-4	6	0	2	1	0	1	7
vs Texas A&M	7	0-1	0-1	1-2	1	1	1	2	2	1	1
Texas Southern*	18	2-5	0-3	2-2	4	1	0	1	1	1	6
N. Carolina A&T*	21	4-5	1-2	1-2	4	4	1	0	2	0	10
UTA*	17	2-4	1-2	4-8	5	1	0	2	0	0	9
at Texas*	10	0-2	0-1	0-0	5	2	0	2	1	1	0
at LSU	5	0-1	0-0	0-0	2	0	0	0	0	0	0
Alabama	6	0-1	0-1	0-0	2	0	0	0	0	1	0
at South Carolina	15	3-6	1-2	1-3	2	5	0	1	0	0	8
at Florida	14	2-3	1-2	0-0	1	1	0	0	0	0	5
Auburn	2	0-0	0-0	0-0	0	0	0	1	0	0	0
at Vanderbilt	6	0-0	0-0	2-2	3	0	0	0	0	0	2
at Mississippi St.	3	0-2	0-1	0-0	0	0	0	0	0	0	0
LSU	7	0-1	0-1	0-0	0	1	0	0	0	0	0
Florida A&M	17	1-6	0-4	1-2	5	1	1	0	1	0	3
at Auburn	3	0-0	0-0	0-0	1	0	0	0	0	0	0
Totals	263	28-70	7-33	19-33	76	23	10	19	11	8	82









Devonte Abron

Forward • 6-8 • 250 • Freshman • HS Dallas, Texas (Seagoville HS)

2011-12 Preview:

Third-team Parade All-American as a senior ... physical specimen ... good size and great hands ... aggressive and very physical ... according to Coach Anderson "like a sponge, absorbing what it takes to play at this level."

In High School:

Third-team Parade All-American as a senior ... Most Outstanding Player of the North-South All-Star game hosted by the Texas High School Coaches Association ... averaged 24.8 points and 9.4 rebounds as a senior ... was the leading scorer and rebounder in district 4A as a junior and earned Offensive Player of the Year honors ... three-time all-district selection ... scored 50 points in a game against North Dallas as a sophomore ... took his team to two state playoffs ... led his AAU Dallas Mustangs team to various tournament titles including the Real Deal in the Rock ... rated the No. 108 by *Rivals.com* ... signed with the Razorbacks after also considering Oklahoma State, Texas, Texas A&M and West Virginia.

Personal:

Son of Ronald and Sylvia Cooper ... born Oct. 27, 1992 ... he is majoring in sport management.



Charle Henderson

Forward • 6-5 • 190 • Sophomore • TR Columbia, Mo. (Rock Bridge HS/Westminster College)

2011-12 Preview:

Is unable to play in games this year due to NCAA transfer rules ... helped Westminster College to a conference championship in 2011 ... played in 27 games, averaging 5.7 points and 2.7 rebounds ... according to Coach Anderson "has a high basketball IQ, who had a chance to play

at a small school, I like his attitude, he is a real team player."

At Westminster College:

Played one season at Westminster College in Fulton, Mo. ... played in 27 games, averaging 16.7 minutes, 5.7 points and 2.7 rebounds ... shot 63 percent from the field ... 18 assists, five blocks and 15 steals ... helped Westminster go 17-10 overall and 13-3 in conference play ... Westminster won the St. Louis Intercollegiate Athletic Conference title ... led the team is steals in four games.

In High School:

All-district as a senior for Rock Bridge High School ... named Rock Bridge's Male Athlete of the Year his senior season ... led his team to three district championships in four years including a third-place finish at the state tournament as a junior ... lettered in both basketball and track and field ... graduated with a 3.81 grade point average

Personal:

Son of Chuck and Pattie Henderson ... born Aug. 14, 1991 ... he is enrolled in the Sam Walton College of Business.



2011-12 Razorbacks



Guard • 6-5 • 178 • Freshman • HS Lepanto, Ark. (East Poinsett County HS)

2011-12 Preview:

Long and athletic with the versatility to play the point or post up smaller guards ... according to Coach Anderson "he has great composure and is very instinctive, which is huge when you play up-tempo basketball."

In High School:

Named Most Outstanding Player for East team in Arkansas High School Coaches Association All-Star game ... all-state first-team four times ... two-time most valuable player ... four-time district all-tournament team ... averaged 25 points per game or more in three of four seasons of high school including an 30-point average as a sophomore ... averaged more than 10 rebounds per game in three of four seasons ... as a senior he averaged 15 points, 12 rebounds, eight assists and five steals as a point guard ... career highs of 51 points, 20 rebounds, 15 assists and 10 steals ... won the AAU National Championship with his Arkansas Wings team in 2011 ... rated the No. 36 player in the nation by ESPN, No. 32 by Rivals and No. 35 by Scout.com ... signed with the Razorbacks after also considering Baylor, Connecticut, Mississippi and Oklahoma State.

Personal:

Son of Jerome Madden and Gloria Brown ... relative of former Razorback Marcus Monk who played both football and basketball ... his sister Jordan is a junior on the Baylor basketball team ... born May 23, 1992 ... he is enrolled in the Fulbright College of Arts and Sciences.



Forward • 6-10 • 234 • Freshman • HS Jonesboro, Ark. (Westside HS)



The tallest member of the 2011-12 Razorback squad ... has a soft touch with his shot and the ability to play facing the basket ... good shot blocker ... added 30 pounds since arriving on campus this summer ... according to Coach Anderson "he is a yes sir, no sir, type of guy who picks up on things pretty quickly, he is still learning at this level, but has a toughness that I like



In High School:

Three-time all-state ... four-year all-conference ... state MVP as a junior ... four-year state all-tournament team ... nominated for McDonald's All-American as a senior ... averaged 22 points, 12 rebounds and seven blocks per game as a senior ... Led Westside High School to a state championship as a junior ... career highs of 33 points, 20 rebounds, and 15 blocks ... won the AAU National Championship with his Arkansas Wings team in 2011 ... rated the No. 54 player in the nation by ESPN, No. 100 by Rivals and No. 54 by Scout.com ... signed with the Razorbacks after also considering Baylor, Kansas, Kentucky, Mississippi, Stanford and Wake Forest.

Personal:

Son of Darien and Lynne Mickelson ... born March 5, 1992 ... he is enrolled in the Fulbright College of Arts and Sciences.





Guard • 6-2 • 208 • Sophomore • TR Ruston, La. (Ruston HS/Holmes CC)



2011-12 Preview:

Will sit out this season, but is able to practice ... tough on defense ... is one of the more athletic players on the floor ... according to Coach Anderson "physical guy at 6-2, has good basketball IQ who has played junior college basketball, he has a toughness about him."

At Holmes Community College:

Played one season at Holmes Community College in Goodman, Miss. ... played 12 games and averaged 10 points per contest ... was given the Bulldog award for being the team's hardest worker ... graduated in 2011 from the school with a major in general studies.

In High School:

Three-year letterwinner and two year starter at Ruston High School ... averaged 18 points, eight rebounds, two assists and two steals per game as a senior ... nominee for McDonalds All-America team his final year ... named district 5A MVP as a junior while also earning all-district and best offensive player honors ... led Ruston to four state playoffs including a quarterfinals run as a junior ... played AAU basketball with the Arkansas All-Stars.

Personal:

Son of Albert Thurman and Theresa Spivey ... nephew of Director of Student-Athlete Development Scotty Thurman ... born Aug. 10, 1991 ... he is majoring in sociology.



Guard • 6-4 • 184 • Freshman • HS Plano, Texas (John Paul II HS)



2011-12 Preview:

Walk-on with a good shot ... has the athleticism to play at the major college level, but needs some time to adjust ... according to Coach Anderson "a guy that can come in and give us another body, he'll learn and see what it takes to play at this level, a little raw, but will get better."

In High School:

A two-year starter for John Paul II HS, earned three letters in his four years with the program ... averaged 16.5 points and 8.6 rebounds as a senior while garnering TAPPS 5A second-team all-state, first-team TAPPS 5A all-district and team MVP honors ... named TAPPS 5A all-district three times in his career ... led the Cardinals to three state tournament appearances including a final four run as a senior ... participated in the NTACA All-Star game ... career high of 30 points against Bishop Lynch High School.

Personal:

Son of Mike and Lisa Thompson ... born April 1, 1993 ... he is enrolled in the Sam Walton College of Business.

2011-12 RAZORBACKS



Guard • 6-3 • 175 • Freshman • HS St. Louis, Mo. (McCluer North)



2011-12 Preview:

Rated the No. 16 player in the nation by ESPN ... combo guard that is known for his scoring ability ... tabbed as an impact newcomer by Sporting News' College Basketball preview and top newcomer by Lindy's Sports College Basketball preview ... according to Coach Anderson "a ball of

fire, just has a knack to score, tremendous first step, pretty athletic when he gets to the basket, need to work to use his quickness on the defensive side of the ball, wants to win, a competitor."

In High School:


Named Athlete of the Year, MVP, all-tournament and all-state as a senior ... averaged 30.9 points, 6.3 rebounds and 4.3 assists per game his final year at McCluer North ... career highs of 45 points, 16 rebounds, 16 assists and five steals ... scored more than 2,000 points in his prep career ... led McCluer North to a 6A state championship as a senior and to the elite 8 as a sophomore ... rated the No. 16 player in the nation by ESPN, No. 25 by Rivals and No. 22 by Scout.com ... signed with the Razorbacks after also considering Baylor, Connecticut, Illinois, Indiana, Iowa, Kansas, Marquette and N.C. State.

Personal:

Son of Floyd Bell and Charrallotte Young ... born May 26, 1993 ... he is enrolled in the Fulbright College of Arts and Sciences.



2010-2011 SEASON



2010 - 11 Notes

Post Season Awards

The Razorbacks placed two players on the SEC post season teams with junior shooting guard Rotnei Clarke earning second-team All-SEC honors and senior forward Delvon Johnson named to the SEC All-Defensive team. The honor for both players is a first and Clarke's selection makes him the 17th player in Arkansas history to be named to one of the All-SEC teams. Johnson's inclusion on the all-defensive squad makes him just the third Razorback to be included on the team which has been named just six times since Arkansas joined the league.

SEC Community Service Team

Senior Marcus Britt was named to the SEC Community Service Team by the league office. Britt, a two-year starter, has been involved in several community service projects with the Razorbacks including visiting the Juvenile Detention Center on Thanksgiving to distribute meals, handing out school supplies at the local Bays and Girls Club and playing with kids at a local gaming center around the Christmas holiday.

Four Graduate

Four Razorbacks participated in graduation ceremonies in May and each earned their degree. Seniors Jemal Farmer and Delvon Johnson and juniors on the court Jeff Peterson and Michael Sanchez each earned degrees and a fifth player, Marcus Britt is on pace to earn his in 2011-12.

Scalpers

The Razorbacks played four games against ranked teams last season and were an impressive 2-2 with wins in their last two. Arkansas lost to then No. 25 Texas A&M on a neutral court in overtime before a loss to then No. 12 Texas, 79-46, in Austin. Arkansas' wins came at then No. 19 Vanderbilt, 89-78, and against No. 22 Kentucky, 77-76, in overtime.

3-5 vs. Top 50 RPI

The Razorbacks accumulated a decent 3-5 record against teams that finished the regular season among the top 50 in RPI according to Realtime RPI.com. The Hogs had wins over No. 32 Tennessee, No. 26 Vanderbilt and No. 14 Kentucky and losses to No. 28 UAB, No. 30 Texas A&M, No. 13 Texas, No. 10 Florida and No. 39 Georgia.

Powell Returning to Form

Marshawn Powell was limited during the early part of the season as he recovered from an off season broken bone in his foot. As a result his minutes were off what he accomplished a year ago and his points and rebounds did not come close to the 15.1 ppg, 6.7 rpg he finished his freshman year with. Powell was much better in SEC play, showing the form that made him an all-league player as a freshman, averaging 13.0 points and 5.3 rebounds while shooting 46.4 percent from the floor.



Career Night for Sanchez

Michael Sanchez was the first Razorback off the bench in Arkansas' upset of No. 19 Vanderbilt on the road and the main reason was early fouls on the Razorback front court. Sanchez tallied career highs for points (20), field goals (8) and field goals attempted (12) in the contest while also adding four free throws in six attempts, grabbing three rebounds, dishing two assists and getting one steal.



34th Player to Reach 1,000 Points

Junior Rotnei Clarke became the 34th player in Arkansas history to eclipse the 1,000-point mark on Wednesday, Dec. 29, when he buried a three-point basket with 16:43 left in the second half against North Carolina A&T.

The Streak Continues

With eight three-point baskets made against Tennessee at the SEC Tournament, Arkansas ran its streak of consecutive games with at least one three-point basket to 738 games. Arkansas made at least one three in every game it played in the decade of the '90s and '00s. The last time that Arkansas failed to hit a three-point basket was Jan. 7, 1989, when Arkansas defeated Texas in Austin, 99-92. The Razorbacks attempted just two three pointers in the contest. The Razorbacks have played 811 games since the three-pointer was added to college basketball and failed to make a three only six times. The Razorbacks won each of those contests.

Eight Blocks

Delvon Johnson had a huge night against Seton Hall as the senior was two blocks shy of a triple double. Johnson scored just 10 points but was 5-of-5 from the field and grabbed 12 rebounds for his third double-double of the season. Johnson's eight blocks are tied for the fifth most in school history for a single game and were just two shy of the Razorback school record. It was the most blocks by a Razorback since Steven Hill blocked eight shots against Texas-Pan American on Dec. 30, 2005.

No. 6

Delvon Johnson became the ninth player in Arkansas history to record 100 blocks in a career against Florida A&M and finished his career ranked tied for sixth on Arkansas' career chart with 107 rejections. Johnson passed Derek Hood (103), Todd Day (102), Lee Wilson (97) and Corliss Williamson (94).

Turnovers and Points Off Turnovers

The Razorbacks forced 446 turnovers in 31 games for an average of 14.4 per contest. While that seems like a large number, what is more impressive is that the Razorbacks scored 506 points off those turnovers for an average of 16.3 per game. For further context, Arkansas has scored 2,191 points this season and the 506 off turnovers represents 23.1 percent of its points scored.

RECORD:		OVERALL	HOME	AWAY	NEUTRAL		
ALL GAMES		18-13	15-4	2-7	1-2		
CONFERENC	CE	7-9	5-3	2-6	0-0		
NON-CONF	ERENCE	11-4	10-1	0-1	1-2		
DATE	TIME	OPPONEN	T	SCORE	ATTEND	HIGH POINTS	HIGH REBOUNDS
11-18-10	7 pm	GRAMBLI	NG STATE	W 75-52	11077	(20)CLARKE, Rotnei	(7)WAITHE, Marvell
11-22-10	7:00 pm	FLA. GULI	F COAST	W 90-47	10778	(14)CLARKE, Rotnei	(13)WAITHE, Marvell
11-24-10	7 pm	SE MISSOU	JRI ST.	W 66-56	10636	(19)CLARKE, Rotnei	(9)JOHNSON, Delvon
11-26-10	7:00pm	& UAB		L 65-70 (ot)	9396	(18)JOHNSON, Delvon	(13)JOHNSON, Delvon
12-01-10	7:00 pm	OKLAHON	MА	W 84-74	11854	(20)CLARKE, Rotnei	(6)WAITHE, Marvell
12-04-10	2:00 pm	TROY		W 75-60	10796	(20)JOHNSON, Delvon	(14)JOHNSON, Delvon
12-08-10	7:02pm	! vs Seton	Hall	W 71-62	17404	(19)Nobles, Julysses	(12)Johnson, Delvon
12-15-10	7:00 pm	MISS. VAL	LEY STATE	W 87-64	10758	(17)POWELL, Marshawn	(10)BRYANT, Glenn
	•						(10)JOHNSON, Delvon
12-18-10	1 p.m.	% vs Texas	s A&M	L 62-71 (ot)	11077	(14)Clarke, Rotnei	(9)Bryant, Glenn
12-22-10	7 PM	TX SOUTH	HERN	W 67-59	12076	(22)CLARKE, Rotnei	(4)BRITT, Marcus
							(4)WAITHE, Marvell
							(4)BRYANT, Glenn
12-29-10	7:07 p.m.	N. CAROL	INA A&T	W 87-59	11578	(24)CLARKE, Rotnei	(13)JOHNSON, Delvon
12-31-10	7:00 pm	UTA		W 87-74	11913	(16)BRITT, Marcus	(9)JOHNSON, Delvon
01-04-11	8:05 pm	at Texas		L 46-79	11881	(11)PETERSON, Jeff	(9)JOHNSON, Delvon
	1					(11)CLARKE, Rotnei	
01-08-11	12:30 pm	* TENNESS	SEE	W 68-65	12044	(17)JOHNSON, Delvon	(6)CLARKE, Rotnei
01-12-11	7:07 pm	* at LSU		L 53-56	7023	(15)POWELL, Marshawn	(6)POWELL, Marshawn
01-15-11	12:47 pm	* ALABAM	ΙA	W 70-65	13033	(17)POWELL, Marshawn	(5)CLARKE, Rotnei
01-19-11	8 p.m.	* at South	Carolina	L 74-81 (ot)	11005	(21)POWELL, Marshawn	(9)JOHNSON, Delvon
01-22-11	8 p.m.	* at Unive	rsity of Florida	L 43-75	11184	(12)JOHNSON, Delvon	(7)JOHNSON, Delvon
01-25-11	8:05 PM	* AUBURN	1	W 73-64	12626	(16)NOBLES, Julysses	(11)POWELL, Marshawn
						(16)CLARKE, Rotnei	
01-29-11	5 p.m.	* at Vande	rbilt	W 89-78	14316	(36)CLARKE, Rotnei	(4)POWELL, Marshawn
	-						(4)NOBLES, Julysses
02-02-11	8 p.m.	* UGA		L 59-60	13560	(16)POWELL, Marshawn	(9)JOHNSON, Delvon
02-05-11	5:00pm	* MISSISSI	PPI	L 60-69	14174	(19)POWELL, Marshawn	(7)JOHNSON, Delvon
02-09-11	7 p.m.	* at Missis	sippi State	L 56-67	7224	(10)BRITT, Marcus	(7)JOHNSON, Delvon
02-12-11	12:47 pm	* LSU		W 80-61	12933	(25)CLARKE, Rotnei	(8)JOHNSON, Delvon
02-16-11	7 pm	FLORIDA .	A&M	W 94-55	10678	(14)CLARKE, Rotnei	(9)JOHNSON, Delvon
	-					(14)POWELL, Marshawn	
02-19-11	6:06 p.m.	* at Alabar	na	L 56-69	15383	(21)CLARKE, Rotnei	(5)CLARKE, Rotnei
02-23-11	7 pm	* KENTUC	CKY	W 77-76 (ot)	13472	(26)CLARKE, Rotnei	(10)POWELL, Marshawn
02-26-11	12:47 p.m	. * at Aubur	n	W 57-55	7206	(17)CLARKE, Rotnei	(7)BRITT, Marcus
	_						(7)JOHNSON, Delvon
03-02-11	8:00pm	* MISSISSI	PPI STATE	L 78-88	12412	(24)CLARKE, Rotnei	(13)POWELL, Marshawn
03-05-11	3:00 pm	* at Missis	sippi	L 74-84	8053	(26)CLARKE, Rotnei	(6)JOHNSON, Delvon
	•						(6)POWELL, Marshawn
03-10-11	7:30 pm	vs Tenness	see	L 68-74	15145	(18)CLARKE, Rotnei	(8)JOHNSON, Delvon

* = Conference game || & = Verizon Arena, North Little Rock, Ark. || ! = DirecTV SEC-Big East Invitational, Freedom Hall-Louisville, Ky. % = The Showcase, American Airlines Arena-Dallas, Texas

GAMES	TOTALS	AVG/GAME
19	225,794	11,884
9	93,275	10,364
3	43,626	14,542
31	362,695	11,700
	19 9 3	19 225,794 9 93,275 3 43,626



2010 - 11 STATISTICS

Overall	Statistics
O V CI UII	Otatiotios

			T0	TAL	3-F	PTS			R	EBOUN	IDS									
## Player	GP-GS	Min-Avg	FG-FGA	Pct	3FG-FGA	Pct	FT-FTA	Pct	Off	Def	Tot	Avg	PF	FO	Α	T0	Blk	Stl	Pts	Avg
15 CLARKE, Rotnei	31-31	985-31.8	144-328	.439	91-208	.438	92-107	.860	10	84	94	3.0	30	0	49	38	1	24	471	15.2
33 POWELL, Marshawn	28-18	628-22.4	117-251	.466	7-28	.250	62-94	.660	46	81	127	4.5	72	3	29	41	14	21	303	10.8
21 JOHNSON, Delvon	31-31	878-28.3	111-204	.544	0-0	.000	75-126	.595	78	145	223	7.2	63	1	25	51	91	19	297	9.6
23 NOBLES, Julysses	31-12	768-24.8	80-208	.385	29-69	.420	-	.706	11	76	87	2.8	78	3	92	77	2	35	261	8.4
30 PETERSON, Jeff	29-23	633-21.8	66-169	.391	19-55	.345	32-48	.667	9	56	65	2.2	58	0	70	53	0	25	183	6.3
12 BRITT, Marcus	30-16	569-19.0	56-136	.412	31-78	.397	16-18	.889	17	46	63	2.1	43	1	35	36	7	25	159	5.3
05 BRYANT, Glenn	31-7	399-12.9	49-97	.505	2-14	.143	27-42	.643	30	62	92	3.0	54	1	7	16	51	13	127	4.1
01 WADE, Mardracus	31-3	532-17.2	37-98	.378	9-44	.205	41-47	.872	18	18	36	1.2	58	1	23	26	0	25	124	4.0
22 WAITHE, Marvell	23-5	263-11.4	28-70	.400	7-33	.212	19-33	.576	23	53	76	3.3	23	1	10	19	11	8	82	3.6
31 SANCHEZ, Michael	20-1	280-14.0	23-56	.411	0-0	.000	24-41	.585	18	30	48	2.4	40	0	10	23	2	10	70	3.5
03 SCOTT, Rickey	13-5	161-12.4	17-45	.378	1-8	.125	8-12	.667	3	11	14	1.1	9	0	14	12	1	9	43	3.3
02 FARMER, Jemal	18-3	172-9.6	23-56	.411	5-18	.278	4-9	.444	6	14	20	1.1	26	0	5	15	2	7	55	3.1
20 HAYDAR, Kikko	9-0	24-2.7	5-15	.333	3-8	.375	3-4	.750	1	3	4	0.4	7	0	4	1	0	4	16	1.8
11 MASON, Nick	4-0	8-2.0	0-1	.000	0-0	.000	0-0	.000	0	1	1	0.3	0	0	0	1	0	0	0	0.0
TM TEAM									62	51	113	3.6	0			2			0	
Total	31	7	756-1734	.436	204-563		475-683	.695	332	731	1063	34.3	561	11	373	411	182	225	2191	70.7
Opponents	31	7	747-1813	.412	160-508	.315	415-571	.727	404	749	1153	37.2	579	•	369	446	145	184	2069	66.7
SCORE BY PERIODS:	1st			OT	Total				DBALL F	REBOUN	NDS:	OFF		DEF		TOTAL				
Arkansas	103			21	2191			Arka	ansas			79		23		102				
Opponents	938	3 10	90	41	2069			Орр	onents			66		24		90				

Southeastern Conference Games Only

			TO	TAL	3-	PTS			R	EBOUN	DS									
## Player	GP-GS	Min-Avg	FG-FGA	Pct	3FG-FGA	Pct	FT-FTA	Pct	Off	Def	Tot	Avg	PF	F0	Α	TO	Blk	Stl	Pts	Avg
15 CLARKE, Rotnei	16-16	548-34.2	76-169	.450	45-95	.474	59-68	.868	6	43	49	3.1	17	0	23	23	1	11	256	16.0
33 POWELL, Marshawn	16-15	417-26.1	77-166	.464	5-17	.294	49-72	.681	32	52	84	5.3	47	2	15	25	8	15	208	13.0
21 JOHNSON, Delvon	16-16	447-27.9	54-102	.529	0-0	.000	36-62	.581	30	62	92	5.8	32	1	5	27	35	9	144	9.0
23 NOBLES, Julysses	16-7	415-25.9	38-110	.345	12-33	.364	42-59	.712	8	42	50	3.1	40	2	47	38	2	12	130	8.1
12 BRITT, Marcus	16-11	327-20.4	31-80	.388	12-36	.333	9-9	1.000	6	29	35	2.2	27	1	21	13	4	12	83	5.2
30 PETERSON, Jeff	14-13	305-21.8	25-77	.325	4-21	.190	10-17	.588	5	25	30	2.1	29	0	32	21	0	5	64	4.6
01 WADE, Mardracus	16-0	275-17.2	17-43	.395	4-18	.222	20-24	.833	9	9	18	1.1	29	1	8	15	0	10	58	3.6
31 SANCHEZ, Michael	16-1	228-14.3	16-44	.364	0-0	.000	18-28	.643	14	24	38	2.4	31	0	8	20	2	7	50	3.1
05 BRYANT, Glenn	16-0	159-9.9	16-34	.471	1-6	.167	10-15	.667	10	20	30	1.9	23	0	3	6	21	1	43	2.7
02 FARMER, Jemal	5-1	34-6.8	3-7	.429	1-1	1.000	2-3	.667	2	2	4	0.8	7	0	0	2	0	1	9	1.8
22 WAITHE, Marvell	9-0	61-6.8	5-14	.357	2-7	.286	3-5	.600	2	9	11	1.2	7	1	0	2	0	1	15	1.7
03 SCOTT, Rickey	4-0	28-7.0	1-5	.200	1-3	.333	2-2	1.000	0	2	2	0.5	2	0	1	2	0	2	5	1.3
20 HAYDAR, Kikko	2-0	4-2.0	1-5	.200	0-2	.000	0-0	.000	0	0	0	0.0	0	0	0	0	0	1	2	1.0
11 MASON, Nick	2-0	2-1.0	0-0	.000	0-0	.000	0-0	.000	0	0	0	0.0	0	0	0	0	0	0	0	0.0
TM TEAM									44	24	68	4.3	0			1			0	
Total	16		360-856	.421	87-239	.364	260-364	.714	168	343	511	31.9	291	8	163	195	73	87	1067	66.7
Opponents	16		401-915	.438	84-252	.333	227-299	.759	208	383	591	36.9	296		195	197	94	85	1113	69.6
SCORE BY PERIODS:	1st	: 2n	d	OT	Total			DEA	DBALL F	REBOUN	IDS:	OFF		DEF		TOTAL				
Arkansas	488	3 56	8	11	1067			Arka	nsas			40		8		48				
Opponents	502	2 59	4	17	1113			Орро	onents			29		7		36				

Overall						SEC Games O	nly				
Team Statistics	AR	OPP	Team Statistics	AR	OPP	Team Statistics	AR	OPP	Team Statistics	AR	OPP
SCORING	2191	2069	TURNOVERS	411	446	SCORING	1067	1113	TURNOVERS	195	197
Points per game	70.7	66.7	Turnovers per game	13.3	14.4	Points per game	66.7	69.6	Turnovers per game	12.2	12.3
Scoring margin	+ 3.9	-	Turnover margin	+ 1.1		Scoring margin	-2.9		Turnover margin	+ 0.1	
FIELD GOALS-ATT	756-1734	747-1813	Assist/turnover ratio	0.9	0.8	FIELD GOALS-ATT	360-856	401-915	Assist/turnover rati	0.8	1.0
Field goal pct	.436	.412	STEALS	225	184	Field goal pct	.421	.438	STEALS	87	85
3 POINT FG-ATT	204-563	160-508	Steals per game	7.3	5.9	3 POINT FG-ATT	87-239	84-252	Steals per game	5.4	5.3
3-point FG pct	.362	.315	BLOCKS	182	145	3-point FG pct	.364	.333	BLOCKS	73	94
3-pt FG made per ga	ame 6.6	5.2	Blocks per game	5.9	4.7	3-pt FG made per gar	ne 5.4	5.3	Blocks per game	4.6	5.9
FREE THROWS-ATT	475-683	415-571	ATTENDANCE	225794	136901	FREE THROWS-ATT	260-364	227-299	ATTENDANCE	104254	81394
Free throw pct	.695	.727	Home games-Avg/Gam	e19-11884	9-10364	Free throw pct	.714	.759	Home games-Avg/G	ame8-13032	8-10174
F-Throws made per	game 15.3	13.4	Neutral site-Avg/Game		3-14542	F-Throws made per g	ame 16.3	14.2	Neutral site-Avg/Ga	me -	0-0
REBOUNDS	1063	1153				REBOUNDS	511	591			
Rebounds per game	34.3	37.2	Score by Periods: 1st	2nd	OT Total	Rebounds per game	31.9	36.9	Score by Periods:	1st 2nd	OT Total
Rebounding margin	-2.9		Arkansas 1030	1140	21 2191	Rebounding margin	-5.0		Arkansas	188 568	11 1067
ASSISTS	373	369	Opponents 938	1090	41 2069	ASSISTS	163	195	Opponents	502 594	17 1113
Assists per game	12.0	11.9				Assists per game	10.2	12.2			

2010 - 11 Points - Assists - Rebounds



A role player in his first year at Arkansas, Delvon Johnson became one of the best shot blockers in the nation as a senior, finishing the year ranked No. 14 nationally.



Known more for his defense, Julysses Nobles stepped up his offense in 2010-11, shooting 42 percent from three and 70 percent from the free throw line.

	01	02	03	05	11	12	15	20	21	22	23	30	31	33
Opponent	Wade	Farmer	Scott	Bryant	Mason	Britt	Clarke	Haydar	Johnson	Waithe	Nobles	Peterson	Sanchez	Powell
Grambling St.	0-0-0	+5-3-0	7-1-0	+7-4-2	DNP	7-3-4	+20-1-1	0-0-0	+7-6-1	3-7-2	+5-3-4	7-0-2	DNP	7-5-2
Fla. Gulf Coast	9-1-1	+12-2-1	7-4-3	+8-7-1	DNP	+9-1-3	+14-1-2	0-1-1	+8-7-3	10-13-0	+7-1-7	6-1-1	DNP	DNP
SE Mo. St.	0-1-1	6-0-0	0-0-1	+4-4-0	DNP	+7-4-2	+19-5-1	DNP	+10-9-0	5-4-0	+13-2-5	2-0-2	DNP	DNP
UAB	0-1-0	0-0-0	5-0-1	+2-2-0	DNP	+1-2-0	+ 10-3-0	DNP	+18-13-3	0-0-0	+ 10-1-2	13-6-1	DNP	6-4-0
Oklahoma	8-0-2	5-2-0	+5-0-0	+7-3-1	DNP	DNP	+20-2-0	DNP	+8-3-0	8-6-1	6-1-1	+15-2-5	DNP	2-2-1
Troy	5-1-1	DNP	+2-0-0	+3-4-0	DNP	0-0-0	+16-5-3	DNP	+20-14-1	5-1-0	8-5-2	+8-6-7	DNP	8-4-0
Seton Hall	11-3-0	DNP	+8-3-4	+0-3-0	DNP	0-1-0	+11-3-2	DNP	+10-12-1	0-4-2	19-3-1	+0-1-1	DNP	12-10-0
Miss. Valley St.	4-0-1	8-2-1	+4-3-2	12-10-0	DNP	2-2-1	+0-3-1	3-0-1	+15-10-0	+7-6-2	6-5-5	+9-1-2	DNP	17-2-1
Texas A&M	7-1-0	0-0-0	+0-1-2	9-9-0	DNP	0-0-0	+14-3-0	DNP	+4-6-2	1-1-1	12-5-2	+8-3-0	DNP	+ 7-1-0
Texas Southern	+7-2-0	2-0-0	DNP	11-4-0	DNP	4-4-1	+22-2-3	DNP	+2-3-2	+6-4-0	5-2-5	+8-4-4	DNP	0-1-0
N.C. A&T	+4-5-4	5-5-3	DNP	0-2-0	0-0-0	12-4-3	+24-6-2	8-1-1	+9-13-2	+10-4-1	8-0-1	+7-2-5	DNP	DNP
Texas-Arlington	+0-1-2	0-2-0	DNP	5-2-0	DNP	16-1-0	+2-3-3	0-0-0	+12-9-1	+9-5-0	15-0-5	+15-2-2	4-2-0	9-5-2
Texas	0-0-1	+ 0-0-0	DNP	6-1-0	DNP	3-2-0	+11-3-0	0-0-0	+ 2-9-0	0-5-0	2-3-2	+11-1-1	2-1-0	9-3-1
Tennessee *	3-0-1	DNP	DNP	2-0-1	DNP	0-0-0	+15-6-0	DNP	+17-4-1	DNP	+7-2-8	+9-1-0	1-4-1	+14-3-3
LSU *	4-1-1	0-0-0	DNP	3-2-0	DNP	8-2-2	+ 5-3-1	DNP	+10-5-0	0-2-0	+ 4-0-1	+ 2-2-4	2-3-0	+ 15-6-0
Alabama *	8-2-1	DNP	DNP	2-3-0	DNP	4-1-1	+13-5-3	DNP	+14-4-0	0-2-0	+10-3-2	+0-0-0	2-2-0	+17-3-1
S. Carolina *	5-2-1	DNP	0-0-0	2-0-0	DNP	2-2-2	+ 5-6-2	DNP	+16-9-1	8-2-0	+12-6-4	+ 3-2-3	0-1-0	+21-5-0
Florida *	0-1-0	DNP	2-2-0	0-1-1	DNP	0-0-0	+0-2-0	DNP	+12-7-0	5-1-0	+ 6-3-3	+4-2-1	4-1-0	+10-6-0
Auburn *	0-0-0	0-0-0	3-0-1	4-1-0	DNP	+5-4-4	+16-3-0	DNP	+10-6-0	0-0-0	+16-8-4	4-2-3	2-1-1	+13-11-1
Vanderbilt *	5-1-0	DNP	DNP	5-3-1	DNP	+4-2-0	+36-2-0	DNP	+ 3-1-0	2-3-0	7-4-4	+1-3-2	20-3-2	6-4-0
Georgia *	9-0-0	DNP	DNP	4-3-0	DNP	+0-0-0	+8-2-1	DNP	+9-9-0	DNP	5-4-2	+8-2-4	0-1-0	+16-3-1
Mississippi *	2-1-0	DNP	DNP	2-0-0	DNP	+ 2-2-0	+10-0-3	DNP	+ 5-7-0	DNP	14-4-3	+ 3-1-2	3-5-2	+ 19-4-0
Miss. St. *	6-2-0	DNP	DNP	5-1-0	DNP	+10-4-4	+9-1-2	DNP	+6-7-1	0-0-0	9-1-1	+7-3-0	0-3-0	+4-5-0
LSU *	6-0-0	0-1-0	DNP	3-4-0	0-0-0	+5-0-1	+25-3-0	2-0-0	+9-8-1	0-0-0	5-3-2	+6-2-7	5-5-1	+14-1-0
Fla. A&M	4-0-1	3-0-0	DNP	8-7-0	0-1-0	+9-0-0	+14-4-3	3-2-1	+13-9-3	3-5-1	7-2-1	+10-6-5	6-3-1	+14-5-5
Alabama *	4-4-2	DNP	DNP	4-4-0	DNP	+8-3-1	+21-5-0	DNP	+ 3-2-0	DNP	0-3-2	+7-2-2	4-2-1	+ 5-3-1
Kentucky *	0-2-1	DNP	DNP	0-0-0	DNP	+6-2-1	+26-3-1	DNP	+6-7-0	DNP	10-1-1	+7-6-2	0-4-0	+22-10-1
Auburn *	1-1-0	DNP	DNP	5-4-0	DNP	+10-7-2	+17-3-2	DNP	+ 6-7-0	0-1-0	4-3-2	+ 3-2-2	7-2-0	+4-1-2
Miss. St. *	0-0-0	+9-3-0	DNP	2-2-0	0-0-0	+10-3-2	+24-2-4	0-0-0	+11-3-1	DNP	8-3-3	DNP	0-0-0	+14-13-4
Mississippi *	5-1-1	0-0-0	0-0-0	0-2-0	DNP	+ 9-3-1	+26-3-4	DNP	+ 7-6-0	DNP	+13-2-5	DNP	0-1-0	+14-6-1
Tennessee &	7-2-1	0-0-0	DNP	2-0-0	DNP	+ 6-4-0	+18-1-5	DNP	+ 15-8-1	DNP	+8-4-2	0-0-0	8-4-1	+4-1-2

Home games in bold $|\ |\ +\ \cdot$ game started $|\ |\ ^*$ - Southeastern Conference game $|\ |\ \&$ - SEC Tournament

2010-11 Game-by-Game Statistics

		T0	TAL	3-P	TRS			REBO	UNDS						
Opponent	Score	FG-FGA	Pct	3FG-FGA	Pct	FT-FTA	Pct	Off-Def	Tot	Avg	PF	Α	T0	Blk	Stl
Grambling State	52	15-43	.349	3-14	.214	19-25	.760	7-18	25	25.0	16	11	20	4	11
rkansas	(W) 75	27-57	.474	9-24	.375	12-18	.667	11-23	34	34.0	23	18	16	8	11
la. Gulf Coast	47	15-59	.254	2-19	.105	15-21	.714	11-23	34	29.5	14	6	24	1	10
Arkansas	(W) 90	35-63	.556	14-30	.467	6-11	.545	8-34	42	38.0	19	23	21	8	14
SE Missouri St.	56	19-57	.333	2-7	.286	16-25	.640	22-24	46	35.0	19	4	23	4	5
Arkansas	(W) 66	23-57	.404	6-18	.333	14-20	.700	13-22	35	37.0	21	12	13	10	12
AlaBirmingham	70	24-50	.480	7-12	.583	15-24	.625	6-31	37	35.5	17	17	16	1	2
Arkansas	(L ot) 65	25-66	.379	3-21	.143	12-20	.600	13-23	36	36.8	22	7	9	3	11
Oklahoma	74	29-62	.468	7-20	.350	9-12	.750	18-24	42	36.8	22	16	22	5	4
Arkansas	(W) 84	28-55	.509	5-11	.455	23-26	.885	6-17	23	34.0	17	11	12	8	11
Troy	60	25-67	.373	8-22	.364	2-6	.333	9-28	37	36.8	24	14	13	2	4
Arkansas	(W) 75	22-57	.386	8-25	.320	23-28	.821	9-32	41	35.2	12	14	12	9	5
Arkansas	(W) 71	27-62	.435	6-15	.400	11-17	.647	13-32	45	36.6	17	11	11	10	6
Seton Hall	62	23-65	.354	7-19	.368	9-14	.643	11-26	37	36.9	18	10	12	4	8
Miss. Valley St.	64	23-62	.371	5-21	.238	13-19	.684	15-26	41	37.4	23	14	19	5	4
Arkansas	(W) 87	33-74	.446	5-17	.294	16-23	.696	19-29	48	38.0	17	17	11	9	8
Arkansas Toxoo A S.M	(L ot) 62	19-47	.404	8-24	.333	16-28	.571	8-23	31 41	37.2	27	7	24	11	11
Texas A&M	71	22-55	.400	3-13	.231	24-31	.774	14-27	41	37.8	24	11	18	1	9
Texas Southern	59	20-50	.400	4-16	.250	15-17	.882	12-22	34	37.4	17	11	20	3	6
Arkansas	(W) 67	25-55	.455	6-22	.273	11-16	.688	9-19	28	36.3	15	15	12	5	11
N. Carolina A&T	59	20-72	.278	6-22	.273	13-17	.765	20-28	48	38.4	18	10	16	4	4
Arkansas	(W) 87	31-68	.456	15-33	.455	10-15	.667	12-32	44	37.0	13	22	14	10	11
Texas-Arlington	74	27-59	.458	5-16	.313	15-20	.750	13-22	35	38.1	25	13	16	4	4
Arkansas	(W) 87	27-55	.491	10-22	.455	23-39	.590	13-22	35	36.8	20	15	13	3	8
Arkansas	(L) 46	17-49	.347	3-13	.231	9-12	.750	9-23	32	36.5	17	5	23	5	8
Гехаѕ	79	32-70	.457	9-18	.500	6-13	.462	17-25	42	38.4	13	15	10	8	13
Tennessee	65	25-56	.446	6-16	.375	9-14	.643	18-20	38	38.4	17	11	18	3	5
Arkansas	(W) 68	25-50	.500	6-13	.462	12-18	.667	9-15	24	35.6	20	15	14	4	9
Arkansas	(L) 53	19-57	.333	2-20	.100	13-16	.813	6-26	32	35.3	25	9	10	3	7
LSU	56	19-48	.396	1-13	.077	17-31	.548	12-34	46	38.9	14	14	14	3	6
Alabama	65	23-53	.434	2-10	.200	17-22	.773	11-28	39	38.9	23	11	14	7	4
Arkansas	(W) 70	22-52	.423	2.9	.222	24-35	.686	10-22	32	35.1	19	8	9	4	9
Arkansas	(L ot) 74	24-49	.490	3-10	.300	23-34	.676	8-28	36	35.2	26	13	17	5	8
South Carolina	81	27-67	.403	7-23	.304	20-30	.667	19-22	41	39.0	24	9	16	8	6
Arkansas	(L) 43	15-51	.294	2-14	.143	11-17	.647	8-22	30	34.9	14	5	13	1	4
Florida	75	30-60	.500	5-16	.313	10-14	.714	11-32	43	39.2	17	18	7	5	6
	64										25			2	8
Auburn		24-68	.353	3-11	.273	13-18	.722	18-18	36	39.1	25 17	10	11 17	9	o 5
Arkansas	(W) 73	22-46	.478	3-11	.273	26-34	.765	10-29	39	35.1		14			-
Arkansas	(W) 89	31-54	.574	7-16	.438	20-28	.714	9-21	30	34.8	24	9	8	2	5
Vanderbilt	78	23-49	.469	7-20	.350	25-26	.962	6-16	22	38.2	22	12	9	4	2
Georgia	60	25-63	.397	4-8	.500	6-9	.667	15-28	43	38.4	18	13	12	7	3
Arkansas	(L) 59	22-51	.431	4-12	.333	11-20	.550	5-23	28	34.5	15	8	8	12	6
Vississippi	69	25-56	.446	6-18	.333	13-14	.929	14-26	40	38.5	22	11	12	12	2
Arkansas	(L) 60	18-50	.360	3-10	.300	21-30	.700	13-18	31	34.4	14	10	9	5	4
Arkansas	(L) 56	20-60	.333	7-20	.350	9-14	.643	10-18	28	34.1	17	8	13	5	7
Mississippi St.	67	22-47	.468	7-16	.438	16-18	.889	9-32	41	38.6	14	7	21	5	5
LSU	61	22-51	.431	3-11	.273	14-18	.778	9-20	29	38.2	20	11	17	3	4
Arkansas	(W) 80	24-50	.480	7-12	.583	25-29	.862	8-22	30	33.9	18	12	13	2	6
Florida A&M	55	22-65	.338	6-22	.273	5-12	.417	5-24	29	37.8	14	12	10	2	7
Arkansas	(W) 94	36-67	.537	11-24	.458	11-21	.524	12-38	50	34.6	11	21	10	7	8
Arkansas	(L) 56	18-46	.391	7-15	.467	13-17	.765	10-22	32	34.5	13	9	18	6	2
t Alabama	69	28-59	.475	4-15	.267	9-13	.692	12-20	32	37.6	14	13	9	6	11
Centucky	76	30-71	.423	3-19	.158	13-15	.867	19-27	46	37.9	16	10	8	11	4
Arkansas	(W ot) 77	28-73	.384	7-21	.333	14-18	.778	22-21	43	34.8	18	7	8	6	3
Arkansas	(W) 57	19-48	.396	6-16	.375	13-18	.722	13-23	36	34.8	17	10	17	4	4
		19-46		3-12	.250	14-18	.722	11-18	29		20	10	10		
Auburn	55		.358							37.6				5	9
Mississippi St.	88	29-59	.492	9-22	.409	21-26	.808	13-20	33	37.4	15	15	8	2	6
Arkansas	(L) 78	26-57	.456	11-22	.500	15-20	.750	10-20	30	34.7	17	14	12	2	4
Arkansas	(L) 74	27-62	.435	10-18	.556	10-16	.625	17-13	30	34.5	17	12	9	3	4
Vississippi	84	30-55	.545	14-22	.636	10-13	.769	11-22	33	37.3	15	20	11	11	4
Arkansas	(L) 68	21-46	.457	8-25	.320	18-25	.720	9-19	28	34.3	19	12	15	3	3
Tennessee	74	30-62	.484	2-15	.133	12-16	.750	16-18	34	37.2	19	10	10	3	8

Arkansas Averages	Rebounds/game:34.3
Games played:31	Assists/game:12.0
Points/game:70.7	Turnovers/game:13.3
FG Pct:43.6	Assist/turnover ratio:0.9
3FG Pct:36.2	Steals/game:7.3
FT Pct· 69.5	Blocks/game: 5.9

Opponent Averages	Rebounds/game:37.2
Games played:31	Assists/game:11.9
Points/game:66.7	Turnovers/game:14.4
FG Pct:41.2	Assist/turnover ratio:0.8
3FG Pct:31.5	Steals/game:5.9
FT Pct:72.7	Blocks/game:4.7

RAZORBACKS

Arkaneae Gama Highe	
Arkansas Game Highs POINTS94	FLORIDA A&M (02-16-11)
FIELD GOALS MADE	FLORIDA A&M (02-16-11)
FIELD GOAL ATTEMPTS74	MISS. VALLEY STATE (12-15-10)
FIELD GOAL PERCENTAGE574 (31-54)	at Vanderbilt (01-29-11)
3 PT FIELD GOALS MADE15	N. CAROLINA A&T (12-29-10)
3 PT FG ATTEMPTS33	N. CAROLINA A&T (12-29-10)
3 PT FG PERCENTAGE583 (7-12)	LSU (02-12-11)
FREE THROWS MADE26	AUBURN (01-25-11)
FREE THROW ATTEMPTS39	UTA (12-31-10)
FREE THROW PERCENTAGE 885 (23-26)	OKLAHOMA (12-01-10)
REBOUNDS50	FLORIDA A&M (02-16-11)
ASSISTS	FLA. GULF COAST (11-22-10)
STEALS	FLA. GULF COAST (11-22-10)
BLOCKED SHOTS	UGA (02-02-11) vs Texas A&M (12-18-10)
FOULS	vs Texas A&M (12-16-10) vs Texas A&M (12-18-10)
1 0 0 20	75 16.145 116.11 (12 16 16)
Opponent Game Highs	
POINTS88	MISSISSIPPI STATE (03-02-11)
FIELD GOALS MADE32	at Texas (01-04-11)
FIELD GOAL ATTEMPTS72	N. CAROLINA A&T (12-29-10)
FIELD GOAL PERCENTAGE545 (30-55)	at Mississippi (03-05-11)
3 PT FIELD GOALS MADE14	at Mississippi (03-05-11)
3 PT FG ATTEMPTS	at South Carolina (01-19-11)
3 PT FG PERCENTAGE636 (14-22) FREE THROWS MADE25	at Mississippi (03-05-11)
FREE THROWS MADE25 FREE THROW ATTEMPTS31	at Vanderbilt (01-29-11)
31	at LSU (01-12-11) vs Texas A&M (12-18-10)
FREE THROW PERCENTAGE 962 (25-26)	at Vanderbilt (01-29-11)
REBOUNDS	N. CAROLINA A&T (12-29-10)
ASSISTS20	at Mississippi (03-05-11)
STEALS	at Texas (01-04-11)
BLOCKED SHOTS12	MISSISSIPPI (02-05-11)
TURNOVERS24	FLA. GULF COAST (11-22-10)
FOULS25	AUBURN (01-25-11)
25	UTA (12-31-10)
Arkansas Game Lows	
POINTS43	at Florida (01-22-11)
FIELD GOALS MADE	at Florida (01-22-11)
FIELD GOAL ATTEMPTS46	AUBURN (01-25-11)
46	at Alabama (02-19-11)
46	vs Tennessee (03-10-11)
FIELD GOAL PERCENTAGE294 (15-51)	at Florida (01-22-11)
3 PT FIELD GOALS MADE2	at LSU (01-12-11)
2	ALABAMA (01-15-11)
2	at Florida (01-22-11)
3 PT FG ATTEMPTS9	ALABAMA (01-15-11)
3 PT FG PERCENTAGE100 (2-20)	at LSU (01-12-11)
FREE THROWS MADE	FLA. GULF COAST (11-22-10)
FREE THROW ATTEMPTS11 FREE THROW PERCENTAGE524 (11-21)	FLA. GULF COAST (11-22-10)
REBOUNDS23	FLORIDA A&M (02-16-11) OKLAHOMA (12-01-10)
ASSISTS5	at Texas (01-04-11)
5	at Florida (01-22-11)
STEALS2	at Alabama (02-19-11)
BLOCKED SHOTS1	at Florida (01-22-11)
TURNOVERS8	at Vanderbilt (01-29-11)
8	UGA (02-02-11)
8	KENTUCKY (02-23-11)
FOULS11	FLORIDA A&M (02-16-11)
Opponent Game Lows	
POINTS47	FLA. GULF COAST (11-22-10)
FIELD GOALS MADE	GRAMBLING STATE (11-18-10)
15	FLA. GULF COAST (11-22-10)
FIELD GOAL ATTEMPTS43	GRAMBLING STATE (11-18-10)
FIELD GOAL PERCENTAGE254 (15-59)	FLA. GULF COAST (11-22-10)
3 PT FIELD GOALS MADE1	at LSU (01-12-11)
3 PT FG ATTEMPTS7	SE MISSOURI ST. (11-24-10)
3 PT FG PERCENTAGE	at LSU (01-12-11)
FREE THROWS MADE	TROY (12-04-10)
FREE THROW PERCENTAGE 322 (2.6)	TROY (12-04-10)
FREE THROW PERCENTAGE 333 (2-6) REBOUNDS22	TROY (12-04-10) at Vanderbilt (01-29-11)
ASSISTS 4	SE MISSOURI ST. (11-24-10)
ASSISTS	UAB (11-26-10)
2 2	
	at Vanderbilt (01-29-11)
2	at Vanderbilt (01-29-11) MISSISSIPPI (02-05-11)
BLOCKED SHOTS1	
BLOCKED SHOTS1	MISSISSIPPI (02-05-11) FLA. GULF COAST (11-22-10) UAB (11-26-10)
BLOCKED SHOTS1	MISSISSIPPI (02-05-11) FLA. GULF COAST (11-22-10)

2010 - 11 Superlatives

Arkansas Individual Game Highs	
Points36	CLARKE, Rotnei at Vanderbilt (01-29-11)
26	CLARKE, Rotnei at Mississippi (03-05-11)
26	CLARKE, Rotnei vs Kentucky (02-23-11)
Field Goals Made12	CLARKE, Rotnei at Vanderbilt (01-29-11)
Field Goal Att19	POWELL, Marshawn vs Kentucky (02-23-11)
FG Pct (min 5 made) 1.000 (5-5)	Johnson, Delvon vs Seton Hall (12-08-10)
.857 (6-7)	JOHNSON, Delvon vs Florida A&M (02-16-11)
3-Point FG Made6	CLARKE, Rotnei at Vanderbilt (01-29-11)
6	CLARKE, Rotnei vs N. Carolina A&T (12-29-10)
3-Point FG Att11	CLARKE, Rotnei vs N. Carolina A&T (12-29-10)
11	CLARKE, Rotnei vs Troy (12-04-10)
3-Pt FG Pct (min 2 made) 1.000 (2-2)	PETERSON, Jeff vs Florida A&M (02-16-11)
1.000 (2-2)	NOBLES, Julysses vs Miss. Valley State (12-15-10)
1.000 (2-2)	PETERSON, Jeff vs Miss. Valley State (12-15-10)
Free Throws Made11	CLARKE, Rotnei vs Kentucky (02-23-11)
Free Throw Att	SANCHEZ, Michael vs Tennessee (03-10-11)
12	CLARKE, Rotnei vs Kentucky (02-23-11)
12	POWELL, Marshawn at S. Carolina (01-19-11)
FT Pct (min 3 made) 1.000 (10-10)	NOBLES, Julysses vs Auburn (01-25-11)
1.000 (7-7)	CLARKE, Rotnei vs Tennessee (03-10-11)
1.000 (6-6)	CLARKE, Rotnei vs LSU (02-12-11)
1.000 (6-6)	POWELL, Marshawn vs LSU (02-12-11)
1.000 (5-5)	CLARKE, Rotnei vs Auburn (01-25-11)
1.000 (5-5)	CLARKE, Rotnei vs Grambling St. (11-18-10)
1.000 (4-4)	POWELL, Marshawn at Auburn (02-26-11)
1.000 (4-4)	WADE, Mardracus vs LSU (02-12-11)
1.000 (4-4)	WADE, Mardracus vs Georgia (02-02-11)
1.000 (4-4)	CLARKE, Rotnei vs TX Southern (12-22-10)
1.000 (4-4)	NOBLES, Julysses vs Oklahoma (12-01-10)
1.000 (4-4)	JOHNSON, Delvon vs Oklahoma (12-01-10)
1.000 (3-3)	SANCHEZ, Michael at Auburn (02-26-11)
1.000 (3-3)	CLARKE, Rotnei at Texas (01-04-11)
1.000 (3-3)	PETERSON, Jeff vs N. Carolina A&T (12-29-10)
Rebounds14	JOHNSON, Delvon vs Troy (12-04-10)
Assists8	NOBLES, Julysses vs Tennessee (01-08-11)
Steals4	Wade, Mardracus vs Texas A&M (12-18-10)
4	NOBLES, Julysses vs UAB (11-26-10)
A	BRITT, Marcus vs Grambling St. (11-18-10)
Blocked Shots8	Johnson, Delvon vs Seton Hall (12-08-10)
Turnovers	NOBLES, Julysses vs TX Southern (12-22-10)
Fouls5	JOHNSON, Delvon at Mississippi (03-05-11)
5	POWELL, Marshawn vs Mississippi St. (03-02-11)
5	WADE, Mardracus at Vanderbilt (01-29-11)
5	BRITT, Marcus vs Auburn (01-25-11)
5 5	NOBLES, Julysses at S. Carolina (01-19-11)
5	WAITHE, Marvell at S. Carolina (01-19-11)
5	POWELL, Marshawn at S. Carolina (01-19-11)
5	NOBLES, Julysses at LSU (01-12-11) Bryant, Glenn vs Texas A&M (12-18-10)
5	Powell, Marshawn vs Texas A&M (12-18-10)
5	NOBLES, Julysses vs UAB (11-26-10)
3	110 DLES, Julysses vs UAD (11-20-10)



 $\label{lem:market} \textit{Mardracus Wade proved to be a clutch free throw shooter, hitting 87-percent of his attempts.}$

2010 - 11 Box Scores

Arkansas 75, Grambling St. 52

11-18-10 • Bud Walton Arena, Fayetteville, Ark.

Gra	mbling State 0-3												
			tot-fg 3-pt			rebounds							
##	Player		fg-fga	fg-fga	ft-fta	of-de-tot	pf	tp	а	to	blk	s	min
20	FEURTADO, Lance	f	1-5	0-2	4-4	2-1-3	0	6	0	0	0	0	35
33	BRITT-BLACK, Chris	f	1-1	0.0	0-0	0-2-2	1	2	0	3	0	1	13
40	ROBERSON, PJ	C	5-9	0.0	2-2	0-4-4	4	12	0	2	3	3	37
02	QUALLS, Donald	g	2-8	1-5	2-2	0-3-3	0	7	2	1	0	2	23
21	ROSE, Rupert	g	0-2	0.0	5-7	0-0-0	4	5	1	4	0	2	16
00	HOBBS, Derron		1-6	1-4	0-0	0-1-1	0	3	1	3	0	0	11
01	HARRIS, Rydell		0-0	0.0	0-0	0-0-0	1	0	0	0	0	0	1
03	BOATNER, T. Raschar	d	0-2	0-1	0-0	0-2-2	2	0	1	2	0	1	19
11	PATTON, Justin		4-8	0-1	5-6	1-4-5	3	13	4	4	1	2	31
32	JOHNSON, YonDarius		1-2	1-1	1-4	0-1-1	1	4	2	1	0	0	13
42	DANRIDGE, Steven		0-0	0.0	0-0	0-0-0	0	0	0	0	0	0	1
	TEAM					4-0-4							
	Totals		15-43	3-14	19-25	7-18-25	16	52	11	20	4	11	200

 TOTAL F6%
 1st Half: 7-20 35.0%
 2nd Half: 8-23 34.8%
 Game: 34.9%
 DEADBALL

 3-PL: F6%
 1st Half: 3-7 42.9%
 2nd Half: 0-7 0.0%
 Game: 21.4%
 REBOUNDS

 F Throw %
 1st Half: 5-8 62.5%
 2nd Half: 14-17 82.4%
 Game: 76.0%
 3,5

Arkansas 1-0	

			tot-i	g o pt		reponing							
##	Player		fg-fga	fg-fga	ft-fta	of-de-tot	pf	tp	а	to	blk	S	mi
02	FARMER, Jemal	f	2-4	0-1	1-1	2-1-3	3	5	0	3	0	1	18
05	BRYANT, Glenn	f	3-6	0-0	1-1	1-3-4	4	7	2	3	2	2	12
21	JOHNSON, Delvon	C	3-6	0-0	1.3	2-4-6	1	7	1	0	5	2	28
15	CLARKE, Rotnei	g	5-10	5-10	5-5	0-1-1	1	20	1	1	0	1	25
23	NOBLES, Julysses	g	2-4	1.3	0-1	0-3-3	4	5	4	0	0	1	22
01	WADE, Mardracus		0-3	0-2	0.0	0-0-0	3	0	0	1	0	0	10
03	SCOTT, Rickey		3-3	0-0	1.2	0-1-1	2	7	0	2	0	0	13
12	BRITT, Marcus		2-5	1.3	2.3	2-1-3	0	7	4	3	1	4	20
20	HAYDAR, Kikko		0.0	0-0	0.0	0-0-0	1	0	0	0	0	0	2
22	WAITHE, Marvell		1-3	0-1	1.2	2-5-7	2	3	2	1	0	0	16
30	PETERSON, Jeff		3-6	1.3	0.0	0-0-0	1	7	2	2	0	0	18
33	POWELL, Marshawn		3-7	1-1	0.0	2-3-5	1	7	2	0	0	0	15
	TEAM					0-1-1							
	Totals		27-57	9-24	12-18	11-23-34	23	75	18	16	8	11	20

TOTAL FG%	1st Half: 14-29 48.3%	2nd Half: 13-28 46.4%	Game: 47.4%	DEADBALL
3-Pt. FG%	1st Half: 5-12 41.7%	2nd Half: 4-12 33.3%	Game: 37.5%	REBOUNDS
F Throw %	1st Half: 9-10 90.0%	2nd Half: 3-8 37.5%	Game: 66.7%	2,1

Technical fouls: Grambling State-None. Arkansas-None.

Score by Periods	1st	2nd	Total
Grambling State	22	30	52
Arkansas	42	33	75

Arkansas 90, Fla. Gulf Coast 47 11-22-10 • Bud Walton Arena, Fayetteville, Ark.

Fla. Gulf Coast 2-2

			tot-f	g 3-pt		rebounds							
##	Player		fg-fga	fg-fga	ft-fta	of-de-tot	pf	tp	а	to	blk	S	mir
12	SNYDER, Tim	f	3-9	0.0	2-4	4-3-7	3	8	0	4	0	0	25
32	BANKS, Anthony	f	1-5	0.0	1-2	0-3-3	2	3	0	3	1	1	23
03	BAKER, Reed	g	5-14	1-5	3-3	2-1-3	1	14	1	2	0	4	27
05	VARIDEL, Christophe	g	2-5	1-4	2-2	0-3-3	1	7	1	2	0	0	25
21	RIVERA, Marlon	g	1-6	0.0	2-4	1-3-4	3	4	0	5	0	1	20
04	GOSHAY, Nick		0-2	0-0	1-2	1-1-2	0	1	0	0	0	1	8
10	MILLER, Hunter		0-3	0-1	0-0	0-0-0	1	0	0	4	0	1	13
- 11	LUTKENHAUS, Chad		0-1	0-1	0-0	0-0-0	0	0	0	0	0	0	6
15	NEGRIN, Jordan		1-2	0-0	0-0	0-0-0	0	2	1	2	0	0	9
20	FIELER, Chase		0-6	0-5	0-0	0-3-3	3	0	0	1	0	0	12
22	ROLAX, Ed		0-1	0-1	2-2	0-0-0	0	2	0	0	0	0	3
23	MURRAY, Eddie		0-0	0-0	2-2	0-0-0	0	2	0	0	0	0	5
24	LYTLE, Charlie		0-1	0-1	0-0	0-1-1	0	0	2	1	0	0	7
25	BROWN, Sherwood		2-4	0-1	0-0	0-4-4	0	4	1	0	0	2	17
	TEAM					3-1-4							
	Totals		15-59	2-19	15-21	11-23-34	14	47	6	24	1	10	200

IUIALIU/	13t Hall. 7'31 22.0/0	2110 11dii. 0.70 70.0 /g	Uallie. 23.4 /u	DLADDALL
3-Pt. FG%	1st Half: 1-11 9.1%	2nd Half: 1-8 12.5%	Game: 10.5%	REBOUND
F Throw %	1st Half: 3-8 37.5%	2nd Half: 12-13 92.3%	Game: 71.4%	5

Arkansas 2-0

			101-1	y o∙pi		renoning							
##	Player		fg-fga	fg-fga	ft-fta	of-de-tot	pf	tp	а	to	blk	S	min
05	BRYANT, Glenn	f	4-5	0-1	0.0	1-6-7	4	8	1	0	3	0	20
21	JOHNSON, Delvon	f	4-4	0-0	0.0	0-7-7	1	8	3	2	4	3	25
12	BRITT, Marcus	g	3-5	3-4	0.0	0-1-1	2	9	3	3	0	1	15
15	CLARKE, Rotnei	g	5-13	4-10	0.0	0-1-1	0	14	2	0	0	0	25
23	NOBLES, Julysses	g	3-5	1-2	0-2	0-1-1	2	7	7	4	0	3	22
01	WADE, Mardracus		3-5	1-3	2-2	1-0-1	2	9	1	1	0	2	19
02	FARMER, Jemal		5-9	2-4	0.0	0-2-2	3	12	1	1	0	3	17
03	SCOTT, Rickey		3-5	0-0	1-1	2-2-4	0	7	3	3	0	0	16
20	HAYDAR, Kikko		0-1	0-0	0.0	0-1-1	2	0	1	0	0	0	5
22	WAITHE, Marvell		3-7	1-3	3-6	4-9-13	1	10	0	3	1	0	22
30	PETERSON, Jeff		2-4	2-3	0.0	0-1-1	2	6	1	4	0	2	14
	TEAM					0-3-3							
	Totals		35-63	14-30	6-11	8-34-42	19	90	23	21	8	14	200

TOTAL FG%	1st Half: 14-30 46.7%	2nd Half: 21-33 63.6%	Game: 55.6%	DEADBALL
3-Pt. FG%	1st Half: 7-16 43.8%	2nd Half: 7-14 50.0%	Game: 46.7%	REBOUNDS
F Throw %	1st Half: 2-6 33.3%	2nd Half: 4-5 80.0%	Game: 54.5%	2

Technical fouls: Fla. Gulf Coast-None. Arkansas-None. Attendance: 10,778

Score by Periods	1st	2nd	Tota
Fla. Gulf Coast	18	29	47
Arkansas	37	53	90

Arkansas 66, SE Missouri 56 11-24-10 • Bud Walton Arena, Fayetteville, Ark.

SE Missouri St. 0-5

9E	Missouri St. U-5												
			tot-f	g 3-pt		rebounds							
##	Player		fg-fga	fg-fga	ft-fta	of-de-tot	pf	tp	а	to	blk	s	mi
42	POWELL, Leon	f	4-10	0.0	4-10	4-3-7	4	12	0	2	1	0	35
40	HOUSE, Zach	C	2-4	0-0	0-0	3-3-6	4	4	1	1	0	1	18
02	BRISTER, Marcus	g	2-8	0-0	6-9	4-2-6	0	10	0	5	0	2	22
13	NUTT, Lucas	g	2-7	2-4	2-2	2-3-5	2	8	1	3	0	0	30
20	ALLISON, Anthony	g	4-10	0-0	2-2	1-0-1	3	10	1	3	0	0	31
15	JONES, Waylon		1-2	0-0	2-2	1-4-5	1	4	1	4	2	0	19
23	SMITH, Marland		2-8	0-3	0.0	0-3-3	1	4	0	3	0	1	19
24	SCHULTE, Nate		2-8	0-0	0-0	4-6-10	4	4	0	2	1	1	23
31	BANKS, Rae-Vonn		0-0	0-0	0-0	1-0-1	0	0	0	0	0	0	3
	TEAM					2-0-2							
	Totals		19-57	2-7	16-25	22-24-46	19	56	4	23	4	5	20

OTAL FG%	1st Half: 12-29 41.4%	2nd Half: 7-28 25.0%	Game: 33.3%	DEADBALL
I-Pt. FG%	1st Half: 1-4 25.0%	2nd Half: 1-3 33.3%	Game: 28.6%	REBOUNDS
Throw %	1st Half: 5-8 62.5%	2nd Half: 11-17 64.7%	Game: 64.0%	2,2

tot-fg 3-pt

##	Player		fg-fga	fg-fga	ft-fta	of-de-tot	pf	tp	a	to	blk	S	mir
05	BRYANT, Glenn	f	1-2	0-1	2-3	0-4-4	4	4	0	2	3	2	17
21	JOHNSON, Delvon	f	2-5	0-0	6-8	4-5-9	4	10	0	1	4	1	24
12	BRITT, Marcus	g	3-8	1-4	0.0	2-2-4	1	7	2	2	1	2	27
15	CLARKE, Rotnei	g	6-8	3-5	4-7	2-3-5	1	19	1	1	0	1	34
23	NOBLES, Julysses	g	5-9	1-1	2-2	0-2-2	2	13	5	1	0	2	28
01	WADE, Mardracus		0-3	0-1	0.0	1-0-1	1	0	1	2	0	0	12
02	FARMER, Jemal		3-9	0-2	0.0	0-0-0	3	6	0	1	0	0	16
03	SCOTT, Rickey		0-2	0-0	0.0	0-0-0	0	0	1	0	1	1	8
22	WAITHE, Marvell		2-5	1-3	0.0	2-2-4	2	5	0	3	1	2	20
30	PETERSON, Jeff		1-6	0-1	0.0	0-0-0	3	2	2	0	0	1	14
	TEAM					2-4-6							
	Totals		23-57	6-18	14-20	13-22-35	21	66	12	13	10	12	20
тот	AL FG% 1st Half:	11-31	35.5%	2nd F	lalf: 12-	26 46.2%		Gami	e: 40	.4%	DE	ADB	ALL

3-Pt. FG%	1st Half: 2-9 22.2%	2nd Half: 4-9 44.4%	Game: 33.3%	REBOUND
Throw %	1st Half: 10-11 90.9%	2nd Half: 4-9 44.4%	Game: 70.0%	1,1

Technical fouls: SE Missouri St.-None. Arkansas-None

Score by Periods	1st	2nd	Total
SE Missouri St.	30	26	56
Arkonooo	94	22	00

UAB 70, Arkansas 65 11-26-10 • Verizon Arena, N.Little Rock, AR

UAB 4-1

			101-1	y o∙pi		renonning							
##	Player		fg-fga	fg-fga	ft-fta	of-de-tot	pf	tp	а	to	blk	S	min
22	MOORE, Cameron	f	6-14	1-2	1-1	1-9-10	4	14	2	2	1	0	42
32	SOKO, Ovie	f	5-10	0-1	7-9	1-7-8	1	17	1	2	0	1	41
01	JOHNSON, Aaron	g	3-7	2-2	2-6	0-4-4	0	10	8	5	0	1	38
04	SANDERS, Jamarr	g	7-13	2-4	3-6	1-4-5	2	19	4	4	0	0	40
05	WILLIAMS, Robert	g	3-4	2-2	2-2	2-4-6	4	10	1	3	0	0	34
23	FIELDS, Dexter		0.0	0-0	0-0	0-0-0	1	0	0	0	0	0	2
24	PURIFOY, Preston		0-1	0-1	0-0	0-0-0	3	0	0	0	0	0	7
25	TAYLOR, Quincy		0-1	0-0	0-0	0-0-0	2	0	1	0	0	0	21
	TEAM					1-3-4							
	Totals		24-50	7-12	15-24	6-31-37	17	70	17	16	1	2	225

TOTAL FG%	1st Half: 8-23 34.8%	2nd Half: 12-21 57.1%	Game: 48.0%	DEADBALL
3-Pt. FG%	1st Half: 3-6 50.0%	2nd Half: 2-4 50.0%	Game: 58.3%	REBOUNDS
F Throw %	1st Half: 1-2 50.0%	2nd Half: 11-15 73.3%	Game: 62.5%	5,2


Arkansas 3-1

#;	† Player		fg-fga	fg-fga	ft-fta	of-de-tot	pf	tp	а	to	blk	S	mir
0	BRYANT, Glenn	f	0-4	0-1	2-2	0-2-2	4	2	0	0	1	0	18
2	JOHNSON, Delvon	f	6-12	0-0	6-10	5-8-13	2	18	3	0	1	0	42
13	2 BRITT, Marcus	g	0-1	0-1	1-2	1-1-2	1	1	0	4	0	1	19
-15	CLARKE, Rotnei	g	4-11	2-9	0-0	0-3-3	2	10	0	1	0	2	30
2	NOBLES, Julysses	g	4-11	0-2	2-2	0-1-1	5	10	2	1	0	4	32
0	WADE, Mardracus		0-0	0-0	0-0	1-0-1	1	0	0	0	0	0	4
02	FARMER, Jemal		0-1	0-0	0-0	0-0-0	2	0	0	0	0	0	1
03	SCOTT, Rickey		2-5	0-2	1-1	0.0.0	0	5	1	0	0	2	20
22	WAITHE, Marvell		0-0	0-0	0-0	0.0.0	0	0	0	0	0	0	1
30	PETERSON, Jeff		6-10	1-4	0-2	3-3-6	3	13	1	2	0	1	33
30	POWELL, Marshawn		3-11	0-2	0-1	1-3-4	2	6	0	1	1	1	25
	TEAM					2-2-4							
	Totals		25-66	3-21	12-20	13-23-36	22	65	7	9	3	11	220

IUIAL FU70	18t Hall. 10-30 33.370	ZIIU FIdil. 12-20 42.870	Gaille. 37.870	DEADDALL
3-Pt. FG%	1st Half: 1-13 7.7%	2nd Half: 1-6 16.7%	Game: 14.3%	REBOUNDS
F Throw %	1st Half: 0-1 0.0%	2nd Half: 11-13 84.6%	Game: 60.0%	3,1

Technical fouls: UAB-None. Arkansas-None. Attendance: 9,396
Fouled out: Arkansas #23, Nobles (0:10.9 in OT)

Score by Periods	IST	Zna	UI	Lotai
UAB	20	37	13	70
Arkansas	21	36	8	65



Marvell Waithe made his first start against Mississippi Valley State.

Arkansas 84, Oklahoma 74 12-01-10 • Bud Walton Arena, Fayetteville, Ark.

			tot-f	g 3-pt		rebounds							
##	Player		fg-fga	fg-fga	ft-fta	of-de-tot	pf	tp	а	to	blk	s	min
04	Fitzgerald, Andrew	f	7-14	0-0	4-5	8-5-13	2	18	1	5	0	1	37
15	Neal, Tyler	f	1-2	0-1	0-0	0-0-0	1	2	1	1	0	0	10
14	Blair, Carl	g	0-1	0-1	1-2	0-1-1	5	1	1	5	0	1	8
21	Clark, Cameron	g	3-6	0-1	1-1	2-3-5	1	7	0	1	1	0	19
34	Davis, Cade	g	3-8	2-4	1-2	1-3-4	5	9	4	1	3	0	38
02	Pledger, Steven		4-8	1-4	0-0	0-3-3	3	9	2	2	1	1	24
05	Washington, C.J.		0-1	0-0	0-0	0-0-0	0	0	0	0	0	0	4
11	Newell, Calvin		6-11	1-3	2-2	2-3-5	3	15	6	6	0	1	32
31	Honore, Barry		0-0	0-0	0-0	1-1-2	0	0	0	0	0	0	3
55	Thompson, Nick		5-11	3-6	0-0	1-5-6	2	13	1	1	0	0	25
	TEAM					3-0-3							
	Totals		29-62	7-20	9-12	18-24-42	22	74	16	22	5	4	200

TUTAL FG%	1st Half: 16-33 48.5%	2nd Hait: 13-29 44.8%	Game: 46.8%	DEADRALL
3-Pt. FG%	1st Half: 3-10 30.0%	2nd Half: 4-10 40.0%	Game: 35.0%	REBOUNDS
F Throw %	1st Half: 2-3 66.7%	2nd Half: 7-9 77.8%	Game: 75.0%	1

Arkansas 4-1

			101-1	g 3-pt		rebounds							
##	Player		fg-fga	fg-fga	ft-fta	of-de-tot	pf	tp	а	to	blk	S	min
05	BRYANT, Glenn	f	3-5	0-0	1-1	2-1-3	3	7	1	1	3	1	23
21	JOHNSON, Delvon	f	2-5	0-0	4-4	1-2-3	3	8	0	2	3	1	24
03	SCOTT, Rickey	g	2-4	0-0	1.2	0-0-0	1	5	0	1	0	0	15
15	CLARKE, Rotnei	g	7-12	3-5	3-4	0-2-2	2	20	0	1	0	2	31
30	PETERSON, Jeff	g	3-5	1.2	8-9	0-2-2	2	15	5	4	0	3	31
01	WADE, Mardracus		3-5	0-0	2-2	0-0-0	4	8	2	1	0	2	22
02	FARMER, Jemal		2-3	1-1	0.0	0-2-2	0	5	0	0	0	0	8
22	WAITHE, Marvell		4-7	0-2	0.0	1-5-6	0	8	1	1	1	1	19
23	NOBLES, Julysses		1-5	0-1	4-4	0-1-1	1	6	1	1	0	1	15
33	POWELL, Marshawn		1-4	0-0	0.0	1-1-2	1	2	1	0	1	0	12
	TEAM					1-1-2							
	Totals		28-55	5-11	23-26	6-17-23	17	84	11	12	8	11	200

TOTAL FG%	1st Half: 17-30 56.7%	2nd Half: 11-25 44.0%	Game: 50.9%	DEADBALL
3-Pt. FG%	1st Half: 2-2 100%	2nd Half: 3-9 33.3%	Game: 45.5%	REBOUNDS
F Throw %	1st Half: 7-9 77.8%	2nd Half: 16-17 94.1%	Game: 88.5%	0

Technical fouls: Oklahoma-None. Arkansas-None. Attendance: 11,854 Fouled out: Oklahoma #14, Blair (8:25,2H); #34, Davis (0:28.5,2H)

Score by Periods	1st	2nd	Total
Oklahoma	37	37	74
Arkonooo	49	41	0.4

Arkansas 75, Troy 60 12-04-10 • Bud Walton Arena, Fayetteville Ark.

Tro	y 1-6, 0-0											
		tot-f	g 3-pt		rebounds							
##	Player	fg-fga	fg-fga	ft-fta	of-de-tot	pf	tp	а	to	blk	S	min
03	PATSATSIA, Levan f	2-10	1-6	0-0	0-7-7	2	5	2	2	0	0	28
23	PATTERSON, Shawntezf	5-11	1-4	1-2	1-4-5	4	12	0	1	0	1	26
21	TOOMBS, Bernard c	3-7	0.0	0-0	2-4-6	3	6	- 1	1	1	0	27
01	WEATHERS, Will g	2-9	0-1	0-0	2-5-7	4	4	7	4	0	1	28
02	TAYLOR, Vernon g	8-19	2-5	1-4	1-5-6	4	19	- 1	3	0	2	34
05	HUDDLESTON, Regis	3-5	2-3	0-0	0-0-0	3	8	0	0	0	0	22
13	ROSS, DeAndrae	1-3	1-1	0-0	0-1-1	3	3	2	2	0	0	18
15	LEE, Travis	1-2	1-2	0-0	0-1-1	1	3	- 1	0	0	0	7
42	OWENS, Tim	0-0	0-0	0-0	0-0-0	0	0	0	0	1	0	5
44	CUNNINGHAM, Steven	0-1	0-0	0-0	0-0-0	0	0	0	0	0	0	5
	TEAM				3-1-4							
	Totals	25-67	8-22	2-6	9-28-37	24	60	14	13	2	4	200
TOT	ALEG% 1et Half: 14.3F				32 34 4%			o. 37	00/		ΛDR	

2nd Half: 2-9 22.2%

2nd Half: 0-2 0.0%

tot-fg 3-pt

Game: 36.4% Game: 33.3%

Game: 32.0% Game: 82.1%

REBOUNDS

Ark	ansas 5-1, 0-0	
44	Diama	

3-Pt. FG%

1st Half: 6-13 46.2%

1st Half: 2-4 50.0%

##	Player		fg-fga	fg-fga	ft-fta	of-de-tot	pf	tp	а	to	blk	S	min
05	BRYANT, Glenn	f	1-3	0.0	1-1	1-3-4	0	3	0	1	4	0	15
21	JOHNSON, Delvon	f	7-13	0-0	6-8	4-10-14	2	20	1	1	4	0	35
03	SCOTT, Rickey	g	1-2	0-0	0-0	0-0-0	0	2	0	0	0	0	3
15	CLARKE, Rotnei	g	5-14	4-11	2-2	1-4-5	1	16	3	0	0	2	32
30	PETERSON, Jeff	g	3-8	2-5	0-0	0-6-6	2	8	7	1	0	0	31
01	WADE, Mardracus		1-3	1-3	2-2	0-1-1	3	5	1	0	0	0	19
12	BRITT, Marcus		0-2	0-2	0-0	0-0-0	0	0	0	1	0	0	8
22	WAITHE, Marvell		2-3	1-2	0-0	1-0-1	0	5	0	1	1	0	9
23	NOBLES, Julysses		0-6	0-2	8-10	0-5-5	3	8	2	3	0	1	28
33	POWELL, Marshaw	n	2-3	0-0	4-5	1-3-4	1	8	0	4	0	2	20
	TEAM					1-0 -1							
	Totals		22-57	8-25	23-28	9-32-41	12	75	14	12	9	5	200
TOT	AL FG% 1st Half:	16-31	51.6%	2nd F	lalf: 6-2	6 23.1%		Gami	e: 38	.6%	DE	ADB	ALL

Technical fouls: Troy-None. Arkansas-None. Attendance: 10,796

Score by Periods	1st	2nd	Tot
Troy	36	24	60
Arkansas	48	27	75

3-Pt. FG% 1st Half: 5-11 45.5% 2nd Half: 3-14 21.4% F Throw % 1st Half: 11-16 68.8% 2nd Half: 12-12 100%

Arkansas 71, Seton Hall 62 12-08-10 • SEC/Big East Invitational-Louisville, KY

Seton Hall 3-4 tot-fg 3-pt fg-fga fg-fga ft-fta of-de-tot pf 2-7 0-0 1-2 2-5-7 2 1-9 0-4 0-0 0-6-6 1 2-7 0-2 1-2 2-3-5 1 8-18 1-3 7-7 2-1-3 4 ## Player 25 Hall, Ferrakohn 32 Robinson, Jeff 02 Lawrence, Keor Lawrence, Keon 10 Theodore, Jordan 1-3 0-0 0-0 2-3 3-5 1-2 23 Edwin, Fuqu 14 Polynice, En 15 Pope, Herb 0-2 0-0 0-1 Edwin, Fuquan Polynice, Eniel 0-1-1 0-1-1 0 3-8 1-8-9 Jackson, Jamel Auda, Patrik TEAM 3-6 1-2 0.0 0-1-1 23-65 7-19 9-14 11-26-37 18 62 10 12 4 8 200 Totals....

2nd Half: 13-32 40.6% 2nd Half: 4-9 44.4%

2nd Half: 6-10 60.0%

Game: 36.8%

Game: 64.3%

TOTAL FG% 1st Half: 10-33 30.3%

3-Pt. FG% 1st Half: 3-10 30.0% F Throw % 1st Half: 3-4 75.0%

			101-1	y o∙pi		renonning							
##	Player		fg-fga	fg-fga	ft-fta	of-de-tot	pf	tp	а	to	blk	s	min
05	Bryant, Glenn	f	0-4	0.0	0.0	0-3-3	3	0	0	1	2	1	14
21	Johnson, Delvon	f	5-5	0-0	0-2	4-8-12	3	10	1	1	8	0	34
04	Scott, Rickey	g	4-11	0-1	0-1	1-2-3	1	8	4	0	0	2	21
15	Clarke, Rotnei	g	4-10	3-7	0.0	0-3-3	0	11	2	1	0	1	34
30	Peterson, Jeff	g	0-3	0-0	0.0	0-1-1	3	0	1	1	0	1	8
01	Wade, Mardracus		2-3	0-1	7-8	1-2-3	2	11	0	1	0	0	16
12	Britt, Marcus		0-1	0-1	0.0	0-1-1	0	0	0	0	0	0	14
22	Waithe, Marvell		0-3	0-1	0.0	1-3-4	1	0	2	0	0	0	8
23	Nobles, Julysses		7-12	3-4	2-2	1-2-3	1	19	1	3	0	1	27
33	Powell, Marshawn		5-10	0-0	2-4	5-5-10	3	12	0	2	0	0	24
	TEAM					0-2-2				1			
	Totals		27-62	6-15	11-17	13-32-45	17	71	11	11	10	6	200

TOTAL FG% 1st Half: 16-34 47.1% 2nd Half: 11-28 39.3% Game: 43.5% DEADBALL 3-Pt. FG% F Throw % 1st Half: 4-8 50.0% 2nd Half: 2-7 28.6% Game: 40.0% REBOUNDS 1,1 1st Half: 2-5 40.0%

Technical fouls: Seton Hall-None, Arkansas-None Attendance: 17,404

Score by Periods	1st	2nd	Tota
Seton Hall	26	36	62
Arkansas	38	33	71

2010 - 11 Box Scores



Kikko Haydar was a fan favorite, playing in nine games as a freshman.

Arkansas 87, Mississippi Valley St. 64 12-15-10 • Bud Walton Arena, Fayetteville Ark.

Miss. Valley State 1-8

			101-1	y o∙pi		renonnas							
##	Player		fg-fga	fg-fga	ft-fta	of-de-tot	pf	tp	а	to	blk	S	min
22	SMITH, Orlando	f	1-1	0-0	0.0	0-3-3	3	2	1	3	0	0	11
23	JONES, Falando	f	1-1	0-0	2-4	0-3-3	4	4	2	1	0	0	9
42	HOLMES, Jason	f	2-5	0-1	0-1	1-8-9	4	4	0	0	4	1	29
11	JACKSON, D'Angelo	g	5-12	0-4	0.0	1-3-4	3	10	2	4	0	0	29
25	BURWELL, Kevin	g	2-9	1-5	3-4	0-1-1	0	8	4	2	0	0	32
01	DONALD, Darian		2-4	1-2	0.0	3-1-4	0	5	0	2	1	0	12
03	JOYNER, Terrence		4-9	1-3	1.2	2-1-3	2	10	1	4	0	2	24
10	LAMB, Ricky		0-1	0-1	0.0	0-0-0	0	0	0	0	0	0	4
12	STUDIVANT, Amos		0-0	0-0	0.0	0-1-1	0	0	0	0	0	0	4
21	COX, Cor-J		1-4	0-1	2-2	1-1-2	1	4	0	0	0	0	10
30	HOLMES, Mark		4-4	2-2	0.0	0-0-0	2	10	0	0	0	0	12
32	CROSBY, Paul		1-12	0-2	5-6	3-3-6	4	7	4	2	0	1	24
	TEAM					4-1-5				1			
	Totals		23-62	5-21	13-19	15-26-41	23	64	14	19	5	4	199

TOTAL FG% 1st Half: 16-31 51.6% 2nd Half: 7-31 22.6% 3-Pt. FG% 1st Half: 3-10 30.0% 2nd Half: 2-11 18.2% Game: 37.1% DEADBALL 3-Pt. FG% 1st Half: 3-10 30.0% F Throw % 1st Half: 3-4 75.0% REBOUNDS Game: 23.8% 2nd Half: 10-15 66.7% Game: 68.4%

			tot-i	g o pt		renounus							
##	Player		fg-fga	fg-fga	ft-fta	of-de-tot	pf	tp	а	to	blk	S	min
21	JOHNSON, Delvon	f	6-12	0-0	3-4	7-3-10	2	15	0	4	4	0	25
22	WAITHE, Marvell	f	2-5	0-1	3-4	3-3-6	0	7	2	1	0	1	17
03	SCOTT, Rickey	g	1-5	0-1	2-3	0-3-3	1	4	2	1	0	2	20
15	CLARKE, Rotnei	g	0-6	0-4	0-0	0-3-3	1	0	1	1	0	1	25
30	PETERSON, Jeff	g	3-7	2-2	1-2	1-0-1	1	9	2	2	0	0	25
01	WADE, Mardracus		2-4	0-2	0-0	0-0-0	4	4	1	0	0	2	17
02	FARMER, Jemal		4-8	0-2	0.0	1-1-2	0	8	1	1	1	1	12
05	BRYANT, Glenn		5-7	0-0	2-4	6-4-10	1	12	0	0	2	0	14
12	BRITT, Marcus		0-0	0-0	2-2	0-2-2	0	2	1	0	0	0	6
20	HAYDAR, Kikko		1-2	1-2	0-0	0-0-0	1	3	1	0	0	0	2
23	NOBLES, Julysses		2-4	2-2	0-0	1-4-5	4	6	5	1	0	0	14
33	POWELL, Marshaw	/n	7-14	0-1	3-4	0-2-2	2	17	1	0	2	1	23
	TEAM					0-4-4							
	Totals		33-74	5-17	16-23	19-29-48	17	87	17	11	9	8	200
T01	AL FG% 1st Half	: 17-42	40.5%	2nd F	lalf: 16-	32 50.0%		Gami	e: 44	.6%	DE	ADB	ALL
								_					

TOTAL FG% 1st Half: 17-42 40.5% 2nd Half: 16-32 50.0% 3-Pt. FG% 1st Half: 1-8 12.5% 2nd Half: 4-9 44.4% 3-Pt. FG% 1st Half: 1/-42 40.5% 2nd Half: 16-32 50.07 3-Pt. FG% 1st Half: 1-8 12.5% 2nd Half: 4-9 44.4% F Throw % 1st Half: 8-12 66.7% 2nd Half: 8-11 72.7% REBOUNDS Game: 69.6%

Technical fouls: Miss. Valley State-None. Arkansas-None. Attendance: 10,758

Score by Periods	1st	2nd	Total
Miss. Valley State	38	26	64
Arkansas	43	44	87

No. 25 Texas A&M 71, Arkansas 62 12-18-10 • American Airlines Center; Dallas, Texas

			tot-f	g 3-pt		rebounds							
##	Player		fg-fga	fg-fga	ft-fta	of-de-tot	pf	tp	а	to	blk	s	min
03	Scott, Rickey	*	0-3	0-1	0.0	0-1-1	2	0	2	3	0	0	17
15	Clarke, Rotnei	*	4-11	4-10	2-4	0-3-3	1	14	0	3	0	0	33
21	Johnson, Delvon	*	1-2	0-0	2-4	2-4-6	2	4	2	1	7	1	42
30	Peterson, Jeff	*	3-6	2-3	0.0	0-3-3	3	8	0	6	0	1	19
33	Powell, Marshawn	*	3-5	1-3	0.0	1-0-1	5	7	0	2	0	0	10
01	Wade, Mardracus		2-7	1-3	2-2	0-1-1	1	7	0	1	0	4	25
02	Farmer, Jemal		0-1	0-0	0.0	0-0-0	0	0	0	1	0	1	5
05	Bryant, Glenn		3-4	0-0	3-6	5-4-9	5	9	0	1	2	2	28
12	Britt, Marcus		0-2	0-1	0.0	0-0-0	3	0	0	1	0	0	8
22	Waithe, Marvell		0-1	0-1	1.2	0-1-1	1	1	1	2	2	1	7
23	Nobles, Julysses		3-5	0-2	6-10	0-5-5	4	12	2	3	0	1	31
	TEAM					0-1-1							
	Totals		19-47	8-24	16-28	8-23-31	27	62	7	24	11	11	225

TOTAL FG% 1st Half: 9-24 37 5% 2nd Half: 9-17 52 9% Game: 40 4% ΠΕΔΠΒΔΙΙ 1st Half: 4-9 44.4% 1st Half: 13-18 72.2% 2nd Half: 4-10 40.0% 2nd Half: 3-6 50.0% Game: 33.3% Game: 57.1% REBOUNDS F Throw %

Texas A&M 10.1

3-Pt FG%

			tot-f	g 3-pt		rebounds							
##	Player		fg-fga	fg-fga	ft-fta	of-de-tot	pf	tp	а	to	blk	s	min
05	Harris, Dash	*	1-4	0-2	0-2	1-2-3	2	2	2	7	0	3	34
10	Loubeau, David	*	3-13	0-0	3-4	1-5-6	2	9	1	2	1	1	34
11	Holmes, B.J.	*	1-8	0-1	0.0	0-4-4	3	2	2	3	0	0	39
22	Middleton, Khris	*	10-16	2-5	9-12	0-1-1	2	31	2	3	0	2	35
45	Walkup, Nathan	*	3-7	0-4	9-9	4-8-12	3	15	1	2	0	2	30
02	Lewis, Derrek		0-0	0-0	0.0	1-0-1	1	0	1	0	0	0	4
04	Davis, Keith		1-1	0-0	0.0	1-2-3	0	2	0	0	0	0	9
12	Darko, Andrew		0-0	0-0	0.0	0-1-1	1	0	0	0	0	1	7
23	Hibbert, Naji		1-2	1-1	1.2	0-1-1	4	4	2	0	0	0	16
32	Roberson, Kourtney		1-3	0-0	0.0	1-0-1	2	2	0	1	0	0	7
35	Turner, Ray		1-1	0-0	2-2	2-2-4	4	4	0	0	0	0	10
	TEAM					3-1-4							
	Totals		22-55	3-13	24-31	14-27-41	24	71	11	18	1	9	225
тпт	AL FG% 1st Half: 12	.28	42 Q%	2nd F	lalf: Q.2	1 42.9%		Gam	o- 4∩	n%	ne	ADB	ΔΗ

Game: 23 1%

REBOUNDS

Technical fouls: Arkansas-Peterson, Jeff: Waithe, Marvell, Texas A&M-Walkup, Nathan: Roberson, Kourtney. Attendance: 11,077

1st Half: 1-5 20.0% 2nd Half: 2-7 28.6% 1st Half: 8-11 72.7% 2nd Half: 7-10 70.0%

Fouled Out: Arkansas #33 Powell 4:17; #5 Bryant 0:37 OT

Score by Periods	1st	2nd	01	Lotal
Arkansas	35	25	2	62
Texas A&M	33	27	11	71

Arkansas 67, Texas Southern 59 12-22-10 • Bud Walton Arena, Fayetteville, Ark.

TX Southern 2-8

			101-1	g o.hr		16noniin2							
##	Player		fg-fga	fg-fga	ft-fta	of-de-tot	pf	tp	а	to	blk	S	mir
03	KING, Daniel	f	4-9	0.0	3-4	4-4-8	3	11	0	1	0	2	37
24	JONES, Travele	f	4-5	1-1	6-7	1-5-6	4	15	1	6	1	1	38
25	PRICE, Timothy	f	2-4	0.0	0-0	1-1-2	2	4	- 1	3	0	0	7
11	JOHNSON-DANNER,L.	g	2-6	1-4	0-0	0-4-4	2	5	0	2	0	1	30
13	GALLOWAY, Kevin	g	6-12	1-3	0-0	2-5-7	1	13	6	3	1	0	39
05	SMITH, Harrison		2-11	1-6	4-4	4-0-4	1	9	2	2	0	2	28
23	DENSON, Keithtrick		0-0	0.0	0-0	0-1-1	2	0	0	1	1	0	9
34	RAY, Justin		0-3	0-2	2-2	0-1-1	2	2	1	2	0	0	12
	TEAM					0-1-1							
	Totals		20-50	4-16	15-17	12-22-34	17	59	11	20	3	6	20

REBOUNDS F Throw % 1st Half: 9-10 90.0% 2nd Half: 6-7 85.7% Game: 88.2%

tot-fg 3-pt

##	Player		fg-fga	fg-fga	ft-fta	of-de-tot	pf	tp	а	to	blk	S	mir
21	JOHNSON, Delvon	f	1-2	0.0	0-1	1-2-3	4	2	2	2	1	0	18
22	WAITHE, Marvell	f	2-5	0.3	2-2	3-1-4	1	6	0	1	1	1	18
01	WADE, Mardracus	g	2-6	1-3	2-3	2-0-2	0	7	0	0	0	1	21
15	CLARKE, Rotnei	g	7-11	4-7	4-4	0-2-2	2	22	3	0	0	1	35
30	PETERSON, Jeff	g	3-11	1-4	1-2	0-4-4	3	8	4	1	0	3	28
02	FARMER, Jemal		1-4	0-2	0-0	0-0-0	3	2	0	0	0	0	9
05	BRYANT, Glenn		5-6	0-0	1-2	0-4-4	0	11	0	0	3	3	26
12	BRITT, Marcus		2-5	0-2	0.0	2-2-4	2	4	1	1	0	1	15
23	NOBLES, Julysses		2-5	0-1	1-2	0-2-2	0	5	5	7	0	1	29
33	POWELL, Marshawn		0-0	0-0	0.0	0-1-1	0	0	0	0	0	0	1
	TEAM					1-1-2							
	Totals		25-55	6-22	11-16	9-19-28	15	67	15	12	5	11	200

TOTAL FG% 1st Half: 12-34 35.3% 2nd Half: 13-21 61.9% Game: 45.5% DEADBALL 3-Pt. FG% 1st Half: 3-15 20.0% 2nd Half: 3-7 42.9% Game: 27.3% REBOUNDS 3-Pt. FG% 1st Half: 6-7 85.7% 2nd Half: 5-9 55.6% Game: 68.8%

Technical fouls: TX Southern-JONES.Travele. Arkansas-None Attendance: 12 076

Score by Periods	1st	2nd	Total
TX Southern	35	24	59
Arkansas	33	34	67

2010 - 11 Box Scores

Arkansas 87, North Carolina A&T 59

12-29-10 • Bud Walton Arena, Fayetteville, Ark.

N. C	Carolina A&T 5-7												
			tot-f	g 3-pt		rebounds							
##	Player		fg-fga	fg-fga	ft-fta	of-de-tot	pf	tp	а	to	blk	S	min
01	POWELL, Adrian	f	1-5	0.2	0.0	0-2-2	2	2	1	0	0	1	22
33	UPCHURCH, DaMetrius	f	0-3	0.0	0-0	2-1-3	2	0	0	1	0	0	14
23	COLEMAN, Thomas	С	6-16	0.0	4-4	7-8-15	1	16	1	4	4	1	26
10	HILL,Marc	g	4-11	3-4	5-5	0-6-6	0	16	1	3	0	0	26
12	SIMPSON,Nic	g	3-11	2-7	4-6	1-2-3	3	12	2	1	0	1	31
00	SMITH, Lawrence		0-1	0.0	0-0	0-0-0	0	0	0	0	0	0	6
02	WILLIAMS, Jared		0-2	0-2	0.0	0-1-1	0	0	0	0	0	0	4
03	UNDERWOOD, Jeremy		0-5	0-2	0-2	0-2-2	2	0	0	1	0	1	15
05	COOPER, Thomas		0-0	0-0	0-0	0-0-0	1	0	0	2	0	0	4
11	LESTER,Ray		0-1	0-0	0-0	0-1-1	2	0	1	1	0	0	8
21	BUCK,R.J.		0-1	0-0	0-0	1-0-1	2	0	3	1	0	0	14
31	WITTER, Austin		2-7	1-5	0-0	1-3-4	0	5	1	1	0	0	19
34	HENRY, Cristian		4-9	0-0	0-0	3-0-3	3	8	0	1	0	0	11
	TEAM					5-2-7							
	Totals		20-72	6-22	13-17	20-28-48	18	59	10	16	4	4	200

TOTAL FG%	1st Half: 8-37 21.6%	2nd Half: 12-35 34.3%	Game: 27.8%	DEADBALL
3-Pt. FG%	1st Half: 3-11 27.3%	2nd Half: 3-11 27.3%	Game: 27.3%	REBOUNDS
F Throw %	1st Half: 3-4 75.0%	2nd Half: 10-13 76.9%	Game: 76.5%	3,1

Ark	ansas 9-2												
			tot-f	g 3-pt		rebounds							
##	Player		fg-fga	fg-fga	ft-fta	of-de-tot	pf	tp	а	to	blk	S	min
21	JOHNSON, Delvon	f	4-9	0-0	1.3	5-8-13	1	9	2	1	7	1	31
22	WAITHE, Marvell	f	4-5	1-2	1-2	2-2-4	4	10	1	0	2	0	21
01	WADE, Mardracus	g	1-6	0-3	2-2	2-3-5	2	4	4	1	0	2	27
15	CLARKE, Rotnei	g	8-16	6-11	2-2	0-6-6	1	24	2	0	0	0	26
30	PETERSON, Jeff	g	2-5	0-2	3-3	0-2-2	1	7	5	2	0	3	27
02	FARMER, Jemal		2-7	0-3	1.3	1-4-5	0	5	3	1	0	0	19
05	BRYANT, Glenn		0-3	0-0	0-0	0-2-2	0	0	0	0	1	0	5
11	MASON, Nick		0.0	0-0	0-0	0-0-0	0	0	0	1	0	0	2
12	BRITT, Marcus		4-6	4-5	0-0	2-2-4	0	12	3	3	0	1	20
20	HAYDAR, Kikko		3-4	2-3	0-0	0-1-1	2	8	1	1	0	1	5
23	NOBLES, Julysses		3-7	2-4	0-0	0-0-0	2	8	1	4	0	3	17
	TEAM					0-2-2							
	Totals		31-68	15-33	10-15	12-32-44	13	87	22	14	10	11	200

TOTAL FG%	1st Half: 14-38 36.8%	2nd Half: 17-30 56.7%	Game: 45.6%	DEADBALL
3-Pt. FG%	1st Half: 8-19 42.1%	2nd Half: 7-14 50.0%	Game: 45.5%	REBOUNDS
F Throw %	1st Half: 1-4 25.0%	2nd Half: 9-11 81.8%	Game: 66.7%	1,1

Technical fouls: N. Carolina A&T-None. Arkansas-None. Attendance: 11,578

ocure by Ferious	121	ZIIU	1014
N. Carolina A&T	22	37	59
Arkansas	37	50	87

Arkansas 87, Texas-Arlington 74 12-31-10 • Bud Walton Arena, Fayetteville, Ark.

			tot-f	g 3-pt		rebounds							
##	Player		fg-fga	fg-fga	ft-fta	of-de-tot	pf	tp	а	to	blk	s	min
01	Ingram, Bo	f	1-7	1-3	3-4	1-5-6	5	6	1	1	0	0	29
35	Edwards, Brandon	f	2-3	0-0	4-4	0-4-4	4	8	0	1	1	1	19
02	Richardson, Darius	g	4-11	2-6	0.0	0-1-1	2	10	1	0	1	1	29
10	Gay, Bradley	g	4-7	1-4	0.0	2-2-4	1	9	1	0	0	0	20
12	White-Miller, Shaqui	g	1-4	0-0	1.2	0-1-1	1	3	2	2	0	0	17
05	Lagerson, Stuart		1-2	0-0	0.0	0-1-1	1	2	0	1	0	0	8
22	Francis, Daniel		0-0	0-0	0.0	0-2-2	1	0	0	1	0	0	1
24	Smith, Bryant		1-2	0-0	3-4	1-0-1	1	5	1	2	0	2	13
25	Catlett, Cameron		7-10	0-0	3-4	5-2-7	0	17	6	5	0	0	24
31	Reed, LaMarcus		2-8	1-3	1-2	2-3-5	4	6	1	2	0	0	25
55	Reves, Jordan		4-5	0-0	0.0	0-1-1	5	8	0	1	2	0	15
	TEAM					2-0 -2							
	Totals		27-59	5-16	15-20	13-22-35	25	74	13	16	4	4	200

Game: 45.8%

Game: 31.3% Game: 75.0%

DEADBALL

Arkansas 10-2	2	
F Throw %	1st Half: 8-10 80.0%	2nd Half: 7-10 70.0%
3-Pt. FG%	1st Half: 2-8 25.0%	2nd Half: 3-8 37.5%
IUIALIU/	13(11011, 12-27 44.47)	2110 Hall. 13'32 40.3

TOTAL EG% 1st Half: 12-27 44.4% 2nd Half: 15-32 46.9%

##	Player		fg-fga	fg-fga	ft-fta	of-de-tot	pf	tp	а	to	blk	S	mi
21	JOHNSON, Delvon	f	4-9	0-0	4-7	6-3-9	3	12	1	2	1	1	22
22	WAITHE, Marvell	f	2-4	1-2	4-8	2-3-5	1	9	0	2	0	0	17
01	WADE, Mardracus	g	0-2	0-1	0-0	0-1-1	0	0	2	0	0	0	13
15	CLARKE, Rotnei	g	1-9	0-5	0-0	0-3-3	0	2	3	0	0	0	24
30	PETERSON, Jeff	g	5-7	1-1	4-7	0-2-2	1	15	2	3	0	3	26
02	FARMER, Jemal		0-0	0-0	0-2	0-2-2	3	0	0	1	0	0	10
05	BRYANT, Glenn		1-2	0-1	3-5	1-1-2	0	5	0	0	0	0	9
12	BRITT, Marcus		5-7	4-6	2-2	0-1-1	2	16	0	0	1	0	24
20	HAYDAR, Kikko		0-0	0-0	0-0	0-0-0	1	0	0	0	0	0	1
23	NOBLES, Julysses		4-6	4-5	3-4	0-0-0	3	15	5	3	0	2	25
31	SANCHEZ, Michael		2-2	0-0	0-0	1-1-2	3	4	0	1	0	0	6
33	POWELL, Marshawn		3-7	0-1	3-4	2-3-5	3	9	2	1	1	2	23
	TEAM					1-2-3							
	Totals		27-55	10-22	23-39	13-22-35	20	87	15	13	3	8	20

TOTAL FG%	1st Half: 12-26 46.2%	2nd Half: 15-29 51.7%	Game: 49.1%	DEADBALL
3-Pt. FG%	1st Half: 5-11 45.5%	2nd Half: 5-11 45.5%	Game: 45.5%	REBOUNDS
F Throw %	1st Half: 8-15 53.3%	2nd Half: 15-24 62.5%	Game: 59.0%	8

Technical fouls: UTA-None. Arkansas-None

Attendance: 11,913
Fouled out: Texas-Arlington #1, Ingram (0:52.7 2H), #55, Reves (0:23.8 2H)

Score by Periods	1st	2nd	Tota
UTA	34	40	74
Arkansas	37	50	87

No. 12 Texas 79, Arkansas 46 01-04-11 • Erwin Center, Austin, Texas

Arkansas 10-3 tot-fg 3-pt ## Player 21 JOHNSON, Delvon 22 WAITHE, Marvell 02 FARMER, Jemal 10 PETERSON, Jeff 01 WADE, Mardracus 05 BRYANT, Glenn 12 BRITT, Marcus 20 HAYDAR, Kids 3 NOBLES, Julysses min 30 10 11 25 27 9 16 24 0+ 22 8 PETERSON, Jeff WADE, Mardracus BRITT, Marcus HAYDAR, Kikko NOBLES, Julysses SANCHEZ, Michael 23 31 POWELL, Marshawi TEAM 1-2-3 3-1-4 17-49 3-13 9-12 9-23-32 17 46 5 23 5 8 200 Totals...

TOTAL FG%	1st Half: 9-23 39.1%	2nd Half: 8-26 30.8%	Game: 34.7%	DEADBALL
3-Pt. FG%	1st Half: 1-6 16.7%	2nd Half: 2-7 28.6%	Game: 23.1%	REBOUNDS
F Throw %	1st Half: 5-6 83.3%	2nd Half: 4-6 66.7%	Game: 75.0%	0,3

Texas	12-2

			101-1	g s-pt		renounas							
##	Player		fg-fga	fg-fga	ft-fta	of-de-tot	pf	tp	а	to	blk	S	mi
01	Johnson, Gary	f	5-9	0-0	3-4	2-7-9	2	13	0	1	1	1	31
13	Thompson, Tristan	f	7-11	0-0	0.0	5-2-7	1	14	1	1	2	3	23
03	Hamilton, Jordan	g	6-15	4-8	0.0	0-1-1	1	16	1	1	2	0	2
04	Balbay, Dogus	g	2-5	0-0	0-1	0-1-1	3	4	2	0	0	5	-10
05	Joseph, Cory	g	2-8	1-2	0.0	0-4-4	2	5	4	1	0	1	28
10	Lucas, Jai		5-7	3-4	0.0	2-4-6	1	13	2	1	0	0	23
12	Morgan, Trent		0-0	0-0	0.0	0-0-0	0	0	0	1	0	0	2
14	Brown, J'Covan		3-9	1-4	2-2	0-1-1	0	9	5	2	0	1	20
20	Wangmene, Alexis		1-5	0-0	0.3	3-1-4	1	2	0	2	1	1	17
21	Hill, Matt		1-1	0-0	1.3	1-2-3	2	3	0	0	2	0	14
22	Dick, Andrew		0-0	0-0	0.0	0-1-1	0	0	0	0	0	0	2
25	Melchionni, Dean		0-0	0-0	0.0	0-0-0	0	0	0	0	0	1	2
	TEAM					4-1-5							
	Totals		32-70	9-18	6-13	17-25-42	13	79	15	10	8	13	20

TOTAL FG%	1st Half: 15-37 40.5%	2nd Half: 17-33 51.5%	Game: 45.7%	DEADBALL
3-Pt. FG%	1st Half: 4-8 50.0%	2nd Half: 5-10 50.0%	Game: 50.0%	REBOUNDS
F Throw %	1st Half: 3-6 50.0%	2nd Half: 3-7 42.9%	Game: 46.2%	2,1

Technical fouls: Arkansas-SANCHEZ, Michael. Texas-None. Attendance: 11,881

Score by Periods	1st	2nd	Total
Arkansas	24	22	46

Marcus Britt raises his jersey on Senior Day at Bud Walton Arena.

Arkansas 68. Tennessee 65 01-08-11 • Bud Walton Arena, Fayetteville, Ark.

Ten	nessee 10	5, 0-1 SEC												
				tot-f	g 3-pt		rebounds							
##	Player			fg-fga	fg-fga	ft-fta	of-de-tot	pf	tp	а	to	blk	S	mii
12	Harris, To	bias	f	9-19	0-3	3-4	3-8-11	1	21	1	3	1	1	28
33	Williams, I	Brian	С	1-2	0-0	0-3	2-5-7	1	2	0	2	0	0	23
02	Goins, Me	lvin	g	4-7	2-3	0-0	3-3-6	2	10	1	2	0	1	26
23	Tatum, Ca	meron	g	0-4	0-2	0-0	2-1-3	2	0	2	0	0	1	28
32	Hopson, S	cotty	g	5-9	3-5	2-2	0-1-1	3	15	4	4	0	1	28
11	Golden, Tr	ae		1-3	1-1	2-2	1-1-2	0	5	2	1	0	0	14
13	McBee, SI	kylar		0-2	0-2	0-0	1-0-1	0	0	0	1	0	1	6
22	Pearl, Ste	ven		0.0	0-0	0-0	0-0-0	1	0	0	0	0	0	3
24	Bone, Jos	h		1-2	0-0	0-0	0-0-0	1	2	0	0	0	0	16
25	Fields, Jol	n		3-5	0-0	2-3	5-1-6	2	8	0	1	2	0	17
34	Maymon,	Jeronne		1-3	0-0	0.0	0.0.0	4	2	1	4	0	0	9
	TEAM						1-0-1							
	Totals			25-56	6-16	9-14	18-20-38	17	65	11	18	3	5	20
тот	AL FG%	1st Half: 1	1-24	45.8%	2nd H	lalf: 14	32 43.8%		Gami	e: 44	.6%	DE	ADB	ALL
3-Pt	. FG%	1st Half: 3-	9 33	.3%	2nd H	lalf: 3-7	42.9%		Gami	e: 37	.5%	RE	BOU	NDS
F Th	row %	1st Half: 4-	5 80	.0%	2nd H	lalf: 5-9	55.6%		Gami	e: 64	.3%	1		

ansas 11-3, 1-0 SEC												
		tot-f	g 3-pt		rebounds							
Player		fg-fga	fg-fga	ft-fta	of-de-tot	pf	tp	а	to	blk	S	min
JOHNSON, Delvon	f	7-11	0-0	3-5	1-3-4	2	17	1	1	3	2	37
POWELL, Marshawn	f	7-12	0-1	0-1	2-1-3	2	14	3	1	0	1	27
CLARKE, Rotnei	g	4-7	4-6	3-4	0-6-6	1	15	0	2	0	1	32
NOBLES, Julysses	g	2-7	1-2	2-2	1-1-2	3	7	8	3	0	3	32
PETERSON, Jeff	g	3-9	0-1	3-4	0-1-1	4	9	0	2	0	0	27
WADE, Mardracus		1-1	1-1	0-0	0.0.0	4	3	1	2	0	0	18
BRYANT, Glenn		1-2	0-1	0-0	0-0-0	0	2	1	0	1	1	3
BRITT, Marcus		0-1	0-1	0-0	0-0-0	2	0	0	0	0	0	12
SANCHEZ, Michael		0-0	0-0	1-2	2-2-4	2	1	1	3	0	1	12
TEAM					3-1-4							
Totals		25-50	6-13	12-18	9-15-24	20	68	15	14	4	9	200
	JOHNSON, Delvon POWELL, Marshawn CLARKE, Rotnei NOBLES, Julysses PETERSON, Jeff WADE, Mardracus BRYANT, Glenn BRITT, Marcus SANCHEZ, Michael TEAM	Player JOHNSON, Delvon f POWELL, Marshawn CLARKE, Rotnei g WADE, Mulysses g PETERSON, Jeff WADE, Mardracus BRITIT, Marcus SANCHEZ, Michael TEAM	Tot-	Player	Total Total Total Total Total	Total Content Total Content Total Content	Player	Player	Player	Player	Player	Player Fig. Fig. First Fig. First Fig. First First

2nd Half: 13-23 56.5%

2nd Half: 3-8 37.5%

Game: 50.0%

Game: 46.2%

Game: 66.7%

DEADBALL

REBOUNDS

1st Half: 3-4 75.0% Technical fouls: Tennessee-None. Arkansas-None Attendance: 12,044

3-Pt. FG%

1st Half: 12-27 44.4%

1st Half: 3-5 60.0%

Score by Periods	1st	2nd	Total
Tennessee	29	36	65
Arkansas	30	38	68

LSII 56, Arkansas 53 01-12-11 • PMAC, Baton Rouge, La.

Arkansas 11-4 (1-1) tot-fg 3-pt ## Player 21 JOHNSON, Delvon 33 POWELL, Marshawn 15 CLARKE, DAILYSSES 23 NOBLES, Julysses fg-fga fg-fga ft-fta of-de-tot pf 4-6 0-0 2-2 1-4-5 2 0 1 0 0 1 1 1 1 2-2 1-1 2-3 2-2 0-0 2-3 0-0 1-2 1-1 2 10 4 15 1 5 5 4 2 2 3 4 1 0 3 3 3 8 0 0 1 2 33 21 29 29 19 19 2 9 22 5 7-12 1-7 1-10 1-8 1-2 0-0 1-1 3-7 0-0 1-7 0-6 0-3 0-1 0-0 0-0 1-3 0-0 0-0 1-5-6 PETERSON, Jeff 0-2-2 0-1-1 30 WADE, Mardracus FARMER, Jemal BRYANT, Glenn BRITT, Marcus 0 0 0 0 0-0-0 1-1-2 0-2-2 05 12 0-2-2 1-2-3 WAITHE, Marvell SANCHEZ, Michae TEAM 2-4-6 Totals... 19:57 2:20 13:16 6:26:32 25 53 9 10 3 7 200

TOTAL FG%	1st Half: 5-27 18.5%	2nd Half: 14-30 46.7%	Game: 33.3%	DEADBALL
3-Pt. FG%	1st Half: 1-9 11.1%	2nd Half: 1-11 9.1%	Game: 10.0%	REBOUNDS
F Throw %	1st Half: 6-9 66.7%	2nd Half: 7-7 100%	Game: 81.3%	1

LSU 10-7 (2-0)

Attendance: 7,023

			tot-f	g 3-pt		rebounds							
##	Player		fg-fga	fg-fga	ft-fta	of-de-tot	pf	tp	а	to	blk	S	min
05	WHITE, Malcolm	f	6-11	0-0	1-2	25-7	4	13	1	4	1	0	25
13	LUDWIG, Eddie	f	1-2	0-0	1-2	0-1-1	3	3	0	0	0	0	12
10	STRINGER, Andre	g	2-8	1-5	6-9	0-4-4	0	11	7	2	0	1	35
21	DERENBECKER, Matt	g	5-9	0-4	2-4	1-5-6	2	12	2	3	0	2	38
45	DOTSON, Aaron	g	0-2	0-2	3-4	0-8-8	0	3	1	4	0	0	27
03	GREEN, Garrett		4-10	0-2	2-7	3-7-10	3	10	1	1	1	1	34
04	BASS, Chris		0-3	0-0	2-2	1-1-2	2	2	2	0	0	0	18
24	WARREN, Storm		1-3	0-0	0-1	3-2-5	0	2	0	0	1	2	11
	TEAM					2-1-3							
	Totals		19-48	1-13	17-31	12-34-46	14	56	14	14	3	6	201
тот	AL FG% 1st Half: 12	-28	42.9%	2nd F	lalf: 7-2	0.35.0%		Gami	e: 39	.6%	DF	ADB	ALL

2nd Half: 0-1 0.0%

F Throw % 1st Half: 6-12 50.0% 2nd Half: 11-19 57.9% Technical fouls: Arkansas-None. LSU-None.

Score by Periods	1st	2nd	Total
Arkansas	17	36	53
LSU	31	25	56

REBOUNDS

Game: 7.7%

Game: 54.8%

Arkansas 70, Alabama 65 01-15-11 • Bud Walton Arena, Fayetteville, Ark.

A1-1	407	10.4	OFO:	
Alabama	10-7	(Z-I	SEC)	

			tot-f	g 3-pt		rebounds							
##	Player		fg-fga	fg-fga	ft-fta	of-de-tot	pf	tp	а	to	blk	S	min
01	Green, JaMychal	f	6-13	0.0	4-6	0-5-5	5	16	0	2	4	0	36
05	Mitchell, Tony	f	5-13	1-2	3-4	1-4-5	4	14	0	2	0	2	26
44	Hines, Chris	f	1-2	0.0	0-2	4-8-12	4	2	1	0	2	1	29
12	Releford, Trevor	g	6-10	0-1	5-5	3-1-4	2	17	4	2	0	0	37
24	Davis, Charvez	g	1-7	1-6	2-2	0-3-3	1	5	2	3	0	0	32
10	Eblen, Ben		0-0	0-0	0-0	0-1-1	1	0	0	1	0	0	2
21	Hillman, Senario		3-5	0-0	3-3	0-1-1	4	9	2	3	1	1	24
22	Steele, Andrew		1-3	0-1	0-0	1-3-4	2	2	2	1	0	0	14
	TEAM					2-2-4							
	Totalo		22 E2	2 10	17 22	11 20 20	22	CE	11	14	7	4	200

TOTAL FG%	1st Half: 12-30 40.0%	2nd Half: 11-23 47.8%	Game: 43.4%	DEADBALL
3-Pt. FG%	1st Half: 2-6 33.3%	2nd Half: 0-4 0.0%	Game: 20.0%	REBOUNDS
F Throw %	1st Half: 7-10 70.0%	2nd Half: 10-12 83.3%	Game: 77.3%	2,1

Arkansas 12-4 (2-1 SEC)

			101.1	ց Ժ.իւ		renominas							
##	Player		fg-fga	fg-fga	ft-fta	of-de-tot	pf	tp	а	to	blk	S	min
21	JOHNSON, Delvon	f	5-9	0-0	4-7	4-0-4	3	14	0	0	3	0	21
33	POWELL, Marshawn	f	5-15	0-1	7-11	0-3-3	3	17	1	1	1	1	31
15	CLARKE, Rotnei	g	5-11	2-5	1-1	0-5-5	1	13	3	2	0	1	36
23	NOBLES, Julysses	g	2-7	0-1	6-8	1-2-3	3	10	2	1	0	2	37
30	PETERSON, Jeff	g	0-0	0-0	0.0	0-0-0	2	0	0	1	0	0	6
01	WADE, Mardracus		3-4	0-0	2-2	1-1-2	2	8	1	1	0	1	23
05	BRYANT, Glenn		1-1	0-0	0-0	1-2-3	2	2	0	1	0	0	14
12	BRITT, Marcus		1-3	0-1	2-2	1-0-1	1	4	1	2	0	2	18
22	WAITHE, Marvell		0-1	0-1	0-0	0-2-2	0	0	0	0	0	1	6
31	SANCHEZ, Michael		0-1	0.0	2-4	0-2-2	2	2	0	0	0	1	8
	TEAM					2-5-7							
	Totals		22-52	2-9	24-35	10-22-32	19	70	8	9	4	9	200

TOTAL FG%	1st Half: 9-28 32.1%	2nd Half: 13-24 54.2%	Game: 42.3%	DEADBALL
3-Pt. FG%	1st Half: 1-5 20.0%	2nd Half: 1-4 25.0%	Game: 22.2%	REBOUNDS
F Throw %	1st Half: 10-12 83.3%	2nd Half: 14-23 60.9%	Game: 68.6%	2

Technical fouls: Alabama-None. Arkansas-None. Attendance: 13033

Fouled Out: Alabama #1, JaMychal Green at 0:02.7 in 2nd Half

Score by Periods	1st	2nd	Total
Alabama	33	32	65
Arkaneae	20	41	70



Jemal Farmer had 12 points against Florida Gulf Coast.

2010 - 11 Box Scores

South Carolina 81, Arkansas 74 01-19-11 • Colonial Life Arena, Columbia, S.C.

Arkansas 12-5, 2-2

			101-1	y ა∙րւ		renonnas							
##	Player		fg-fga	fg-fga	ft-fta	of-de-tot	pf	tp	а	to	blk	s	mir
21	JOHNSON, De	elvon f	7-9	0.0	2-4	3-6-9	2	16	1	4	4	2	41
33	POWELL, Mar.	shawn f	7-11	0.0	7-12	2-3-5	5	21	0	2	0	0	26
15	CLARKE, Rotr	iei g	1-7	1-5	2-2	0-6-6	1	5	2	2	0	0	37
23	NOBLES, July	sses g	3-5	0.0	6-7	0-6-6	5	12	4	2	0	2	23
30	PETERSON, J	eff g	1-5	1-1	0-0	0-2-2	0	3	3	3	0	1	29
01	WADE, Mardra	acus	1-3	0.0	3-4	2-0-2	3	5	1	2	0	1	27
03	SCOTT, Ricke	y	0-0	0.0	0-0	0-0-0	0	0	0	0	0	1	4
05	BRYANT, Gler	nn	1-1	0-0	0-0	0-0-0	0	2	0	0	1	0	6
12	BRITT, Marcu	S	0-2	0-2	2-2	0-2-2	4	2	2	1	0	1	15
22	WAITHE, Mar	vell	3-6	1-2	1-3	0-2-2	5	8	0	1	0	0	15
31	SANCHEZ, Mi	chael	0.0	0-0	0-0	0-1-1	1	0	0	0	0	0	2
	TEAM					1-0 -1							
	Totals		24-49	3-10	23-34	8-28-36	26	74	13	17	5	8	22
TOT	AL FG% 1st	Half: 10-24	41.7%	2nd H	lalf: 12-	19 63.2%		Gami	e: 49	.0%	DE	ADB	ALL
3-Pt	t. FG% 1st	Half: 1-5 20	1.0%	2nd F	lalf: 2-4	50.0%		Gami	e: 30	.0%	RE	BOU	NDS
F Th	row % 1st	Half: 9-12 7	5.0%	2nd F	lalf: 14-	20 70.0%		Gami	e: 67	.6%	3		

South Carolina 12-5, 3-1

		101-1	g s-pt		renounas							
Player		fg-fga	fg-fga	ft-fta	of-de-tot	pf	tp	а	to	blk	S	min
HARRIS, Damontre	f	1-2	0-0	0-0	1-0-1	3	2	0	0	1	1	5
JACKSON, Lakeem	f	4-10	0-1	2-3	4-3-7	3	10	2	3	0	0	38
MULDROW, Sam	f	8-12	2-5	2-5	1-7-8	2	20	0	1	6	0	39
RICHARDSON, Brian	g	0-3	0-2	0-0	0-1-1	4	0	0	2	0	0	11
ELLINGTON, Bruce	g	3-11	0-3	7-11	1-1-2	4	13	4	5	0	1	30
SPINELLA, Stephen		0-0	0-0	0-0	0-0-0	0	0	0	0	0	0	2
SMITH, Eric		0-3	0-2	1-2	0-0-0	1	1	1	2	0	1	18
GALLOWAY, Ramon		8-16	3-5	2-3	1-1-2	1	21	0	2	0	1	35
COOKE, Malik		2-7	1-3	6-6	5-6-11	4	11	2	1	1	2	35
SLAWSON, RJ		1-3	1-2	0-0	0-2-2	2	3	0	0	0	0	12
TEAM					6-1-7							
Totals		27-67	7-23	20-30	19-22-41	24	81	9	16	8	6	225
TOTAL FG% 1st Half: 13-33 39.4% 2nd Half: 11-3							Game	e: 40	.3%	DF	ADB	ALL
	HARRIS, Damontre JACKSON, Lakeem MULDROW, Sam RICHARDSON, Brian ELLINGTON, Bruce SPINELLA, Stephen SMITH, Eric GALLOWAY, Ramon COOKE, Malik SLAWSON, RJ TEAM Totals	HARRIS, Damontre J ACKSON, Lakeem f MULDROW, Sam f RICHARDSON, Brian e ELINOTON, Bruce g SPINELLA, Stephen SMITH, Eric GALLOWAY, Ramon COOKE, Malik SLAWSON, RJ TEAM Totals	Player fg-fga f	HARRIS, Damontre f 1.2 0-0.0 JACKSON, Lakeem f 4.10 0-1 MULDROW, Sam f 8.12 2-5 RICHARDSON, Brian e g 0-33 0-30 SPINELLA, Stephen 0-0.0 SMITH, Eric 0-3 0-3 GALLUWAY, Ramon 0-0.0 GALLUWAY, Ramon 0-0.0 SALWSON, RJ 1-3 1-2 TEAM 1-1-1-1-1-1-1-1-1-1-1-1-1-1-1-1-1-1-1-	Player Flayer F	Player fg.fga fg.fga ft.fta of-de-tot	Flayer F	Player Fig. Fig.	Player Flayer F	Player	Player	Player Fig-19

TOTAL FG%	1st Half: 13-33 39.4%	2nd Half: 11-30 36.7%	Game: 40.3%	DEADBALL
3-Pt. FG%	1st Half: 3-11 27.3%	2nd Half: 3-11 27.3%	Game: 30.4%	REBOUNDS
F Throw %	1st Half: 6-8 75.0%	2nd Half: 10-16 62.5%	Game: 66.7%	4,2

Technical fouls: Arkansas-None. South Carolina-None. Attendance: 11,005

Score by Periods	1st	2nd	OT	Total
Arkansas	30	40	4	74
South Carolina	35	35	11	81

Florida 75, Arkansas 43 01-22-11 • Stephen C. O'Connell Center, Gainesville, Fla.

Arkansas 12-6, 2-3 SEC

			101-1	ց Ժ.իւ		renonning							
##	Player		fg-fga	fg-fga	ft-fta	of-de-tot	pf	tp	а	to	blk	S	min
21	JOHNSON, Delvon	f	4-9	0-0	4-5	0-7-7	0	12	0	5	1	0	33
33	POWELL, Marshawn	f	4-8	0.2	2-3	3-3-6	2	10	0	3	0	0	25
15	CLARKE, Rotnei	g	0-3	0.2	0-0	0-2-2	0	0	0	0	0	1	28
23	NOBLES, Julysses	g	1-8	1-2	3-6	0-3-3	3	6	3	2	0	2	25
30	PETERSON, Jeff	g	2-7	0.3	0-1	1-1-2	3	4	1	2	0	0	32
01	WADE, Mardracus		0-2	0.2	0-0	0-1-1	0	0	0	0	0	0	10
03	SCOTT, Rickey		0-2	0-0	2-2	0-2-2	0	2	0	0	0	0	7
05	BRYANT, Glenn		0-2	0-0	0-0	0-1-1	3	0	1	0	0	0	5
12	BRITT, Marcus		0-2	0-1	0-0	0-0-0	0	0	0	0	0	0	7
22	WAITHE, Marvell		2-3	1-2	0-0	1-0-1	1	5	0	0	0	0	14
31	SANCHEZ, Michael		2-5	0-0	0-0	1-0-1	2	4	0	1	0	1	14
	TEAM					2-2-4							
	Totals		15-51	2-14	11-17	8-22-30	14	43	5	13	1	4	200

TOTAL FG%	1st Half: 6-26 23.1%	2nd Half: 9-25 36.0%	Game: 29.4%	DEADBALL
3-Pt. FG%	1st Half: 0-8 0.0%	2nd Half: 2-6 33.3%	Game: 14.3%	REBOUNDS
F Throw %	1st Half: 5-8 62.5%	2nd Half: 6-9 66.7%	Game: 64.7%	2

tot-fg 3-pt

Florida 15-4, 4-1 SEC

##	Player		fg-fga	fg-fga	ft-fta	of-de-tot	pf	tp	а	to	blk	S	min
23	Tyus, Alex	f	5-9	0.0	3-4	1-6-7	3	13	1	1	2	0	21
25	Parsons, Chandler	f	2-6	0-2	1-1	4-11-15	2	5	5	1	0	0	30
32	Macklin, Vernon	C	6-8	0-0	1.2	1-3-4	3	13	1	0	1	0	21
01	Boynton, Kenny	g	6-13	4-7	4-5	0-0-0	1	20	4	0	0	1	30
11	Walker, Erving	g	1-6	0-2	0.0	0-1-1	1	2	3	1	0	2	26
04	Young, Patric		3-4	0-0	0.0	1-3-4	1	6	0	0	2	1	20
05	Wilbekin, Scottie		1.3	0-1	0.0	0-2-2	2	2	1	1	0	2	21
15	Yeguete, Will		1-1	0-0	0.0	0-1-1	2	2	0	1	0	0	6
20	McClanahan, Kyle		0.0	0-0	0.0	0-0-0	0	0	1	0	0	0	2
24	Prather, Casey		3-5	0-1	0.0	3-1-4	1	6	2	1	0	0	10
33	Murphy, Erik		2-5	1-3	1.2	0-3-3	1	6	0	1	0	0	13
	TEAM					1-1-2							
	Totals		30-60	5-16	10-14	11-32-43	17	75	18	7	5	6	200

TOTAL FG%	1st Half: 16-27 59.3%	2nd Half: 14-33 42.4%	Game: 50.0%	DEADBALL
3-Pt. FG%	1st Half: 3-5 60.0%	2nd Half: 2-11 18.2%	Game: 31.3%	REBOUNDS
F Throw %	1st Half: 4-6 66.7%	2nd Half: 6-8 75.0%	Game: 71.4%	1

Technical fouls: Arkansas-None. University of Florida-None. Attendance: 11,184

Score by Periods	1st	2nd	Tota
Arkansas	17	26	43
University of Florida	39	36	75

Arkansas 73. Auburn 64 01-25-11 • Bud Walton Arena, Fayetteville, Ark.

Auburn 7-13 (0-6 SEC)

			tot-f	g 3-pt		rebounds							
##	Player		fg-fga	fg-fga	ft-fta	of-de-tot	pf	tp	а	to	blk	S	min
02	Payne, Allen	f	4-8	1-3	4-5	0-1-1	1	13	3	2	0	1	27
22	Gabriel, Kenny	f	2-5	1-2	0.0	2-4-6	5	5	0	1	0	0	14
41	Chubb, Rob	C	1-7	0-0	0.0	3-0-3	1	2	1	0	0	1	14
03	Denson, Chris	g	3-10	1-2	0.0	4-1-5	3	7	1	0	0	0	23
11	Wallace, Josh	g	2-10	0.2	1-1	1-1-2	4	5	4	1	0	1	29
00	Langford, Josh		0-1	0-0	0.0	0-0-0	2	0	0	0	0	1	10
05	Armstrong, Ty		1-4	0-0	0.0	0-0-0	3	2	0	0	0	0	6
15	Neysmith, Tony		2-6	0-0	0-2	0-3-3	1	4	0	3	1	0	17
25	Drum, Jake		0-1	0-0	0.0	1-0-1	0	0	0	1	0	0	4
33	Ross, Earnest		4-10	0.2	7-8	2-5-7	2	15	0	2	0	3	35
45	Forbes, Adrian		5-6	0-0	1.2	1-2-3	3	11	1	1	1	1	21
	TEAM					4-1-5							
	Totals		24-68	3-11	13-18	18-18-36	25	64	10	11	2	8	200
TOT	AL FG% 1st Half: 1	1-26	42.3%	2nd H	lalf: 13-	42 31.0%		Game	: 35	.3%	DE	ADB	ALL
3-Pt	. FG% 1st Half: 1	-4 25	.0%	2nd F	lalf: 2-7	28.6%		Game	27	.3%	RE	BOU	NDS

2nd Half: 6-9 66.7%

Game: 72.2%

Arkansas 13-6 (3-3 SEC)

1st Half: 7-9 77.8%

##	Player		fg-fga	fg-fga	ft-fta	of-de-tot	pf	tp	а	to	blk	S	min
21	JOHNSON, Delvon	f	4-8	0.0	2-5	2-4-6	1	10	0	2	5	0	33
33	POWELL, Marshawn	f	4-9	0.0	5-8	3-8-11	2	13	1	0	1	1	27
12	BRITT, Marcus	g	2-5	1-2	0-0	2-2-4	5	5	4	1	0	1	26
15	CLARKE, Rotnei	g	5-9	1-4	5-5	0-3-3	1	16	0	3	0	0	33
23	NOBLES, Julysses	g	3-6	0-2	10-10	1-7-8	3	16	4	5	1	0	26
01	WADE, Mardracus		0-0	0-0	0-0	0-0-0	0	0	0	0	0	0	3
02	FARMER, Jemal		0-1	0-0	0-0	0-0-0	0	0	0	0	0	0	8
03	SCOTT, Rickey		1-2	1-2	0-0	0-0-0	1	3	1	1	0	1	11
05	BRYANT, Glenn		1-1	0-0	2-2	1-0-1	1	4	0	1	1	0	5
22	WAITHE, Marvell		0-0	0-0	0-0	0-0-0	0	0	0	1	0	0	2
30	PETERSON, Jeff		1-4	0-1	2-4	0-2-2	2	4	3	2	0	2	15
31	SANCHEZ, Michael		1-1	0-0	0-0	0-1-1	1	2	1	1	1	0	11
	TEAM					1-2-3							
	Totals		22-46	3-11	26-34	10-29-39	17	73	14	17	9	5	200

3-Pt. FG% F Throw % 1st Half: 1-4 25.0% 2nd Half: 2-7 28.6% 1st Half: 11-15 73.3% 2nd Half: 15-19 78.9% Game: 27.3% REBOUNDS Game: 76.5%

Technical fouls: Auburn-None. Arkansas-None. Attendance: 12,626

Fouled out: Auburn #22, Gabriel (12:58 2nd Half); Arkansas #12, Britt (1:10 2nd Half

Score by Periods	1st	2nd	Total
Auburn	30	34	64
Arkansas	34	39	73

Arkansas 89, No. 19 Vanderbilt 78 01-29-11 • Memorial Gym, Nashville, Tenn.

tot-fg 3-pt

Arkansas 14-6, 4-3 SEC

##	Player		fg-fga	fg-fga	ft-fta	of-de-tot	pf	tp	а	to	blk	s	min
21	JOHNSON, Delvon	f	1-1	0.0	1-2	1-0-1	4	3	0	0	0	0	9
33	POWELL, Marshawn	f	3-6	0-1	0-1	1-3-4	4	6	0	1	0	1	16
12	BRITT, Marcus	g	1-2	0-1	2-2	0-2-2	2	4	0	0	0	0	20
15	CLARKE, Rotnei	g	12-16	6-8	6-7	0-2-2	0	36	0	0	0	0	33
30	PETERSON, Jeff	g	0-4	0-3	1.2	0-3-3	3	1	2	2	0	1	19
01	WADE, Mardracus		1-2	0-0	3-4	1-0-1	5	5	0	1	0	1	23
05	BRYANT, Glenn		2-2	0-0	1-1	0-3-3	2	5	1	0	2	0	17
22	WAITHE, Marvell		0-0	0-0	2-2	1-2-3	0	2	0	0	0	0	6
23	NOBLES, Julysses		3-9	1-3	0-1	1-3-4	1	7	4	1	0	1	24
31	SANCHEZ, Michael		8-12	0-0	4-6	2-1-3	3	20	2	2	0	1	33
	TEAM					2-2-4				1			
	Totals		31-54	7-16	20-28	9-21-30	24	89	9	8	2	5	200
тот	AL FG% 1st Half: 16	3-30	53.3%	2nd H	lalf: 15-	24 62.5%		Game	e: 57	.4%	DE	ADB	ALL
3-Pt	. FG% 1st Half: 1-	5 20	.0%	2nd H	lalf: 6-1	1 54.5%		Game	: 43	.8%	RE	BOU	NDS
٠.,			.0 /0	2				-		.0,0		000	

1st Half: 10-13 76.9% 2nd Half: 10-15 66.7%

tot-fg 3-pt

Vanderbilt 15-5, 3-3 SEC

##	Player		fg-fga	fg-fga	ft-fta	of-de-tot	pf	tp	а	to	blk	S	min
)5	GOULBOURNE, Lance	f	0-2	0-2	0.0	0-3-3	3	0	2	1	0	0	17
14	TAYLOR, Jeffery	f	5-12	1-5	2-2	3-2-5	2	13	4	3	0	1	34
03	EZELI, Festus	C	6-12	0-0	6-6	3-4-7	3	18	0	0	4	0	32
01	TINSLEY, Brad	g	2-5	0-2	4-4	0-0-0	2	8	2	2	0	0	32
23	JENKINS, John	g	6-10	2-5	10-10	0-2-2	3	24	1	0	0	1	37
10	MERIWETHER, Chris		0.0	0-0	0.0	0-0-0	0	0	0	0	0	0	0+
11	FULLER, Kyle		0-2	0-0	0.0	0-3-3	2	0	3	1	0	0	13
12	SMART, Jordan		0.0	0-0	0.0	0-0-0	0	0	0	0	0	0	0+
33	TCHIENGANG, Steve		1-1	1-1	0.0	0-0-0	3	3	0	0	0	0	8
15	ODOM, Rod		3.5	3-5	3-4	0-1-1	4	12	0	1	0	0	27
50	DUFFY, Joe		0.0	0-0	0.0	0-0-0	0	0	0	0	0	0	0+
	TEAM					0-1-1				1			
	Totals		23-49	7-20	25-26	6-16-22	22	78	12	9	4	2	200

TOTAL FG%	1st Half: 10-22 45.5%	2nd Halt: 13-27 48.1%	Game: 46.9%	DEADBALL
3-Pt. FG%	1st Half: 1-4 25.0%	2nd Half: 6-16 37.5%	Game: 35.0%	REBOUNDS
F Throw %	1st Half: 15-15 100%	2nd Half: 10-11 90.9%	Game: 96.2%	0

Technical fouls: Arkansas-None. Vanderbilt-None

Score by Periods	1st	2nd	Tota
Arkansas	43	46	89
Vanderhilt	36	42	78

2010 - 11 Box Scores

Georgia 60, Arkansas 59 02-02-11 • Bud Walton Arena, Fayetteville, Ark.

Geo	rgia 15-6 (4-4 SEC)								
			tot-f	g 3-pt		rebounds			
##	Player		fg-fga	fg-fga	ft-fta	of-de-tot	pf	tp	
22	Thompkine Troy	f	5.0	1.1	1 2	1/15	1	12	

			tot-f	g 3-pt		rebounds							
##	Player		fg-fga	fg-fga	ft-fta	of-de-tot	pf	tp	а	to	blk	s	min
33	Thompkins, Trey	f	5-8	1-1	1-2	1-4-5	4	12	0	4	2	0	19
50	Price, Jeremy	f	4-12	0-0	3-4	2-5-7	3	11	1	2	0	1	29
01	Leslie, Travis	g	3-9	1-2	0-0	1-4-5	0	7	2	1	1	1	32
03	Ware, Dustin	g	3-5	1-2	2-2	0-6-6	1	9	5	0	0	0	35
22	Robinson, Gerald	g	7-13	0-0	0-1	2-0-2	3	14	1	4	0	0	26
02	Thornton, Marcus		0-2	0-0	0.0	1-2-3	1	0	0	0	1	1	8
04	Barnes, Chris		1-2	0-0	0-0	1-1-2	3	2	1	0	1	0	13
11	Williams, Vincent		0-1	0-0	0-0	0-1-1	0	0	1	0	0	0	6
15	Williams, Donte'		0-2	0-0	0-0	0-0-0	1	0	0	0	1	0	10
20	Nolte, Connor		0-3	0-0	0-0	3-3-6	1	0	0	0	1	0	9
23	Brantley, Sherrard		2-6	1-3	0-0	0-1-1	1	5	2	1	0	0	13
	TEAM					4-1-5							
	Totals		25-63	4-8	6-9	15-28-43	18	60	13	12	7	3	200

TOTAL FG%	1st Half: 10-34 29.4%	2nd Half: 15-29 51.7%	Game: 39.7%	DEADBALL
3-Pt. FG%	1st Half: 0-2 0.0%	2nd Half: 4-6 66.7%	Game: 50.0%	REBOUNDS
F Throw %	1st Half: 2-2 100%	2nd Half: 4-7 57.1%	Game: 66.7%	3

Arkansas	14.7	14.4	SEC
AI Kalisas	14.1	(4.4	JLU

			101-1	g s-pt		renounas							
##	Player		fg-fga	fg-fga	ft-fta	of-de-tot	pf	tp	а	to	blk	S	min
21	JOHNSON, Delvon	f	4-5	0.0	1-6	1-8-9	1	9	0	1	7	0	33
33	POWELL, Marshawn	f	5-12	1-2	5-8	1-2-3	2	16	1	1	1	1	28
12	BRITT, Marcus	g	0-3	0-1	0-0	0-0-0	1	0	0	0	0	1	17
15	CLARKE, Rotnei	g	3-8	2-4	0-0	0-2-2	1	8	1	2	0	2	37
30	PETERSON, Jeff	g	4-10	0-1	0-0	0-2-2	2	8	4	0	0	0	27
01	WADE, Mardracus		2-4	1-2	4-4	0-0-0	2	9	0	1	0	1	21
05	BRYANT, Glenn		2-3	0-1	0-0	0-3-3	1	4	0	0	4	0	11
23	NOBLES, Julysses		2-5	0-1	1-2	1-3-4	2	5	2	2	0	0	18
31	SANCHEZ, Michael		0-1	0-0	0-0	0-1-1	3	0	0	1	0	1	8
	TEAM					2-2-4							
	Totale		22.51	4.12	11.20	5.22.28	15	59	Q	Q	12	6	200

TOTAL FG%	1st Half: 10-23 43.5%	2nd Half: 12-28 42.9%	Game: 43.1%	DEADBALL
3-Pt. FG%	1st Half: 2-4 50.0%	2nd Half: 2-8 25.0%	Game: 33.3%	REBOUNDS
F Throw %	1st Half: 3-7 42.9%	2nd Half: 8-13 61.5%	Game: 55.0%	5

Technical fouls: UGA-None. Arkansas-None. Attendance: 13,560

Score by Periods	1st	2nd	Tota
UGA	22	38	60
Arkansas	25	34	50

Mississippi 69, Arkansas 60 02-05-11 • Bud Walton Arena, Fayetteville, Ark.

Mississippi 15-8, 3-5

					tot-f	g 3-pt		rebounds							
	##	Player			fg-fga	fg-fga	ft-fta	of-de-tot	pf	tp	а	to	blk	S	min
	01	Henry, Te	rrance	f	5-12	1-2	0.0	2-6-8	2	11	1	4	3	0	35
	02	Buckner,	Reginald	f	5-5	1-1	0.0	3-9-12	4	11	0	2	8	1	28
	12	Warren,C	hris	g	4-11	1-6	10-10	0-1-1	3	19	3	2	0	0	37
	20	Williams,	Nick	g	3-9	0-2	0.0	2-1-3	2	6	1	0	0	0	22
	32	Graham,	Zach	g	6-13	2-6	3-4	2-6-8	3	17	2	2	1	0	37
	05	Nelson,D	undrecous		0-1	0-0	0.0	0-0-0	0	0	0	0	0	1	5
	15	Short, Sto	eadman		1-3	0-0	0.0	1-1-2	5	2	0	0	0	0	13
	23	Gaskins,	Trevor		1-2	1-1	0.0	3-1-4	3	3	4	2	0	0	22
	42	Cox,Dem	arco		0-0	0-0	0.0	0-0-0	0	0	0	0	0	0	1
		TEAM						1-1-2							
		Totals			25-56	6-18	13-14	14-26-40	22	69	11	12	12	2	200
	тот	AL FG%	1st Half: 1	3-33	39.4%	2nd H	lalf: 12-	23 52.2%		Game	: 44	.6%	DE	ADB	ALL
	3-Pt	. FG%	1st Half: 3	-122	5.0%	2nd F	lalf: 3-6	50.0%		Game	: 33	3%	RE	BOU	NDS
	F Th	row %	1st Half: 2	-2 10	0%	2nd H	lalf: 11-	12 91.7%		Game	92.	.9%	0,1	1	


3-Pt. FG% 1st Half: 3-12 25.09 F Throw % 1st Half: 2-2 100% Arkansas 14-8, 4-5

			[0[-1	y ა∙րւ		renonning							
##	Player		fg-fga	fg-fga	ft-fta	of-de-tot	pf	tp	а	to	blk	s	min
21	JOHNSON, Delvon	f	1-6	0-0	3-4	2-5-7	1	5	0	1	2	0	25
31	SANCHEZ, Michael	f	0.3	0-0	3-7	1-4-5	3	3	2	2	0	0	23
12	BRITT, Marcus	g	1-2	0-0	0.0	0-2-2	0	2	0	1	0	0	9
15	CLARKE, Rotnei	g	3-10	2-5	2-2	0-0-0	1	10	3	1	0	1	33
30	PETERSON, Jeff	g	1-4	0-0	1-1	0-1-1	1	3	2	1	0	0	20
01	WADE, Mardracus		1-4	0-3	0-0	0-1-1	3	2	0	2	0	1	30
05	BRYANT, Glenn		0.0	0-0	2-2	0-0-0	1	2	0	0	2	0	6
23	NOBLES, Julysses		4-8	1-1	5-6	2-2-4	2	14	3	1	0	0	27
33	POWELL, Marshawn		7-13	0-1	5-8	3-1-4	2	19	0	0	1	2	27
	TEAM					5-2-7							
	Totals		18-50	3-10	21-30	13-18-31	14	60	10	9	5	4	200

TOTAL FG%	1st Half: 9-25 36.0%	2nd Half: 9-25 36.0%	Game: 36.0%	DEADBALL
3-Pt. FG%	1st Half: 1-4 25.0%	2nd Half: 2-6 33.3%	Game: 30.0%	REBOUNDS
F Throw %	1st Half: 8-8 100%	2nd Half: 13-22 59.1%	Game: 70.0%	1

Technical fouls: Mississippi-None. Arkansas-SANCHEZ, Michael. Attendance: 14,174 Fouled Out: Mississippi #15, Short at 6:50 in 2nd Half

Score by Periods	1st	2nd	Total
Mississippi	31	38	69
Arkaneae	27	22	en.



Delvon Johnson blocked 91 shots in 2010-11.

Mississippi State 67, Arkansas 56 02-09-11 • Humphrey Coliseum, Starkville, Miss.

Arkansas 14-9, 4-6

			tot-f	g 3-pt		rebounds							
##	Player		fg-fga	fg-fga	ft-fta	of-de-tot	pf	tp	а	to	blk	s	min
21	JOHNSON, Delvon	f	1-5	0-0	4-6	2-5-7	1	6	1	1	2	2	26
33	POWELL, Marshawn	f	2-8	0-1	0-0	2-3-5	3	4	0	3	1	1	21
12	BRITT, Marcus	g	4-7	2-3	0-0	1-3-4	2	10	4	3	0	2	25
15	CLARKE, Rotnei	g	3-11	2-6	1-2	0-1-1	3	9	2	0	0	1	28
30	PETERSON, Jeff	g	2-6	1-2	2-4	2-1-3	0	7	0	1	0	1	26
01	WADE, Mardracus		2-5	1-2	1-1	1-1-2	0	6	0	1	0	0	22
05	BRYANT, Glenn		2-5	0-1	1-1	1-0-1	4	5	0	2	1	0	18
22	WAITHE, Marvell		0-2	0-1	0-0	0-0-0	0	0	0	0	0	0	3
23	NOBLES, Julysses		4-9	1-4	0-0	0-1-1	1	9	1	1	0	0	19
31	SANCHEZ, Michael		0-2	0-0	0-0	0-3-3	3	0	0	1	1	0	12
	TEAM					1-0 -1							
	Totals		20-60	7-20	9-14	10-18-28	17	56	8	13	5	7	200

TOTAL FG%	1st Half: 11-34 32.4%	2nd Half: 9-26 34.6%	Game: 33.3%	DEADBALL
3-Pt. FG%	1st Half: 4-11 36.4%	2nd Half: 3-9 33.3%	Game: 35.0%	REBOUNDS
F Throw %	1st Half: 2-5 40.0%	2nd Half: 7-9 77.8%	Game: 64.3%	3

Mississippi State 13-10, 5-4

##	Player		fg-fga	fg-fga	ft-fta	of-de-tot	pf	tp	а	to	blk	S	mir
01	Renardo Sidney	f	5-10	0-1	2-3	2-8-10	4	12	0	3	1	0	26
24	Kodi Augustus	f	1-6	0-2	6-6	2-7-9	2	8	2	8	2	1	32
00	Jalen Steele	g	1-6	1-4	2-2	0-0-0	2	5	1	2	0	0	35
03	Dee Bost	g	7-12	4-6	0-0	0-3-3	2	18	2	2	1	0	36
10	Shaun Smith	g	1-4	1-2	0-0	0-0-0	1	3	0	0	0	0	14
15	Riley Benock		0-0	0-0	4-4	1-2-3	2	4	0	3	0	3	22
22	Brian Bryant		3-4	1-1	2-3	0-5-5	0	9	2	1	0	0	20
30	Wendell Lewis		4-5	0-0	0-0	2-4-6	1	8	0	2	1	1	15
	TEAM					2-3-5							
	Totals		22-47	7-16	16-18	9-32-41	14	67	7	21	5	5	200

Game: 46.8% Game: 43.8% 3-Pt. FG% F Throw % 1st Half: 4-9 44.4% 1st Half: 7-7 100% 2nd Half: 3-7 42.9% 2nd Half: 9-11 81.8% Game: 88.9% Technical fouls: Arkansas-None. Mississippi State-Renardo Sidney. Attendance: 7,224

TOTAL FG% 1st Half: 11-24 45.8% 2nd Half: 11-23 47.8%

Score by Periods Arkansas Mississippi State

Arkansas 80, LSU 61 02-12-11 • Bud Walton Arena, Fayetteville, Ark.

tot-fg 3-pt rebounds fg-fga fg-fga ft-fta of-de-tot pf tp a to blk s min

LSU 10-15 (2-8 SEC)

05	WHITE, N	1alcolm	f	3-8	0-0	5-6	1-2-3	4	11	1	2	0	1	29
21	DERENBE	CKER, Matt	f	5-11	2-5	1-2	0-1-1	2	13	0	1	0	0	28
24	WARREN	, Storm	f	3-6	0.0	0.0	3-2-5	1	6	0	3	2	1	22
10	STRINGE	R, Andre	g	1-4	0-2	2-2	0-0-0	1	4	4	3	0	1	39
22	TURNER,	Ralston	g	4-11	1-4	1-2	0-4-4	2	10	3	2	0	0	31
03	GREEN, G	arrett		2-4	0-0	0-0	2-1-3	3	4	0	2	0	0	6
04	BASS, Ch	ris		0-2	0-0	0-0	0-1-1	1	0	2	1	0	0	9
13	LUDWIG,	Eddie		3-4	0-0	3-4	0-5-5	3	9	0	2	1	0	19
25	POPULIS'	T, Daron		0-0	0-0	2-2	0-1-1	0	2	1	0	0	0	6
45	DOTSON,	Aaron		1-1	0-0	0.0	0-1-1	2	2	0	1	0	1	11
	TEAM						3-2-5	1						
	Totals			22-51	3-11	14-18	9-20-29	20	61	11	17	3	4	200
тот	AL FG%	1st Half: 9-2	21 4	2.9%	2nd I	Half: 13-	30 43.3%		Gam	e: 43	.1%	DE	ADB	ALL
3-Pt	. FG%	1st Half: 0-3	3 0.	3%	2nd H	Half: 3-8	37.5%		Gam	e: 27	.3%	RE	BOU	NDS
F Th	row %	1st Half: 4-6	66	.7%	2nd l	Half: 10-	12 83.3%		Gam	e: 77	.8%	2		

DEADBALL

Ark	ansas 15-9 (5-6 SEC)												
			tot-f	g 3-pt		rebounds							
##	Player		fg-fga	fg-fga	ft-fta	of-de-tot	pf	tp	а	to	blk	s	min
21	JOHNSON, Delvon	f	2-7	0-0	5-6	3-5-8	2	9	1	2	0	0	21
33	POWELL, Marshawn	f	4-5	0-0	6-6	0-1-1	3	14	0	3	0	3	21
12	BRITT, Marcus	g	2-5	1-2	0.0	0-0-0	2	5	1	0	0	0	20
15	CLARKE, Rotnei	g	7-10	5-6	6-6	1-2-3	2	25	0	1	0	0	28
30	PETERSON, Jeff	g	3-6	0-1	0.0	0-2-2	2	6	7	1	0	0	24
01	WADE, Mardracus		1-2	0-0	4-4	0-0-0	0	6	0	0	0	0	14
02	FARMER, Jemal		0-1	0-0	0.0	0-1-1	1	0	0	1	0	0	5
05	BRYANT, Glenn		1-3	1-1	0.0	1-3-4	1	3	0	0	2	0	12
11	MASON, Nick		0-0	0-0	0.0	0-0-0	0	0	0	0	0	0	2
20	HAYDAR, Kikko		1-4	0-1	0.0	0-0-0	0	2	0	0	0	1	4
22	WAITHE, Marvell		0-1	0-1	0.0	0-0-0	1	0	0	0	0	0	7
23	NOBLES, Julysses		1-2	0-0	3-5	0-3-3	2	5	2	3	0	1	24
31	SANCHEZ, Michael		2-4	0-0	1.2	1-4-5	2	5	1	2	0	1	18
	TEAM					2-1-3							
	Totals		24-50	7-12	25-29	8-22-30	18	80	12	13	2	6	200
TOT	AL FG% 1st Half: 13	3-24	54.2%	2nd H	lalf: 11-	26 42.3%		Gam	e: 48.	.0%	DE	ADB	ALL
3-Pt	. FG% 1st Half: 5-	7 71	.4%	2nd H	lalf: 2-5	40.0%		Gami	e: 58.	3%	RE	BOU	NDS

2nd Half: 16-18 88.9%

Technical fouls: LSU-TEAM. Arkansas-None. Attendance: 12,933

Score by Periods LSU 39 40 Arkansas

1st Half: 9-11 81.8%

Arkansas 94. Florida A&M 55 02-16-11 • Bud Walton Arena, Fayetteville, Ark.

Florida A&M 11-15

			tot-f	g 3-pt		rebounds							
##	Player		fg-fga	fg-fga	ft-fta	of-de-tot	pf	tp	а	to	blk	S	mi
22	STEVENS, Amin	f	1-5	0-1	0-0	2-0-2	0	2	1	0	0	2	19
25	DEAN, Jeremy	f	0-1	0-0	0-2	1-0-1	0	0	1	1	0	0	14
32	JACKSON, Larry	f	2-5	0-0	3-4	0-1-1	2	7	0	1	0	0	14
01	MOORE, Avery	g	4-10	3-8	0-0	0-2-2	0	11	1	1	0	2	24
04	KENNINGS, Jeffrey	g	1-3	0-1	0-0	0-0-0	1	2	1	1	0	0	16
02	WATSON, Chris		0-1	0-1	0-2	0-3-3	0	0	0	1	0	1	17
03	WALKER, Christopher		4-9	0-1	0-0	0-7-7	2	8	1	0	1	2	20
05	JENKINS, Rasheem		1-4	0-3	0-0	0-0-0	1	2	2	1	0	0	13
11	BROWN,Isaac		0-2	0-1	0-0	0-0-0	2	0	2	0	0	0	7
12	LEWIS, Reggie		2-4	1-2	1-2	0-3-3	1	6	1	2	0	0	14
20	HOSLEY, Brandon		3-7	2-4	1-2	0-2-2	1	9	1	0	0	0	14
21	BENT, Cecil		2-6	0-0	0-0	1-2-3	3	4	1	1	0	0	13
42	CROWDER, Yannick		2-8	0-0	0-0	0-2-2	1	4	0	1	1	0	15
	TEAM					1-2-3							
	Totals		22-65	6-22	5-12	5-24-29	14	55	12	10	2	7	20

TOTAL FG%	1st Half: 4-28 14.3%	2nd Half: 18-37 48.6%	Game: 33.8%	DEADBALL
3-Pt. FG%	1st Half: 1-12 8.3%	2nd Half: 5-10 50.0%	Game: 27.3%	REBOUNDS
F Throw %	1et Half: 2.4 50 0%	2nd Half: 3.8 37 5%	Game: 41 7%	3.1

Arkansas 16-9

##	Player		fg-fga	fg-fga	ft-fta	of-de-tot	pf	tp	а	to	blk	s	min
21	JOHNSON, Delvon	f	6-7	0-0	1.4	2-7-9	0	13	3	1	5	0	20
33	POWELL, Marshawn	f	7-9	0-0	0-2	0-5-5	1	14	5	0	0	0	21
12	BRITT, Marcus	g	3-4	3-4	0.0	0-0-0	1	9	0	0	0	2	18
15	CLARKE, Rotnei	g	5-7	3-5	1-1	0-4-4	0	14	3	2	0	1	21
30	PETERSON, Jeff	g	4-5	2-2	0.0	0-6-6	1	10	5	0	0	1	20
01	WADE, Mardracus		1.3	0-2	2-2	0-0-0	1	4	1	3	0	1	22
02	FARMER, Jemal		1.3	1-2	0.0	0-0-0	1	3	0	0	0	0	6
05	BRYANT, Glenn		3-5	1-2	1.2	3-4-7	0	8	0	1	1	1	15
11	MASON, Nick		0-1	0-0	0.0	0-1-1	0	0	0	0	0	0	4
20	HAYDAR, Kikko		0-3	0-1	3-4	1-1-2	0	3	1	0	0	2	5
22	WAITHE, Marvell		1-6	0-4	1.2	0-5-5	1	3	1	0	1	0	17
23	NOBLES, Julysses		2-7	1-2	2-4	0-2-2	2	7	1	1	0	0	16
31	SANCHEZ, Michael		3-7	0-0	0.0	1-2-3	3	6	1	2	0	0	15
	TEAM					5-1-6							
	Totals		36-67	11-24	11-21	12-38-50	11	94	21	10	7	8	200

TOTAL FG%	1st Half: 19-30 63.3%	2nd Half: 17-37 45.9%	Game: 53.7%	DEADBALL
3-Pt. FG%	1st Half: 6-11 54.5%	2nd Half: 5-13 38.5%	Game: 45.8%	REBOUNDS
F Throw %	1st Half: 1-1 100%	2nd Half: 10-20 50.0%	Game: 52.4%	4.4

Technical fouls: Florida A&M-None. Arkansas-None. Attendance: 10,678

Score by Periods	1st	2nd	Lotal
Florida A&M	11	44	55
Arkansas	45	49	94

Alabama 69, Arkansas 56

02-19-11 • Coleman Coliseum, Tuscaloosa, Ala.

Arkansas	16-10	(5-7	SEC)	
----------	-------	------	------	--

			tot-i	g o pt		renounus							
##	Player		fg-fga	fg-fga	ft-fta	of-de-tot	pf	tp	а	to	blk	S	min
21	JOHNSON, Delvon	f	1-1	0-0	1-2	0-2-2	0	3	0	2	1	0	20
33	POWELL, Marshawn	f	2-5	0-0	1.2	1-2-3	2	5	1	3	0	0	20
12	BRITT, Marcus	g	3-6	2-3	0.0	1-2-3	2	8	1	2	0	0	22
15	CLARKE, Rotnei	g	4-10	4-5	9-11	2-3-5	0	21	0	2	0	0	36
30	PETERSON, Jeff	g	3-7	1-3	0.0	0-2-2	1	7	2	2	0	0	29
01	WADE, Mardracus		2-6	0-3	0.0	2-2-4	2	4	2	1	0	1	20
05	BRYANT, Glenn		2-4	0-1	0.0	1-3-4	2	4	0	1	5	0	18
23	NOBLES, Julysses		0-3	0-0	0.0	0-3-3	0	0	2	4	0	0	14
31	SANCHEZ, Michael		1-4	0-0	2-2	1-1-2	4	4	1	1	0	1	21
	TEAM					2-2-4							
	Totals		18-46	7-15	13.17	10.22.32	13	56	9	18	6	2	200

TOTAL FG%	1st Half: 10-21 47.6%	2nd Half: 8-25 32.0%	Game: 39.1%	DEADBALL
3-Pt. FG%	1st Half: 5-9 55.6%	2nd Half: 2-6 33.3%	Game: 46.7%	REBOUNDS
F Throw %	1st Half: 6-9 66.7%	2nd Half: 7-8 87.5%	Game: 76.5%	2

Alabama 18-8 (10-2 SEC)

		rebounds											
##	Player		fg-fga	fg-fga	ft-fta	of-de-tot	pf	tp	а	to	blk	S	min
01	Green, JaMychal	f	7-14	0-0	2-4	4-5-9	3	16	1	2	2	3	30
05	Mitchell, Tony	f	11-15	1-5	4-5	6-3-9	1	27	3	1	2	2	37
44	Hines, Chris	f	2-3	0-0	2.3	1-4-5	0	6	2	3	2	3	31
12	Releford, Trevor	g	7-14	2-4	1-1	0-3-3	2	17	4	3	0	2	33
24	Davis, Charvez	g	1-8	1-5	0.0	0-2-2	2	3	2	0	0	1	30
10	Eblen, Ben		0-0	0-0	0.0	0-0-0	2	0	0	0	0	0	7
21	Hillman, Senario		0-2	0-1	0.0	0-1-1	2	0	1	0	0	0	8
22	Steele, Andrew		0-3	0-0	0.0	1-1-2	2	0	0	0	0	0	24
	TEAM					0 -1-1							
	Totals		28-59	4-15	9-13	12-20-32	14	69	13	9	6	11	200

Game: 47.5% DEADBALL Game: 26.7% REBOUNDS

Game: 69.2%

Technical fouls: Arkansas-None. Alabama-None Attendance: 15,383

TOTAL F6% 1st Half: 12-30 40.0% 2nd Half: 16-29 55.2% 3-Pt. F6% 1st Half: 2-9 22.2% 2nd Half: 2-6 33.3% F Throw % 1st Half: 5-9 55.6% 2nd Half: 4-4 100%

Score by Periods	1st	2nd	To
Arkansas	31	25	5
	0.1	20	

Arkansas 77, No. 22 Kentucky 76 02-23-11 • Bud Walton Arena, Fayetteville, Ark.

Kentucky 19-8 (7-6 SEC)

				tot-f	g 3-pt		rebounds							
##	Player			fg-fga	fg-fga	ft-fta	of-de-tot	pf	tp	а	to	blk	s	min
03	Terrence	Jones	f	5-12	0-1	0-2	3-5-8	1	10	1	2	4	1	39
55	Josh Har	rellson	f	5-7	0-1	2-2	6-8-14	3	12	2	1	3	1	42
01	Darius M	iller	g	5-13	1-5	2-2	4-4-8	1	13	1	0	2	1	44
12	Brandon	Knight	g	8-23	1-8	9-9	3-5-8	4	26	5	3	0	0	43
20	Doron La	mb	g	1-5	0-2	0.0	0-0-0	3	2	0	1	1	0	16
30	Eloy Varg	as		0-0	0-0	0.0	0.0.0	1	0	0	0	0	0	2
34	Deandre	Liggins		6-11	1-2	0.0	1-4-5	3	13	1	1	1	1	39
	TEAM						2-1-3							
	Totals			30-71	3-19	13-15	19-27-46	16	76	10	8	11	4	225
T01	AL FG%	1st Half: 13	3-32	40.6%	2nd H	lalf: 14	28 50.0%		Game	e: 42	.3%	DE	ADB	ALL
3-P1	. FG%	1st Half: 2-	11 1	8.2%	2nd H	lalf: 1-5	20.0%		Game	e: 15	.8%	RE	BOU	NDS

Arkansas 17-10 (6-7 SEC)

##	Player		fg-fga	fg-fga	ft-fta	of-de-tot	pf	tp	а	to	blk	S	min
21	JOHNSON, Delvon	f	3-9	0-0	0-2	2-5-7	1	6	0	1	2	0	34
33	POWELL, Marshawn	f	9-19	2-3	2-2	5-5-10	2	22	1	2	0	0	39
12	BRITT, Marcus	g	3-7	0-3	0.0	0-2-2	3	6	1	1	2	1	32
15	CLARKE, Rotnei	g	6-16	3-9	11-12	0-3-3	0	26	1	2	1	1	44
30	PETERSON, Jeff	g	3-5	0-0	1-1	2-4-6	4	7	2	0	0	0	19
01	WADE, Mardracus		0-3	0-2	0.0	1-1-2	2	0	1	0	0	1	10
05	BRYANT, Glenn		0-2	0-0	0.0	0-0-0	0	0	0	0	0	0	5
23	NOBLES, Julysses		4-10	2-4	0-1	1-0-1	4	10	1	1	1	0	30
31	SANCHEZ, Michael		0-2	0-0	0.0	3-1-4	2	0	0	1	0	0	12
	TEAM					8-0-8							
	Totals		28-73	7-21	14-18	22-21-43	18	77	7	8	6	3	225
TOT	ALEG% 1et Half: 1/	1.34	41 2%	2nd F	alf: 11.	२२ २२ २%		Game	. 38	4%	DE	ΛDR	ΔII

Game: 33.3%

Game: 77.8%

REBOUNDS

Technical fouls: Kentucky-Deandre Liggins. Arkansas-None.

1st Half: 3-10 30.0% 2nd Half: 3-10 30.0% 1st Half: 3-4 75.0% 2nd Half: 11-14 78.6%

Score by Periods	1st	2nd	OT	Total
Kentucky	32	38	6	76
Arkaneae	34	26	7	77

2010 - 11 Box Scores

Arkansas 57, Auburn 55 02-26-11 • Auburn Arena, Auburn, Ala.

Arkansas 18-10, 7-7

Ark	ansas 18-	10, 7-7												
				tot-f	g 3-pt		rebounds							
##	Player			fg-fga	fg-fga	ft-fta	of-de-tot	pf	tp	а	to	blk	s	min
21	JOHNSOI	I, Delvon	f	3-5	0-0	0-0	3-4-7	4	6	0	1	1	0	25
33	POWELL,	Marshawn	f	0-4	0-1	4-4	1-0-1	4	4	2	2	1	1	19
12	BRITT, M	arcus	g	4-7	2-5	0-0	0-7-7	0	10	2	0	1	1	28
15	CLARKE,	Rotnei	g	6-12	3-7	2-2	1-2-3	2	17	2	3	0	1	37
30	PETERSO	N, Jeff	g	1-2	1-2	0-0	0-2-2	3	3	2	1	0	0	13
01	WADE, M	ardracus		0-2	0-1	1-2	0-1-1	1	1	0	2	0	1	10
05	BRYANT,	Glenn		2-5	0-0	1-3	2-2-4	2	5	0	1	1	0	14
22	WAITHE,	Marvell		0-0	0-0	0-0	0-1-1	0	0	0	0	0	0	3
23	NOBLES,	Julysses		1-7	0-0	2-4	0-3-3	1	4	2	4	0	0	29
31	SANCHEZ	, Michael		2-4	0-0	3-3	2-0-2	0	7	0	3	0	0	22
	TEAM						4-1-5							
	Totals			19-48	6-	13-18	13-23-36	17	57	10	17	4	4	200
TOTAL FG% 1st Half: 11-25 44.0%						lalf: 8-2	3 34.8%		Gam	e: 39	.6%	DE	ADB	ALL
3-P1	t. FG%	1st Half: 2-	6 33	.3%	2nd F	lalf: 4-1	0 40.0%		Gam	e: 37	.5%	RE	BOU	NDS
F TI	row %	1st Half: 3	7 42	.9%	2nd H	lalf: 10-	11 90.9%		Gam	e: 72	.2%	2,2	2	

HUU	uiii 3·13, 2·12												
			tot-f	g 3-pt		rebounds							
##	Player		fg-fga	fg-fga	ft-fta	of-de-tot	pf	tp	а	to	blk	s	min
02	Payne, Allen	f	1-2	0-1	0.0	0.0.0	1	2	0	1	0	0	7
22	Gabriel, Kenny	f	5-16	1-4	2-2	3-0-3	3	13	0	1	1	2	26
45	Forbes, Adrian	f	0-3	0-0	1-2	1-2-3	2	1	0	0	1	0	19
11	Wallace, Josh	g	3-8	1-2	2-2	0-2-2	2	9	5	3	1	2	33
33	Ross, Earnest	g	5-9	1-4	0.0	3-4-7	2	11	1	2	0	2	37
00	Langford, Josh		0-3	0-0	1.2	0-2-2	3	1	0	1	0	1	14
03	Denson, Chris		2-6	0-1	4-4	1-3-4	2	8	3	1	0	2	26
15	Neysmith, Tony		0-0	0-0	1.2	0-2-2	1	1	0	0	0	0	17
41	Chubb, Rob		3-6	0-0	3-4	0-1-1	4	9	1	1	2	0	21
	TEAM					3-2-5							
	Totals		19-53	3-12	14-18	11-18-29	20	55	10	10	5	9	200

TOTAL FG% 1st Half: 7-27 25.9% 2nd Half: 12-26 46.2% Game: 35.8% DEADBALL 1st Half: 1-6 16.7% 2nd Half: 2-6 33.3% Game: 25.0% Game: 77.8% REBOUNDS 1st Half: 5-8 62.5%

Technical fouls: Arkansas-None, Auburn-None Attendance: 72,06

Score by Periods	1st	2nd	Total
Arkansas	27	30	57
Auburn	20	35	55

Mississippi State 88. Arkansas 78 03-02-11 • Bud Walton Arena, Fayetteville, Ark.

Mississippi State 16-13, 8-7 SEC tot-fg 3-pt

tot-rg 3-pt redo													
##	Player		fg-fga	fg-fga	ft-fta	of-de-tot	pf	tp	а	to	blk	S	min
01	Renardo Sidney	f	5-12	1-2	3-4	2-5-7	3	14	2	1	1	0	28
24	Kodi Augustus	f	7-11	1-3	8-8	2-4-6	3	23	1	1	1	1	32
02	Ravern Johnson	g	9-14	5-8	2-2	2-3-5	1	25	1	0	0	0	36
03	Dee Bost	g	3-10	0-4	3-5	3-2-5	3	9	3	5	0	1	34
15	Riley Benock	g	2-4	2-4	2-2	0-1-1	2	8	2	0	0	2	26
10	Shaun Smith		0.0	0-0	0.0	0-1-1	0	0	0	1	0	0	2
12	Charles Parker		0.0	0-0	0.0	0-0-0	0	0	0	0	0	0	0+
20	Taylor Luczak		0.0	0-0	0.0	0-0-0	0	0	0	0	0	0	0+
21	Baxter Price		0.0	0-0	0-0	0-0-0	0	0	0	0	0	0	0+
22	Brian Bryant		3-8	0-1	2-3	2-3-5	2	8	6	0	0	1	24
30	Wendell Lewis		0.0	0-0	1-2	1-0-1	1	1	0	0	0	1	18
33	Brandon Bolen		0.0	0-0	0-0	0-0-0	0	0	0	0	0	0	0+
	TEAM					1-1-2							
	Totals		29-59	9-22	21-26	13-20-33	15	88	15	8	2	6	200
T07			F4 00/			00.40.00				00/			

TOTAL FG% 1st Half: 14-27 51.9% 2nd Half: 15-32 46.9% Game: 49.2% DEADBALL 3-Pt. FG% 1st Half: 5-11 45.5 F Throw % 1st Half: 2-2 100% Game: 40.9% Game: 80.8% REBOUNDS 1,3 1st Half: 5-11 45.5% 2nd Half: 4-11 36.4% 2nd Half: 19-24 79.2%

tot-fa 3-at

Arkansas 18-11, 7-8 SEC

##	Player		fg-fga	fg-fga	ft-fta	of-de-tot	pf	tp	а	to	blk	S	mi
21	JOHNSON, Delvon	f	4-6	0-0	3-4	1-2-3	3	11	1	3	1	1	31
33	POWELL, Marshawn	f	5-12	2-3	2-2	3-10-13	5	14	4	2	0	1	35
02	FARMER, Jemal	g	3-5	1-1	2-3	2-1-3	4	9	0	0	0	0	16
12	BRITT, Marcus	g	4-11	2-5	0.0	0-3-3	0	10	2	1	1	0	30
15	CLARKE, Rotnei	g	7-15	4-9	6-7	1-1-2	2	24	4	1	0	1	38
01	WADE, Mardracus		0-1	0-0	0.0	0-0-0	1	0	0	1	0	0	8
05	BRYANT, Glenn		0-0	0-0	2-4	2-0-2	0	2	0	0	0	0	4
- 11	MASON, Nick		0-0	0-0	0-0	0-0-0	0	0	0	0	0	0	0+
20	HAYDAR, Kikko		0-1	0-1	0-0	0-0-0	0	0	0	0	0	0	0+
23	NOBLES, Julysses		3-5	2-3	0-0	0-3-3	1	8	3	3	0	1	28
31	SANCHEZ, Michael		0-1	0-0	0-0	0-0-0	1	0	0	1	0	0	10
	TEAM					1-0-1							
	Totals		26-57	11-22	15-20	10-20-30	17	78	14	12	2	4	20

TOTAL FG% 1st Half: 15-34 44.1% 2nd Half: 11-23 47.8% 3-Pt. FG% 1st Half: 6-11 54.5% 2nd Half: 5-11 45.5% F Throw % 1st Half: 3-3 100% 2nd Half: 12-17 70.6% Game: 50.0% REBOUNDS Game: 75.0%

Technical fouls: Mississippi State-None. Arkansas-None. Attendance: 12,412

Fouled out: Arkansas #33, Powell (0:15.4 2nd Half)

Score by Periods	1st	2nd	Total
Mississippi State	35	53	88
Arkansas	39	39	78

Mississippi 84, Arkansas 74 03-05-11 • Tad Smith Coliseum, Oxford, Miss.

tot-fa 3-nt

Arkansas 18-12, 7-9

##	Player		fg-fga	fg-fga	ft-fta	of-de-tot	pf	tp	а	to	blk	S	min
21	JOHNSON, Delvon	f	3-5	0-0	1-2	4-2-6	5	7	0	2	0	0	25
33	POWELL, Marshawn	f	6-15	0-1	2.3	4-2-6	2	14	1	1	2	2	34
12	BRITT, Marcus	g	3-10	1-3	2-2	1-2-3	0	9	1	0	0	1	24
15	CLARKE, Rotnei	g	9-17	5-7	3-4	1-2-3	1	26	4	1	0	1	39
23	NOBLES, Julysses	g	4-9	3-4	2.5	0-2-2	4	13	5	4	0	0	30
01	WADE, Mardracus		2-2	1-1	0.0	1-0-1	1	5	1	0	0	0	17
02	FARMER, Jemal		0-0	0-0	0.0	0-0-0	1	0	0	0	0	0	3
03	SCOTT, Rickey		0-1	0-1	0.0	0-0-0	1	0	0	1	0	0	6
05	BRYANT, Glenn		0-2	0-1	0.0	0-2-2	1	0	0	0	1	0	12
31	SANCHEZ, Michael		0-1	0-0	0.0	0-1-1	1	0	0	0	0	0	10
	TEAM					6-0-6							
	Totals		27-62	10-18	10-16	17-13-30	17	74	12	9	3	4	200
TOT	AL FG% 1st Half: 14	I-35	40.0%	2nd H	lalf: 13-	27 48.1%		Gami	e: 43	.5%	DE	ADB	ALL

2nd Half: 5-9 55.6%

Game: 62.5%

Game: 76.9%

Mississippi 19-12, 7-9

F Throw %

F Throw % 1st Half: 4-8 50.0%

				tot-fg 3-pt rebounds										
##	Player			fg-fga	fg-fga	ft-fta	of-de-tot	pf	tp	а	to	blk	s	min
01	Henry, Ter	rance	f	5-7	1-2	2-2	2-2-4	3	13	-1	1	2	1	29
02	Buckner, R	eginald	f	4-5	0-0	1.2	0-8-8	2	9	0	1	7	1	31
05	Nelson, Du	ndrecous	g	3-7	2-3	2-2	0-1-1	2	10	2	2	0	0	27
12	Warren,Ch	ıris	g	8-16	4-7	4-5	0-2-2	1	24	9	3	0	1	36
32	Graham, Z	ach	g	5-10	5-6	0.0	1-2-3	2	15	3	3	1	0	33
03	Bogan, Wil	I		0-0	0-0	0.0	0-0-0	0	0	0	0	0	0	1
15	Short,Stea	adman		2-2	0-0	1.2	2-2-4	2	5	-1	0	1	1	18
20	Williams, N	lick		1-3	0-0	0.0	3-1-4	1	2	-1	0	0	0	14
23	Gaskins,T	revor		2-5	2-4	0.0	0-0-0	2	6	3	1	0	0	11
	TEAM						3-4-7							
	Totals			30-55	14-22	10-13	11-22-33	15	84	20	11	11	4	200
TOT	AL FG%	1st Half: 1	5-28	53.6%	2nd H	lalf: 15-	27 55.6%		Gami	e: 54.	.5%	DE	ADB	ALL
3-Pt. FG% 1st Half: 9-13 69.2%			9.2%	2nd Half: 5-9 55.6%				Gami	e: 63.	.6%	RE	BOU	NDS	

2nd Half: 6-8 75.0%

Technical fouls: Arkansas-JOHNSON, Delvon. Mississippi-Henry, Terrance; Buckner, Reginald. Attendance: 8,053

Score by Periods	1st	2nd	Total
Arkansas	37	37	74
Mississippi	43	41	84

1st Half: 4-5 80.0%

Tennessee 74. Arkansas 68 03-10-11 • 2011 SEC Men's Tournament - Atlanta, GA

Tennessee 19-13, 8-8

			tot-f	g 3-pt	rebounds								
##	Player		fg-fga	fg-fga	ft-fta	of-de-tot	pf	tp	а	to	blk	S	mi
12	Harris, Tobias	f	7-13	1-5	5-5	1-2-3	2	20	1	1	0	0	2
25	Fields, John	C	0-0	0-0	0.0	1-0-1	2	0	1	0	1	1	10
02	Goins, Melvin	g	5-7	0-2	2.3	0-2-2	2	12	0	1	0	3	2
23	Tatum, Cameron	g	1-8	0-1	1-2	1-0-1	2	3	3	3	2	0	21
32	Hopson, Scotty	g	4-9	0-1	0.0	3-1-4	1	8	2	4	0	0	2
11	Golden, Trae		1-5	0.2	0.0	0-0-0	0	2	2	0	0	2	15
13	McBee, Skylar		1-3	0-1	0.0	1-1-2	0	2	0	0	0	0	9
20	Hall, Kenny		2-2	0-0	0.0	3-2-5	4	4	0	0	0	0	10
22	Pearl, Steven		3-4	0-0	0.0	0-1-1	2	6	0	0	0	0	12
24	Bone, Josh		3-6	0-2	2-2	2-0-2	2	8	0	0	0	2	2
33	Williams, Brian		3-5	1-1	2-4	1-7-8	2	9	1	1	0	0	19
	TEAM					3-2-5							
	Totals		30-62	2-15	12-16	16-18-34	19	74	10	10	3	8	20

TOTAL FG%	1st Half: 15-32 46.9%	2nd Half: 15-30 50.0%	Game: 48.4%	DEADBALL
3-Pt. FG%	1st Half: 1-8 12.5%	2nd Half: 1-7 14.3%	Game: 13.3%	REBOUNDS
F Throw %	1st Half: 6-9 66.7%	2nd Half: 6-7 85.7%	Game: 75.0%	1,1

tot-fg 3-pt

Arkansas 18-13, 7-9

##	Player		fgfga	fgfga	ftfta	ofdetot	pf	tp	a	to	blk	S	mir
21	JOHNSON, Delvon	f	5-7	0-0	5-6	2-6-8	2	15	1	3	1	0	30
33	POWELL, Marshawn	f	2-4	0-2	0.0	0-1-1	4	4	2	4	1	0	19
12	BRITT, Marcus	g	2-7	2-6	0-0	1-3-4	2	6	0	3	0	0	24
15	CLARKE, Rotnei	g	4-13	3-10	7-7	0-1-1	1	18	5	4	0	1	37
23	NOBLES, Julysses	g	3-5	2-3	0-0	1-3-4	4	8	2	1	0	0	25
01	WADE, Mardracus		3-4	1-2	0-0	1-1-2	3	7	1	0	0	0	21
02	FARMER, Jemal		0-0	0-0	0-0	0-0-0	0	0	0	0	0	0	6
05	BRYANT, Glenn		1-2	0-1	0-0	0-0-0	2	2	0	0	1	0	8
30	PETERSON, Jeff		0-2	0-1	0-0	0-0-0	1	0	0	0	0	0	7
31	SANCHEZ, Michael		1-2	0-0	6-12	2-2-4	0	8	1	0	0	2	23
	TEAM					2-2-4							
	Totals		21-46	8-25	18-25	9-19-28	19	68	12	15	3	3	20

TOTAL FG% 1st Half: 7-25 28.0% 2nd Half: 14-21 66.7% Game: 45.7% DEADBALL 2nd Half: 6-12 50.0% 2nd Half: 9-13 69.2% REBOUNDS 4 1st Half: 9-12 75.0%

Technical fouls: Tennessee-None. Arkansas-None

Score by Periods	1st	2nd	Tota
Tennessee	37	37	74
Arkansas	25	43	68

2010-11 SEC Standings

Western Division

	SEC	Pct.	Home	Away	Div.	ALL	Pct.	Home	Away	Neutral	<u>Streak</u>
Alabama%	12-4	.750	8-0	4-4	8-2	25-12	.676	19-0	4-6	2-6	L1
Mississippi St.	9-7	.563	5-3	4-4	6-4	17-14	.548	12-5	4-5	1-4	L1
Ole Miss	7-9	.438	5-3	2-6	6-4	20-14	.588	13-4	4-8	3-2	L2
Arkansas	7-9	.438	5-3	2-6	4-6	18-13	.581	15-4	2-7	1-2	L3
Auburn	4-12	.250	2-6	2-6	3-7	11-20	.355	9-11	2-7	0-2	L1
LSU	3-13	.188	1-7	2-6	3-7	11-21	.344	8-10	3-8	0-3	L4
% - SEC West Chamt	oion										

Eastern Division

	SEC	Pct.	Home	Away	Div.	ALL	Pct.	Home	Away	Neutral	Streak
Florida&^	13-3	.813	7-1	6-2	8-2	29-8	.784	14-3	8-2	7-3	L1
Kentucky+	10-6	.625	8-0	2-6	7-3	29-9	.763	15-0	4-7	10-2	L1
Vanderbilt	9-7	.563	5-3	4-4	4-6	23-11	.677	14-3	5-5	4-3	L2
Georgia	9-7	.563	5-3	4-4	4-6	21-12	.636	12-4	7-4	2-4	L2
Tennessee	8-8	.500	3-5	5-3	5-5	19-15	.559	10-8	5-5	4-2	L2
South Carolina	5-11	.313	3-5	2-6	2-8	14-16	.467	11-6	3-9	0-1	L4
& - SEC Champion . ^	- SEC East	Champion	· + - SEC. To	urnament (Champion						

Coaches' All-SEC Team (^-Ties are not broken)

First Team All-SEC
JaMychal Green, Alabama – F, Jr.
Chandler Parsons, Florida – F, Sr.
Trey Thompkins, Georgia – F, Jr.
Terrence Jones, Kentucky – F, Fr.
Brandon Knight, Kentucky – G, Fr.
Chris Warren, Ole Miss – G, Sr.
Scotty Hopson, Tennessee – G, Jr.
John Jenkins, Vanderbilt – G, So.

Second Team All-SEC

^Tony Mitchell, Alabama – F, So. ^Rotnei Clarke, Arkansas – G, Jr. ^Kenny Boynton, Florida – G, So. Erving Walker, Florida – G, Jr. Travis Leslie, Georgia – G, Jr. Dee Bost, Mississippi State – G, Jr. Tobias Harris, Tennessee – F, Fr. Festus Ezeli, Vanderbilt – C, R-Jr. Jeffery Taylor, Vanderbilt – F, Jr.

SEC All-Freshman Team
Trevor Releford, Alabama – G, Fr.
Patric Young, Florida – F/C, Fr.
Terrence Jones, Kentucky – F, Fr.
Brandon Knight, Kentucky – G, Fr.
Doron Lamb, Kentucky – G, Fr.
Ralston Turner, LSU – G, Fr.
Bruce Ellington, S. Carolina – G, Fr.
Tobias Harris, Tennessee – F, Fr.

SEC All-Defensive Team Delvon Johnson, Arkansas – F, Sr. DeAndre Liggins, Kentucky – G, Jr. Reginald Buckner, Ole Miss – F, So. Sam Muldrow, South Carolina – F/C

Jeffery Taylor, Vanderbilt – F, Jr.

SEC Coach of the Year Billy Donovan, Florida

<u>SEC Player of the Year</u> Chandler Parsons, Florida SEC Scholar-Athlete of the Year Riley Benock, Mississippi State

SEC Freshman of the Year Terrence Jones, Kentucky

SEC Sixth-Man of the Year Brian Williams, Tennessee

SEC Defensive Player of the Year Sam Muldrow, South Carolina

Associated Press Awards

(u-unanimous choice to first team)

First Team All-SEC u-Chandler Parsons, Florida u-John Jenkins, Vanderbilt Terrence Jones, Kentucky JaMychal Green, Alabama Chris Warren, Ole Miss

Second Team All-SEC Brandon Knight, Kentucky Trey Thompkins, Georgia Scotty Hopson, Tennessee Tony Mitchell, Alabama Erving Walker, Florida

Honorable Mention All-SEC
Dee Bost, Mississippi State
Tobias Harris, Tennessee
Kenny Boynton, Florida
Rotnei Clarke, Arkansas
Festus Ezeli, Vanderbilt
Trevor Relaford, Alabama
Jeffery Taylor, Vanderbilt

<u>Player of the Year</u> Chandler Parsons, Florida

<u>Coach of the Year</u> Billy Donovan, Florida

Newcomer of the Year Terrence Jones, Kentucky

2010 SEC TOURNAMENT RESULTS

Georgia Dome, Atlanta, Ga.

<u>First Round – March 10</u>
(E4) Georgia 69, (W5) Auburn 51
(W3) Ole Miss 66, (E6) S. Carolina 55
(E5) Tennessee 74, (W4) Arkansas 68

<u>Quarterfinals – March 11</u> (W1) Alabama 65, (E4) Georgia 59

(E3) Vanderbilt 62, (W6) LSU 50

(E2) Kentucky 75, (W3) Ole Miss 66 (E1) Florida 85, (E5) Tennessee 74

(E3) Vanderbilt 87, (W2) Miss. St. 81

<u>Semifinals – March 12</u> (E2) Kentucky 72, (W1) Alabama 58 (E1) Florida, (E3) Vanderbilt 66

<u>Championship – March 13</u> (E2) Kentucky 70, (E1) Florida 54

NCAA Tournament Results

Second Round

East Region • Tampa, Fla. (4) Kentucky 59, (13) Princeton 57

Southwest Region • Denver, Colo. (12) Richmond 69, (5) Vanderbilt 66

Southeast Region • Tampa, Fla.
(2) Florida 79, (15) UC Santa Barbara 51

West Region • Charlotte, N.C. (8) Michigan 75, (9) Tennessee 45

East Region • Charlotte, N.C. (7) Washington 68, (10) Georgia 65

Third Round

East Region • Tampa, Fla. (4) Kentucky 71, (5) West Virginia 63

Southeast Region • Tampa, Fla. (2) Florida 73, (7) UCLA 65

Regional Semifinal

Southeast Region ● New Orleans, La. (2) Florida 83, (3) BYU 74

East Region • Newark, N.J.

(4) Kentucky 62, (1) Ohio State 60

Regional Final

Southeast Region • New Orleans, La. (8) Butler 74, (2) Florida 71 (ot)

East Region • Newark, N.J. (4) Kentucky 76, (2) N. Carolina 69

National Semifinal

Reliant Stadium • Houston, Texas (3) UConn 56, (4) Kentucky 55

National Invitation Tournament

First Round

at (1) Alabama 68, (8) Coastal Carolina 44 at (4) California 77, (5) Ole Miss 74

Second Round

at (1) Alabama 74, (4) New Mexico 67

Quarterfinals

at (1) Alabama 79, (2) Miami (Fla.) 64

Semifinals • New York, N.Y.

(1) Alabama 62, (1) Colorado 61

Finals • New York, N.Y.

(4) Wichita St. 66, (1) Alabama 57

ZORBACKS

2010-11 SEC Individual Stats - All Games

To be ranked, a player must appear in at least 75.0% of their team's games.

Player-Team	CI	G	FG	3FG	FT	Pts	Avg/G
1. John Jenkins-VU	SO	32	190	100	144	624	19.5
2. Chris Warren-UM	SR	34	193	95	168	649	19.1
3. Ravern Johnson-MS	SR	28	162	83	85	492	17.6
1. Brandon Knight-UK	FR	38	217	87	136	657	17.3
5. Scotty Hopson-UT	JR	32	188	53	114	543	17.0
6. Trey Thompkins-UG	JR	30	194	23	82	493	16.4
7. Terrence Jones-UK	FR	38	206	26	157	595	15.7
3. JaMychal Green-UA	JR	34	190	1	146	527	15.5
9. Tobias Harris-UT	FR	34	185	23	128	521	15.3
10. Tony Mitchell-UA	SO	37	228	31	77	564	15.2
l 1. Rotnei Clarke-AR	JR	31	144	91	92	471	15.2
12. Jeffery Taylor-VU	JR	34	171	39	120	501	14.7
13. Erving Walker-UF	JR	37	153	79	154	539	14.6
14. Travis Leslie-UG	JR	33	177	13	109	476	14.4
15. Zach Graham-UM	SR	34	164	47	108	483	14.2
16. Kenny Boynton-UF	SO	37	169	80	107	525	14.2
17. Earnest Ross-AU	SO	31	126	48	107	407	13.1
18. Festus Ezeli-VU	JR	34	151	0	140	442	13.0
19. Bruce Ellington-SC	FR	30	138	61	47	384	12.8
20. Doron Lamb-UK	FR	38	161	68	79	469	12.3
21. Ralston Turner-LS	FR	27	110	48	64	332	12.3
22. Kodi Augustus-MS	SR	31	117	29	114	377	12.2
23. Gerald Robinson-UG	JR	33	152	31	66	401	12.2
24. Vernon Macklin-UF	SR	37	191	0	46	428	11.6
25. Sam Muldrow-SC	SR	30	130	23	59	342	11.4
26. Chandler Parsons-UF	SR	36	155	43	54	407	11.3
27. Andre Stringer-LS	FR	32	101	57	98	357	11.2
28. Trevor Releford-UA	FR	37	152	19	85	408	11.0
29. Darius Miller-UK	JR	38	149	58	58	414	10.9
30. Marshawn Powell-AR	SO	28	117	7	62	303	10.8

## Player-Team	CI	G	OFF	DEF	TOT	Avg/G
1. Terrence Jones-UK	FR	38	92	244	336	8.8
Josh Harrellson-UK	SR	38	140	189	329	8.7
3. Chandler Parsons-UF	SR	36	74	205	279	7.8
Trey Thompkins-UG	JR	30	56	173	229	7.6
5. JaMychal Green-UA	JR	34	106	150	256	7.5
6. Brian Williams-UT	SR	32	101	137	238	7.4
7. Lance Goulbourne-VU	JR	32	61	174	235	7.3
3. Sam Muldrow-SC	SR	30	79	139	218	7.3
9. Tobias Harris-UT	FR	34	67	180	247	7.3
10. Kodi Augustus-MS	SR	31	53	171	224	7.2
11. Delvon Johnson-AR	SR	31	78	145	223	7.2
12. Travis Leslie-UG	JR	33	106	131	237	7.2
13. Tony Mitchell-UA	SO	37	97	164	261	7.1
14. Earnest Ross-AU	SO	31	57	148	205	6.6
15. Reginald Buckner-UM	SO	33	73	139	212	6.4
16. Malik Cooke-SC	JR	30	87	104	191	6.4
17. Festus Ezeli-VU	JR	34	95	118	213	6.3
18. Alex Tyus-UF	SR	36	73	149	222	6.2
19. Chris Hines-UA	SR	37	78	147	225	6.1
20. Terrance Henry-UM	JR	34	55	150	205	6.0

FIELD GOAL FCT										
## Player-Team	CI	G	FG	FGA	Pct					
1. Josh Harrellson-UK	SR	38	127	208	.611					
2. Vernon Macklin-UF	SR	37	191	322	.593					
3. Festus Ezeli-VU	JR	34	151	257	.588					
4. Delvon Johnson-AR	SR	31	111	204	.544					
5. Tony Mitchell-UA	SO	37	228	437	.522					
JaMychal Green-UA	JR	34	190	374	.508					
7. Alex Tyus-UF	SR	36	133	266	.500					
8. Doron Lamb-UK	FR	38	161	324	.497					
9. Storm Warren-LS	JR	29	103	208	.495					
10. Travis Leslie-UG	JR	33	177	360	.492					
3-POINT FG PCT										
## Player-Team	CI	G	3FG	FGA	Pct					
1. Doron Lamb-UK	FR	38	68	140	.486					
2 Darius Miller-HK	JR	38	58	131	.443					

##	riayei-i eaiii	U	u	aru	FUA	FUL
1.	Doron Lamb-UK	FR	38	68	140	.486
2.	Darius Miller-UK	JR	38	58	131	.443
3.	Rotnei Clarke-AR	JR	31	91	208	.438
4.	Dustin Ware-UG	JR	33	57	131	.435
5.	Riley Benock-MS	SR	31	50	118	.424
6.	John Jenkins-VU	S0	32	100	245	.408
7.	Ravern Johnson-MS	SR	28	83	206	.403
8.	Marcus Britt-AR	SR	30	31	78	.397
9.	Erving Walker-UF	JR	37	79	205	.385
10.	Brandon Knight-UK	FR	38	87	231	.377
_		_				

3-POINT FG MADE				
## Player-Team	CI	G	3FG	Avg/G
1. John Jenkins-VU	SO	32	100	3.13
Ravern Johnson-MS	SR	28	83	2.96
3. Rotnei Clarke-AR	JR	31	91	2.94
4. Chris Warren-UM	SR	34	95	2.79
5. Brandon Knight-UK	FR	38	87	2.29
6. Kenny Boynton-UF	SO	37	80	2.16
7. Erving Walker-UF	JR	37	79	2.14
8. Bruce Ellington-SC	FR	30	61	2.03
9. Charvez Davis-UA	SR	37	71	1.92
10. Doron Lamb-UK	FR	38	68	1.79

FREE THROW PCT					
## Player-Team	CI	G	FTM	FTA	Pct
1. Chris Warren-UM	SR	34	168	181	.928
John Jenkins-VU	SO	32	144	161	.894
3. Zach Graham-UM	SR	34	108	124	.871
4. Rotnei Clarke-AR	JR	31	92	107	.860
5. Kodi Augustus-MS	SR	31	114	138	.826
6. Brad Tinsley-VU	JR	34	84	102	.824
7. Kenny Boynton-UF	SO	37	107	130	.823
8. Travis Leslie-UG	JR	33	109	136	.801
9. Malik Cooke-SC	JR	30	71	89	.798
10. Brandon Knight-UK	FR	38	136	171	.795
_					

ASSISTS				
## Player-Team	CI	G	Assists	Avg/G
1. Brad Tinsley-VU	JR	34	155	4.56
2. Brandon Knight-UK	FR	38	159	4.18
Gerald Robinson-UG	JR	33	133	4.03
4. Josh Wallace-AU	SO	31	120	3.87
Chandler Parsons-UF	SR	36	136	3.78
6. Chris Warren-UM	SR	34	128	3.76
7. Dustin Ware-UG	JR	33	114	3.45
8. Trevor Releford-UA	FR	37	125	3.38
Erving Walker-UF	JR	37	125	3.38
10. Bruce Ellington-SC	FR	30	97	3.23
11. Julysses Nobles-AR	SO	31	92	2.97

## Player-Team	CI	G	Steals	Avg/G
1. Melvin Goins-UT	SR	33	57	1.73
Josh Wallace-AU	SO	31	53	1.71
3. Trevor Releford-UA	FR	37	60	1.62
4. Tony Mitchell-UA	SO	37	59	1.59
5. Malik Cooke-SC	JR	30	44	1.47
6. Chris Hines-UA	SR	37	54	1.46
7. JaMychal Green-UA	JR	34	49	1.44
8. Earnest Ross-AU	SO	31	44	1.42
9. Senario Hillman-UA	SR	37	50	1.35
10. Storm Warren-LS	JR	29	38	1.31

CKED SHOTS				
ayer-Team	CI	G	Blocks	Avg/0
am Muldrow-SC	SR	30	103	3.43
elvon Johnson-AR	SR	31	91	2.94
eginald Buckner-UM	SO	33	95	2.88
stus Ezeli-VU	JR	34	87	2.56
Mychal Green-UA	JR	34	70	2.06
errence Jones-UK	FR	38	72	1.89
ey Thompkins-UG	JR	30	50	1.67
lenn Bryant-AR	SO	31	51	1.65
sh Harrellson-UK	SR	38	57	1.50
nris Hines-UA	SR	37	55	1.49
	ayer-Team m Muldrow-SC elvon Johnson-AR aginald Buckner-UM stus Ezeli-VU iMychal Green-UA arrence Jones-UK ey Thompkins-UG lenn Bryant-AR ash Harrellson-UK	ayer-Team Cl am Muldrow-SC SR elivon Johnson-AR SR eginald Buckner-UM SO strus Ezeli-VU JR Mychal Green-UA JR errence Jones-UK FR ey Thompkins-UG JR sh Harrellson-UK SR	ayer-Team CI G sm Muldrow-SC SR 30 elevor Johnson-AR SR 31 eginald Buckner-UM SO 33 ststus Ezeli-VU JR 34 Mlychal Green-UA JR 34 errence Jones-UK FR 38 ey Thompkins-UG JR 30 lenn Bryant-AR SO 31 ssh Harrellson-UK SR 38	ayer-Team CI G Blocks am Muldrow-SC SR 30 103 elvon Johnson-AR SR 31 91 beginald Buckner-UM SO 33 95 ststus Ezeli-VU JR 34 87 Mychal Green-UA JR 34 70 arrence Jones-UK FR 38 72 ey Thompkins-UG JR 30 50 lenn Bryant-AR SO 31 51 sh Harrellson-UK SR 38 57


ASSIST/TURNOVER RATIO									
##	Player-Team	CI	G	Asst	Avg	Turn	Avg	Ratio	
1.	Dustin Ware-UG	JR	33	114	3.5	39	1.2	2.92	
2.	Brad Tinsley-VU	JR	34	155	4.6	63	1.9	2.46	
3.	Josh Wallace-AU	SO	31	120	3.9	66	2.1	1.82	
4.	Chris Warren-UM	SR	34	128	3.8	72	2.1	1.78	
5.	Chandler Parsons-UF	SR	36	136	3.8	81	2.3	1.68	
6.	Erving Walker-UF	JR	37	125	3.4	87	2.4	1.44	
7.	Gerald Robinson-UG	JR	33	133	4.0	100	3.0	1.33	
8.	Brandon Knight-UK	FR	38	159	4.2	120	3.2	1.33	
9.	Trevor Releford-UA	FR	37	125	3.4	96	2.6	1.30	
10.	Bruce Ellington-SC	FR	30	97	3.2	87	2.9	1.11	

OFFENSIVE REBOUNDS									
## Player-Team	CI	G	No.	Avg/G					
1. Josh Harrellson-UK	SR	38	140	3.68					
2. Travis Leslie-UG	JR	33	106	3.21					
3. Brian Williams-UT	SR	32	101	3.16					
4. JaMychal Green-UA	JR	34	106	3.12					
5. Malik Cooke-SC	JR	30	87	2.90					
6. Festus Ezeli-VU	JR	34	95	2.79					
7. Lakeem Jackson-SC	SO	26	71	2.73					
8. Sam Muldrow-SC	SR	30	79	2.63					
9. Tony Mitchell-UA	SO	37	97	2.62					
10. Delvon Johnson-AR	SR	31	78	2.52					

DEFENSIVE REBOUNDS							
## Player-Team	CI	G	No.	Avg/G			
Terrence Jones-UK	FR	38	244	6.42			
2. Trey Thompkins-UG	JR	30	173	5.77			
3. Chandler Parsons-UF	SR	36	205	5.69			
4. Kodi Augustus-MS	SR	31	171	5.52			
5. Lance Goulbourne-VU	JR	32	174	5.44			
6. Tobias Harris-UT	FR	34	180	5.29			
7. Josh Harrellson-UK	SR	38	189	4.97			
8. Earnest Ross-AU	SO	31	148	4.77			
9. Delvon Johnson-AR	SR	31	145	4.68			
10. Sam Muldrow-SC	SR	30	139	4.63			



Julysses Nobles ranked 11th in the SEC in assists in 2010-11 with 2.97 per game.



Marcus Britt scored the game-winning basket against No. 22 Kentucky and ranked eighth in the SEC in three-point percentage.

2010-11 SEC Individual Stats - SEC Games

Avg/G 20.8 19.3 17.2 17.1 16.8 16.4 16.0 15.3 15.2 14.9 14.9 14.7 14.7 14.7 14.3 13.5 13.1

13.0 12.9 12.6 12.4 12.4

11.9 11.9

Avg/G 9.2 8.7 8.3 8.0 7.9 7.9 7.8 7.3 7.1 6.8 6.6 6.6 6.5 6.4 6.3

6.1 6.0 5.9

To be ranked, a player must appear in at least 75.0% of their team's games.

	ORING Player-Team	CI	G	FG	3FG	FT	Pts
	ohn Jenkins-VU	SO	16	102	49	79	332
	Chris Warren-UM	SR	16	92	48	77	309
3. S	Scotty Hopson-UT	JR	14	96	27	51	270
	Brandon Knight-UK	FR	16	90	36	59	275
	errence Jones-UK	FR	16	91	10	81	273
	aMychal Green-UA	JR	16	94	1	80	269
	ony Mitchell-UA Rotnei Clarke-AR	SO JR	16 16	107 76	13 45	35 59	262 256
	Dee Bost-MS	JR	16	78	36	52	244
	Ravern Johnson-MS	SR	14	70	39	34	213
11. E	rving Walker-UF	JR	16	69	28	73	239
12. T	rey Thompkins-UG	JR	16	89	11	49	238
	ravis Leslie-UG	JR	16	88	9	53	238
	Cenny Boynton-UF	SO	16	73	39	53	238
	obias Harris-UT Zach Graham-UM	FR SR	16 16	86 81	12 27	51 46	235
	arnest Ross-AU	SO	16	71	32	55	235 229
	effery Taylor-VU	JR	16	80	18	49	227
	Renardo Sidney-MS	SO	16	82	5	47	216
20. F	estus Ezeli-VÚ	JR	16	66	0	77	209
	Sam Muldrow-SC	SR	16	79	15	35	208
	Marshawn Powell-AR	SO	16	77	5	49	208
	Chandler Parsons-UF	SR	15	71	25	26	193
	Darius Miller-UK Vernon Macklin-UF	JR SR	16 16	73 88	27	28 23	201 199
	Gerald Robinson-UG	JR	16	72	0 16	38	198
	Bruce Ellington-SC	FR	16	69	31	23	192
	Ooron Lamb-UK	FR	16	65	25	36	191
	Cenny Gabriel-AU	JR	16	72	17	30	191
30. T	revor Releford-UA	FR	16	66	8	44	184
K	Codi Augustus-MS	SR	16	57	12	58	184
REE	BOUNDING						
	Player-Team	CI	G	OFF	DEF	TOT	A۱
	errence Jones-UK	FR	16	46	101	147	9
	Chandler Parsons-UF losh Harrellson-UK	SR SR	15 16	35 55	96 77	131 132	8
	Renardo Sidney-MS	SO	16	28	100	128	8
	obias Harris-UT	FR	16	34	93	127	7
	Sam Muldrow-SC	SR	16	47	79	126	7
T	rey Thompkins-UG	JR	16	24	102	126	7
	laMychal Green-UA	JR	16	50	74	124	7
	ance Goulbourne-VU	JR	16	28	88	116	7
	Brian Williams-UT	SR	14	46	54	100	7
	Codi Augustus-MS	SR SO	16 16	23 44	85 62	108 106	6
	Tony Mitchell-UA Travis Leslie-UG	JR	16	46	59	105	6
	Reginald Buckner-UM	SO	16	41	63	104	E
	arnest Ross-AU	SO	16	29	73	102	ë
16. N	Malik Cooke-SC	JR	16	44	56	100	е
	Alex Tyus-UF	SR	16	37	60	97	Е
	estus Ezeli-VU	JR	16	41	55	96	6
	Cenny Gabriel-AU	JR	16	38	56	94	5
20. L	Oelvon Johnson-AR	SR	16	30	62	92	5
	L D GOAL PCT Player-Team	CI	G	FG	FGA	Pct	
1. V	ernon Macklin-UF	SR	16	88	152	.579	
	Brian Williams-UT	SR	14	47	87	.540	
	Delvon Johnson-AR	SR	16	54	102	.529	
	estus Ezeli-VU ony Mitchell-UA	JR SO	16 16	66	125	.528	
	UIIY WIILCHEII-UA	งบ			206	E10	
	ravis Leslie-HG			107 88	206 171	.519	
	ravis Leslie-UG John Jenkins-VU	JR	16	88	171	.519 .515	
7. J	ravis Leslie-UG John Jenkins-VU Renardo Sidney-MS					.519	
7. J 8. F	lohn Jenkins-VU Renardo Sidney-MS Storm Warren-LS	JR SO SO JR	16 16 16 14	88 102 82 50	171 201 164 100	.519 .515 .507	
7. J 8. F	ohn Jenkins-VU Renardo Sidney-MS	JR SO SO	16 16 16	88 102 82	171 201 164	.519 .515 .507 .500	
7. J 8. F S 10. K	ohn Jenkins-VU Renardo Sidney-MS Storm Warren-LS Codi Augustus-MS	JR SO SO JR SR	16 16 16 14 16	88 102 82 50 57	171 201 164 100 115	.519 .515 .507 .500 .500 .496	
7. J 8. F 3. S 10. K 3-P	lohn Jenkins-VU Renardo Sidney-MS Storm Warren-LS Codi Augustus-MS OINT FG PCT Player-Team	JR SO SO JR SR	16 16 16 14 16	88 102 82 50 57	171 201 164 100 115	.519 .515 .507 .500 .500 .496	
7. J 8. F 3. S 10. K 3-P ## P	lohn Jenkins-VU Renardo Sidney-MS Storm Warren-LS Codi Augustus-MS OINT FG PCT Player-Team Oustin Ware-UG	JR SO SO JR SR	16 16 16 14 16 6	88 102 82 50 57 3FG 34	171 201 164 100 115 FGA 69	.519 .515 .507 .500 .500 .496	
7. J 8. R 9. S 10. K 3-P ## P 1. E 2. F	lohn Jenkins-VU tenardo Sidney-MS storm Warren-LS codi Augustus-MS OINT FG PCT 'layer-Team Justin Ware-UG totnei Clarke-AR	JR SO SO JR SR CI JR JR	16 16 16 14 16 6 G	88 102 82 50 57 3FG 34 45	171 201 164 100 115 FGA 69 95	.519 .515 .507 .500 .500 .496 Pct .493	
7. J 8. F 8. S 10. K 3-P ## P 1. C 2. F 3. C	lohn Jenkins-VU tenardo Sidney-MS storm Warren-LS (codi Augustus-MS OINT FG PCT 'layer-Team Joustin Ware-UG totnei Clarke-AR Jarius Miller-UK	JR SO SO JR SR CI JR JR	16 16 16 14 16 6 6 16 16	88 102 82 50 57 3FG 34 45 27	171 201 164 100 115 FGA 69 95 61	.519 .515 .507 .500 .500 .496 Pct .493 .474 .443	
7. J 8. R S 10. K 3-P ## P 1. C 2. F 3. C 4. C	lohn Jenkins-VU tenardo Sidney-MS storm Warren-LS codi Augustus-MS OINT FG PCT 'layer-Team Justin Ware-UG totnei Clarke-AR	JR SO SO JR SR CI JR JR	16 16 16 14 16 6 G	88 102 82 50 57 3FG 34 45	171 201 164 100 115 FGA 69 95	.519 .515 .507 .500 .500 .496 Pct .493	
7. J 8. R 9. S 10. K 3-P 1. C 2. F 3. C 4. C 5. J	lohn Jenkins-VU tenardo Sidney-MS Storm Warren-LS Codi Augustus-MS OINT FG PCT Player-Team Usetin Ware-UG Rotnei Clarke-AR Darius Miller-UK Chandler Parsons-UF ohn Jenkins-VU	JR SO SO JR SR CI JR JR JR SR	16 16 16 14 16 16 16 16 15	88 102 82 50 57 3FG 34 45 27 25	171 201 164 100 115 FGA 69 95 61 57	.519 .515 .507 .500 .500 .496 Pct .493 .474 .443 .439	
7. J 8. F 8. S 10. K 3-P 1. C 2. F 3. C 4. C 5. J	lohn Jenkins-VU tenardo Sidney-MS torn Warren-LS (odi Augustus-MS OINT FG PCT layer-Team Justin Ware-UG Jotnei Clarke-AR Darius Miller-UK chandler Parsons-UF ohn Jenkins-VU OINT FG MADE	JR SO SO JR SR CI JR JR JR SR	16 16 16 14 16 16 16 16 15	88 102 82 50 57 3FG 34 45 27 25	171 201 164 100 115 FGA 69 95 61 57 115	.519 .515 .507 .500 .500 .496 Pct .493 .474 .443 .439	
7. J 8. F 8. S 10. K 3-P 1. C 2. F 3. C 4. C 5. J	lohn Jenkins-VU tenardo Sidney-MS Storm Warren-LS Codi Augustus-MS OINT FG PCT Player-Team Usetin Ware-UG Rotnei Clarke-AR Darius Miller-UK Chandler Parsons-UF ohn Jenkins-VU	JR S0 S0 JR SR CI JR JR JR SR S0	16 16 16 14 16 16 G 16 16 15	88 102 82 50 57 3FG 34 45 27 25 49	171 201 164 100 115 FGA 69 95 61 57	.519 .515 .507 .500 .500 .496 Pct .493 .474 .443 .439	
7. J 8. F 8. S 10. K 3-P 1. C 2. F 3. C 4. C 5. J 3-P ## P 1. J 2. C	lohn Jenkins-VU tenardo Sidney-MS torn Warren-LS (odi Augustus-MS OINT FG PCT layer-Team Justin Ware-UG Jotnei Clarke-AR Jarius Miller-UK chandler Parsons-UF ohn Jenkins-VU OINT FG MADE layer-Team John Jenkins-VU hris Warren-UM	JR	16 16 16 14 16 16 16 16 15 16 16 16	88 102 82 50 57 3FG 34 45 27 25 49 3FG 49	171 201 164 100 115 FGA 69 95 61 57 115 Avg/G 3.06 3.00	.519 .515 .507 .500 .500 .496 Pct .493 .474 .443 .439	
7. J 8. F 9. S 10. K 3-P 1. C 2. F 3. C 4. C 5. J 3-P ## P 1. J 2. G 3. F 3. F 3. F 3. F 3. F	lohn Jenkins-VU tenardo Sidney-MS torn Warren-LS codi Augustus-MS OINT FG PCT layer-Team Dustin Ware-UG Dustin Ware-UG Dustin Ware-UG Notnei Clarke-AR Arius Miller-UK Chandler Parsons-UF OINT FG MADE Player-Team ohn Jenkins-VU OINT FG MADE Clayer-Team Ohn Jenkins-VU Notnei Clarke-AR	JR	16 16 16 14 16 16 16 15 16 16 16 16 16	88 102 82 50 57 3FG 34 45 27 25 49 3FG 49 48 48	171 201 164 100 115 FGA 69 95 61 57 115 Avg/G 3.06 3.00 2.81	.519 .515 .507 .500 .500 .496 Pct .493 .474 .443 .439	
7. J 8. F 8. S 10. K 3-P ## P 1. C 2. F 3. C 4. C 5. J 3-P ## P 1. J 2. C 3. F 4. C	lohn Jenkins-VU tenardo Sidney-MS torm Warren-LS codi Augustus-MS OINT FG PCT 'layer-Team Justin Ware-UG torne Clarke-AR darius Miller-UK chandler Parsons-UF lohn Jenkins-VU OINT FG MADE 'layer-Team John Jenkins-VU thris Warren-UM totnei Clarke-AR davern Johnson-MS	JR	16 16 16 14 16 16 16 16 15 16 16 16 16 16 16	88 102 82 50 57 3FG 34 45 27 25 49 3FG 49 48 48 45 39	171 201 164 100 115 FGA 69 95 61 57 115 Avg/G 3.06 3.00 2.81 2.79	.519 .515 .507 .500 .500 .496 Pct .493 .474 .443 .439	
7. J 8. R 8. S 10. K 3-P ## P 1. D 2. R 3. D 4. O 5. J 3-P ## P 1. J 2. C 3. R 4. R 5. K	lohn Jenkins-VU tenardo Sidney-MS torn Warren-LS dodi Augustus-MS OINT FG PCT 'layer-Team Dustin Ware-UG Sotnei Clarke-AR Darius Miller-UK Chandler Parsons-UF olohn Jenkins-VU OINT FG MADE 'layer-Team othon-Lenkins-VU Chris Warren-UM totnei Clarke-AR avern Johnson-MS tenny Boynton-UF	JR	16 16 16 14 16 16 16 16 16 16 16 16 16 16 16	88 102 82 50 57 3FG 34 45 27 25 49 3FG 49 48 48 45 39 39	171 201 164 100 115 FGA 69 95 61 57 115 Avg/G 3.06 3.00 2.81 2.79 2.44	.519 .515 .507 .500 .500 .496 Pct .493 .474 .443 .439	
7. J 8. R 8. S 10. K 3-P 1. C 2. R 3. C 4. C 5. J 2. C 3. R 4. R 5. B	lohn Jenkins-VU tenardo Sidney-MS torn Warren-LS codi Augustus-MS OINT FG PCT layer-Team Dustin Ware-UG Dustin Ware-UG Dustin Ware-UG Dustin Ware-UG Clarke-AR Parius Miller-UK Chandler Parsons-UF OINT FG MADE Player-Team Ohn Jenkins-VU OINT FG MADE Clayer-Team Ohn Jenkins-VU Tenis Warren-UM Totnei Clarke-AR Tavern Johnson-MS Geony Boynton-UF Lee Bost-MS	JR S0 S0 JR SR S0 CI S0 SR JR SR S0 JR	16 16 16 14 16 16 16 15 16 16 16 16 16 16 16 16 16	88 102 82 50 57 34 45 27 25 49 48 49 48 49 48 49 39 39 36	171 201 164 100 115 FGA 69 95 61 57 115 Avg/G 3.06 3.00 2.81 2.79 2.44 2.25	.519 .515 .507 .500 .500 .496 Pct .493 .474 .443 .439	
7. J 8. F 8. S 10. K 3-P 1. C 2. F 3. C 5. J 7. J 2. G 3. F 4. F 5. K 6. C	lohn Jenkins-VU tenardo Sidney-MS torm Warren-LS codi Augustus-MS OINT FG PCT layer-Team Dustin Ware-UG totnei Clarke-AR alarius Miller-UK chandler Parsons-UF ohn Jenkins-VU OINT FG MADE layer-Team ohn Jenkins-VU chris Warren-UM chronic Clarke-AR lavern Johnson-MS tenny Boynton-UF lee Bost-MS brandon Knight-UK	JR	16 16 16 14 16 16 16 16 16 16 16 16 16 16 16 16 16	88 102 82 50 57 3FG 34 45 27 25 49 3FG 49 48 48 45 39 39	171 201 164 100 115 FGA 69 95 61 57 115 Avg/G 3.06 3.00 2.81 2.79 2.44 2.25 2.25	.519 .515 .507 .500 .500 .496 Pct .493 .474 .443 .439	
7. J R R S S S S 10. K S S S S S S S S S S S S S S S S S S	lohn Jenkins-VU tenardo Sidney-MS torn Warren-LS codi Augustus-MS OINT FG PCT layer-Team Dustin Ware-UG Dustin Ware-UG Dustin Ware-UG Dustin Ware-UG Clarke-AR Parius Miller-UK Chandler Parsons-UF OINT FG MADE Player-Team Ohn Jenkins-VU OINT FG MADE Clayer-Team Ohn Jenkins-VU Tenis Warren-UM Totnei Clarke-AR Tavern Johnson-MS Geony Boynton-UF Lee Bost-MS	JR S0 S0 JR SR S0 CI S0 SR JR SR S0 JR	16 16 16 14 16 16 16 15 16 16 16 16 16 16 16 16 16	88 102 82 50 57 34 45 27 25 49 36 39 39 36 36	171 201 164 100 115 FGA 69 95 61 57 115 Avg/G 3.06 3.00 2.81 2.79 2.44 2.25	.519 .515 .507 .500 .500 .496 Pct .493 .474 .443 .439	
7. J R R S S S S S S S S S S S S S S S S S	lohn Jenkins-VU tenardo Sidney-MS torm Warren-LS dodi Augustus-MS OINT FG PCT 'layer-Team Dustin Ware-UG Bortier Clarke-AR Darius Miller-UK chandler Parsons-UF lohn Jenkins-VU OINT FG MADE 'layer-Team Ohn Jenkins-VU Chris Warren-UM totnei Clarke-AR Genry Boynton-UF tee Bost-MS grandon Knight-UK dustin Ware-UG	JR SO SO SO JR JR JR JR SR SO CI CI SO SO SR SR SO JR	16 16 16 14 16 16 16 16 16 16 16 16 16 16 16 16 16	88 102 82 50 57 3FG 34 45 27 25 49 48 48 45 39 39 36 36 34	171 201 104 100 115 FGA 69 95 61 57 115 Avg/G 2.81 2.79 2.44 2.25 2.25 2.13	.519 .515 .507 .500 .500 .496 Pct .493 .474 .443 .439	

5	TATS -	SE	C	GAI	MES	3
	REE THROW PCT					
##	Player-Team	CI	G	FTM	FTA	Pct
1.	Chris Warren-UM	SR	16	77	83	.928
2.	John Jenkins-VU	SO	16	79	87	.908
3.	Brad Tinsley-VU	JR	16	43	48	.896
4.	Malik Cooke-SC	JR	16	51	58	.879
5.	Zach Graham-UM	SR	16	46	53	.868
6.	Rotnei Clarke-AR	JR	16	59	68	.868
7.	Kenny Boynton-UF	SO	16	53	62	.855
8.	Gerald Robinson-UG	JR	16	38	45	.844
9.	Kodi Augustus-MS	SR	16	58	70	.829
10.	Doron Lamb-UK	FR	16	36	44	.818
AS	SSISTS					
##	Player-Team	CI	G	Assists	Avg/G	
1.	Dee Bost-MS	JR	16	95	5.94	
2.	Brad Tinsley-VU	JR	16	66	4.13	
3.	Brandon Knight-UK	FR	16	65	4.06	
4.		JR	16	61	3.81	
5.	Erving Walker-UF	JR	16	60	3.75	
6.	Chandler Parsons-UF	SR	15	55	3.67	
7.	Josh Wallace-AU	SO	16	57	3.56	
8.	Travis Leslie-UG	JR	16	56	3.50	
9.	Chris Warren-UM	SR	16	54	3.38	
	Gerald Robinson-UG	JR	16	53	3.31	
	Trevor Releford-UA	FR	16	49	3.06	
12.	. Julysses Nobles-AR	S0	16	47	2.94	
	TEALS					
	Player-Team	CI	G	Steals	Avg/G	
1.	Tony Mitchell-UA	SO	16	30	1.88	
2.	Trevor Releford-UA	FR	16	28	1.75	
3.	Melvin Goins-UT	SR	16	27	1.69	
	Josh Wallace-AU	SO	16	27	1.69	
	Dee Bost-MS	JR	16	27	1.69	
6.	Malik Cooke-SC	JR	16	26	1.63	
7.	Earnest Ross-AU	SO SD	16	25	1.56	
8.	Chris Hines-UA	SR	16	22	1.38	
9.	Riley Benock-MS	SR	16	21	1.31	
	Ramon Galloway-SC	SO	16	21	1.31	
	Jeffery Taylor-VU	JR	16	21	1.31	
	OCKED SHOTS					
	Player-Team	CI	G	Blocks	Avg/G	
1.	Sam Muldrow-SC	SR	16	62	3.88	
2	Reginald Ruckner-LIM	cu.	16	50	3 13	

Player-Team CI G Blocks Avg/G 1. Sam Muldrow-SC SR 16 62 3.83 2. Reginald Buckner-UM SO 16 50 3.13 3. Festus Ezeli-VU JR 16 48 3.00 4. JaMychal Green-UA JR 16 39 2.44 5. Delvon Johnson-AR SR 16 35 2.19 6. Terrence Jones-UK FR 16 31 1.94 7. Trey Thompkins-UG JR 16 28 1.75 8. Josh Harrellson-UK SR 16 27 1.69 9. Terrance Henry-UM JR 16 24 1.50 10. Glenn Bryant-AR SO 16 21 1.31

ASSIST/TURNOVER RATIO								
## Player-Team	CI	G	Asst	Avg	Turn	Avg	Ratio	
1. Dustin Ware-UG	JR	16	61	3.8	18	1.1	3.39	
Brad Tinsley-VU	JR	16	66	4.1	28	1.8	2.36	
3. Chandler Parsons-UF	SR	15	55	3.7	28	1.9	1.96	
4. Erving Walker-UF	JR	16	60	3.8	31	1.9	1.94	
Chris Warren-UM	SR	16	54	3.4	30	1.9	1.80	
Dee Bost-MS	JR	16	95	5.9	57	3.6	1.67	
Josh Wallace-AU	S0	16	57	3.6	39	2.4	1.46	
8. Brandon Knight-UK	FR	16	65	4.1	46	2.9	1.41	
9. Travis Leslie-UG	JR	16	56	3.5	40	2.5	1.40	
10. Gerald Robinson-UG	JR	16	53	3.3	47	2.9	1.13	

##	Player-Team	CI	G	No.	Avg/G
1.	Josh Harrellson-UK	SR	16	55	3.44
2.	Brian Williams-UT	SR	14	46	3.29
3.	JaMychal Green-UA	JR	16	50	3.13
4.	Sam Muldrow-SC	SR	16	47	2.94
5.	Terrence Jones-UK	FR	16	46	2.88
	Travis Leslie-UG	JR	16	46	2.88
7.	Malik Cooke-SC	JR	16	44	2.75
	Tony Mitchell-UA	SO	16	44	2.75
9.	Reginald Buckner-UM	SO	16	41	2.56
	Festus Ezeli-VU	JR	16	41	2.56

INDS			
CI	G	No.	Avg/G
SR	15	96	6.40
JR	16	102	6.38
FR	16	101	6.31
SO	16	100	6.25
FR	16	93	5.81
JR	16	88	5.50
SR	16	85	5.31
SR	16	79	4.94
SR	16	77	4.81
JR	16	74	4.63
	CI SR JR FR SO FR JR SR SR SR	CI G SR 15 JR 16 FR 16 SO 16 FR 16 JR 16 SR 16 SR 16 SR 16 SR 16	CI G No. SR 15 96 JR 16 102 FR 16 101 SO 16 100 FR 16 93 JR 16 88 SR 16 85 SR 16 79 SR 16 77



Delvon Johnson was a league leader in both blocks and rebounding as a senior.



An injury early set Marshawn Powell back, but he returned to finish tied for 21st in the league in scoring.

RAZORBACKS

2010-11 SEC TEAM STATS - ALL GAMES

1285 1238 1144

Avg/G 14.70 13.65

12.62 12.38 12.35 12.33

12.33 12.29 11.71 11.50 10.88 **10.71** 9.87

Avg/G 26.23 26.03 25.66 25.33 24.78 23.97 23.85 23.81 23.58 23.43 23.19 22.06

31.9 32.9 33.9 33.5 33.6 34.5 38.0 36.8 35.3 36.8 37.2

Avg 15.7 14.8 12.1 15.4 14.0 12.5 13.0 11.9 13.3 12.0 10.9

Avg 10.7 12.2 13.5 13.0 13.4 12.8 13.3 13.3 13.9 13.4 14.2 14.4

Margin +5.5 +4.8 +3.7 +3.6 +2.7 +2.5 +2.4 +0.2 -0.7 -0.9 -2.1 -2.9

Margin +1.76 +1.43 +1.37 +1.19 +1.13 +0.65 +0.24 +0.18 -1.03 -1.09 -1.45 -2.39

Ratio 1.19 1.15 1.11

1.03 0.98 0.95 0.95 **0.91** 0.88 0.81 0.79 0.79

ciii		to II			National Property			GU	IO -	11 91	il J	EAM STATS	- ALL
	CORING OFFE		W-L	D4-	A10		POINT FG PO	CT DEF		FOA	D-4	REBOUNDING MA	
1.	Vanderbilt	G 34	23-11	Pts 2581	Avg/G 75.9	1.	Team Florida	37	FG 214	FGA 689	.311	## Team G 1. Florida 37	1384 37.4
2. 3.	Kentucky Ole Miss	38 34	29-9 20-14	2845 2513	74.9 73.9	2. 3 .	Vanderbilt Arkansas	34 31	203 160	649 508	.313 . 315	 Georgia 33 Tennessee 34 	1243 37.7 1279 37.6
4.	Florida	37 31	29-8 18-13	2667 2191	72.1 70.7	4. 5	Alabama	37 33	200 190	629 596	.318 .319	4. Kentucky 38 5. Alabama 37	1420 37.4 1339 36.2
5 . 6.	Arkansas Tennessee	34	19-15	2376	69.9	5. 6.	Georgia Kentucky	38	210	649	.324	6. Ole Miss 34	1229 36.1
7. 8.	Mississippi State Georgia	31 33	17-14 21-12	2165 2267	69.8 68.7	7. 8.	LSU Tennessee	32 34	174 230	531 692	.328 .332	7. Vanderbilt 34 8. South Carolina 30	1255 36.9 1144 38.1
9.	South Carolina	30	14-16	2027	67.6	9.	Auburn	31	220	654	.336	Mississippi State 31	1119 36.1
10. 11.		37 31	25-12 11-20	2473 1933	66.8 62.4	10. 11.	Mississippi State Ole Miss	31 34	232 212	689 607	.337 .349	10. Auburn 31 11. LSU 32	1067 34.4 1110 34.7
	LSU	32	11-21	1991	62.2		South Carolina	30	179	511	.350	12. Arkansas 31	1063 34.3
S	CORING DEFE	NSE				3-F	POINT FG M	ADE				TURNOVER MARG	GIN
## 1.	Team Alabama	G 37	Pts 2198	Avg/G 59.4		##_ 1.	Team Mississippi State	G 31	3FG 246	Avg/G 7.94		## Team G 1. Alabama 37	TEAM Avg 516 13.9
2.	Florida	37	2345	63.4		2.	Vanderbilt	34	263	7.74		2. South Carolina 30	402 13.4
3. 4.	Kentucky Georgia	38 33	2412 2125	63.5 64.4		3. 4.	Ole Miss Kentucky	34 38	260 281	7.65 7.39		3. Kentucky 38 4. Auburn 31	406 10.7 440 14.2
5.	Auburn	31	2051	66.2		5.	South Carolina	30	207	6.90		5. Arkansas 31	411 13.3
6. 7.	LSU Arkansas	32 31	2130 2069	66.6 66.7		6. 7.	Arkansas Florida	31 37	204 233	6.58 6.30		6. Tennessee 34 7. Florida 37	454 13.4 452 12.2
8. 9.	Tennessee Vanderbilt	34 34	2296 2301	67.5 67.7		8.	LSU Tennessee	32 34	175 175	5.47 5.15		8. Ole Miss 34 9. Vanderbilt 34	435 12.8 441 13.0
10.		30	2070	69.0		9. 10.	Auburn	31	148	4.77		10. LSU 32	461 14.4
11. 12.		34 31	2350 2177	69.1 70.2		11. 12.	Georgia Alabama	33 37	156 152	4.73 4.11		11. Georgia 33 12. Mississippi State 31	444 13.5 413 13.3
##	EBOUNDING C Team	G G	SE Reb	Avg/G		FK ##	EE THROW Team	PCI	FTM	FTA	Pct	ASSIST/TURNOVI ## Team G	ERRATIO Asst Avg
1. 2.	South Carolina Georgia	30 33	1144 1243	38.1 37.7		1. 2.	Ole Miss Vanderbilt	34 34	517 622	684 837	.756 .743	 Kentucky 38 Florida 37 	482 12.7 521 14.1
3.	Tennessee	34	1279	37.6		3.	Mississippi State	31	441	610	.723	3. Georgia 33	495 15.0
4. 5.	Florida Kentucky	37 38	1384 1420	37.4 37.4		4. 5.	Kentucky Alabama	38 37	560 461	789 652	.710 .707	4. Vanderbilt 34 5. Tennessee 34	454 13.4 443 13.0
6.	Vanderbilt	34	1255	36.9		6.	Georgia	33	465	667	.697	6. Ole Miss 34	415 12.2
7. 8.	Alabama Ole Miss	37 34	1339 1229	36.2 36.1		7. 8.	Arkansas Tennessee	31 34	475 527	683 770	. 695 .684	7. Mississippi State 31 8. Arkansas 31	393 12.7 373 12.0
9. 10.	Mississippi State LSU	31 32	1119 1110	36.1 34.7		9. 10.	Florida LSU	37 32	498 432	744 650	.669 .665	9. Alabama 37 10. South Carolina 30	454 12.3 327 10.9
11.	. Auburn	31	1067	34.4		11.	South Carolina	30	338	510	.663	11. Auburn 31	349 11.3
12	. Arkansas	31	1063	34.3		12.	Auburn	31	435	663	.656	12. LSU 32	364 11.4
RI ##	EBOUNDING D		SE Reb	AuglC		BL ##	OCKED SHO	OTS G	Blocks	Aug/C		OFFENSIVE REBO ## Team	
1.	Florida	G 37	1180	Avg/G 31.9		1.	Kentucky	38	239	Avg/G 6.29		1. South Carolina 3	0 441
2. 3.	Georgia Alabama	33 37	1086 1238	32.9 33.5		2. 3.	South Carolina Arkansas	30 31	186 182	6.20 5.87			4 464 7 467
4.	Ole Miss	34	1144	33.6		4.	Ole Miss	34	180	5.29		4. Alabama 3	7 458
5. 6.	Kentucky Tennessee	38 34	1285 1152	33.8 33.9		5. 6.	Alabama Georgia	37 33	190 162	5.14 4.91			1 383 3 407
7. 8.	Vanderbilt Auburn	34 31	1172 1095	34.5 35.3		7. 8.	Vanderbilt Mississippi State	34 31	162 129	4.76 4.16			4 418 8 445
9.	Mississippi State	31	1141	36.8		9.	Tennessee	34	126	3.71		9. LSU ' 3	2 368
10. 11 .		32 31	1178 1153	36.8 37.2		10. 11.	Florida LSU	37 32	131 106	3.54 3.31			4 370 1 332
12.	. South Carolina	30	1139	38.0		12.	Auburn	31	100	3.23		12. Mississippi State 3	1 306
	ELD GOAL PE						SISTS					DEFENSIVE REBO	
## 1.	Team Florida	G 37	FG 968	FGA 2083	Pct .465	##_ 1.	Team Georgia	G 33	Assists 495	Avg/G 15.00		1111 100111	G No. 1 813
2. 3.	Kentucky Vanderbilt	38 34	1002 848	2183 1853	.459 .458	2. 3.	Florida Vanderbilt	37 34	521 454	14.08 13.35			4 885 8 975
4.	Georgia	33	823	1822	.452	4.	Tennessee	34	443	13.03		4. Georgia 3	3 836
5. 6.	Alabama Ole Miss	37 34	930 868	2066 1964	.450 .442	5. 6.	Kentucky Mississippi State	38 31	482 393	12.68 12.68			7 917 4 815
7.	Arkansas	31	756	1734	.436	7.	Alabama	37	454	12.27		7. Ole Miss 3	4 811
8. 9.	Mississippi State Tennessee	31 34	739 837	1701 1941	.434 .431	8. 9 .	Ole Miss Arkansas	34 31	415 373	12.21 12.03			7 881 1 731
10. 11.		32 31	692 675	1731 1695	.400 .398		LSU Auburn	32 31	364 349	11.38 11.26			0 703 2 742
12		30	741	1878	.395		South Carolina	30	327	10.90			1 684
FI	ELD GOAL PC	T DEF	ENSE									10.12	11-2
## 1.	Team Alabama	G 37	FG 758	FGA 1965	Pct .386		EALS Team	G	Steals	Avg/G		TA A	1 701 972
2.	Kentucky	38	863	2188	.394	1.	Alabama	37	351	9.49			. 4
3. 4.	Georgia Vanderbilt	33 34	741 848	1866 2063	.397 .411	2. 3.	Auburn Tennessee	31 34	242 250	7.81 7.35			The T
5. 6.	Arkansas LSU	31 32	747 730	1813 1759	. 412 .415	4 . 5.	Arkansas South Carolina	31 30	225 208	7.26 6.93		and the	
7.	Mississippi State	31	799	1917	.417	6.	Georgia	33	211	6.39		10 - 410	-
8. 9.	Tennessee Florida	34 37	785 872	1878 2075	.418 .420	7. 8.	LSU Florida	32 37	204 221	6.38 5.97		AL MARKET	The same
10.	. South Carolina	30	716	1690	.424	9.	Kentucky	38	211	5.55		* (
11. 12.		34 31	803 674	1889 1583	.425 .426	10. 11.		34 31	180 163	5.29 5.26		A. C.	
3.	POINT FG PC	т				12.	Vanderbilt	34	175	5.15			A A
##	Team	G	FG	FGA	Pct		ORING MAF		055	DEF			
1. 2.	Kentucky Vanderbilt	38 34	281 263	707 708	.397 .371	##_ 1.	Team Kentucky	G 38	0FF 74.9	DEF 63.5	Margin + 11.4	48	No.
3.	Arkansas	31	204 246	563 680	.362	2. 3.	Florida Vanderbilt	37 34	72.1 75.9	63.4 67.7	+8.7		
4. 5.	Mississippi State Florida	31 37	233	661	.362 .352	4.	Alabama	37	66.8	59.4	+8.2 +7.4	ALD V	
6. 7.	Ole Miss Georgia	34 33	260 156	740 456	.351 .342	5. 6.	Ole Miss Georgia	34 33	73.9 68.7	69.1 64.4	+4.8 +4.3	> /L -	>
8.	Auburn	31	148	465	.318	7.	Arkansas	31	70.7	66.7	+3.9	1 1	
9. 10.		30 32	207 175	662 561	.313 .312	8. 9.	Tennessee Mississippi State	34 31	69.9 69.8	67.5 70.2	+ 2.4 -0.4	D' L C "	,
11. 12.		34 37	175 152	583 510	.300 .298	10. 11.	South Carolina	30 31	67.6 62.4	69.0 66.2	·1.4 ·3.8	Rickey Scott was	
12.	. Aluquitta	J,	102	310	.200		LSU	32	62.2	66.6	-3.6 -4.3	injuries sidelined season.	mm jor a goo
												senson.	



Rickey Scott was a regular on the court until injuries sidelined him for a good portion of the season.

2010 - 11 SEC TEAM STATS - SEC GAMES

	пот		Τ,	OHO	T LVIAI	OIVIO OFF OVIVIED
	ORING OFFEN		W-L	Dec	AuglC	3-POINT FG PCT DEFENSE
#	Team Vanderbilt		w·L 9∙7	Pts 1180	Avg/G 73.8	## Team G FG FGA 1. Vanderbilt 16 93 305
		16 1	0-6	1175	73.4	2. Tennessee 16 87 279
			3-3	1161	72.6	3. Georgia 16 93 296
			7-9	1136	71.0	4. Auburn 16 104 330 5. Alabama 16 82 253
			9-7 9-7	1118 1117	69.9 69.8	5. Alabama 16 82 253 6. Arkansas 16 84 252
			7-9	1067	66.7	7. Mississippi State 16 113 335
		16	8-8	1061	66.3	8. Florida 16 94 274
			2-4	1060	66.2	9. Kentucky 16 94 271
١.			i-11	1025	64.1	10. LSU 16 100 268
			l-12 3-13	968 920	60.5 57.5	11. South Carolina 16 93 245 12. Ole Miss 16 102 265
c	ORING DEFENS	SE.				3-POINT FG MADE
_	Team	G	Pts	Avg/G		## Team G 3FG Avg/G
			974 025	60.9		1. Mississippi State 16 130 8.13 2. Ole Miss 16 125 7.81
			025 038	64.1 64.9		2. Ole Miss 16 125 7.81 3. Vanderbilt 16 120 7.50
			051	65.7		4. Kentucky 16 110 6.88
			063	66.4		5. Florida 16 104 6.50
			086	67.9		6. South Carolina 16 98 6.13
			113	69.6		7. Arkansas 16 87 5.44
			121 121	70.1 70.1		Georgia 16 87 5.44 9. Tennessee 16 85 5.31
			127	70.1		10. LSU 16 75 4.69
	Vanderbilt	16 1	131	70.7		11. Auburn 16 67 4.19
			138	71.1		12. Alabama 16 51 3.19
Ε	BOUNDING OF					FREE THROW PCT
-			Reb 319	Avg/G 38.7		## Team G FTM FTA 1. Ole Miss 16 245 317
	Tennessee	16 5	594	37.1		2. Vanderbilt 16 288 383
	Florida	16	589	36.8		3. Georgia 16 236 314
			583	36.4		4. Mississippi State 16 228 312
			581 567	36.3 35.4		5. Kentucky 16 235 322 6. Alabama 16 237 325
			564	35.4 35.2		6. Alabama 16 237 325 7. Arkansas 16 260 364
			555	34.7		8. South Carolina 16 187 265
	Auburn	16	544	34.0		9. Florida 16 219 323
١.			539	33.7		10. Tennessee 16 204 302
			524	32.8		11. LSU 16 179 277
	Arkansas	16 5	511	31.9		12. Auburn 16 209 327
	BOUNDING DE Team		Reb	Avg/G		BLOCKED SHOTS ## Team G Blocks Avg/G
-			518	32.4		1. Kentucky 16 97 6.06
	Florida	16 5	518	32.4		2. South Carolina 16 96 6.00
			543	33.9		3. Ole Miss 16 92 5.75
			543 547	33.9 34.2		4. Alabama 16 81 5.06 5. Arkansas 16 73 4.56
			563	35.2		6. Vanderbilt 16 68 4.25
	Vanderbilt	16 5	565	35.3		7. Georgia 16 67 4.19
			582	36.4		8. Mississippi State 16 65 4.06
).			590 501	36.9		9. Tennessee 16 56 3.50
١.	LSU	16 6	5 91 600	36.9 37.5		10. Florida 16 49 3.06 11. Auburn 16 47 2.94
	South Carolina	16 6	310	38.1		12. LSU 16 46 2.88
	LD GOAL PER			FC*	D-4	ASSISTS
_			FG 119	FGA 920	Pct .455	## Team G Assists Avg/G 1. Georgia 16 243 15.19
			+19 397	920 885	.455 .449	2. Florida 16 216 13.50
			386	861	.448	3. Mississippi State 16 210 13.13
	Kentucky	16 4	115	928	.447	4. Tennessee 16 205 12.81
			380	853	.445	5. Vanderbilt 16 192 12.00
			386 206	881	.438	6. Kentucky 16 185 11.56 7. Ole Miss 16 175 10.94
			386 3 60	916 856	.421 . 421	7. Ole Miss 16 175 10.94 8. Alabama 16 173 10.81
			383	912	.420	9. LSU 16 171 10.69
	LSU	16 3	333	858	.388	10. Auburn 16 164 10.25
	Auburn	16 3	346 370	893 997	.387 .371	11. Arkansas 16 163 10.19 12. South Carolina 16 146 9.13
				55/	.371	
F	LD GOAL PCT Team		FG	FGA	Pct	STEALS ## Team G Steals Avg/G
			330	832	.397	1. Alabama 16 146 9.13
	Alabama	16 3		920	.398	2. Tennessee 16 126 7.88
	Alabama Kentucky	16 3 16 3	366			
	Alabama Kentucky Georgia	16 3 16 3 16 3	366 374	927	.403	3. Auburn 16 114 7.13
	Alabama Kentucky Georgia Tennessee	16 3 16 3 16 3 16 3	366 374 354	927 864	.403 .410	3. Auburn 16 114 7.13 4. South Carolina 16 104 6.50
	Alabama Kentucky Georgia Tennessee Mississippi State	16 3 16 3 16 3 16 3 16 4	366 374 354 114	927 864 1004	.403 .410 .412	3. Auburn 16 114 7.13 4. South Carolina 16 104 6.50 5. LSU 16 97 6.06
	Alabama Kentucky Georgia Tennessee Mississippi State Vanderbilt	16 3 16 3 16 3 16 3 16 4	366 374 354	927 864	.403 .410	3. Auburn 16 114 7.13 4. South Carolina 16 104 6.50 5. LSU 16 97 6.06
	Alabama Kentucky Georgia Tennessee Mississippi State Vanderbilt Auburn Arkansas	16 3 16 3 16 3 16 3 16 4 16 4 16 4	366 374 354 114 116 353 101	927 864 1004 974 819 915	.403 .410 .412 .427 .431 .438	3. Auburn 16 114 7.13 4. South Carolina 16 104 6.50 5. LSU 16 97 6.06 6. Florida 16 93 5.81 6. Georgia 16 93 5.81 8. Ole Miss 16 92 5.75
	Alabama Kentucky Georgia Tennessee Mississippi State Vanderbilt Auburn Arkansas LSU	16 3 16 3 16 3 16 3 16 4 16 4 16 4 16 3	366 374 354 114 116 353 101 389	927 864 1004 974 819 915 887	.403 .410 .412 .427 .431 .438 .439	3. Auburn 16 114 7.13 4. South Carolina 16 104 6.50 5. LSU 16 97 6.06 6. Florida 16 93 5.81 Georgia 16 93 5.81 Georgia 16 92 5.75 9. Mississippi State 16 88 5.50
	Alabama Kentucky Georgia Tennessee Mississippi State Vanderbilt Auburn Arkansas LSU Florida	16 3 16 3 16 3 16 3 16 4 16 4 16 4 16 3 16 3	366 374 354 114 116 353 101 389	927 864 1004 974 819 915 887	.403 .410 .412 .427 .431 .438 .439	3. Auburn 16 114 7.13 4. South Carolina 16 104 6.50 5. LSU 16 97 6.06 6. Florida 16 93 5.81 Georgia 16 93 5.81 8. Ole Miss 16 92 5.75 9. Missispipi State 16 88 5.50 10. Arkansas 16 87 5.44
-	Alabama Kentucky Georgia Tennessee Mississippi State Vanderbilt Auburn Arkansas LSU Florida South Carolina	16 3 16 3 16 3 16 4 16 4 16 4 16 3 16 3	366 374 354 114 116 353 101 389	927 864 1004 974 819 915 887	.403 .410 .412 .427 .431 .438 .439	3. Auburn 16 114 7.13 4. South Carolina 16 104 6.50 5. LSU 16 97 6.06 6. Florida 16 93 5.81 Georgia 16 93 5.81 Georgia 16 92 5.75 9. Mississippi State 16 88 5.50
	Alabama Kentucky Georgia Tennessee Mississippi State Vanderbilt Auburn Arkansas LSU Florida South Carolina	16 3 16 3 16 3 16 4 16 4 16 4 16 3 16 3	366 374 354 114 116 353 101 389 394	927 864 1004 974 819 915 887 889 863	.403 .410 .412 .427 .431 .438 .439 .443	3. Auburn 16 114 7.13 4. South Carolina 16 104 6.50 5. LSU 16 97 6.06 6. Florida 16 93 5.81 6. Georgia 16 93 5.81 8. Ole Miss 16 92 5.75 9. Mississippi State 16 88 5.50 10. Arkansas 16 87 5.44 Kentucky 16 87 5.44
	Alabama Kentucky Georgia Tennessee Mississippi State Vanderbilt Auburn Arkansas LSU Florida South Carolina Ole Miss POINT FG PCT Team	16 3 16 3 16 3 16 3 16 3 16 4 16 4 16 4	366 374 354 114 116 353 101 389 394 383 387	927 864 1004 974 819 915 887 889 863 866	.403 .410 .412 .427 .431 .438 .439 .443 .444 .447	3. Auburn 16 114 7.13 4. South Carolina 16 104 6.50 5. LSU 16 97 6.06 6. Florida 16 93 5.81 Georgia 16 93 5.81 8. Ole Miss 16 92 5.75 9. Mississippi State 16 88 5.50 10. Arkansas 16 87 5.44 Kentucky 16 87 5.44 12. Vanderbilt 16 79 4.94 SCORING MARGIN ## Team 6 0FF DEF
	Alabama Kentucky Georgia Tennessee Mississippi State Vanderbilt Auburn Arkansas LSU Florida South Carolina Ole Miss POINT FG PCT Team Georgia	16	366 374 354 414 416 353 401 389 394 383 387 FG	927 884 1004 974 819 915 887 889 863 866	.403 .410 .412 .427 .431 .438 .439 .443 .444 .447	3. Auburn 16 114 7.13 4. South Carolina 16 104 6.50 5. LSU 16 97 6.06 6. Florida 16 93 5.81 6. Georgia 16 93 5.81 8. Ole Miss 16 92 5.75 9. Mississippi State 16 88 5.50 10. Arkansas 16 87 5.44 Kentucky 16 87 5.44 12. Vanderbilt 16 79 4.94 SCORING MARGIN ## Team 6 0FF DEF 1. Kentucky 16 73.4 65.7
	Alabama Kentucky Georgia Tennessee Mississippi State Vanderbilt Auburn Arkansas LSU Florida South Carolina Ole Miss POINT FG PCT Team Georgia Kentucky	16 3 16 3 16 3 16 3 16 4 4 16 3 16 3 16	366 374 354 414 416 353 401 389 394 383 387 FG 87	927 864 1004 974 819 915 887 889 863 866	.403 .410 .412 .427 .431 .438 .439 .443 .444 .447	3. Auburn 16 114 7.13 4. South Carolina 16 104 6.50 5. LSU 16 97 6.06 6. Florida 16 93 5.81 Georgia 16 93 5.81 8. Ole Miss 16 92 5.75 9. Mississippi State 16 88 5.50 10. Arkansas 16 87 5.44 Kentucky 16 87 5.44 12. Vanderbilt 16 79 4.94 SCORING MARGIN ## Team 6 OFF DEF 1. Kentucky 16 73.4 65.7 2. Florida 16 72.6 64.9
	Alabama Kentucky Georgia Tennessee Mississippi State Vanderbilt Auburn Arkansas LSU Florida South Carolina Ole Miss POINT FG PCT Team Georgia Kentucky Vanderbilt	16	366 374 354 114 116 353 101 389 394 383 387 FG 87	927 864 1004 974 819 915 887 889 863 866	.403 .410 .412 .427 .431 .438 .438 .443 .444 .447	3. Auburn 16 114 7.13 4. South Carolina 16 104 6.50 5. LSU 16 97 6.06 6. Florida 16 93 5.81 Georgia 16 93 5.81 8. Ole Miss 16 92 5.75 9. Mississippi State 16 88 5.50 10. Arkansas 16 87 5.44 Kentucky 16 87 5.44 12. Vanderbilt 16 79 4.94 SCORING MARGIN ## Team 6 0FF DEF 1. Kentucky 16 73.4 65.7 2. Florida 16 72.6 64.9 3. Alabama 16 66.2 60.9
-F	Alabama Kentucky Georgia Tennessee Mississippi State Vanderbilt Auburn Arkansas LSU Florida South Carolina Ole Miss POINT FG PCT Team Georgia Kentucky Vanderbilt	16	366 374 354 414 416 353 401 389 394 383 387 FG 87	927 864 1004 974 819 915 887 889 863 866	.403 .410 .412 .427 .431 .438 .439 .443 .444 .447	3. Auburn 16 114 7.13 4. South Carolina 16 104 6.50 5. LSU 16 97 6.06 6. Florida 16 93 5.81 Georgia 16 93 5.81 8. Ole Miss 16 92 5.75 9. Mississippi State 16 88 5.50 10. Arkansas 16 87 5.44 Kentucky 16 87 5.44 12. Vanderbilt 16 79 4.94 SCORING MARGIN ## Team 6 0FF DEF 1. Kentucky 16 73.4 65.7 2. Florida 16 72.6 64.9 3. Alabama 16 66.2 60.9
	Alabama Kentucky Georgia Tennessee Mississippi State Vanderbilt Auburn Arkansas LSU Florida South Carolina Ole Miss POINT FG PCT Team Georgia Kentucky Vanderbilt Mississippi State Ole Miss Arkansas	16	366 374 354 414 416 389 394 383 387 FG 110 120 130 125 87	927 864 1004 974 819 915 887 889 863 866 225 286 315 348 341 239	.403 .410 .412 .427 .431 .438 .439 .443 .444 .447 .447 .387 .387 .381 .374 .367	3. Auburn 16 114 7.13 4. South Carolina 16 104 6.50 5. LSU 16 97 6.06 6. Florida 16 93 5.81 Georgia 16 93 5.81 8. Ole Miss 16 92 5.75 9. Mississippi State 16 88 5.50 10. Arkansas 16 87 5.44 Kentucky 16 87 5.44 12. Vanderbilt 16 79 4.94 SCORING MARGIN ## Team 6 0FF DEF 1. Kentucky 16 73.4 65.7 2. Florida 16 72.6 64.9 3. Alabama 16 66.2 60.9 4. Georgia 16 69.8 66.4 5. Vanderbilt 16 73.8 70.7 6. Tennessee 16 66.3 64.1
-F	Alabama Kentucky Georgia Tennessee Mississippi State Vanderbilt Auburn Arkansas LSU Florida South Carolina Ole Miss POINT FG PCT Team Georgia Kentucky Vanderbilt Mississippi State Ole Miss Arkansas Florida	16 3 16 3 16 3 16 3 16 3 16 3 16 3 16 3	866 874 154 114 116 135 136 137 140 150 160 170 170 170 170 170 170 170 17	927 864 1004 974 819 915 887 889 863 866 225 286 315 348 341 239 291	.403 .410 .412 .427 .431 .438 .439 .443 .444 .447 .387 .385 .381 .374 .367 .364	3. Auburn 16 114 7.13 4. South Carolina 16 104 6.50 5. LSU 16 97 6.06 6. Florida 16 93 5.81 6. Georgia 16 93 5.81 8. Ole Miss 16 92 5.75 9. Mississippi State 16 88 5.50 10. Arkansas 16 87 5.44 Kentucky 16 87 5.44 12. Vanderbilt 16 79 4.94 SCORING MARGIN ## Team 6 OFF DEF 1. Kentucky 16 73.4 65.7 2. Florida 16 72.6 64.9 3. Alabama 16 66.2 60.9 4. Georgia 16 68.8 66.4 5. Vanderbilt 16 73.8 70.7 6. Tennessee 16 66.3 64.1 7. Ole Miss 16 71.0
-F	Alabama Kentucky Georgia Tennessee Mississippi State Vanderbilt Auburn Arkansas LSU Florida South Carolina Ole Miss POINT FG PCT Team Georgia Kentucky Vanderbilt Mississippi State Ole Miss Arkansas Florida Auburn	16	866 874 414 4114 416 853 401 1889 1994 1883 1987 110 120 130 130 130 140 150 160 170 180 180 180 180 180 180 180 18	927 864 1004 974 819 915 887 889 863 866 FEA 225 286 315 344 239 291 216	.403 .410 .412 .427 .431 .438 .439 .443 .444 .447 .387 .385 .381 .374 .367 .364 .357	3. Auburn 16 114 7.13 4. South Carolina 16 104 6.50 5. LSU 16 97 6.06 6. Florida 16 93 5.81 Georgia 16 93 5.81 8. Ole Miss 16 92 5.75 9. Mississippi State 16 88 5.50 10. Arkansas 16 87 5.44 Kentucky 16 87 5.44 12. Vanderbilt 16 79 4.94 SCORING MARGIN ## Team 6 OFF DEF 1. Kentucky 16 73.4 65.7 2. Florida 16 72.6 64.9 3. Alabama 16 68.2 60.9 4. Georgia 16 69.8 66.4 5. Vanderbilt 16 73.8 70.7 6. Tennessee 16 66.3 64.1 7. Ole Miss 16 71.0 71.1 8. Mississippi State 16 69.9
-F	Alabama Kentucky Georgia Tennessee Mississippi State Vanderbilt Auburn Arkansas LSU Florida South Carolina Ole Miss POINT FG PCT Team Georgia Kentucky Vanderbilt Mississippi State Ole Miss Arkansas Florida Auburn Tennessee	166	866 874 414 4114 416 855 889 994 888 7110 120 130 125 87 104 67 88	927 864 1004 974 819 915 887 889 863 866 225 286 315 348 341 239 291 216 282	.403 .410 .412 .427 .431 .438 .439 .443 .444 .447 .387 .387 .385 .381 .374 .367 .367 .357 .310	3. Auburn 16 114 7.13 4. South Carolina 16 104 6.50 5. LSU 16 97 6.06 6. Florida 16 93 5.81 6. Georgia 16 93 5.81 8. Ole Miss 16 92 5.75 9. Mississippi State 16 88 5.50 10. Arkansas 16 87 5.44 Kentucky 16 87 5.44 12. Vanderbilt 16 79 4.94 SCORING MARGIN ## Team 6 0FF DEF 1. Kentucky 16 73.4 65.7 2. Florida 16 72.6 64.9 3. Alabama 16 66.2 60.9 4. Georgia 16 69.8 66.4 5. Vanderbilt 16 73.8 70.7 6. Tennessee 16 66.3 64.1 7. Ole Miss 16 71.0 71.1 8. Mississippi State 16 69.9 70.1 9. Arkansas 16 66.7 69.6
). . 2.	Alabama Kentucky Georgia Tennessee Mississippi State Vanderbilt Auburn Arkansas LSU Florida South Carolina Ole Miss POINT FG PCT Team Georgia Kentucky Vanderbilt Mississippi State Ole Miss Arkansas Florida Auburn Tennessee South Carolina	16	866 874 414 4114 416 853 401 1889 1994 1883 1987 110 120 130 130 130 140 150 160 170 180 180 180 180 180 180 180 18	927 864 1004 974 819 915 887 889 863 866 FEA 225 286 315 344 239 291 216	.403 .410 .412 .427 .431 .438 .439 .443 .444 .447 .387 .385 .381 .374 .367 .364 .357	3. Auburn 16 114 7.13 4. South Carolina 16 104 6.50 5. LSU 16 97 6.06 6. Florida 16 93 5.81 Georgia 16 93 5.81 8. Ole Miss 16 92 5.75 9. Mississippi State 16 88 5.50 10. Arkansas 16 87 5.44 Kentucky 16 87 5.44 12. Vanderbilt 16 79 4.94 SCORING MARGIN ## Team 6 OFF DEF 1. Kentucky 16 73.4 65.7 2. Florida 16 72.6 64.9 3. Alabama 16 68.2 60.9 4. Georgia 16 69.8 66.4 5. Vanderbilt 16 73.8 70.7 6. Tennessee 16 66.3 64.1 7. Ole Miss 16 71.0 71.1 8. Mississippi State 16 69.9


1000							
REI	BOUNDING	MAR	GIN				
##	Team	G	TEAM	Avg	OPP	Avg	Mar
1.	Georgia	16	619	38.7	518	32.4	+6
2.	Florida	16	589	36.8	518	32.4	+4
3.	Tennessee	16	594	37.1	547	34.2	+2
4.	Alabama	16	564	35.2	543	33.9	+1
5.	Kentucky	16	583	36.4	563	35.2	+1
6.	Ole Miss	16	539	33.7	543	33.9	-0.
7.	Vanderhilt	16	555	34.7	565	35.3	-0.
8.	Mississippi State	16	567	35.4	590	36.9	-1.
9.	South Carolina	16	581	36.3	610	38.1	-1.
10.	Auhurn	16	544	34.0	582	36.4	-2
11.		16	524	32.8	600	37.5	-4.
12.	Arkansas	16	511	31.9	591	36.9	-5.
T 11	RNOVER MA	A DCI	NI.				
##	Team	G	TEAM	Avg	OPP	Avg	Mar
"" 1.	Alabama	16	219	13.7	253	15.8	+ 2.
1. 2.	South Carolina	16	195	12.2	203 225	14.1	+ 1.
2. 3.	Florida	16	169	10.6	196	12.3	+1.
J.	Kentucky	16	171	10.6	198	12.3	+ 1.
5.	Tennessee	16	201	10.7	217	13.6	+1.
o. 6.	Auhurn	16	230	14.4	217	15.3	+ 1.
υ. 7.	Ole Miss	16	200	14.4	244	13.0	+ 0. + 0.
		16	200 195	12.5 12.2	208 197	13.0 12.3	
0	Arkansas		200	12.2	177	11.1	+0. -1.4
8. 0	Vandarhilt						-1.4
9.	Vanderbilt	16					2 .
9. 10.	LSU	16	239	14.9	201	12.6	
9.							-2.0
9. 10. 11. 12.	LSU Mississippi State	16 16 16	239 221 218	14.9 13.8 13.6	201 178	12.6 11.1	-2.i
9. 10. 11. 12. AS ##	LSU Mississippi State Georgia SIST/TURNO Team Florida	16 16 16 DVER G 16	239 221 218 218 2 RATI Asst 216	14.9 13.8 13.6 O Avg	201 178 164 Turn 169	12.6 11.1 10.3 Avg 10.6	-2.6 -3.3 Rat
9. 10. 11. 12. AS ## 1.	LSU Mississippi State Georgia SIST/TURNO Team Florida Georgia	16 16 16 DVER G 16 16	239 221 218 R RATI Asst 216 243	14.9 13.8 13.6 O Avg 13.5 15.2	201 178 164 Turn 169 218	12.6 11.1 10.3 Avg 10.6 13.6	-2.0 -3.3 Rat 1.2
9. 10. 11. 12. AS ##	LSU Mississippi State Georgia SIST/TURNO Team Florida	16 16 16 DVER G 16	239 221 218 218 2 RATI Asst 216	14.9 13.8 13.6 O Avg	201 178 164 Turn 169	12.6 11.1 10.3 Avg 10.6	-2.0 -3.3 Rat 1.2
9. 10. 11. 12. AS ## 1.	LSU Mississippi State Georgia SIST/TURNO Team Florida Georgia	16 16 16 DVER G 16 16	239 221 218 R RATI Asst 216 243	14.9 13.8 13.6 O Avg 13.5 15.2	201 178 164 Turn 169 218	12.6 11.1 10.3 Avg 10.6 13.6	-2.1 -3.3 Rat 1.2 1.1
9. 10. 11. 12. AS ## 1. 2.	LSU Mississippi State Georgia SIST/TURNO Team Florida Georgia Kentucky	16 16 16 DVER G 16 16 16	239 221 218 RATI Asst 216 243 185	14.9 13.8 13.6 O Avg 13.5 15.2 11.6	201 178 164 Turn 169 218 171	12.6 11.1 10.3 Avg 10.6 13.6 10.7	-2.1 -3.3 Rat 1.2 1.1 1.0
9. 10. 11. 12. AS ## 1. 2. 3. 4.	LSU Mississippi State Georgia SIST/TURNO Team Florida Georgia Kentucky Tennessee	16 16 16 DVER <u>G</u> 16 16 16	239 221 218 RATI Asst 216 243 185 205	14.9 13.8 13.6 O Avg 13.5 15.2 11.6 12.8	201 178 164 Turn 169 218 171 201	12.6 11.1 10.3 Avg 10.6 13.6 10.7 12.6	-2.1 -3.3 Rat 1.2 1.1 1.0 0.9
9. 10. 11. 12. AS ## 1. 2. 3. 4. 5.	LSU Mississippi State Georgia SIST/TURNO Team Florida Georgia Kentucky Tennessee Vanderbilt	16 16 16 DVER G 16 16 16 16	239 221 218 RATI Asst 216 243 185 205 192	14.9 13.8 13.6 O Avg 13.5 15.2 11.6 12.8 12.0	201 178 164 Turn 169 218 171 201 200	12.6 11.1 10.3 Avg 10.6 13.6 10.7 12.6 12.5	-2.1 -3.3 -3.3 -1.2 -1.1 -1.0 -1.0 -0.9
9. 10. 11. 12. AS ## 1. 2. 3. 4. 5.	LSU Mississippi State Georgia SIST/TURNO Team Florida Georgia Kentucky Tennessee Vanderbilt Mississippi State	16 16 16 DVER G 16 16 16 16 16	239 221 218 218 218 216 243 185 205 192 210	14.9 13.8 13.6 O Avg 13.5 15.2 11.6 12.8 12.0 13.1	201 178 164 Turn 169 218 171 201 200 221	12.6 11.1 10.3 Avg 10.6 13.6 10.7 12.6 12.5 13.8	-2.0 -3.3 Rat 1.2 1.1 1.0 0.9 0.9
9. 10. 11. 12. AS ## 1. 2. 3. 4. 5. 6. 7.	LSU Mississippi State Georgia SIST/TURNO Team Florida Georgia Kentucky Tennessee Vanderbilt Mississippi State Ole Miss	16 16 16 DVER 6 16 16 16 16 16 16	239 221 218 218 2 RATI Asst 216 243 185 205 192 210 175	14.9 13.8 13.6 O Avg 13.5 15.2 11.6 12.8 12.0 13.1 10.9	201 178 164 Turn 169 218 171 201 200 221 200	12.6 11.1 10.3 Avg 10.6 13.6 10.7 12.6 12.5 13.8 12.5	-2.0 -3.3 Rat 1.2 1.1 1.0 0.9 0.9 0.8
9. 10. 11. 12. AS ## 1. 2. 3. 4. 5. 6. 7.	LSU Mississippi State Georgia SIST/TURNO Team Florida Georgia Kentucky Tennessee Vanderbilt Mississippi State Ole Miss Arkansas	16 16 16 DVER G 16 16 16 16 16 16 16	239 221 218 RATI Asst 216 243 185 205 192 210 175 163	14.9 13.8 13.6 O Avg 13.5 15.2 11.6 12.8 12.0 13.1 10.9 10.2	Turn 169 218 177 201 200 221 200 195	12.6 11.1 10.3 Avg 10.6 13.6 10.7 12.6 12.5 13.8 12.5 12.5	-2.6 -3.3 -3.3 -3.3 -1.2 -1.0 -1.0 -1.0 -1.0 -1.0 -1.0 -1.0 -1.0
9. 10. 11. 12. AS ## 1. 2. 3. 4. 5. 6. 7. 8. 9.	LSU Mississippi State Georgia SIST/TURNO Team Florida Georgia Kentucky Tennessee Vanderbilt Mississippi State Ole Miss Arkansas Alabama	16 16 16 16 16 16 16 16 16 16 16 16 16	239 221 218 RATI Asst 216 243 185 205 192 210 175 163 173	14.9 13.8 13.6 O Avg 13.5 15.2 11.6 12.8 12.0 13.1 10.9 10.2	201 178 164 Turn 169 218 171 201 200 221 200 195 219	12.6 11.1 10.3 Avg 10.6 13.6 10.7 12.6 12.5 13.8 12.5 12.5 12.2	-2.6 -3.3 -3.3 -3.3 -1.2 -1.0 -1.0 -1.0 -1.0 -1.0 -1.0 -1.0 -1.0
9. 10. 11. 12. AS ## 1. 2. 3. 4. 5. 6. 7. 8 . 9.	LSU Mississippi State Georgia SIST/TURNO Team Florida Georgia Kentucky Tennessee Vanderbilt Mississippi State Ole Miss Arkanasa Alabama South Carolina	16 16 16 16 OVER G 16 16 16 16 16 16 16 16	239 221 218 RATI Asst 216 243 185 205 192 210 175 163 173 146	14.9 13.8 13.6 O Avg 13.5 15.2 11.6 12.8 12.0 13.1 10.9 10.2 10.8 9.1	201 178 164 Turn 169 218 171 201 200 221 200 195 219 195	12.6 11.1 10.3 Avg 10.6 13.6 10.7 12.6 12.5 13.8 12.5 13.7 12.2	-2.3 -2.6 -3.3 -3.3 -3.3 -3.3 -1.1 -1.0 -1.0 -1.0 -1.0 -1.0 -1.0 -1.0
9. 10. 11. 12. AS ## 1. 2. 3. 4. 5. 6. 7. 8 . 9. 10. 11.	LSU Mississippi State Georgia SIST/TURNO Team Florida Georgia Georgia Kentucky Tennessee Vanderbilt Mississippi State Ole Miss Arkansas Alabama South Carolina LSU	16 16 16 16 16 16 16 16 16 16 16 16 16 1	239 221 218 RATI Asst 216 243 185 205 192 210 175 163 173 146 171 164 NDS	14.9 13.8 13.6 O Avg 13.5 15.2 11.6 12.8 12.0 13.1 10.9 10.2 10.8 9.1 10.7 10.3	201 178 164 Turn 169 218 171 200 221 200 221 200 195 219 239	12.6 11.1 10.3 10.6 13.6 10.7 12.5 13.8 12.5 12.2 13.7 12.2	-2.1 -3.3 -3.3 -3.3 -1.2 -1.1 -1.0 -0.8 -0.8 -0.8 -0.7 -0.7
9. 10. 11. 12. AS ## 1. 2. 3. 4. 5. 6. 7. 8. 9. 10. 11.	LSU Mississippi State Georgia SIST/TURNO Team Florida Georgia Kentucky Tennessee Vanderbilt Mississippi State Ole Miss Arkansas Alabama South Carolina LSU Auburn FENSIVE RE Team	16 16 16 16 16 16 16 16 16 16 16 16 16 1	239 221 218 218 218 218 216 243 185 205 192 210 175 163 173 146 171 164	14.9 13.8 13.6 O Avg 13.5 15.2 11.6 12.8 12.0 13.1 10.9 10.2 10.8 9.1 10.7 10.3	201 178 164 Turn 169 218 171 200 221 200 221 200 195 219 195 239 230	12.6 11.1 10.3 10.6 13.6 10.7 12.5 13.8 12.5 12.2 13.7 12.2	-2.1 -3.3 -3.3 -3.3 -1.2 -1.1 -1.0 -0.8 -0.8 -0.8 -0.7 -0.7
9. 10. 11. 12. AS ## 1. 2. 3. 4. 5. 6. 7. 8. 9. 10. 11.	LSU Mississippi State Georgia SIST/TURNO Team Florida Georgia Kentucky Tennessee Vanderbilt Mississippi State Ole Miss Arkanasa Alabama South Carolina LSU Auburn FENSIVE RE Team South Carolina	16 16 16 16 16 16 16 16 16 16 16 16 16 1	239 221 218 218 218 216 243 185 205 192 210 175 163 173 146 171 164 NDS	14.9 13.8 13.6 O Avg 13.5 15.2 11.6 12.8 12.0 13.1 10.9 10.2 10.8 9.1 10.3	201 178 164 Turn 169 218 171 200 221 200 221 200 221 200 230 400 400 400 400 400 400 400 400 400 4	12.6 11.1 10.3 10.6 13.6 10.7 12.5 13.8 12.5 12.2 13.7 12.2	-2.1 -3.3 -3.3 -3.3 -1.2 -1.1 -1.0 -0.8 -0.8 -0.8 -0.7 -0.7
9. 10. 11. 12. AS ## 1. 2. 3. 4. 5. 6. 7. 8. 9. 10. 11. 12.	LSU Mississippi State Georgia SIST/TURNO Team Florida Georgia Georgia Kentucky Tennessee Vanderbilt Mississippi State Ole Miss Arkansas Alabama South Carolina LSU Auburn FENSIVE RE Team South Carolina Tennessee	16 16 16 16 16 16 16 16 16 16 16 16 16 1	239 221 218 RATI Asst 216 243 185 205 210 175 163 173 146 171 164 NDS	14.9 13.8 13.6 O Avg 13.5 15.2 11.6 12.8 12.0 13.1 10.9 10.2 10.3 9.1 10.7 10.3	201 178 164 Turn 169 218 171 200 221 200 195 219 239 230 Avg/G 15.06 13.63	12.6 11.1 10.3 10.6 13.6 10.7 12.5 13.8 12.5 12.2 13.7 12.2	-2.1 -3.3 -3.3 -3.3 -1.2 -1.1 -1.0 -0.8 -0.8 -0.8 -0.7 -0.7
9. 10. 11. 12. AS ## 1. 2. 3. 4. 5. 6. 7. 8. 9. 10. 11. 12. OF	LSU Mississippi State Georgia SIST/TURNO Team Florida Georgia Kentucky Tennessee Vanderbilt Mississippi State Ole Miss Arkansas Alabama South Carolina LSU Auburn FENSIVE RE Team South Carolina Tennessee Auburn	16 16 16 16 16 16 16 16 16 16 16 16 16 1	239 221 218 R RATI Asst 216 243 185 192 210 175 163 173 146 171 164 NDS	14.9 13.8 13.6 O Avg 13.5 15.2 11.6 12.8 12.0 13.1 10.9 10.2 10.8 9.1 10.7 10.3	201 178 164 Turn 169 218 171 201 200 195 219 195 239 230 Avg/G 15.06 13.63 12.94	12.6 11.1 10.3 10.6 13.6 10.7 12.5 13.8 12.5 12.2 13.7 12.2	-2.1 -3.3 -3.3 -3.3 -1.2 -1.1 -1.0 -0.8 -0.8 -0.8 -0.7 -0.7
9. 10. 11. 12. AS ## 1. 2. 3. 4. 5. 6. 7. 8. 9. 10. 112. OF ## 1. 2. 3. 4.	LSU Mississippi State Georgia SIST/TURNO Team Florida Georgia Kentucky Tennessee Vanderbilt Mississippi State Ole Miss Arkansas Alabama South Carolina LSU Auburn FENSIVE RE Team Team Tennessee Auburn FIORIGA Tennessee Auburn	16 16 16 16 16 16 16 16 16 16 16 16 16 1	239 221 218 RATI Asst 216 243 185 205 192 210 175 163 173 146 171 164 NDS	14.9 13.8 13.6 O Avg 13.5 15.2 11.6 12.8 12.0 13.1 10.9 10.2 10.8 9.1 10.7 10.3	201 178 164 Turn 169 218 171 201 200 195 239 230 Avg/G 15.06 13.63 12.94 12.75	12.6 11.1 10.3 10.6 13.6 10.7 12.5 13.8 12.5 12.2 13.7 12.2	-2.1 -3.3 -3.3 -3.3 -1.2 -1.1 -1.0 -0.8 -0.8 -0.8 -0.7 -0.7
9. 10. 11. 12. AS ## 1. 2. 3. 4. 5. 6. 7. 8. 9. 10. 11. 12. OF	LSU Mississippi State Georgia SIST/TURNO Team Florida Georgia Georgia Kentucky Tennessee Vanderbilt Mississippi State Ole Miss Arkansas Alabama South Carolina LSU Auburn FENSIVE RE Team South Carolina Tennessee Auburn Florida Alabama	16 16 16 16 16 16 16 16 16 16 16 16 16 1	239 221 218 RATI Asst 216 243 185 192 210 175 163 173 146 171 164 NDS	14.9 13.8 13.6 O Avg 13.5 15.2 11.6 12.8 12.8 12.0 10.9 10.2 10.8 9.1 10.7 10.3	Turn 169 218 171 200 221 200 195 219 195 239 230 Avg/G 15.66 13.63 12.94 12.75	12.6 11.1 10.3 10.6 13.6 10.7 12.5 13.8 12.5 12.2 13.7 12.2	-2.1 -3.3 -3.3 -3.3 -1.2 -1.1 -1.0 -0.8 -0.8 -0.8 -0.7 -0.7
9. 10. 11. 12. AS ## 1. 2. 3. 4. 5. 6. 7. 8. 9. 10. 112. OF ## 1. 2. 3. 4. 5. 6.	LSU Mississippi State Georgia SIST/TURNO Team Florida Georgia Kentucky Tennessee Vanderbilt Mississippi State Ole Miss Arkansas Alabama South Carolina LSU Auburn FENSIVE RE Team Team Tennessee Auburn FIORIGA Tennessee Auburn	16 16 16 16 16 16 16 16 16 16 16 16 16 1	239 221 218 RATI Asst 216 243 185 192 210 175 163 173 146 171 164 NDS	14.9 13.8 13.6 O Avg 13.5 15.2 11.6 12.8 12.0 13.1 10.9 10.2 10.8 9.1 10.7 10.3	201 178 164 Turn 169 218 171 201 200 195 239 230 Avg/G 15.06 13.63 12.94 12.75	12.6 11.1 10.3 10.6 13.6 10.7 12.5 13.8 12.5 12.2 13.7 12.2	-2.1 -3.3 -3.3 -3.3 -1.2 -1.1 -1.0 -0.8 -0.8 -0.8 -0.7 -0.7
9. 10. 11. 12. AS ## 1. 2. 3. 4. 5. 6. 7. 8. 9. 10. 11. 12. OF	LSU Mississippi State Georgia SIST/TURNO Team Florida Georgia Georgia Kentucky Tennessee Vanderbilt Mississippi State Ole Miss Arkansas Alabama South Carolina LSU Auburn FENSIVE RE Team South Carolina Tennessee Auburn Florida Alabama	16 16 16 16 16 16 16 16 16 16 16 16 16 1	239 2218 218 218 216 243 185 205 192 210 175 163 173 146 171 164 NDS	14.9 13.8 13.6 O Avg 13.5 15.2 11.6 12.8 12.8 12.0 10.9 10.2 10.8 9.1 10.7 10.3	Turn 169 218 171 200 221 200 195 219 195 239 230 Avg/G 15.66 13.63 12.94 12.75	12.6 11.1 10.3 10.6 13.6 10.7 12.5 13.8 12.5 12.2 13.7 12.2	-2.1 -3.3 -3.3 -3.3 -1.2 -1.1 -1.0 -0.8 -0.8 -0.8 -0.7 -0.7
9. 10. 11. 12. AS ## 1. 2. 3. 4. 5. 6. 7. 8. 9. 10. 112. OF ## 1. 2. 3. 4. 5. 6.	LSU Mississippi State Georgia Florida Georgia Kentucky Tennessee Vanderbilt Mississippi State Ole Miss Arkansas Alabama South Carolina LSU Auburn FENSIVE RE Team South Carolina Tennessee Auburn Florida Alabama Ole Miss	16 16 16 16 16 16 16 16 16 16 16 16 16 1	239 221 218 8 RATII 216 243 285 192 205 192 210 175 163 146 171 164 NDS 8 2 2 2 2 2 2 2 2 2 1 1 2 1 1 1 2 1 1 1 1 2 1	14.9 13.8 13.6 O Avg 13.5 15.2 11.6 12.8 12.0 13.1 10.9 10.2 10.8 9.1 10.7 10.3	201 178 169 218 171 201 200 195 219 230 Avg/G 15.06 13.63 12.94 12.75 12.50	12.6 11.1 10.3 10.6 13.6 10.7 12.5 13.8 12.5 12.2 13.7 12.2	-2.1 -3.3 -3.3 -3.3 -1.2 -1.1 -1.0 -0.8 -0.8 -0.8 -0.7 -0.7
9. 10. 11. 12. AS ## 1. 2. 3. 4. 5. 6. 7. 8. 9. 10. 11. 12. OF 1. 2. 3. 4. 5. 6. 7.	LSU Mississippi State Georgia SIST/TURNO Team Florida Georgia Kentucky Tennessee Vanderbilt Mississippi State Ole Miss Arkansas Alabama South Carolina LSU Auburn FENSIVE RE Team Tennessee Auburn Fensive Re Team Tennessee Auburn Florida Alabama Outh Carolina Tennessee Auburn Florida Alabama Outh Carolina Tennessee Auburn Florida Alabama Outh Carolina Kentucky	16 16 16 16 16 16 16 16 16 16 16 16 16 1	239 221 218 218 218 216 2216 2216 2210 1175 163 1171 1164 2 2 2 2 2 2 2 2 2 2 1 1 1 1 1 1 1 1 1	14.9 13.8 13.6 O Avg 13.5 15.2 11.6 12.8 12.0 13.1 10.9 10.2 10.8 9.1 10.7 10.3	201 178 164 Turn 169 218 171 201 202 195 219 195 239 230 Avg/G 15.06 13.63 12.94 12.75 12.50 11.98	12.6 11.1 10.3 10.6 13.6 10.7 12.5 13.8 12.5 12.2 13.7 12.2	-2.6 -3.3 Rat 1.2 1.1 1.0 0.9 0.8 0.8 0.7 0.7
9. 10. 11. 12. AS ## 1. 2. 3. 4. 5. 6. 7. 8 . 9. 10. 11. 12. OF ## 1. 2. 3. 4. 5. 6. 7. 8. 9. 10. 11. 12.	LSU Mississippi State Georgia SIST/TURNO Team Florida Georgia Kentucky Tennessee Vanderbilt Mississippi State Ole Miss Arkansas Alabama South Carolina LSU Auburn FENSIVE RE Team South Carolina Tennessee Auburn Florida Alabama Ole Miss Kentucky Georgia	16 16 16 16 16 16 16 16 16 16 16 16 16 1	239 221 2218 218 218 216 2216 223 210 175 163 164 171 164 NDS P 2 2 2 2 2 2 2 2 1 1 1 1 1 1 1 2 2 3 1 1 1 2 2 3 1 1 1 2 2 3 1 1 1 1	14.9 13.8 13.6 O Avg 13.5 15.2 11.6 12.8 12.0 13.1 10.9 10.2 10.8 9.1 10.3 9.1 10.3	201 178 164 Turn 169 218 171 201 200 195 219 195 239 230 Avg/G 15.06 13.63 12.94 12.75 11.94 11.84 11.69	12.6 11.1 10.3 10.6 13.6 10.7 12.5 13.8 12.5 12.2 13.7 12.2	-2.1 -3.3 -3.3 -3.3 -1.2 -1.1 -1.0 -0.8 -0.8 -0.8 -0.7 -0.7
9. 10. 11. 12. AS ## 1. 2. 3. 4. 5. 6. 7. 8. 9. 111. 2. 3. 4. 5. 6. 7. 8. 9. 112. OF ## 1. 2. 3. 4. 5. 6. 7. 8. 9.	LSU Mississippi State Georgia SIST/TURNO Team Florida Georgia Kentucky Tennessee Vanderbilt Mississippi State Ole Miss Arkansas Alabama South Carolina LSU Auburn FENSIVE RE Team South Carolina Tennessee Auburn Florida Alabama Ole Miss Kentucky Georgia LSU LSU	16 16 16 16 16 16 16 16 16 16 16 16 16 1	239 221 218 218 218 216 243 205 205 210 175 163 173 146 164 NDS 2 2 2 2 2 2 1 1 1 1 1 1 1 1 1 1 1 1 1	14.9 13.8 13.6 O Avg 13.5 15.2 11.6 12.8 12.0 13.1 10.9 10.2 10.8 9.1 10.7 10.3	201 178 169 218 171 201 200 195 219 195 230 Avg/6 15.06 13.63 12.94 12.75 12.50 11.94 11.88 11.68 11.69	12.6 11.1 10.3 10.6 13.6 10.7 12.5 13.8 12.5 12.2 13.7 12.2	-2.6 -3.3 Rat 1.2 1.1 1.0 0.9 0.8 0.8 0.7 0.7





Michael Sanchez came on strong at the end of the 2010-11 season and was a key contributor to several Arkansas wins.





Arkansas has played in Bud Walton Arena – The Basketball Palace of Mid-America - for 18 years and has drawn more than 4.9 million fans. In that time it has ranked among national attendance leaders every season and the Hogs have won 79 percent of its games.

When Arkansas joined the Southeastern Conference in August of 1990, then Razorback Athletic Director Frank Broyles knew the athletic facilities had to be upgraded to contend in America's most nationally competitive league.

His attention turned immediately to basketball. The Hogs were very successful, coming off a Final Four trip earlier that year, but had just a 9,000-seat home, Barnhill Arena.

One day, Bud Walton, co-founder of Walmart, visited Broyles and asked him what Arkansas needed most to be competitive in the SEC. Broyles mentioned the need for additional basketball seats and was asked by Walton what a new arena would cost. The figure \$30 million was discussed and Walton offered to pay half. From that visit, fabulous Bud Walton Arena was born.

Groundbreaking to grand opening was accomplished in a remarkable 18 months. The Razorbacks played in Bud Walton for the first time in November of 1993. Everything went perfectly during the first full year. Not only did Arkansas sell out the arena, the Razorbacks were unbeaten in their new home (16-0) and won the 1994 national championship.

The Hogs carry a 237-62 (.793) record into the 2011-12 season.

In 17 seasons, Arkansas has an all-time average attendance of 16,571 in Bud Walton Arena. Arkansas has ranked in the top 30 nationally in attendance every year in BWA, including a No. 29 ranking in 2011 with an average of 12,022 per game.

Entering the 2012 campaign, Arkansas has a combined mark of 541-156 in its last two homes for an outstanding home winning percentage of .776 over the last 54 years.

Bud Walton Arena houses a deluxe museum on the ground level that includes a tribute to Arkansas' 1994 NCAA championship and multiple Final Four appearances as well as the history of Razorback basketball, track and field, baseball, tennis and golf. Eye-catching displays on the concourse level salute recent Razorback highlights.

Enhancements prior to the 2009 season included the addition of courtside seating, electronic signage at the scorer's table, new retractable seats in the lower level, electronic ribbon boards along the bottom of the upper deck, replacing the Razorback on the court with the classic Razorback logo and opening up the student section by converting it from chairback seats to benches.

Eight suites were added prior to the 2008 season, raising the total to 47.

The Razorbacks received an expanded locker room in 2005, which includes a lounge with a spacious meeting area.

The 2004 season marked the debut of a new custom scoreboard in the shape of a basketball hoop. The board, 24 feet, three inches wide by 22 feet tall, features four video screens, each 12 feet, six inches wide by eight feet, 10 inches tall. An LED ring at the top is used to display game statistics.

As captivating as the displays, museum and championship banners are hanging from the arena floor's ceiling, the aspect of the facility demanding the most attention is spirit. Every game still produces an NCAA Tournament-type atmosphere with the exception of the crowd, which is anything but neutral.

According to Rosser International in Atlanta, when the arena was built, there were more seats in less space than in any such facility in the world. It's no wonder the noise level can be absolutely ear-splitting.

From pre-game to post-game, Bud Walton Arena is perfectly choreographed with the band, the spirit groups, the lighting system, the public address, the scoreboard and the team. Each game at Walton Arena is a rich experience leaving Razorback fans hungry for more.

BUD WALTON ARENA



Arkansas' Records at Home

Bud Walton Arena (1994-present)

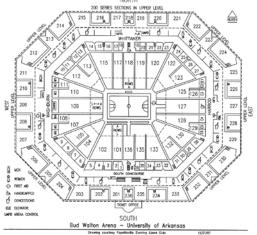
					top 30
Totals	237-62 (.793)	100-44 (.694)	4,954,917	16,571	18 years in
2011	15-3 (.833)	5-3 (.625)	216,398	12,022	29th
2010	12-9 (.571)	5-3 (.625)	276,821	13,182	25th
2009	12-6 (.667)	2-6 (.250)	288,781	16,043	11th
2008	15-1 (.938)	7-1 (.875)	274,360	17,148	8th
2007	13-3 (.813)	5-3 (.625)	267,520	16,720	9th
2006	15-1 (.938)	7-1 (.875)	239,336	14,958	12th
2005	13-3 (.813)	5-3 (.625)	252,608	15,788	9th
2004	10-6 (.625)	4-4 (.500)	236,676	14,792	13th
2003	8-8 (.563)	3-5 (.375)	236,638	14,790	14th
2002	11-5 (.688)	5-3 (.625)	241,033	15,065	13th
2001	16-2 (.889)	7-1 (.875)	292,057	16,225	9th
2000	9-5 (.643)	5-3 (.625)	249,300	17,807	6th
1999	14-2 (.875)	6-2 (.750)	292,704	18,294	5th
1998	15-0 (1.000)	8-0 (1.000)	291,089	19,406	4th
1997	15-3 (.833)	6-2 (.750)	329,540	18,308	5th*
1996	14-4 (.778)	6-2 (.750)	346,698	19,261	5th
1995	14-1 (.933)	7-1 (.875)	301,212	20,081	4th
1994	16-0 (1.000)	8-0 (1.000)	322,146	20,134	4th
Year	Record	SEC Record	Attendance	Average	National Rank
Duu .	Tuiton Inter	ia (i) i pic	ociic)		





The key contributor to Arkansas' world-class facility, Bud Walton.





BUD WALTON ARENA

HOME CROWDS OF 20,000 OR MORE

	A CEVE	ODDON HINTE	D. 4.000
	ATT.	<u>OPPONENT</u>	DATE
1.	20,320	Kentucky	1/26/97
2.	20,298	Auburn	2/24/99
	20,298	Kentucky	1/29/95
4.	20,275	Alabama	1/24/98
5.	20,274	Georgia	3/3/01
6.	20,272	Auburn	3/4/95
7.	20,270	Cincinnati	12/9/95
8.	20,268	Kentucky	1/29/05
	20,268	Alabama	1/24/95
10.	20,266	Kentucky	2/25/01
11.	20,264	LSU	1/31/95
12.	20,262	Alabama	2/16/94
13.	20,260	Memphis	2/9/95
14.	20,258	Missouri	12/6/97
	20,258	Ole Miss	2/18/95
16.	20,256	Missouri	12/5/95
17.	20,248	Ole Miss	2/5/98
	20,248	Alabama	2/28/96
19.	20,246	Vanderbilt	2/1/94
20.	20,242	Mississippi St.	1/11/95
20.	20,242	Auburn	2/21/98
	20,242	Tulsa	12/23/94
23.	20,230	Florida	2/12/94
23. 24.	20,230	Mississippi St.	3/5/94
25.	20,224	Tennessee	1/7/95
26.	20,214	Missouri	12/2/93
27.	20,212	Louisville	12/21/96
27.	20,208	Auburn	2/26/94
	20,208	LSU	1/11/94
30.	20,208	South Carolina	2/18/98
31.	20,202	Kentucky	2/10/90
32.	20,190	Georgia	2/25/97
33.	20,190	Providence	1/23/99
34.	20,184	Mississippi St.	2/13/99
34.	20,184	Delaware St.	12/11/93
36.	20,164	Georgia	1/16/99
30.	20,168	Montevallo	2/25/95
38.		Vanderbilt	
39.	20,164		2/7/98
	20,162	Mississippi St. LSU	1/20/96
40.	20,158	South Carolina	1/30/96
41.	20,118		1/22/94
42.	20,114	LSU	1/27/99
43.	20,104	Ole Miss	1/9/98
	20,104	LSU	1/11/97
1.0	20,104	Arizona	11/17/95
46.	20,102	Murray St.	12/10/94
47.	20,098	Texas Southern	12/28/93
48.	20,096	Ole Miss	1/5/94
49.	20,084	Jackson St.	12/18/93
50.	20,068	Tennessee	2/2/99
51.	20,048	Murray St.	11/29/93
52.	20,034	Montevallo	2/5/94
53.	20,018	Florida A&M	12/21/94
54.	20,014	Centenary	12/6/94
55.	20,008	SMU	1/3/94
56.	20,006	Memphis	2/1/97
57.	20,002	LaMonroe	11/15/95



The Tommy Boyer Hall of Champions (above) features displays dedicated to Arkansas' top teams and players while the concourse (below) includes displays commemorating big moments in Razorback history.



UA HOME GAME RECORDS

Most Individual Points: 51, Rotnei Clarke vs. Alcorn St., 11/13/10 Team: 166, vs. U.S. International, 12/9/89

Combined Teams: 267 (UA 166, U.S. International 101), 12/9/89

Most Individual Field Goals: 20, Dean Tolson vs. Texas A&M, 3/2/74 Team: 68, vs. U.S. International, 12/9/89

Combined Teams: 108 (UA 68, U.S. International 40), 12/9/89

Most Individual Field Goals Attempted: 36, Dean Tolson vs. Texas A&M, 3/2/74 **Team:** 101, vs. U.S. International, 12/9/89

Combined Teams: 201 (UA 97, Western Kentucky 104), 12/3/74

Most Individual Free Throws: 22, Martin Terry vs. Texas A&M, 1/22/72 Team: 55, vs. Rice, 2/5/72

Combined Teams: 96 (UA 55, Rice 41), 2/5/72

Most Individual Rebounds: 23, Nick Davis vs. Jackson St., 11/21/97 Team: 77, vs. Jackson St., 11/22/02

Combined Teams: 114 (UA 50, Western Kentucky 64), 2/3/74

BUD WALTON ARENA

UA Basketball Facilities

While the championship-caliber basketball and the sellout crowds are the most noticeable parts of Bud Walton Arena, what it offers to the basketball program on a daily basis is so much more.

From the spacious locker rooms and team meeting area to the artistically designed shower, Bud Walton provides top-notch accommodations for Arkansas players and coaches. Arkansas' locker room was expanded for the 2005 season and now includes a lounge with a big screen television and computer work stations. It also features a meeting area large enough to comfortably accommodate the entire team and staff.

Arkansas' basketball team utilizes a fully stocked weight room as well as top-notch training facilities.

Even the hallway leading to the basketball offices features a hardwood floor replica complete with court markings and logos.


Razorback basketball history is alive and well in the Tommy Boyer Hall of Champions and in displays on the concourse level. The Yvonne Richardson Great Moments Theater delivers Arkansas' rich history at the touch of a button.

Whether it's players preparing for the next game, fans reliving great moments of the past or crowds anticipating tip-off, one visit and you'll know why Bud Walton Arena is truly "The Basketball Palace of Mid-America."

Barnhill Arena (UA's home from 1958-93)

Dannin	. / 11 Olia (0 /1 0 11011	10 110111 1000 0	J ,
<u>Year</u>	Record	Conference	Avg. Att.
1958	9-2 (.818)	6-1 (.857)	NA
1959	5-4 (.556)	4-3 (.571)	NA
1960	7-4 (.636)	4-3 (.571)	NA
1961	8-2 (.800)	5-2 (.714)	NA
1962	7-3 (.700)	4-3 (.571)	NA
1963	6-3 (.667)	5-2 (.714)	NA
1964	6-5 (.545)	4-3 (.571)	NA
1965	5-5 (.500)	3-3 (.500)	NA
1966	9-1 (.900)	6-1 (.857)	NA
1967	3-5 (.375)	3-3 (.500)	NA
1968	5-4 (.556)	5-2 (.714)	NA
1969	5-5 (.500)	3-3 (.500)	NA
1970	3-4 (.429)	3-3 (.500)	NA
1971	3-11 (.214)	0-7 (.000)	NA
1972	7-4 (.636)	4-3 (.571)	NA
1973	9-5 (.643)	5-2 (.714)	NA
1974	8-4 (667)	5-2 (.714)	NA
1975	12-2 (.857)	7-0 (1.000)	NA
1976	11-1 (.917)	6-1 (.857)	NA
1977	11-0 (1.000)	7-0 (1.000)	NA
1978	12-0 (1.000)	7-0 (1.000)	6,305
1979	10-2 (.833)	6-2 (.750)	9,125
1980	12-0 (1.000)	8-0 (1.000)	9,129
1981	10-1 (.909)	7-1 (.875)	9,182
1982	11-0 (1.000)	8-0 (1.000)	9,198
1983	11-1 (.917)	7-1 (.875)	9,147
1984	11-0 (1.000)	8-0 (1.000)	8,840
1985	10-1 (.909)	7-1 (.875)	8,925
1986	4-7 (.364)	2-6 (.250)	8,641
1987	10-2 (.833)	6-2 (.750)	8,978





<u>Year</u>	Record	Conference	Avg. Att.
1988	11-1 (.917)	7-1 (.875)	8,725
1989	11-0 (1.000)	8-0 (1.000)	9,083
1990	10-1 (.909)	8-0 (1.000)	9,117
1991	13-1 (.929)	8-0 (1.000)	9,405
1992	10-1 (.909)	8-0 (1.000)	9,423
1993	9-2 (.818)	6-2 (.750)	9,435
Totals	304-94 (.764)	200-63 (.760)	8,916

Note: UA was a member of the Southwest Conference from 1924-91 and has been a member of the Southeastern Conference since 1992.

Note: Barnhill Arena's capacity was expanded from 5,000 to 6,200 in 1977 and to 9,000 in 1978.



The Razorbacks were 304-94 in 36 seasons in Barnhill Arena.

BUD WALTON ARENA RECORDS

ARKANSAS TEAM

Points: 137 vs. Troy State, 12/10/96

Field Goals Made: 57 vs. Troy State (57-99), 12/10/96 Field Goals Att.: 99 vs. Troy State (57-99), 12/10/96 Field-Goal Pct.: .623 vs. Jackson State (48-77), 11/22/96 **3-Pointers Made:** 21* vs. Troy State (21-37), 12/10/96 **3-Pointers Att.:** 54* vs. North Texas (19-54), 12/30/98

3-Point Pct. (Min. 15 att.): .667* vs. Western Carolina (14-21), 1999

Free Throw Made: 48 vs. Ole Miss (48-53), 1/17/04

Free Throw Att.: 53 vs. Ole Miss (48-53), 1/17/04; Northeastern Ill.(35 of 53), 11/16/97

Free-Throw Pct. (Min. 10 att.): .941 vs. LSU (16-17) 2/12/05

Offensive Rebounds: 30 vs. Alcorn State, 12/3/95; vs. Northeastern Ill., 11/16/97

Defensive Rebounds: 48 vs. Jackson State, 11/22/02 Total Rebounds: 77 vs. Jackson State, 11/22/02 Personal Fouls: 35 vs. Cincinnati, 12/9/95 Assists: 40 vs. Troy State, 12/10/96 Turnovers: 31 vs. Alcorn State, 12/3/95

Blocks: 18* vs. Missouri, 12/5/95 Steals: 26* vs. La-Monroe, 11/25/00

Points First Half: 71 vs. Alcorn State, 11/13/09 Points Second Half: 75 vs. Missouri, 12/2/93

OPPONENT TEAM

Points: 98, Ole Miss, 2/4/09; Alabama, 2/28/96

Field Goals Made: 34, Alabama (34-70), 1/29/09; Southeastern La. (34-69), 11/14/08; Jackson State (34-84), 12/18/93; Centenary (34-93), 12/6/94

Field Goals Att.: 93, Centenary (34-93), 12/6/94 Field-Goal Pct.: .596, South Carolina (31-52), 1/8/00 3-Pointers Made: 17, Florida (17-31), 1/14/98 3-Pointers Att.: 40, Jackson State (13-40), 11/21/97 3-Point Pct. (Min. 15 att.): .632, Texas St. (12-19), 12/6/05

Free Throws Made: 38, Missouri (38-47), 12/15/95 Free Throw Att.: 52, Ole Miss (32-52), 1/9/99

Free-Throw Pct. (Min. 10 att.): .929, Mississippi (13-14), 2/5/11

Offensive Rebounds: 28, LSU, 1/11/97 Defensive Rebounds: 34. LSU, 1/6/04 Total Rebounds: 55, Missouri, 12/15/95

Personal Fouls: 38, Northeastern Illinois, 11/16/97

Assists: 23, Vanderbilt, 2/7/98

Turnovers: 42, Bethune-Cookman, 12/2/97; Grambling, 12/31/00

Blocks: 12, Mississippi, 2/5/11 Steals: 18, Alcorn State, 12/3/95 Points First Half: 60, Alabama, 2/28/96

Points Second Half: 56, Jackson State, 11/30/94

ARKANSAS INDIVIDUAL

Points: 51, Rotnei Clarke vs. Alcorn State, 11/13/09

Field Goals Made: 15, Rotnei Clarke (15-21) vs. Alcorn State, 11/13/09 Field Goals Att.: 28, Pat Bradley (11-28) vs. North Texas, 12/30/98 Field-Goal Pct. (Min. 8 att.): 1.000* Lee Wilson (9-9) vs. Montevallo, 2/25/95 3-Pointers Made: 13*#, Rotnei Clarke (13-21) vs. Alcorn St., 11/13/09 3-Pointers Att.: 24*#, Pat Bradley (10-24) vs. North Texas, 12/30/98 **3-Point Pct.** (Min. 6 att.): 1.000, Patrick Beverley (6-6) vs. Auburn, 3/8/08 Free Throw Made: 17, Corliss Williamson (17-22) vs. Ole Miss, 2/18/95 Free Throw Att.: 22, Corliss Williamson (17-22) vs. Ole Miss, 2/18/95 Free-Throw Pct. (Min. 10 att.): 1.000*, Kareem Reid (14-14) vs. Memphis, 12/19/98; Julysses Nobles (10-10) vs. Auburn, 1/25/11

Offensive Rebounds: 12, Dionisio Gomez vs. Georgia, 1/18/03 (17 total) Defensive Rebounds: 15, Nick Davis vs. Jackson State, 11/21/97

Total Rebounds: 23*, Nick Davis vs. Jackson State, 11/21/97

Assists: 15*, Kareem Reid vs. Jackson State, 11/22/96; Dontell Jefferson vs. Portland St., 11/18/05

Turnovers: 8, Sonny Weems vs. Missouri, 11/28/07; Darian Townes vs. Tennessee, 2/24/07; Sunday Adebayo vs. Cincinnati, 12/9/95

Blocks: 10, Steven Hill vs. Texas St., 12/6/05

Steals: 8, Clint McDaniel vs. Florida A&M, 12/21/94

OPPONENT INDIVIDUAL

Points: 45, Jodie Meeks, Kentucky, 2/14/09

Field Goals Made: 17, Jodie Meeks (17-24), Kentucky, 2/24/09 Field Goals Att.: 29, Nate Driggers (13-29), Montevallo, 2/25/95 Field-Goal Pct. (Min. 8 att.): .889, Nazr Mohammed (8-9), Kentucky, 1/26/97 3-Pointers Made: 8, Aijay Foreman, Centenary (8-14), 12/6/94; Decarto Draper (8-13), Jackson State, 11/21/97; Joe Ervin, North Texas (8-14), 12/30/98

3-Pointers Att.: 14, Aijay Foreman, Centenary, 12/6/94; Joe Ervin, North Texas, 12/30/98

3-Point Pct. (Min. 6 att.): .714, Dan Cross (5-7), Florida, 2/12/94 Free Throw Made: 18, Jason Sutherland (18-20), Missouri, 12/5/95 Free Throw Att.: 20, Ansu Sesay (14-20), Ole Miss, 2/18/95; Jason Sutherland (18-20), Missouri, 12/5/95

Free-Throw Pct. (Min. 10 att.): .938, Erwin Dudley (15-16), Alabama, 2/5/03

Offensive Rebounds: 11, Sunday Adebayo, Memphis, 2/1/97 Defensive Rebounds: 14, Jaime Lloreda, LSU, 1/6/04 Total Rebounds: 18, Korvotney Barber, Auburn, 1/24/09

Assists: 12, Pertha Robinson, Georgia, 1/18/95

Turnovers: 12, Devin Gibson, Texas-San Antonio, 12/12/07

Blocks: 8, Reginald Buckner, Mississippi, 2/5/11

Steals: 8, Terry Conerway, Southwest Texas State, 12/21/02

MISCELLANEOUS

Won-Lost: 237-62 (.793)

Points (Avg.): Arkansas: 23,015 (76.9); Opponents: 19,018 (63.6) Most Combined Points: 215 vs. Centenary (Arkansas 121, Centenary 94) Longest Winning Streak: 30 games (Memphis 2/1/97-North Texas 12/30/98) Longest Losing Streak: 3 (three times, last: 11/24/09-11/29/09) Field Goals: Arkansas: 8,943-19,278 (.464); Opponents: 7,022-17,472 (.402) Arkansas 100-Point Games: 33, Last: Alcorn St. (130-68) 11/13/09

Arkansas 90-Point Games: 75 Opponent 100-Point Games: 0

Biggest Victory Margin: 68 vs. Montevallo (122-64), 2/5/94 Biggest Defeat Margin: 22 vs. Auburn (73-51), 1/24/09

Record vs. Ranked Teams: 29-19 Record vs. Top 10 Teams: 10-5 Record vs. Top Five Teams: 5-3

Last Ranked Team at BWA: No. 22 Kentucky, 2/23/11 (W 77-76, OT) Highest Ranked Team at BWA: No. 2 Kentucky, 2/19/03 (L 66-50);

No. 2 Auburn, 2/24/99 (W 104-88); No. 2 Texas, 1/5/10 (L 85-96)

Highest Attendance: 20,320 vs. Kentucky, 1/26/97

Lowest Attendance: 7,362 vs. Maryland-Eastern Shore, 1/2/01

* UA Record || # SEC Record



Arkansas beat No. 4 Oklahoma and No. 7 Texas in 2009 and hold a 10-5 record in Bud Walton Arena against teams ranked in the top 10.

Championships were a tradition at Arkansas long before the Razorbacks earned the national title in 1994. The '94 championship was the grandest of them all, but the NCAA trophy isn't exactly the only one on the shelf in the fabulous Bud Walton Arena museum.

In fact, Arkansas has made six trips to the NCAA Final Four. The Razorbacks have earned 30 bids to the NCAA Tournament.

In conference play, Arkansas has won 24 league championships with 22 coming in the Southwest Conference between 1926 and 1991. The Hogs won the Southeastern Conference crown in 1992, their first year in the league, after winning three straight SWC titles. The Hogs have also won seven league tournament crowns.

Since joining the SEC, Arkansas has been a dominant member. The Razorbacks won overall titles in 1992 and 1994, and Western Division titles in 1992, '93, '94 and '95, and won the tournament crown in 2000.

Arkansas has a long-standing tradition of winning in basketball. It started in the 1920s and has carried through to this time. Even though Arkansas didn't begin playing basketball until 1924, the Hogs won more SWC championships than any other school.

It didn't take long for the Hogs to have an impact on the SWC. Two years after starting the program, Arkansas won its first league crown. It was the first of five in a row. Francis Schmidt, Arkansas' first basketball coach, guided the Hogs to the 1926, '27, '28 and '29 titles. Chuck Bassett was the coach of the 1930 championship squad.

Wear Schoonover, Arkansas' first football All-American, captained the 1930 club. He earned All-SWC honors three times. In fact, the Razorbacks dominated the all-conference squads of the late 1920s. In 1928, Arkansas had four of the five All-SWC selections when Glen Rose, Tom Pickell, Gene Lambert Sr. and

RAZORBACK BASKETBALL HISTORY

Schoonover were named all-league. Rose was also the first Razor-back to earn All-America honors (1928), followed a year later by Pickell and Lambert.

The Hogs were loaded with all-conference talent during that time. Rose was a three-time All-SWC pick, as was Pickell.

Lambert and Rolla Adams made it twice, as did Milan Creighton.

From 1926 through 1929, Arkansas was a combined 60-5.

When Schmidt left Arkansas as coach, he went to league rival TCU and was tough to beat until the Razorbacks hired Rose as head coach.

He began another glorious run with a co-championship in 1935. The Hogs won SWC titles in '36, '38, '41 and '42. The 1936 Razorbacks almost represented the United States in the Olympics, winning four games in an Olympic playoff before losing to a team of all-stars from California in the semifinals of the tournament.


Jim Lee Howell, Ike Poole, Taft Moody, Don Lockard, Jack Robbins, Howard Hickey and Johnny Adams were the stars of their day. Adams was an All-American in 1941. He was Arkansas' fifth All-American but the last one UA would have until Ron Brewer made it in 1977.

From 1945 to 1950, Arkansas had four second-place finishes and shared the 1949 title. The Razorbacks then went through a mild recession before claiming a co-championship in 1958. By winning a playoff game against SMU, Arkansas qualified for the NCAA Tournament. It wasn't a pleasant experience. Oklahoma State, which featured Eddie Sutton as a player, downed the Hogs by 25, 65-40, and Oscar Robertson exploded for 58 points as the Hogs were drilled by Cincinnati, 97-62, in a consolation game.

As unpleasant as the tournament experience was, Arkansas would have loved to have gone back, but it didn't happen for 19 years. Not even Rose, who led the Hogs to the '58 title in his sec-



Scotty Thurman's clutch three-pointer with the shot clock winding down and 51 seconds left to play gave Arkansas a 73-70 lead in the 76-72 victory over Duke in the 1994 NCAA Championship game.



The 1944 Razorback men's basketball team.

ond stint as coach, could return Arkansas to glory. He retired following the 1966 season, but neither of his two successors, Duddy Waller or Lanny Van Eman, put a contender on the floor.

Van Eman did, however, bring excitement to the game. His teams regularly scored in the 80s and 90s at a time when the traditional powers played games in the 60s. Van Eman recruited Martin Terry from junior college and Terry set school single-season scoring records that still stand. He averaged 28.3 points per game as a senior. Even though he played only two seasons, Terry still ranks among Arkansas' top 20 all-time scorers.

Unfortunately, Van Eman's teams usually gave up more points than they scored. Twice in 1971, Arkansas scored 100 or more points and lost.

Van Eman's second club managed to win 16 games, but only five came in SWC play. Arkansas and Baylor, which paired for a thrilling 111-110 Baylor victory the year before, put on another wild show with the Razorbacks winning, 131-109, in Fayetteville, setting a league record for points scored by two teams in a conference game.

After the 1974 Hogs won just 10 games, Frank Broyles, newly appointed athletic director as well as an already established football coach, decided it was time to make a commitment to basketball. He turned things around by hiring Sutton.

Sutton caught the state's attention in his first season when the Razorbacks finished 17-9 and second in the SWC. By the time his second team finished its 19-9 campaign, construction workers were already renovating Barnhill Arena, a facility constructed in 1957.

The 1976 Hogs also featured the nucleus of what was to become one of the greatest teams in history. Ron Brewer and Marvin Delph were sophomores. Sidney Moncrief was a freshman and he quietly led the nation in field goal percentage (.665, 149-224), and Sutton knew he had something special.

With half of Barnhill's facelift completed before the 1977 season, a new wave of excitement swept through the entire state of Arkansas.

The Razorbacks blitzed through the SWC unbeaten, winning their first league title in 19 years. Brewer, Moncrief and Delph were the toast of the Ozarks. Arkansas finished 26-2 but lost in the first round of the NCAA Tournament when Moncrief fouled out, allowing Wake Forest to come from behind for a victory.

Expectations were high in 1978 and the Hogs didn't disappoint. For a week, the Razorbacks were even ranked No. 1 in the Associated Press poll. A loss at Houston after two victories earlier in the week dropped the Hogs from their position at the top.

Arkansas shared the SWC title with Texas, but was upset by Houston, again on a last-second shot at the SWC Tournament. Stunned, the Razorbacks returned home unsure of whether or not they would receive an at-large bid to the NCAA Tournament.

The Hogs got in and victories over Weber State and No. 2 UCLA thrust Arkansas into the regional finals. Brewer hit a long jumper with less than a minute to play and Jim Counce scored on a layup at the end to seal a 61-58 victory over Cal-Fullerton, sending the Hogs to the Final Four.

No. 1-ranked Kentucky ended Arkansas' dreams of a national title with a semifinal victory, but Brewer hit another of his patented buzzer shots in the third-place game, giving Arkansas a thrilling 71-69 victory over Notre Dame.

With All-American Brewer and the sleek-shooting Delph gone, Moncrief and Steve Schall were left to lead the 1979 Hogs. It was almost a repeat performance of 1978.

Moncrief was brilliant. He simply refused to allow his team to lose. After a brief midseason slump, Arkansas won 14 straight games, including two at the SWC Tournament and two in the NCAA Tournament. A victory over Louisville sent Arkansas into the Midwest Regional finals against No. 1-ranked Indiana State and superstar Larry Bird.

Arkansas could not stop Bird, but ISU could not contain Moncrief. In one of the greatest games in UA history, the Hogs suffered a 73-71 setback when a last-second Sycamore shot bounced twice and fell in. Arkansas finished 25-5 and the Moncrief era was history.

Sutton won three more SWC titles and left behind a legacy when his teams won 20 or more games nine years in a row. Arkansas played in the NCAA Tournament in each of those nine seasons, but never came close to returning to the Final Four. The Razorbacks even featured a team that had three future first-round NBA draft choices when Scott Hastings, Darrell Walker and Alvin Robertson played together. Joe Kleine, another future NBA product, redshirted that year (1982).

When Sutton left for Kentucky, Broyles turned a completely different direction when he hired Nolan Richardson. Richardson's teams were noted for defense, just as Sutton's were, but it was a different style of defense. Richardson's defense usually turned quickly to offense and his teams at Tulsa had led the nation in scoring.

Inheriting a group of players recruited to play at a slower pace, Richardson had to bite the bullet as his first season resulted in a 12-16 finish. Then he started recruiting. His second team won 19 games and his third was 21-9. His 1989 squad won Arkansas' first SWC title since 1982 and breezed through the league tournament. Arkansas set school scoring records and downed Loyola-Marymount in the first round of the NCAA Tournament before bowing to Louisville.




Joe Johnson led the Razorbacks to a pair of NCAA Tournaments and the 2000 SEC Tournament Championship.

By then, Richardson's style and players had converted Razorback fans. Barnhill Arena was hopping every time the Hogs played. It wouldn't have taken a Final Four appearance for the state to go nuts, but when the Razorbacks reached the 1990 Final Four, the state went crazy.

The Hogs were SWC champs again and dominated the SWC Tournament for the second consecutive year. Triumphs over Princeton, Dayton, North Carolina and Texas sent the Razorbacks into the Final Four. A loss to Duke in the semifinals ended the season at 30-5.

It nearly happened again in 1991. Arkansas won a school-record 34 games before falling to Kansas in the Southeast Regional finals. Arkansas ended its history in the Southwest Conference by winning the final three regular season and tournament championships.



A new era was launched in 1992 and the Razorbacks didn't miss a beat. Arkansas won the Southeastern Conference title with a 13-3 record. Included were two victo-

RAZORBACK BASKETBALL HISTORY

ries over Shaquille O'Neal-led LSU and a big win at Kentucky. The Todd Day-Lee Mayberry-Oliver Miller era ended with a 26-8 season and another trip to the NCAAs.

After winning the SEC's Western Division in '93 and pushing North Carolina to the limit in a Sweet 16 loss to the eventual national champions, Arkansas enjoyed its best season ever in 1994. UA won nearly everything possible. The Razorbacks were SEC champs, again sweeping LSU and winning at Kentucky, they made the school's fifth trip to the Final Four and completed their dream season by beating Arizona and Duke to win the national title.

A year later, Arkansas was No. 1 in all the preseason polls, but the Hogs stumbled early before making a late-season run. UA repeated as Western Division champion, then downed Texas Southern, Syracuse, Memphis and Virginia to earn its sixth Final Four appearance.

A win over North Carolina in the semifinals allowed the Hogs to advance to the finals, but it was UCLA's year as the Bruins beat Arkansas for the 1995 crown, 89-78.

With every starter gone from the back-to-back Final Four clubs, Arkansas was expected to struggle in 1996. Richardson, however, molded together a young team and the Hogs peaked late. Seeded 12th in the NCAA East Regional, UA beat Penn State

Memorable Cames

The history of Razorback basketball is filled with thrilling and even heart-stopping moments. The Final Four, conference championships and last-second, game-winning jumpers shape the memories of the "greatest" moments in Arkansas history. Following are 10 of those:

Corey Beck had 15 points, four assists and a team-high 10 rebounds in the championship game victory over Duke.

Arkansas

No. 2 ARKANSAS 76, No. 6 DUKE 72 NCAA Championship Game April 4, 1994, at Charlotte, N.C.

Despite UA's incredible basketball success through the years, the Razorbacks had never played for the national championship until their battle with Duke at the Charlotte Coliseum. The Hogs had been ranked No. 1 much of the year, but Duke had won two national titles in the three previous seasons and had defeated Arkansas in the 1990 Final Four at Denver.

Duke controlled the tempo in the first half and Corliss Williamson, who had been nearly unstoppable in the entire tournament, missed his first five shots for the Razorbacks. The Blue Devils led by as many as five points in the opening period, but Scotty Thurman drilled a late three-pointer to give UA a 34-33 halftime advantage.

Corey Beck hit a short jumper early in the second half to give the Hogs a 38-35 lead, but Duke scored 13 unanswered points and suddenly led 48-38 with 17:09 left. While the surge left Duke fans roaring their approval, it also sped up the tempo of the game. The Razorbacks trailed but actually had the Blue Devils right where they wanted them.

Playing at a quicker pace, Arkansas caught up in less than five minutes. When Al Dillard drilled a three with 8:08 remaining to give UA a five-point lead, it looked like momentum had swung to the Hogs for good. Duke fought back and tied the game at 65-65 and finally 70-all with 1:29 remaining. The Razorbacks took a timeout.

When Dwight Stewart fumbled a pass, he quickly passed it out to Thurman with the shot clock winding down. Thurman had no choice but to shoot. As his shot was narrowly clearing the outstretched hand of Antonio Lang, the shot clock hit zero. The shot, though, was true. It was a dagger to the hearts of the Blue Devils and surpassed U.S. Reed's halfcourt jumper against Louisville as the most famous shot in UA history.

Duke never recovered. Three free throws in the final seconds clinched the 76-72 victory that gave Arkansas the 1994 national championship.

Arkansas 76, Duke 72 Final Four • National Championship Game • April 4, 1994 Charlotte Coliseum • Charlotte, N.C. • Att.: 23,674

			Tot	-FG	2	.Pt			Dob	ounds								
##	Player		FG	FGA	FG	FGA	FT	FTA	OF	DE	Tot	PF	TP	Α	TO	BLK	S	М
<u>""</u> 21	Antonio I	ann *	6	9	0	0	3	3	3	2	5	5	15	3	5	1	0	- 10
33	Grant Hil		4	11	1	4	3	5	1	13	14	3	12	6	9	3	3	:
44	Cherokee		7	10	Ö	0	0	1	3	4	7	3	14	0	0	2	0	
5	Jeff Cap		6	16	2	6	Ö	Ö	1	4	5	3	14	4	6	0	1	3
20	Chris Col		4	11	4	8	Ö	0	Ö	Ö	0	1	12	1	1	1	1	
3	Marty Cl		1	6	0	2	1	2	1	0	1	2	3	3	2	0	0	1
52	Erik Mee		1	2	0	0	0	ō	3	4	7	1	2	Ô	0	0	0	1
-	TEAM	•	•	-	·	·	·	•	2	3	5	•	-	Ŭ	ŭ	Ŭ	ŭ	
	Totals		29	65	7	20	7	11	14	30	44	18	72	17	23	7	5	2
FG%		1st Half	- 15-3	9 484		2nd Ha	lf· 14.	34 .412	,	G	ame: .4	146		DEA	DBA	1		
	FG%	1st Half				2nd Ha					ame: .:				OUN			
	row%	1st Half				2nd Ha					ame: .6			1				
Arka	ınsas																	
			Tot	-FG	3-	-Pt			Reb	ounds								
##	Player		FG	FGA	FG	FGA	FT	FTA	OF	DE	Tot	PF	TP	Α	TO	BLK	S	Λ
23	Ken Biley		0	0	0	0	0	0	0	0	0	1	0	0	0	0	0	
34		'illiamson *		24	0	0	3	5	7	1	8	3	23	3	5	2	2	:
15	Dwight S		3	11	0	5	0	0	4	5	9	3	6	4	1	0	4	- 2
14	Corey Be		5	11	0	1	5	8	2	8	10	3	15	4	3	0	1	:
30	Scotty T		6	13	3	5	0	0	1	4	5	2	15	1	0	0	1	:
12	Clint Mcl		2	5	1	3	2	4	0	2	2	2	7	3	1	0	3	:
44	Darnell R		1	5	0	0	0	0	1	1	2	1	2	0	1	0	0	1
3	Al Dillard		1	5	1	4	1	2	1	0	1	1	4	0	0	0	0	
22	Davor Rii		0	1	0	0	0	0	0	0	0	0	0	0	0	1	0	
33	Lee Wilso	in	2	2	0	0	0	0	1	3	4	1	4	0	1	0	0	
_	TEAM				_				2	1	3					_		_
1	otals		30	77	5	18	11	19	19	25	44	17	76	15	12	3	11	2
FG%		1st Half	: 16-3	8 .421		2nd Ha	lf: 14-	39 .359)	G	ame: .3	390		DEA	DBA	.L		
3-Pt.	FG%	1st Half	: 2-5 .	400		2nd Ha	lf: 3-1	3 .231		G	ame: .2	278		REB	OUN	OS		
F Thi	ow%	1st Half	: 0-0 .	000		2nd Ha	lf: 11-	19 .579)	G	ame: .9	579		6				
		: None																

and Marquette to advance to the Sweet 16 before falling to top-ranked Massachusetts.

In 1997, Arkansas was forced to endure an NCAA inquiry, which proved fruitless, but it damaged the Hogs' recruiting. The streak of nine straight NCAA Tournament appearances ended but the Bud Walton Arena crowds were rejuvenated by three NIT games. Fans who never before had the opportunity to buy Razorback basketball tickets were able to attend and helped UA advance to the NIT semifinals in New York.

It was back to the NCAAs in 1998 as the Razorbacks, who got 10.4 points and an SEC-leading 9.8 rebounds per game from Nick Davis, won 24 games and reached the second round with a win over Nebraska.



Mike Anderson was named the 13th head coach in Arkansas history on March 23, 2011.

Arkansas 65, North Carolina 64

Feb. 12, 1984

Pine Bluff Convention Center • Pine Bluff, Ark. • Att.: 7.529

North Carolina	Tot	-FG	Reb	ounds								
## Player	FG	FGA	FT	FTA	Tot	PF	TP	Α	TO	BLK	S	MIN
14 Matt Doherty *	2	9	1	1	4	2	5	4	3	0	1	36
41 Sam Perkins *	5	10	7	8	11	3	17	0	1	0	0	34
42 Brad Daugherty	* 0	3	2	2	3	5	2	1	1	1	1	22
25 Steve Hale *	5	9	5	5	0	4	15	6	2	0	4	37
23 Michael Jordan *	9	15	3	5	1	2	21	1	4	0	0	35
24 Joe Wolf	0	1	2	2	1	2	2	0	0	0	0	21
22 Buzz Peterson	1	2	0	0	0	1	2	0	2	0	1	13
35 Dave Popson	0	0	0	0	0	1	0	0	0	0	0	2
TEAM					2							
Totals	22	49	20	23	22	20	64	12	13	1	7	200
FG% 1st F	lalf: 11-2	2 .500		2nd Ha	alf: 11-	27 .40	7	G	ame: .	449		DEADI
F Throw% 1st F	lalf: 12-1	3 .923		2nd Ha	alf: 8-10	008.0		G	ame: .	870		REBO
												2
Arkansas												
		-FG		ounds								
## Player	FG	FGA	FT	FTA	Tot	PF	TP	Α	TO	BLK	S	MIN
24 Charles Balentine		8	2	2	3	2	10	2	0	0	1	39
33 Leroy Sutton *	5	6	1	2	3	5	11	0	2	0	0	16
35 Joe Kleine *	5	12	10	10	10	2	20	0	3	1	1	39
14 Ricky Norton *	1	3	0	0	5	2	2	5	3	0	2	33
21 Alvin Robertson		7	3	6	2	4	9	10	3	0	2	34
12 Scott Rose	0	0	0	0	0	0	0	0	0	0	0	1
22 Robert Kitchen	0	0	0	0	0	1	0	0	1	0	0	5
54 Darryl Bedford	6	6	0	0	2	3	12	0	3	0	0	25
30 Mike Ratliff	0	0	1	2	0	0	1	0	1	0	0	4
52 Eric Poerscke	0	1	0	0	0	1	0	0	0	0	0	3
12 Robert Brannon	0	0	0	0	0	0	0	0	0	0	0	1
TEAM					1						_	
Totals	24	43	17	22	26	20	65	17	16	1	6	200
	lalf: 13-2				alf: 11-		7		ame: .			DEADI
F Throw% 1st F	lalf: 12-1	4 .857		2nd Ha	alf: 5-8	.635		G	ame: .	773		REBO
												4

Arkansas won its 10th straight NCAA Tournament first-round game in 1999 as Pat Bradley set school records for career three-point shooting (366-915, .400). Derek Hood recorded more double-doubles than anyone in UA history (18) and also led the league in rebounding (10.3), and Kareem Reid broke Mayberry's career record for assists (748).

UA also had one of the most unique weeks in its basketball history. The final two home games came over a five-day span against No. 5 Kentucky and No. 2 Auburn. Never before had Arkansas played two top 10 teams at home in the same week. Arkansas beat UK, 74-70, and topped Auburn, 104-88.

Following an up-and-down season in 2000, Arkansas won four games in four days, including wins over No. 16 Kentucky, No. 10 LSU and No. 23 Auburn to win the school's first SEC Tournament title. Brandon Dean was the MVP after averaging 15.2 points in the title run.



Charles Balentine's baseline jumper gave Arkansas a 65-64 victory over Michael Jordan and No. 1-ranked North Carolina in 1984.



ARKANSAS 65, No. 1 NORTH CAROLINA 64 Feb. 12, 1984, at Pine Bluff

North Carolina was 19-0 and ranked No. 1 nationally when the Tar Heels visited Pine Bluff. Arkansas was on its way to a second-place finish in the Southwest Conference and had defeated SMU in Dallas the day before.

Violent weather kept the Hogs from flying to Pine Bluff until the morning of the game, and the Razorbacks arrived in town two hours before the nationally televised contest.

If the Razorbacks were weary, they showed no signs of it. They defended North Carolina fiercely, holding the Tar Heels to 45 percent shooting. North Carolina had plenty of weapons. Michael Jordan, Sam Perkins and Brad Daugherty, all future NBA stars, were in the starting lineup along with Steve Hale, a guard from Tulsa whose second choice of schools was Arkansas.

The Hogs were armed with Joe Kleine and Alvin Robertson, but the unsung heroes were Darryl Bedford and Charles Balentine. Bedford, a freshman who had been a little used reserve, hit all six of his shots and scored 12 points. Balentine, of course, was the hero at the end.

A crowd of 7,529 was in a frenzy from the opening tipoff to the final buzzer. They watched Jordan score 21 points and Kleine answer with 20. Perkins had 17 and Hale 15. Leroy Sutton scored 11 points, Balentine 10 and Robertson nine for the Hogs.

North Carolina's largest lead of the first half was five points. UA led by as many as seven before taking a 38-34 advantage at the break. The second half was a nailbiter and the Tar Heels led by one with only seconds to play. Balentine drove the baseline and hit an eight-footer to give Arkansas the lead before UNC missed a buzzer shot.

Score by Periods North Carolina

The 2001 club rebounded from an 0-3 league start with a six-game winning streak late in the year to earn Arkansas' 13th NCAA Tournament appearance in 14 years and its 15th straight post-season tournament berth.


The Nolan Richardson era came to an end in 2002 when he was released from his contract. The Razorbacks dropped to 14-15, including a 13-14 mark under Richardson. Mike Anderson was 1-1 as interim head coach for the last two games of the season.

Stan Heath rebuilt the roster with recruiting classes ranked as high as No. 13 by Rivals.com in 2004 and No. 7 by Hoop Scoop in 2003. In 2005, the Razorbacks won the Paradise Jam tournament title and went 18-12.

In 2006, Heath had Arkansas back in the NCAA Tournament, going 22-10 behind honorable mention All-American Ronnie Brewer (18.4 ppg), All-SEC guard Jonathon Modica (16.1 ppg) and SEC Sixth Man of the Year Eric Ferguson (8.1 ppg).

Arkansas earned another NCAA bid in 2007. The Razorbacks won the Old Spice Classic, reached the finals of the SEC Tournament and recorded the 27th 20-win season in school history by finishing 21-14. Patrick Beverley (13.9 ppg, 4.5 rpg) was the SEC Newcomer and Freshman of the year, and Steven Hill (6.2 ppg, 2.8 blocks) the SEC Defensive Player of the Year.

Sidney Moncrief and Larry Bird put on a great show in the 1979 Midwest Regional Final.



Indiana St.

Indiana St. Arkansas Tot-FG

Rehounds

No. 1 INDIANA STATE 73, No. 5 ARKANSAS 71 NCAA Regional Final March 17, 1979, at Cincinnati, Ohio

A Final Four team in 1978, Arkansas was not expected to return in 1979 with the loss of Ron Brewer and Marvin Delph, two of the famed "Triplets." Sidney Moncrief, however, almost single-handedly pushed his team to greater heights than anyone expected.

Moncrief, senior Steve Schall and a cast of sophomores and freshmen put together a 14-game winning streak late in the year and arrived at the Midwest Regional finals ready to challenge No. 1-ranked and unbeaten Indiana State, and superstar Larry Bird. The stakes were a spot in the Final Four.

Bird was awesome. The Hogs simply could not stop him. With 9:22 left, he already had 27 points. Razorback Coach Eddie Sutton then made the ultimate gamble. He put the 6-4 Moncrief on the 6-9 Bird for the final seven minutes.

Bird scored just four more points. Moncrief, meanwhile, was almost as unstoppable as Bird had been. He finished with 24 points and eight rebounds, and had his team in a position to win late. Arkansas had the ball with 1:31 left and holding for the last shot with the score tied 71-71.

With 1:02 remaining, U.S. Reed tripped and was called for walking, giving the Sycamores the ball.

ISU held for the last shot, but could not get the ball to Bird, who was smothered by Moncrief. It was Bob Heaton who launched the shot with two seconds left and the Hogs watched helplessly as it hit both sides of the rim before dropping through, depriving the Hogs of a second straight trip to the Final Four.

RAZORBACK BASKETBALL HISTORY

John Pelphrey, an honorable mention All-American as a player at Kentucky, became head coach for the 2008 season. His background included playing for Eddie Sutton and Rick Pitino at Kentucky, and working as an assistant coach for Sutton at Oklahoma State, and Billy Donovan at Marshall and Florida.

Pelphrey's first Razorback team went 23-12, was 6-2 against ranked teams, reached the finals of the SEC Tournament and advanced to the second round of the NCAA Tournament with a win over No. 24 Indiana. Sonny Weems (15.0 ppg, 4.5 rpg) was first-team All-SEC and won the College Slam Dunk championship.

Pelphrey's second team, in 2009, was short on depth and experience. The Hogs finished 14-16, but had wins over No. 4 Oklahoma and No. 7 Texas, and won the Jim Thorpe Classic. He would lead the team for two more years, but failed to return the Razorbacks back to the NCAA Tournament.

On March 23, 2011, the Razorbacks ushered in a new (old) style of basketball with the hiring of longtime Razorback assistant Mike Anderson. Anderson left the program in 2002 when Richardson was let go and went on to highly successful stints at UAB and Missouri before returning to Arkansas. Anderson's first job was to retain a highly-touted recruiting class that ranked among the top 10 in the nation, which he did, and has brought a new mindset to the Razorback program.

Indiana St. 73, Arkansas 71 Midwest Regional • Elite Eight • March 17, 1979 Riverfront Coliseum • Cincinnati, Ohio • Att.: 17,166

		100		1100	ounus								
##P	layer	FG	FGA	FT	FTA	Tot	PF	TP	Α	TO	BLK	S	MIN
42	Alex Gilbert *	6	9	0	0	2	3	12	0	0	2	0	22
40	Brad Miley *	3	3	0	0	4	2	6	3	1	0	0	35
33	Larry Bird *	12	22	7	8	10	3	31	3	2	0	1	40
23	Steve Reed *	0	1	0	0	0	3	0	5	0	0	0	32
22	Carl Nicks *	5	11	3	4	0	4	13	3	3	0	0	33
30	Bob Heaton	4	5	0	0	1	0	8	0	0	0	0	16
44	Leroy Staley	1	4	1	3	3	1	3	0	1	0	1	22
	TEAM					0							
	Totals	31	55	11	15	20	16	73	14	7	2	2	200
FG%	1st Hali	f: 15-3	0.500		2nd Ha	lf: 16-:	25 .64	0	G	ame: .	564		DEADBALL
	row% 1st Hal				2nd Ha					ame: .			REBOUNDS
					2								
					_								
Ark	ansas												
		Tot		Reb	ounds								
##P	layer	FG	FGA	FT	FTA	Tot	PF	TP	Α	TO	BLK	S	MIN
20	Alan Zahn *	5	7	0	0	3	3	10	3	1	0	0	30
44	Scott Hastings *	3	7	4	4	3	2	10	3	3	0	0	40
30	Steve Schall *	6	7	0	2	4	4	12	2	1	0	0	40
24	U.S. Reed *	4	8	3	3	4	5	11	2	1	0	0	34
32	Sidney Moncrief *	10	16	4	4	8	2	24	2	3	0	0	40
40	Tony Brown	0	0	0	0	0	0	0	1	0	0	0	4
34	Mike Young	2	2	0	0	1	1	4	1	0	0	0	12
	TEAM					2							
	Totals	30	47	11	13	25	17	71	14	10	0	0	200
FG%	1st Hali	f: 16-2	5 .640		2nd Ha	lf: 14:	22 .63	6	G	ame: .	638		DEADBALL
F Th	row% 1st Half	f: 7-9 .	778		2nd Ha	lf: 4-4	1.000		G	ame: .	846		REBOUNDS
				0									
Tecl	hnical fouls: None												
Sco	re by Periods	1st	2n	d	Tota								

Arkenese in the Final Four

During Arkansas' long, illustrious basketball history, the Razorbacks have been to the NCAA Final Four six times.

The Hogs have earned 30 bids to the NCAA Tournament and made 29 appearances, missing the 1944 event due to a car accident prior to the first-round games.

Only eight schools in the entire country have been to the Final Four more than Arkansas, and only eight schools have earned more than UA's 30 NCAA Tournament bids. Among Southeastern Conference schools, only Kentucky has been to the NCAA Tournament more often. In fact, Arkansas, Kentucky, LSU, Georgia, Mississippi State and Florida are the only other league schools to reach the Final Four

It was tougher to get in the tournament in the early days, but it also took fewer games to win the title.

In the 1940s, only eight teams participated in the NCAA Tournament, which first became an event in 1939. Up to that point, the NIT was the top national post-season tournament. Twice in the '40s, the Razorbacks advanced to the Final Four.


The 1941 Hogs roared through the Southwest Conference with a 12-0 mark and carried a 19-2 record into the tournament. Arkansas downed Wyoming, 65-40, to reach the Final Four at Kansas City. Washington State handed the Razorbacks a 64-53 setback, meaning Arkansas and Pittsburgh tied for third since there was no third-place game.

UA returned in 1945, again to Kansas City. Arkansas was 16-8 entering the tournament but edged Oregon, 79-76, to reach the Final Four. Eventual national champion Oklahoma State, which Arkansas had defeated once earlier in the season, downed the Hogs and UA tied Ohio State for third place.

It took 33 years for Arkansas to return. In 1978, the Hogs were Southwest Conference champs and beat Weber State, second-ranked



Head coach Nolan Richardson and the 1994 national championship team returned to campus for a special ceremony in 2009.



Ron Brewer had 18 points while fellow "Triplets" Marvin Delph had 23 and Sidney Moncrief 21 as Arkansas beat No. 2 UCLA on the way to the 1978 Final Four.

Arkansas 74, UCLA 70
West Regional • Sweet 16 • March 16, 1978
University Arena • Albuquerque, N.M. • Att.: 17,750

UCL	.~	-		ъ.									
,,,,	DI.		-FG		ounds	. .	D.F.	т.		т.	DI I/		
##	Player	FG	FGA	FT	FTA	Tot	PF	TP	A	TO	BLK	S	MIN
24	David Greenwood *	8	13	1	4	4	5	17	2	2	2	1	39
35	James Wilkes *	3	5	0	0	0	5	6	1	1	0	1	21
31	Gig Sims *	0	1	0	0	4	2	0	1	1	1	0	13
22	Raymond Townsend		11	0	0	2	2	2	2	2	0	0	26
24	Roy Hamilton *	9	16	1	2	1	4	19	6	3	0	4	36
14	Brad Holland	5	8	0	0	0	2	8	2	1	0	0	20
32	Darrel Allums	6	7	0	2	10	4	12	0	2	0	1	27
50	Marvin Thomas	1	1	0	0	2	0	2	0	0	0	0	1
55	Kiki Vandeweghe	2	4	0	0	4	0	4	0	1	1	0	17
	TEAM			_	_	3						_	
	Totals	34	67	2	8	30	24	70	14	13	4	7	200
FG%	1st Half:	1/1 2	0 ENN		2nd He	If: 20-	00 E14	,	c	ame: .	E07		DEADBALI
	ırow% 1st Half:					III. 20·. If: 1-3		<u> </u>		ame: .			REBOUND
- 11	IIUW 70 ISL Hall.	1-0.	200		ZIIU Па	III. I·3	.ააა		u	anne	200		2
													_
Δrk	ansas												
		Tot	-FG	Reb	ounds								
##	Player	FG	FGA	FT	FTA	Tot	PF	TP	Α	TO	BLK	S	MIN
42	Jim Counce *	0	1	2	2	3	0	2	3	5	0	2	39
44	Marvin Delph *	11	14	1	1	10	2	23	0	3	0	1	40
30	Steve Schall *	4	7	0	0	2	4	8	1	2	1	2	20
10	Ron Brewer *	5	14	8	10	5	0	18	5	4	0	0	40
32	Sidney Moncrief *	7	13	7	13	11	2	21	1	1	1	0	39
20	Alan Zahn	1	1	0	0	2	3	2	1	1	0	0	21
24	U.S. Reed	0	0	0	2	0	0	0	0	0	0	0	1
	TEAM					3							
	Totals	28	50	18	28	36	12	74	11	16	2	5	200
FO 0/	4 . 11 17	10.0	0.000				450				-00		DEADDALL
FG%						If: 9-20				ame: .			DEADBALI
r Ih	row% 1st Half:	4.5.	RUU		2nd Ha	lf: 14-2	23 .608	5	G	ame: .	642		REBOUND
													3
Tecl	nnical fouls: None												

No. 5 ARKANSAS 74, No. 2 UCLA 70 NCAA Tournament Regional Semifinal • March 16, 1978 Albuquerque, N.M. • Att.: 17,750

It had been an incredible year for Arkansas. The Razorbacks repeated as Southwest Conference champs but had to nervously await an NCAA at-large bid when they were eliminated from the league tournament by Houston in the semifinals. The "Triplets," Ron Brewer, Sidney Moncrief and Marvin Delph, were the ringleaders of one of the greatest teams in school history.

Still, the Hogs were underdogs and a new kid on the NCAA block when they faced second-ranked UCLA in the third round at Albuquerque. David Greenwood was the leader of the Bruins, who weren't far removed from their incredible string of NCAA championships.

UCLA was stunned as Arkansas roared to a 40-22 lead that was cut to 42-29 by halftime. The Bruins didn't panic. They pressed the Hogs and took a 60-58 lead.

Brewer tied the game with two free throws, Steve Schall hit a short turnaround and Delph drilled a jump shot to put the Hogs back in front. By game's end the Razorbacks were going strong.

Delph sizzled by hitting 11 of his 14 shots, finishing with 23 points. Moncrief had 21 and Brewer 18. Greenwood finished with 17 for UCLA.

The victory moved the Razorbacks a step closer to their eventual trip to the Final Four.

Arkansas

Arkansas in the Final Four

1941 TIED FOR THIRD 1990 TIED FOR THIRD

1945 TIED FOR THIRD 1994 NATIONAL CHAMPION

1978 THIRD 1995 RUNNER-UP

U.S. Reed's midcourt buzzer-beater knocked off defending national champion Louisville in 1981 and was ranked by Sports Illustrated as the second-most historic event in college basketball behind North Carolina State's title game win over Houston in 1983.



No. 20 ARKANSAS 74, No. 12 LOUISVILLE 73 NCAA Tournament Second Round March 14, 1981, at Austin, Texas

Defending NCAA champion Louisville and Southwest Conference champion Arkansas clawed at each other for 39 minutes and 55 seconds in the second round of the NCAA Tournament and the scoreboard read Louisville 73, Arkansas 72 after Derek Smith's short jumper for the Cardinals.

The Razorbacks, who had led by six points with 2:13 left, called timeout. U.S. Reed took the inbounds pass and coolly dribbled to the midcourt area near the sideline. With a second left on the clock, he launched a desperation 49-footer. The only thing desperate after the shot was the look on the faces of the Louisville players as they watched the ball hit nothing but net.

Reed shook hands with everyone on the press table after hitting a shot that will live forever in the minds of Razorback fans. He finished with 19 points. Darrell Walker had 23 and the Hogs were still alive in the NCAA Tournament.



Lenzie Howell, who averaged 13.9 points a game for the year and was the NCAA Tournament Midwest Regional MVP, helped UA knock off Princeton, Dayton, North Carolina and Texas to reach the 1990 Final Four.

Arkansas 74, Louisville 73 Midwest Regional • Second Round • March 14, 1981 Frank Erwin Center • Austin, Texas • Att.: 8,523

		Tot	-FG	Rebo	unds								
##	Player	FG	FGA	FT	FTA	Tot	PF	TP	Α	TO	BLK	S	MIN
40	Tony Brown*	1	3	0	0	2	5	2	0	2	0	1	3
42	Keith Peterson *	2	4	4	6	6	3	8	0	2	0	1	39
44	Scott Hastings *	2	8	8	8	8	4	12	0	2	0	0	32
20	Darrell Walker *	9	15	5	7	4	3	23	3	1	0	2	40
24	U.S. Reed*	7	14	5	6	6	3	19	6	5	1	3	40
43	Greg Skulman	0	0	0	0	0	0	0	1	2	0	0	4
34	Mike Young	4	7	2	2	0	2	10	1	5	0	0	25
45	Carey Kelly	0	1	0	1	1	3	0	0	1	0	0	13
12	Brad Friess TEAM	0	0	0	0	0 7	0	0	0	0	0	0	4
	Totals	25	52	24	30	34	23	74	11	20	1	7	200
FG%	1st Half	: 15-3	4 .441		2nd Ha	alf: 10-	18 .55!	5	G	ame: .	480		DEADBALI
F Th	row% 1st Half	7-8	875		2nd Ha	alf: 17-2	22 .72	7	G	ame: .	800		REBOUND
													0
##	Player	FG	FGA	FT	FTA	Tot	PF	TP	Α	TO	BLK	S	MIN
43 22	Derek Smith * Rodney McCray *	5 4	9	0 3	0 5	7 5	4 5	10 11	5 2	6 1	1 0	1	35 25
33	Charles Jones *	4	4	2	4	3	3	10	0	1	4	0	31
აა		-			3	4	2	8	1	2	1	1	30
4	Lancactor Cordon *												
	Lancaster Gordon *	3	6	2		-	_		,	_	n	-	
5	Jerry Eaves *	3	11	3	5	4	2	9	3 n	8	0	1	35
5 21	Jerry Eaves * Scooter McCray	3	11 9	3 1	5 4	4	2	9 11	0	8	2	1 2	35 23
5 21 34	Jerry Eaves * Scooter McCray Roger Burkman	3 5 0	11 9 0	3 1 4	5 4 4	4 4 1	2 4 5	9 11 4	0	8 0 0	2	1 2 0	35 23 8
5 21 34 44	Jerry Eaves * Scooter McCray Roger Burkman Poncho Wright	3	11 9	3 1 4 6	5 4	4	2	9 11	0	8	2	1 2	35 23 8 10
5 21 34 44	Jerry Eaves * Scooter McCray Roger Burkman Poncho Wright Greg Deuser	3 5 0 2	11 9 0 5	3 1 4	5 4 4 6	4 4 1 0	2 4 5 1	9 11 4 10	0 0 1	8 0 0	2 0 0	1 2 0 2	35 23 8
5 21 34 44	Jerry Eaves * Scooter McCray Roger Burkman Poncho Wright	3 5 0 2	11 9 0 5	3 1 4 6	5 4 4 6	4 4 1 0	2 4 5 1	9 11 4 10	0 0 1	8 0 0	2 0 0	1 2 0 2 0	35 23 8 10
4 5 21 34 44 14	Jerry Eaves * Scooter McCray Roger Burkman Poncho Wright Greg Deuser TEAM Totals	3 5 0 2 0	11 9 0 5 1	3 1 4 6 0	5 4 4 6 0	4 4 1 0 0	2 4 5 1 0	9 11 4 10 0	0 0 1 1 1	8 0 0 1 1	2 0 0 0	1 2 0 2 0	35 23 8 10 3
5 21 34 44 14	Jerry Eaves * Scooter McCray Roger Burkman Poncho Wright Greg Deuser TEAM Totals	3 5 0 2 0 26 : 12-1	11 9 0 5 1 49 8 .667	3 1 4 6 0	5 4 4 6 0 31 2nd Ha	4 4 1 0 0 1 29	2 4 5 1 0 26	9 11 4 10 0 73	0 0 1 1 1 13	8 0 0 1 1	2 0 0 0 8	1 2 0 2 0	35 23 8 10 3
5 21 34 44 14 FG%	Jerry Eaves * Scooter McCray Roger Burkman Poncho Wright Greg Deuser TEAM Totals	3 5 0 2 0 26 : 12-1	11 9 0 5 1 49 8 .667	3 1 4 6 0	5 4 4 6 0 31 2nd Ha	4 4 1 0 0 1 29	2 4 5 1 0 26	9 11 4 10 0 73	0 0 1 1 1 13	8 0 0 1 1 20	2 0 0 0 8	1 2 0 2 0	35 23 8 10 3 200 DEADBALI REBOUND
5 21 34 44 14 FG% F Th	Jerry Eaves * Scooter McCray Roger Burkman Poncho Wright Greg Deuser TEAM Totals 1st Half arrow% 1st Half	3 5 0 2 0 26 : 12-1 : 9-15	11 9 0 5 1 49 8 .667 .600	3 1 4 6 0 21	5 4 4 6 0 31 2nd Ha 2nd Ha	4 4 1 0 0 1 29 alf: 14-3	2 4 5 1 0 26	9 11 4 10 0 73	0 0 1 1 1 13	8 0 0 1 1 20	2 0 0 0 8	1 2 0 2 0	35 23 8 10 3 200 DEADBALI REBOUND
5 21 34 44 14 F Th Tech	Jerry Eaves * Scooter McCray Roger Burkman Poncho Wright Greg Deuser TEAM Totals 1st Half arrow% 1st Half	3 5 0 2 0 26 : 12-1	11 9 0 5 1 49 8 .667	3 1 4 6 0 21	5 4 4 6 0 31 2nd Ha	4 4 1 0 0 1 29 alf: 14-3	2 4 5 1 0 26	9 11 4 10 0 73	0 0 1 1 1 13	8 0 0 1 1 20	2 0 0 0 8	1 2 0 2 0	35 23 8 10 3 200 DEADBAL REBOUND

UCLA and California-Fullerton to advance to the Final Four at St. Louis. Top-ranked Kentucky led by just one with two minutes to play and posted a 64-59 victory.

There was a third-place game and Ron Brewer hit a buzzer shot from the top of the circle to send the Razorbacks past Notre Dame, 71-69. Brewer had 20 points and Marvin Delph 21 in their final game as Razorbacks.

Nolan Richardson guided the Hogs to the Final Four in 1990, 1994 and '95.

In 1990, wins over Princeton, Dayton, North Carolina and Texas earned Arkansas a trip to Denver. UA was 30-4 heading into a semifinal showdown with Duke.

Richardson took his club to Denver a day early to adjust to the altitude, but the Hogs fell behind early in both halves and used plenty of adrenaline to catch up. UA led 69-62 with 10:38 remaining, but ran out of gas. Duke came back and won, 97-83, but also used most of its energy. The Blue Devils were beaten by Nevada-Las Vegas in the title game while UA tied Georgia Tech for third.

The ultimate came in 1994. The Hogs downed North Carolina A&T, Georgetown, Tulsa and Michigan to advance to the Final Four at Charlotte, N.C. The win over Arizona was Arkansas' first ever in the national semifinals and set up a clash with Duke.

With the score tied with less than a minute to play, a well-defended Scotty Thurman hit a three-pointer to lead the Razorbacks to a 76-72 victory and the national title.

With every starter from the championship squad returning, the Hogs were favored to return to the Final Four in 1995, and they did. Texas Southern, Syracuse, Memphis and Virginia were knocked off along the way to the Final Four at Seattle, but none of the wins came by more than six points.

Arkansas fell behind early but rallied to get by North Carolina in the semifinals. Playing in the NCAA championship game for the second straight year, Arkansas came up short in an 89-78 loss to UCLA.

Arkansas 106, LSU 92 (OT) March 4, 1992 Barnhill Arena • Fayetteville, Ark. • Att.: 9,518

						. , .							-				
LSU																	
		Tot	-FG	3	-Pt			Reb	ounds								
##	Player	FG	FGA	FG	FGA	FT	FTA	OF	DE	Tot	PF	TP	Α	TO	BLK	S	MIN
22	Clarence Ceasar *	6	15	3	8	0	0	2	6	8	5	15	6	2	1	3	37
24	Vernel Singleton *	6	8	1	1	10	11	5	2	7	5	23	1	2	0	0	37
33	Shaquille O'Neal *	9	17	0	0	3	5	5	9	14	3	21	0	2	2	0	42
4	Jamie Brandon *	5	10	2	4	0	0	2	1	3	3	12	8	3	0	0	44
10	Maurice Williamson *	6	11	4	5	1	2	0	0	0	3	17	4	2	Ō	2	34
43	Geert Hammink	0	0	0	0	0	0	0	1	1	0	0	1	1	Ō	0	3
25	Paul Marshall	0	2	0	2	0	0	0	0	0	1	0	1	0	0	1	11
5	Justin Anderson	1	5	1	4	1	2	1	0	1	2	4	2	1	0	0	15
32	Harold Boudreaux	0	0	0	0	0	0	0	0	0	0	0	0	0	Ō	0	1
11	Mike Hansen	0	0	0	0	0	0	0	0	0	0	0	0	1	0	0	1
	TEAM							2	0	2							
	Totals	33	68	11	24	15	20	17	19	36	22	92	23	14	3	6	225
FO0/	4 . 11 15		F F74				00 004				405		DE 4	DD 4			
FG%							33 .364			ame: .				DBAI			
	. FG% 1st Half:						0 .400			ame: .				OUNI	Jo		
F IN	row% 1st Half:	2-5 .	400		2na Ha	IIT: 13-	15 .867		G	ame: .	/50		3				
Arka	ansas																
		Tot	-FG	3	-Pt			Reb	ounds								
##	Player	FG	FGA	FG	FGA	FT	FTA	OF	DE	Tot	PF	TP	Α	TO	BLK	S	MIN
34	Roosevelt Wallace *	4	7	0	0	0	2	2	4	6	0	8	2	2	0	0	15
3	Warren Linn *	5	9	3	6	0	0	0	1	1	1	13	3	0	0	0	34
25	Oliver Miller *	4	6	0	1	2	4	3	7	10	4	10	2	2	3	3	41
10	Todd Day *	7	13	1	4	12	15	3	5	8	3	27	3	3	0	3	43
11	Lee Mayberry *	12	18	9	12	2	2	1	1	2	0	35	7	2	0	3	42
35	Isaiah Morris	1	4	0	0	0	0	0	0	0	1	2	0	0	0	0	9
21	Darrell Hawkins	4	7	0	0	3	3	0	0	0	3	11	0	1	0	0	28
23	Ken Biley	0	0	0	0	0	0	0	0	0	0	0	1	0	0	0	3
20	Robert Shepherd	0	0	0	0	0	0	0	0	0	0	0	1	0	0	0	8
12	Clint McDaniel	0	0	0	0	0	0	0	0	0	0	0	0	1	0	0	2
	TEAM							2	1	3							
1	Totals	37	64	13	23	19	26	11	19	30	12	106	19	11	3	9	225
FG%	1st Half:	1/1.2	0 /103		2nd Ha	If- 23.	35 .657		G	ame: .	578		DEV	DBAI			
	. FG% 1st Half:				2nd Ha				_	ame: .				OUNI			
	row% 1st Half:						3 .556 19 .895			ame: .			5	OUN	J0		
Tech	ınical fouls: None																
Scor LSU	e by Periods 1s		2n 36		<u> 0T</u> 5		Total 92										
LOU	0	1	31	,	3		92										



Marvin Delph averaged 18.0 points in two Final Four games in 1978.



Oliver Miller had 10 points, 10 rebounds, three blocked shots and three steals against the Tigers.



No. 7 ARKANSAS 106, No. 23 LSU 92 March 3, 1992, at Fayetteville

It was Arkansas' first year as a member of the Southeastern Conference. Earlier in the season, Todd Day had exploded for a career-high 43 points as the Razorbacks defeated LSU, 101-90, at Baton Rouge. The Tigers recovered from the defeat, though, and by the time they arrived at Barnhill Arena, they had tied the Hogs for the SEC lead.


LSU's first ever visit to Fayetteville would determine the SEC championship.

The Tigers started strong. Shaquille O'Neal did his best to quiet an overflow crowd of 9,518 with 11 points in the opening half as LSU roared to a 51-36 advantage. O'Neal, however, scored his last points with 11:37 remaining to give the Tigers a 69-58 lead before the Razorbacks charged back.

Lee Mayberry, who hit a then-school record nine three-point field goals and finished with 35 points, teamed with Day, who finished with 27, to bring the Hogs from behind. Mayberry's last three-pointer tied the game at 87-all and Oliver Miller blocked O'Neal's shot at the buzzer to force overtime.


Arkansas blitzed the Tigers, 19-5, in the extra period. Day scored nine points and Mayberry had four during that time. The victory sent Barnhill Arena into a frenzy and the Razorbacks on the way to their first SEC title.

The Zectoral Championship



Corey Beck averaged 12.0 points, 7.0 rebounds and 4.0 assists in earning Final Four all-tournament honors in 1994.

Lee Mayberry's deep three sent the game to overtime and Arkansas never looked back.



No. 3 ARKANSAS 103, TEXAS 96 Feb. 4, 1990, at Austin, Texas

Arkansas already had a two-game lead over Texas in the Southwest Conference when the Razorbacks invaded Austin for a nationally televised game.

The Hogs owned a four-game winning streak over the Longhorns, and it was a must-win situation for Texas. The Razorbacks led for most of the first half but Texas gained a five-point advantage midway through the second half. It was 77-72 'Horns when Todd Day fouled out for Arkansas 3:31 from the end.

Texas still led, 86-83, and had Travis Mays at the free throw line with 12 seconds left, but Mays missed the free throw and Lee Mayberry stunned the Texas crowd of more than 16,000 with a long three-pointer three seconds from the buzzer to send the game into overtime.

Arkansas made sure Texas never recovered. A three-pointer by Ernie Murry got the Hogs started and Mayberry's jumper at 3:20 put the Hogs in front to stay. Mayberry and Lenzie Howell each scored 23 points to offset 24 by Joey Wright, 23 by Mays and 22 by Lance Blanks. The victory gave Arkansas a three-game lead it never surrendered on its way to the SWC title.

Without a senior in the starting lineup, playing in the most palatial arena in college basketball with the President of the United States attending four games and led by a coach with a system that could not be drawn up on a blackboard, Arkansas vaulted into the elite of the elite when the Razorbacks won the 1994 NCAA championship.

Construction workers built Bud Walton Arena in record time and the 19,200-seat showcase dazzled fans and opponents as much as the Razorbacks did. Sellout crowds each time the doors were opened watched the Hogs go 16-0 at home. Only one game, the 84-83 victory over LSU, was decided by fewer than 10 points. UA won those 16 games by an average of 30 points.

UA blitzed Murray State, 93-67, in the Bud Walton Arena opener on Nov. 29, but the building was dedicated a few nights later when Missouri came to Fayetteville for an ESPN showcase game. The Dec. 2 game was decided in the first few minutes as Arkansas roared to a 120-68 victory over a Missouri club which went unbeaten in the Big Eight and came within one victory of reaching the Final Four.

Ranked No. 1 nationally for 10 weeks during the regular season, the Hogs lost only twice during the regular campaign. Alabama beat Arkansas, 66-64, in Tuscaloosa, and Mississippi State edged the Hogs, 72-71, in Starkville.

Sophomores Corliss Williamson and Scotty Thurman carried much of the load, and junior Corey Beck was the blue collar leader. When the Hogs had to score, they went inside to Williamson, who averaged 20.4 points per game. He shot .626 from the field and 70 percent at the free throw line.

Thurman, though, was the last-minute hero. His three-pointer with seven seconds left gave Arkansas a one-point victory at Tennessee. He hit another three in the last 30 seconds to lift the Hogs past LSU at Baton Rouge in overtime.

Beck did much of the dirty work, defending with tenacity and leading the team in assists. He and junior Clint McDaniel were probably the best defensive guards in college basketball. Head coach Nolan Richardson certainly thought so. McDaniel also provided perimeter firepower, as did junior Dwight Stewart, Arkansas' fifth starter who was more a forward than a center.

Arkansas 103, Texas 96 (OT)

Feb. 4, 1990 Erwin Center • Austin, Texas • Att.: 16,231

HIK	ansas																
	Tot-FG	3-PtF	Rebound														
##	Player	FG	FGA	FG	FGA	FT	FTA	OF	DE	Tot	PF	TP	Α	TO	BLK	S	MIN
10	Todd Day *	7	16	0	0	3	4	3	2	5	5	17	1	3	2	3	33
24	Lenzie Howell *	10	19	0	0	3	5	1	3	4	2	23	2	3	1	3	31
55	Mario Credit *	0	2	0	0	0	0	1	1	2	2	0	0	0	1	2	10
11	Lee Mayberry *	9	16	2	4	3	3	1	6	7	4	23	3	5	0	0	43
20	Arlyn Bowers *	0	4	0	1	2	2	0	1	1	3	2	0	0	0	0	11
14	Ernie Murry	3	6	2	3	1	1	1	3	4	2	9	2	0	0	2	18
21	Darrell Hawkins	1	2	0	0	0	0	0	1	1	0	2	0	2	0	0	6
22	Cannon Whitby	0	0	0	0	0	0	0	0	0	0	0	0	0	0	0	- 1
25	Oliver Miller	3	11	0	0	2	2	5	8	13	4	8	0	4	10	4	32
31	Ron Huery	4	7	0	0	7	9	0	3	3	4	15	4	-1	2	0	32
42	Larry Marks	2	3	0	0	0	0	0	0	0	0	4	0	0	0	0	8
	TEAM							1	4	5							
	Totals	39	86	4	8	21	26	13	32	45	26	103	12	18	16	14	225


FG% 1st Half: 18-38. 4/73 2nd Half: 21-48. 437 Game: .453 DEAD 3Pt. FG% 1st Half: 1-4 .250 2nd Half: 3-4 .750 Game: .500 REBO Throw% 1st Half: 7-9 .777 2nd Half: 1-4 17. 823 Game: .807 1	OUNDS
--	-------

Tot-FG	3-PtF	Rebounds														
Player	FG	FGA	FG	FGA	FT	FTA	OF	DE	Tot	PF	TP	Α	TO	BLK	S	MIN
Lance Blanks *	4	15	1	4	13	14	1	4	5	3	22	5	2	0	4	45
Locksley Collie *	4	14	0	0	7	12	9	7	16	5	15	1	4	0	0	38
Guillermo Myers *	5	8	0	0	0	1	6	7	13	4	10	0	2	3	1	36
Joey Wright *	7	15	3	6	7	7	2	4	6	3	24	4	9	0	1	44
Travis Mays *	9	23	3	9	2	3	2	8	10	4	23	1	6	1	2	45
Benford Williams	1	5	0	0	0	0	3	3	6	4	2	0	1	1	0	13
Courtney Jeans	0	0	0	0	0	0	0	1	1	0	0	0	1	0	0	2
George Muller	0	0	0	0	0	0	0	1	1	0	0	0	0	0	0	2
TEAM							0	2	2							
Fotals	30	80	7	19	29	37	23	37	60	23	96	11	25	5	8	225
	Player Lance Blanks * Locksley Collie * Guillermo Myers * Joey Wright * Travis Mays * Benford Williams Courtney Jeans George Muller	Player FG Lance Blanks * 4 Locksley Collie * 4 Guillermo Myers * 5 Joey Wright * 7 Travis Mays * 9 Benford Williams 1 1 Courtney Jeans 0 0 George Muller 0 0 TEAM 0	Player FG FGA Lance Blanks 4 15 Locksley Collie 4 14 Guillermo Myers 5 8 Joey Wright 7 15 Travis Mays 9 23 Benford Williams 1 5 Courtney Jeans 0 0 George Muller 0 0 TEAM 0 0	Player FG FGA FG Lance Blanks * 4 15 1 Locksley Collie * 4 14 0 Guillermo Myers * 5 8 0 Joey Wright * 7 15 3 Travis Mays * 9 23 3 Benford Williams 1 5 0 Courtney Jeans 0 0 0 George Muller 0 0 0 TEAM 0 0 0	Player FG FGA FG FGA Lance Blanks 4 15 1 4 Locksley Collie 4 14 0 0 Guillermo Myers 5 8 0 0 Joey Wright 7 15 3 6 Travis Mays 9 23 3 9 Benford Williams 1 5 0 0 Courtney Jeans 0 0 0 0 George Muller 0 0 0 0 TEAM 0 0 0 0	Player FG FGA FG FG FT Lance Blanks * 4 15 1 4 13 Locksley Collie * 4 14 0 0 0 0 Guillermo Myers * 5 8 0 0 0 0 Joey Wright * 7 15 3 6 7 Travis Mays * 9 23 3 9 2 Benford Williams 1 5 0 0 0 Courtney Jeans 0 0 0 0 0 George Muller 0 0 0 0 0 TEAM TEAM 0 0 0 0 0	Player FG FGA FG FGA FT FTA Lance Blanks * 4 15 1 4 13 14 Locksley Collie * 4 14 0 0 7 12 Guillermo Myers * 5 8 0 0 0 1 Joey Wright * 7 15 3 6 7 7 Travis Mays * 9 23 3 9 2 3 Benford Williams 1 5 0 0 0 0 Courtney Jeans 0 0 0 0 0 0 George Muller 0 0 0 0 0 0 TEAM 0 0 0 0 0 0	Player FG FGA FG FGA FT TR OF Lance Blanks * 4 15 1 4 13 14 1 12 9 9 12 9 9 12 9 9 11 6 3 6 7 7 12 9 9 23 3 9 2 2 2 2 2 8 0 0 0 0 0 3 2 2 2 2 8 9 2 3 2 2 2 2 8 0 0 0 0 0 0 3 2 2 2 8 9 2 3 2 2 2 8 9 2 3 3 9 2 3 3 2 3 3 9 2 3 3 9 2 3 3 2 3 3 9 2	Player FG FGA FG FGA FT FTA OF DE Lance Blanks * 4 15 1 4 13 1 1 4 Locksley Collie * 4 14 0 0 7 12 9 7 Guillermo Myers * 5 8 0 0 0 1 6 7 Joey Wright * 7 15 3 6 7 7 2 4 Travis Mays * 9 23 3 9 2 3 2 8 Benford Williams 1 5 0 0 0 0 3 3 Courtney Jeans 0 0 0 0 0 0 0 0 Eeerge Muller 0 0 0 0 0 0 0 0 0 0 0 0 0 0 0 0 0 0 0	Player	Player FG FGA FG FGA FT FTA 0F DE Tot PF Lance Blanks * 4 15 1 4 13 14 1 4 5 3 Locksley Collie * 4 14 0 0 7 12 9 7 16 5 Guillermo Myers * 5 8 0 0 0 1 6 7 13 4 Joey Wright * 7 15 3 6 7 7 2 4 6 3 Travis Mays * 9 23 3 9 2 3 2 8 10 4 Benford Williams 1 5 0 0 0 0 0 1 1 0 Courtney Jeans 0 0 0 0 0 0 1 1 1 0 Eeerge Muller 0 0 0 <td>Player FG FGA FG FGA FT FTA 0F Ue TP TP Lance Blanks * 4 15 1 4 13 14 1 4 5 3 2 Locksley Collie * 4 14 0 0 7 12 9 7 16 5 2 Guillermo Myers * 5 8 0 0 0 1 6 7 13 4 10 Joey Wright * 7 15 3 6 7 7 2 4 6 3 24 Travis Mays * 9 23 3 9 2 3 3 6 4 2 Benford Williams 1 5 0 0 0 0 3 3 6 4 2 Courtney Jeans 0 0 0 0 0 0 1 1 1 0 <</td> <td>Player FG FGA FG FGA FT FTA OF DE TO PF TP A Lance Blanks * 4 15 1 4 13 14 1 4 5 3 22 5 5 15 1 5 5 5 5 5 5 5 5 5 5 5 5 6 7 7 2 4 6 3 24 4 10 0 0 0 1 6 7 7 12 4 6 3 24 4 10 0 0 0 1 6 7 7 12 4 6 3 24 4 23 1 14 0</td> <td>Player FG FGA FG FGA FG FT FT QF UE TO PF TP A TO Lance Blanks * 4 15 1 4 13 14 1 4 5 3 2 5 2 Locksley Collie * 4 14 0 0 7 12 9 7 16 5 1 1 4 10 0 2 2 4 6 3 24 10 0 2 2 4 6 3 24 4 9 1 7 7 12 4 9 1 4 10 0 2 2 4 6 3 24 4 9 Travis Mays * 9 23 3 9 2 2 2 10 4 2 0 1 Benford Williams 1 5 0 0 0</td> <td>Player FG FGA FG FGA FG FGA FT FT DE Tot PF TP A TO BLK Lance Blanks* 4 15 1 4 13 14 1 5 3 22 5 2 0 Locksley Collie* 4 14 0 0 7 12 9 7 16 5 1 4 0 Guillermo Myers* 5 8 0 0 0 1 6 7 13 4 10 0 2 3 Joey Wright* 7 75 3 6 7 7 2 4 6 3 24 4 9 0 Travis Mays* 9 23 3 9 2 3 3 6 4 23 1 6 1 Benford Williams 1 5 0 0 0 0</td> <td>Player FG FGA FG FGA FG FGA FT FT DE Tot PF TP R TO BLK S Lance Blanks* 4 15 1 4 13 14 1 4 5 3 22 5 2 0</td>	Player FG FGA FG FGA FT FTA 0F Ue TP TP Lance Blanks * 4 15 1 4 13 14 1 4 5 3 2 Locksley Collie * 4 14 0 0 7 12 9 7 16 5 2 Guillermo Myers * 5 8 0 0 0 1 6 7 13 4 10 Joey Wright * 7 15 3 6 7 7 2 4 6 3 24 Travis Mays * 9 23 3 9 2 3 3 6 4 2 Benford Williams 1 5 0 0 0 0 3 3 6 4 2 Courtney Jeans 0 0 0 0 0 0 1 1 1 0 <	Player FG FGA FG FGA FT FTA OF DE TO PF TP A Lance Blanks * 4 15 1 4 13 14 1 4 5 3 22 5 5 15 1 5 5 5 5 5 5 5 5 5 5 5 5 6 7 7 2 4 6 3 24 4 10 0 0 0 1 6 7 7 12 4 6 3 24 4 10 0 0 0 1 6 7 7 12 4 6 3 24 4 23 1 14 0	Player FG FGA FG FGA FG FT FT QF UE TO PF TP A TO Lance Blanks * 4 15 1 4 13 14 1 4 5 3 2 5 2 Locksley Collie * 4 14 0 0 7 12 9 7 16 5 1 1 4 10 0 2 2 4 6 3 24 10 0 2 2 4 6 3 24 4 9 1 7 7 12 4 9 1 4 10 0 2 2 4 6 3 24 4 9 Travis Mays * 9 23 3 9 2 2 2 10 4 2 0 1 Benford Williams 1 5 0 0 0	Player FG FGA FG FGA FG FGA FT FT DE Tot PF TP A TO BLK Lance Blanks* 4 15 1 4 13 14 1 5 3 22 5 2 0 Locksley Collie* 4 14 0 0 7 12 9 7 16 5 1 4 0 Guillermo Myers* 5 8 0 0 0 1 6 7 13 4 10 0 2 3 Joey Wright* 7 75 3 6 7 7 2 4 6 3 24 4 9 0 Travis Mays* 9 23 3 9 2 3 3 6 4 23 1 6 1 Benford Williams 1 5 0 0 0 0	Player FG FGA FG FGA FG FGA FT FT DE Tot PF TP R TO BLK S Lance Blanks* 4 15 1 4 13 14 1 4 5 3 22 5 2 0

FG%	1st Half: 13-35 .371	2nd Half: 17-45 .378	Game: .375	DEADBALL
3-Pt. FG%	1st Half: 2-6 .333	2nd Half: 5-13 .385	Game: .368	REBOUNDS
F Throw%	1st Half: 12-14 857	2nd Half: 17-23 739	Game: 784	4

Technical fouls: None

Score by Periods	1st	2nd	OT	Tota
Arkansas	44	42	17	103
Texas	40	46	10	96



Corliss Williamson was named the Most Outstanding Player of the 1994 Final Four after averaging 26.0 points and 10.5 rebounds in Arkansas' two wins.

Arkansas 73, Houston 68 March 4, 1984 Barnhill Arena • Fayetteville, Ark. • Att.: 9,438

		Dai		AI CII	a • F	aye	itevi	iie,	HIK	. • ,	· · · · · ·	3,4	00
Hou	ston												
		Tot	-FG	Rebo	unds								
##	Player	FG	FGA	FT	FTA	Tot	PF	TP	Α	TO	BLK	S	MIN
3	Michael Young *	7	16	8	9	4	2	22	2	0	0	0	40
1	Rickie Winslow *	4	8	3	5	5	5	11	1	3	0	1	31
5	Akeem Olajuwon *	5	6	0	0	6	5	10	0	1	5	0	33
1	Alvin Franklin *	7	13	7	7	3	2	21	3	4	0	0	36
5	Reid Gettys *	1	3	0	0	1	4	2	3	2	0	0	23
3	Benny Anders	0	1	0	1	0	0	0	0	1	0	2	9
1	Derek Giles	0	1	0	0	1	2	0	2	0	1	2	11
5	Greg Anderson	1	2	0	0	3	1	2	0	1	0	0	13
5	Eric Dickens	0	0	0	0	1	1	0	0	0	0	0	4
	TEAM					2							
	Totals	25	50	18	22	26	22	68	11	12	6	5	200
G%	1st Half	: 16-2	3 .696		2nd Ha	lf: 9-2	7 .333		G	ame: .	500		DEADBAL
Th	row% 1st Half	: 4-7 .	571		2nd Ha	If: 14-	15 .933	3	G	ame: .	818		REBOUND
													2
	ansas												
rk	111000												
	211303	Tot		Rebo	unds								
#	Player	FG	FGA	FT	FTA	Tot	PF	TP	Α	TO	BLK	S	MIN
#	Player Leroy Sutton *	FG 4	FGA 6	FT O	FTA 0	4	4	8	0	0	0	0	36
# 3 4	Player	FG 4 8	FGA 6 13	FT 0 0	FTA O O	4	4 1	8 16	0 1	0	0	0	36 37
# 3 4 5	Player Leroy Sutton * Charles Balentine * Joe Kleine *	FG 4 8 6	6 13 10	FT 0 0 10	FTA 0 0 10	4 8 5	4 1 4	8 16 22	0 1 1	0 2 3	0 0 0	0 0	36 37 39
# 3 4 5 4	Player Leroy Sutton * Charles Balentine * Joe Kleine * Ricky Norton *	FG 4 8 6 6	6 13 10 10	FT 0 0 10 10 2	0 0 10 3	4 8 5 3	4 1 4 4	8 16 22 14	0 1 1 3	0 2 3 1	0 0 0 0	0 0 0 2	36 37 39 36
#	Player Leroy Sutton * Charles Balentine * Joe Kleine * Ricky Norton * Alvin Robertson *	FG 4 8 6 6 3	6 13 10 10 9	FT 0 0 10 10 2 7	FTA 0 0 10 3 9	4 8 5 3 4	4 1 4 4 4	8 16 22 14 13	0 1 1 3 9	0 2 3 1 4	0 0 0 0	0 0 0 2 1	36 37 39 36 38
# 3 4 5 4 1	Player Leroy Sutton * Charles Balentine * Joe Kleine * Ricky Norton *	FG 4 8 6 6	6 13 10 10	FT 0 0 10 2 7 0	0 0 10 3	4 8 5 3	4 1 4 4	8 16 22 14	0 1 1 3	0 2 3 1	0 0 0 0	0 0 0 2	36 37 39 36 38 4
# 3 4 5 4 1 4 0	Player Leroy Sutton * Charles Balentine * Joe Kleine * Ricky Norton * Alvin Robertson *	FG 4 8 6 6 3	FGA 6 13 10 10 9 2	FT 0 0 10 2 7 0 0	FTA 0 0 10 3 9 0 0	4 8 5 3 4	4 1 4 4 4	8 16 22 14 13 0	0 1 1 3 9 0	0 2 3 1 4 0	0 0 0 0 0	0 0 0 2 1 0	36 37 39 36 38 4 2
# 3 4 5 4 1 4 0 2	Player Leroy Sutton * Charles Balentine * Joe Kleine * Ricky Norton * Alvin Robertson * Darryl Bedford	FG 4 8 6 6 3 0	FGA 6 13 10 10 9 2 0 1	FT 0 0 10 2 7 0 0 0 0	FTA 0 0 10 3 9	4 8 5 3 4 0 0	4 1 4 4 4 1	8 16 22 14 13 0	0 1 1 3 9	0 2 3 1 4 0	0 0 0 0 0	0 0 0 2 1	36 37 39 36 38 4 2
# 3 4 5 4 1 4 0 2	Player Leroy Sutton * Charles Balentine * Joe Kleine * Ricky Norton * Alvin Robertson * Darryl Bedford Mike Ratliff Robert Kitchen Scott Rose	FG 4 8 6 6 3 0 0	FGA 6 13 10 10 9 2	FT 0 0 10 2 7 0 0	FTA 0 0 10 3 9 0 0	4 8 5 3 4 0	4 1 4 4 4 1 2	8 16 22 14 13 0	0 1 1 3 9 0	0 2 3 1 4 0	0 0 0 0 0	0 0 0 2 1 0	36 37 39 36 38 4 2
3 4 5 4 1 4 0 2 2	Player Leroy Sutton * Charles Balentine * Joe Kleine * Ricky Norton * Alvin Robertson * Darryl Bedford Mike Ratliff Robert Kitchen	FG 4 8 6 6 3 0 0 0 0	FGA 6 13 10 10 9 2 0 1	FT 0 0 10 2 7 0 0 0 0	FTA 0 0 10 3 9 0 0	4 8 5 3 4 0 0	4 1 4 4 4 1 2	8 16 22 14 13 0 0	0 1 1 3 9 0 0	0 2 3 1 4 0 1	0 0 0 0 0 0	0 0 0 2 1 0 0	36 37 39 36 38 4 2 2 2
# 3 4 5 4 1 1 4 0 2 2 1 3	Player Leroy Sutton ** Charles Balentine ** Joe Kleine ** Ricky Norton ** Alvin Robertson ** Darryl Bedford Mike Ratliff Robert Kitchen Scott Rose Jimmy Dykes Kennan DeBose	FG 4 8 6 6 3 0 0 0 0 0	FGA 6 13 10 10 9 2 0 1	FT 0 0 10 2 7 0 0 0 0 0 0	FTA 0 0 10 3 9 0 0 0 0 0 0	4 8 5 3 4 0 0 0 0	4 1 4 4 4 1 2 0	8 16 22 14 13 0 0	0 1 1 3 9 0 0 1	0 2 3 1 4 0 1 0	0 0 0 0 0 0	0 0 0 2 1 0 0	36 37 39 36 38 4 2 2 2 1
# 3 4 5 4 1 1 4 0 2 2 1 3	Player Leroy Sutton * Charles Balentine * Joe Kleine * Ricky Norton * Alvin Robertson * Darryl Bedford Mike Ratliff Robert Kitchen Scott Rose Jimmy Dykes	FG 4 8 6 6 3 0 0 0 0 0 0 0	FGA 6 13 10 10 9 2 0 1 0 0	FT 0 0 10 2 7 0 0 0 0 0 0 0	FTA 0 0 10 3 9 0 0 0 0 0 0	4 8 5 3 4 0 0 0 0	4 1 4 4 4 1 2 0 0	8 16 22 14 13 0 0 0	0 1 1 3 9 0 0 1 0	0 2 3 1 4 0 1 0 1	0 0 0 0 0 0 0	0 0 0 2 1 0 0 0	36 37 39 36 38 4 2 2 2
# 3 4 5 4 1 6 1 2 2 1 3 2 2 1 3 2 2 1 3 2 1 3 2 1 3 2 1 3 2 1 3 2 1 3 2 1 3 2 1 3 2 1 3 2 1 3 2 1 3 2 1 3 2 1 3 2 1 3 2 1 3 2 3 2	Player Leroy Sutton ** Charles Balentine ** Joe Kleine ** Ricky Norton ** Alvin Robertson ** Darryl Bedford Mike Ratliff Robert Kitchen Scott Rose Jimmy Dykes Kennan DeBose	FG 4 8 6 6 3 0 0 0 0 0 0 0 0	FGA 6 13 10 10 9 2 0 1 0 0 0	FT 0 0 10 2 7 0 0 0 0 0 0 0 0 0	FTA 0 0 10 3 9 0 0 0 0 0 0 0	4 8 5 3 4 0 0 0 0	4 1 4 4 4 1 2 0 0 0	8 16 22 14 13 0 0 0 0	0 1 1 3 9 0 0 1 0 0	0 2 3 1 4 0 1 0 1 0	0 0 0 0 0 0 0	0 0 0 2 1 0 0 0	36 37 39 36 38 4 2 2 2 1
# 3 4 5 4 1 6 1 2 2 1 3 2 2 1 3 2 2 1 3 2 1 3 2 1 3 2 1 3 2 1 3 2 1 3 2 1 3 2 1 3 2 1 3 2 1 3 2 1 3 2 1 3 2 1 3 2 1 3 2 1 3 2 3 2	Player Leroy Sutton ** Charles Balentine ** Joe Kleine ** Ricky Norton ** Alvin Robertson ** Darryl Bedford Mike Ratliff Robert Kitchen Scott Rose Jimmy Dykes Kennan DeBose Eric Poerschke	FG 4 8 6 6 3 0 0 0 0 0 0 0 0 0 0 0	FGA 6 13 10 10 9 2 0 1 0 0 0 0	FT 0 0 110 2 7 0 0 0 0 0 0 0 0 0 0	FTA 0 0 10 3 9 0 0 0 0 0 0 0 0 0 0 0 0 0 0 0 0 0	4 8 5 3 4 0 0 0 0 0	4 1 4 4 4 1 2 0 0 0	8 16 22 14 13 0 0 0 0	0 1 1 3 9 0 0 1 0 0	0 2 3 1 4 0 1 0 1 0 0	0 0 0 0 0 0 0	0 0 0 2 1 0 0 0 0	36 37 39 36 38 4 2 2 2 1 1
# 3 4 5 4 1 4 0 2 1 3 2	Player Leroy Sutton * Charles Balentine * Joe Kleine * Ricky Norton * Alvin Robertson * Darryl Bedford Mike Ratliff Robert Kitchen Scott Rose Jimmy Dykes Kennan DeBose Eric Poerschke Jay Crane	FG 4 8 6 6 3 0 0 0 0 0 0 0 0 0 0 0	FGA 6 13 10 10 9 2 0 1 0 0 0 0	FT 0 0 110 2 7 0 0 0 0 0 0 0 0 0 0	FTA 0 0 10 3 9 0 0 0 0 0 0 0 0 0 0 0 0 0 0 0 0 0	4 8 5 3 4 0 0 0 0 0 0	4 1 4 4 4 1 2 0 0 0	8 16 22 14 13 0 0 0 0	0 1 1 3 9 0 0 1 0 0	0 2 3 1 4 0 1 0 1 0 0	0 0 0 0 0 0 0	0 0 0 2 1 0 0 0 0	36 37 39 36 38 4 2 2 2 1 1
# 3 4 5 4 1 6 1 6 1 1 3 1 3 1 3 1 4 1 3 1 3 1 3 1 4 1 3 1 3	Player Leroy Sutton ** Charles Balentine ** Joe Kleine ** Ricky Norton ** Alvin Robertson ** Darryl Bedford Mike Ratliff Robert Kitchen Scott Rose Jimmy Dykes Kennan DeBose Eric Poerschke Jay Crane TEAM Totals	FG 4 8 6 6 6 3 0 0 0 0 0 0 0 0 0 0 0 0 0 0 0 0	FGA 6 13 10 10 9 2 0 1 0 0 0 51 9.586	FT 0 0 10 2 7 0 0 0 0 0 0 0 0 0 0 0	FTA 0 0 10 3 9 0 0 0 0 0 0 0 22	4 8 5 3 4 0 0 0 0 0 0 0 1 25	4 1 4 4 1 2 0 0 0 0 0 0	8 16 22 14 13 0 0 0 0 0 0 0	0 1 1 3 9 0 0 0 1 0 0 0 0 0	0 2 3 1 4 0 1 0 1 0 0	0 0 0 0 0 0 0 0	0 0 0 2 1 0 0 0 0 0	36 37 39 36 38 4 2 2 2 1 1 1
# 3 4 5 4 1 6 1 6 1 1 3 1 3 1 3 1 4 1 3 1 3 1 3 1 4 1 3 1 3	Player Leroy Sutton * Charles Balentine * Joe Kleine * Ricky Norton * Alvin Robertson * Darryl Bedford Mike Ratliff Robert Kitchen Scott Rose Jimmy Dykes Kennan DeBose Eric Poerschke Jay Crane TEAM Totals	FG 4 8 6 6 6 3 0 0 0 0 0 0 0 0 0 0 0 0 0 0 0 0	FGA 6 13 10 10 9 2 0 1 0 0 0 51 9.586	FT 0 0 10 2 7 0 0 0 0 0 0 0 0 0 0 0	FTA 0 0 10 3 9 0 0 0 0 0 0 0 22	4 8 5 3 4 0 0 0 0 0 0 0 0 1 25	4 1 4 4 1 2 0 0 0 0 0 0	8 16 22 14 13 0 0 0 0 0 0 0	0 1 1 3 9 0 0 0 1 0 0 0 0 0	0 2 3 1 4 0 1 0 0 1 0 0 0 0	0 0 0 0 0 0 0 0 0 0	0 0 0 2 1 0 0 0 0 0	36 37 39 36 38 4 2 2 1 1 1 1 1

Richardson used a deep bench to guide the Hogs to a 24-2 regular season finish. Al Dillard brought instant offense into any contest with his incredible three-point shooting range. He was Arkansas' third-leading scorer behind Williamson and Thurman (15.9 ppg) with an 8.9 average even though he played just more than 12 minutes a game. Roger Crawford, one of only two seniors on the squad, also brought instant firepower off the bench, but he was injured early in the NCAA Tournament run and was not available for the Final Four.

In his honor, UA players wore a No. 31 patch on their jerseys.

Freshmen Darnell Robinson and Lee Wilson, a pair of 6-11 centers, gave the Hogs size they didn't have in 1993 when they won 22 games and reached the Sweet 16 before falling to eventual national champion North Carolina. Senior Ken Biley and junior Elmer Martin also made significant contributions.

When President Bill Clinton visited Bud Walton Arena for a Dec. 28 blowout of Texas Southern, no one realized it would be a preview of later visits to the NCAA Tournament. The nation's most recognizable Razorback fan later appeared on the cover of Sports Illustrated wearing sweats presented by Richardson.

A 13-game winning streak was snapped by Kentucky in the SEC Tournament, but the Razorbacks were still seeded first in the Midwest Regional at Oklahoma City. Williamson scored 24 points and had seven rebounds in a 94-79 first-round victory over North Carolina A&T. He followed with 21 points and Robinson, making a surprise start, added 13 in the 85-73 second-round win over Georgetown.

Earlier in the year, Tulsa gave Arkansas a scare before the Hogs won in overtime, 93-91, in Tulsa. The Golden Hurricane surprised UCLA and Oklahoma State to reach the Sweet 16 with UA in Dallas. This one was no contest as Williamson and Thurman scored 21 each, and McDaniel 19 in a 103-84 victory.

Michigan was Arkansas' regional final foe and the Hogs could not contain Juwan Howard, but neither could the Wolverines handle Thur-

man. With Williamson smothered by Michigan's inside defense and held to 12 points, Thurman tossed in 20 as UA reached the Final Four with a 76-68 win attended by President Clinton.



Joe Kleine scored 22 points, forced Hakeem Olajuwon to foul out and the Hogs beat No. 2 Houston in 1984.

No. 12 ARKANSAS 73, No. 2 HOUSTON 68 March 4, 1984, at Fayetteville

Hakeem Olajuwon and Houston were on their way to their third consecutive Final Four, they were ranked second nationally and hadn't lost a Southwest Conference game in two years. The Cougars had gone 16-0 in 1983 and were 15-0 going into the regular season finale at Barnhill Arena.

Arkansas was outstanding as well. The Hogs already had upset topranked North Carolina at Pine Bluff, but at 13-2 couldn't catch Houston in the SWC standings. No one in the overflow crowd of 9,438 cared as they watched a terrific contest showcased by national television.

Olajuwon was held to 10 points before fouling out, but Michael Young picked up the slack with 22 and Alvin Franklin earned 21. They weren't as hot as the Hogs, though. Joe Kleine, whose inside power put Olajuwon in foul trouble, scored 22 points, hitting all 10 of his free throws. Charles Balentine added 16, Ricky Norton 14 and Alvin Robertson 13 points and nine assists.

Houston led at the half but saw its hopes dim when Olajuwon drew his fourth and fifth fouls in a 38-second span six minutes from the end while trying to stop Kleine inside. Kleine hit all four free throws and the Hogs had a huge victory.

Score by Periods Houston By the time the Hogs arrived at Charlotte, N.C., they were a confident bunch. They also had been somehow convinced by Richardson that they were not nationally respected, even though they had been ranked No. 1. Arizona was the semifinal opponent and the Wildcat guards, Damon Stoudamire and Khalid Reeves, were billed as the top offensive guards in the nation.

Beck and McDaniel were motivated to the hilt and smothered them. They combined to hit just 11 of their 43 shots, including just two of 22 three-point attempts. Williamson scored 29 points and grabbed 13 rebounds, and the Hogs advanced to the championship game with a 91-82 victory.

An entire state stood still on April 4, 1994. Arkansas fans who could not be there (more than 3,000 made the trip to Charlotte) watched and listened in every corner of the state. President Clinton was there again, and so was Duke, the 1991 and '92 national champion.

After an airtight first half that ended with Arkansas holding a 34-33 lead, Duke jumped out to a 10-point advantage in the first three minutes of the second half. However, the pace of the game picked up during the run and it never slowed down. The Razorbacks took advantage and were even with the Devils less than five minutes later.

When Arkansas built a 70-65 lead late in the contest, it looked safe,

but Grant Hill's three tied the game with 1:29 remaining.

Although Williamson finished with 23 points, there was no doubt



who would take the next shot for UA. Thurman launched a high-arching three-point attempt with only seconds left on the shot clock. The shot fell with 51 seconds left and when it settled through the net, the outcome had been determined. A pair of free throws by McDaniel and another by Dillard sealed Duke's fate, 76-72.

Once the national championship belonged to the Hogs, an entire state celebrated. President Clinton embraced Richardson on the court and later officially honored the Razorbacks at the White House.

The 1994 NCAA championship trophy is on display at Bud Walton Arena.

Following a win over No. 5 Kentucky five days earlier, Kareem Reid's 10 points and 10 assists helped the Razorbacks knock off second-ranked Auburn, which came in 25-1, in 1999.

ARKANSAS 104, No. 2 AUBURN 88 Feb. 24, 1999, at Fayetteville

Auburn hadn't won a Southeastern Conference championship in 39 years but already had clinched the title and was ranked second nationally with a 25-1 record when the Tigers came to Bud Walton Arena for Arkansas' regular season home finale.

The Razorbacks had stunned fifth-ranked Kentucky four days earlier and believed a win over Auburn would clinch a spot in the NCAA Tournament.

It was an emotional evening before the game started. Seniors Derek Hood, Pat Bradley and Kareem Reid, record-setters who persevered through four sometimes-difficult seasons, were introduced to the Bud Walton fans for the final time.

Arkansas' fans created the noisiest environment Coach Nolan Richardson, his players and long-time followers of the program could ever remember. An overflow crowd of 20,298 nearly shook the building with an incredible level of exhortation. Not a player or coach on either side completed an interview without mentioning the crowd.

The game itself was airtight throughout the first half. The Hogs surged ahead by 10 points twice but a last second three-pointer by Tiger star Chris Porter carved the advantage to four by intermission. It was a one-point game with 16:26 left but a rebound basket by Hood spurred the Razorbacks to a 30-10 run that left Auburn in shock. Both teams were quick, but the Tigers must have thought there were more than five Hogs on the floor as the noise pushed Arkansas beyond its highest previous performance level of the campaign.

When it was over, the Razorbacks had a 16-point victory and a spot secured in the NCAA Tournament. Bradley hit five three-pointers and finished with 23 points. Hood had 18 points and 13 rebounds. Reid earned 10 points and 10 assists. Junior Chris Walker added 21 points.

It was Arkansas' finest execution of the season and the entire state was buzzing about the contest long after the season was concluded.

RAZORBACK BASKETBALL HISTORY



Dwight Stewart had six points, nine rebounds, four assists and four steals in the 1994 national championship game victory over Duke.

Arkansas 104, Auburn 88 Feb. 24, 1999

Bud Walton Arena • Fayetteville, Ark. • Att.: 20,298

Chris Porter * 7 15	Aub	urn																
Chris Porter * 7 15 1 2 9 10 3 8 11 3 24 1 4 1 1 32 3 Bryant Smith * 3 8 0 1 5 7 6 1 7 2 11 0 1 0 0 27 4 Mamadou M'diaye * 4 6 0 0 0 0 0 4 4 8 3 8 1 1 0 0 0 27 4 Mamadou M'diaye * 4 6 0 0 0 0 0 4 4 8 3 8 1 1 1 0 0 0 0 0 0 0			Tot	-FG	3	-Pt			Reb	ounds								
38 Byrant Smith * 3 8 8 0 1 5 7 6 1 7 2 11 0 1 0 0 27 4 Mamadou N'diaye * 4 6 0 0 0 0 0 4 4 4 8 3 8 8 1 1 0 2 0 28 5 Scott Pohlman * 5 15 4 8 0 0 0 4 1 5 3 3 14 2 0 0 1 32 5 Doc Robinson * 2 12 1 3 2 3 2 2 4 3 7 3 2 0 1 29 2 Adrian Chilliest 2 3 0 1 0 1 0 0 0 0 1 4 2 0 0 0 1 13 8 Reggie Sharp 0 5 0 2 0 0 1 3 4 1 0 2 2 2 0 0 1 13 8 Reggie Sharp 0 5 0 2 0 0 1 3 4 1 0 2 2 2 0 0 1 13 9 Jaymeon Fishback 5 6 3 3 0 0 0 2 2 2 4 2 13 1 1 0 0 0 16 2 Jay Heard 1 6 1 4 0 0 1 0 1 3 3 3 0 2 0 1 6 1 1 Mack McGadney 2 5 0 3 0 0 0 0 0 0 5 4 0 0 0 0 5 1 6 1 Mack McGadney 2 5 0 3 0 0 0 0 0 0 5 4 0 0 0 0 5 5 0 0 0 0 0 0	##				FG											BLK		MIN
4 Mámadou N'diaye * 4 6 6 0 0 0 0 0 4 4 8 3 3 8 1 1 1 1 0 260 0 Cost Pohlman * 5 15 4 8 0 0 0 4 1 5 3 14 2 0 0 0 1 32 0 Doc Robinson * 2 12 1 1 3 2 3 2 2 4 3 7 7 3 2 0 1 29 2 Adrian Chilliest 2 3 0 1 0 1 0 1 0 0 0 1 4 2 2 0 0 0 1 32 8 Reggie Sharp 0 5 0 2 0 0 1 3 4 1 0 2 2 0 0 1 13 3 Daymeon Fishback 5 6 3 3 3 0 0 0 2 2 4 2 13 1 1 0 0 0 16 2 Jay Heard 1 6 1 4 0 0 1 0 1 3 3 0 2 0 1 6 1 Mack McGadney 2 5 0 3 0 0 0 0 0 0 5 4 0 0 0 0 5 5 4 0 0 0 0 5 5 6 1 6 1 6 1 4 0 0 1 1 0 1 3 3 0 2 0 1 1 6 1 6 1 6 1 6 1 6 1 6 1 6 1 6 1 6	4																	
0 Scott Pohlman * 5 15 4 8 0 0 4 1 5 3 14 2 0 0 1 32 0 1 29 2 4 3 7 3 2 0 0 1 32 0 1 29 2 4 3 7 3 2 0 0 1 1 32 0 1 29 2 4 4 1 0 1 2 2 0 0 0 1 3 8 8 8 9 1 0 1 0 0 0 1 1 4 2 0 0 0 1 1 3 8 8 9 1 1 0 1 0 0 0 0 1 1 4 2 0 0 0 1 1 3 8 8 9 1 1 0 1 1 0 0 0 0 1 1 4 2 0 0 0 1 1 3 8 8 9 1 1 0 1 1 0 1 1 0 1 1 0 1 1 0 1 1 0 1 1 0 0 1 1 1 0 1 1 0 0 1 1 1 0 1 1 1 0 1 1 0 1 1 0 1 1 1 0 1 1 0 1 1 1 0 1 1 1 0 1 1 1 0 1 1 1 0 1 1 1 0 1 1 1 1 0 1 1 1 1 0 1	13	Bryant Smith *	3	8	0	1	5	7	6	- 1	7	2	11	0	1	0	0	
Doc Robinson 2 12 1 3 2 3 2 2 4 3 7 3 2 0 1 29	34	Mamadou N'diaye *	4	6	0	0	0	0	4	4	8	3	8	1	1	1	0	26
Adrian Chilliest 2 3 0 1 0 1 0 1 0 0 0 1 4 2 0 0 0 0 13 Reggie Sharp 0 5 0 2 0 0 1 3 4 1 0 2 2 0 0 0 13 Reggie Sharp 0 5 0 2 0 0 1 3 4 1 0 2 2 0 0 0 13 Reggie Sharp 0 5 0 2 0 0 1 3 4 1 0 2 2 0 0 1 13 Reggie Sharp 0 5 0 2 0 0 1 3 4 1 0 0 2 2 0 0 11 Reggie Sharp 0 5 6 3 3 0 0 2 2 4 2 13 1 1 0 0 16 Reggie Sharp 1 6 1 4 0 0 1 1 0 1 3 3 0 2 0 1 1 6 Ale Smith 0 0 0 0 0 0 0 0 0 0 0 0 0 0 1 0 0 0 0	10	Scott Pohlman *	5	15	4	8	0	0	4	- 1	5	3	14	2	0	0	1	32
Reggie Sharp	50	Doc Robinson *	2	12	1	3	2	3	2	2	4	3	7	3	2	0	1	29
3 Daymeon Fishback 5 6 3 3 3 0 0 0 2 2 2 4 2 13 1 0 0 0 16 2 Jay Heard 1 6 1 4 0 0 1 0 1 3 3 0 2 0 1 6 1 Mack McGadney 2 5 0 3 0 0 0 0 0 0 5 4 0 0 0 0 5 0 Abe Smith 0 0 0 0 0 0 0 0 0 0 0 0 0 1 0 0 0 0 1 5 Adrian Person 0 2 0 2 0 0 0 1 1 0 0 0 0 0 0 0 0 TEAM TOTALS 31 83 10 29 16 21 27 23 50 26 88 13 13 2 4 200 6% 1st Half: 13-37,351 2nd Half: 18-46.391 Game: .345 REBOUNDS Throw% 1st Half: 6-13.462 2nd Half: 8-9.889 Game: .345 REBOUNDS Trivansas Tot.FG 3-Pt FG FGA FG FGA FT FTA OF DE TOT PF TP A TO BLK S MIN 5 Chris Walker * 6 11 5 7 4 6 3 4 7 1 21 2 3 3 0 0 3 2 Parkenson 8-1 10 0 0 0 1 6 7 13 3 18 6 10 1 0 0 0 3 2 Parkenson 1 2 1 1 0 0 0 1 1 0 0 0 3 2 Parkenson 1 2 1 1 0 0 0 0 0 0 0 0 0 0 0 0 0 0 0 0	42	Adrian Chilliest	2	3	0	1	0	1	0	0	0	1	4	2	0	Ö	0	13
3 Daymeon Fishback 5 6 3 3 3 0 0 0 2 2 4 4 2 13 1 1 0 0 16 2 Jay Heard 1 6 1 4 0 0 1 1 0 1 3 3 0 2 0 1 6 1 6 1 Mack McGadney 2 5 0 3 0 0 0 0 0 5 4 4 0 0 0 1 6 1 6 1 Mack McGadney 2 5 0 3 0 0 0 0 0 0 5 4 4 0 0 0 0 5 5 4 0 0 0 0	3	Reggie Sharp	0	5	0	2	0	0	1	3	4	1	0	2	2	0	0	11
2 Jay Heard 1 6 1 4 0 0 1 0 1 3 3 3 0 2 0 1 1 6 1 Mack McGadney 2 5 0 3 0 0 0 0 0 0 5 4 0 0 0 0 0 0 0 0 0 0 0 0	23		5	6	3	3	Ô	0	2	2	4	2	13	1	1	0	0	16
Mack McGadney	12		1	6			ñ	ñ	1	n	1	3	3	'n	2	ñ	1	6
Abe Smith	31		2															
Adrian Person 0 2 0 2 0 0 0 0 1 1 0 0 0 0 0 0 0 0 2 TEAM Totals 31 83 10 29 16 21 27 23 50 26 88 13 13 2 4 200 G% 1st Half: 13-37 .351	40																	
TEAM Totals 31 83 10 29 16 21 27 23 50 26 88 13 13 2 4 200 6% 1st Half: 13-37.351 2nd Half: 18-46.391 Game: .345 REBOUNDS Pt. F6% 1st Half: 6-13 .462 2nd Half: 4-16.250 Game: .345 REBOUNDS Tirrow% 1st Half: 8-12.667 2nd Half: 8-9.889 Game: .762 1 **Rebounds** *********************************	45																	
Totals 31 83 10 29 16 21 27 23 50 26 88 13 13 2 4 200 Standard	-10		٥	-	٠	-	٠	Ů				٠	٠	٠	٠	٠	٠	-
Pt. F6% 1st Half: 6-13 .462 2nd Half: 4-16 .250 Game: .345 Game: .345 Throw% 1st Half: 8-12 .667 2nd Half: 8-9 .889 Game: .762 1 **Rebounds** **Tot-F6** **Tot-			31	83	10	29	16	21				26	88	13	13	2	4	200
Pt. F6% 1st Half: 6-13 .462 2nd Half: 4-16 .250 Game: .345 Game: .345 Throw% 1st Half: 8-12 .667 2nd Half: 8-9 .889 Game: .762 1 **Rebounds** **Tot-FG** **Tot-	FG%	1st Half-	13-3	7 351		2nd Ha	lf: 18.	46 391		G	ame.	373		DEA	DRAI	1		
Throw% 1st Half: 8-12 .667																		
rkansas Tot-FG 3-Pt Rebounds # Player FG FGA FG FGA FG FGA FT TTA OF DE Tot PF TP A TO BLK S MIN 5 Chris Walker * 6 11 5 7 4 6 3 4 7 1 21 2 3 3 9 1 0 2 0 20 5 Derek Hood* 9 11 0 0 1 6 7 13 3 18 6 1 2 0 26 Kareem Reid* 2 11 0 6 6 6 2 1 3 18 6 1 2 0 2 2 Pat Bradley* 7 11 5 7 4 6 0 2 2 3 2 9 0 1<															OUN	50		
# Player FG FGA FG FGA FT FGA FGA FT Rebounds # Player FG FGA FGA FG FGA FT REA FT REA FT REA FGA FT FGA FGA FT REA FT REA FGA FGA FT REA FT REA FGA FGA FT REA FT REA FGA FGA FT REA FGA FT REA FGA FGA FT REA FGA FGA FT REA FT REA FGA FT REA FT REA FGA FT REA FT REA FGA FT REA FT REA FGA FT REA FT REA FGA FT REA FT REA FGA FT REA		10 W /0 13t Hall.	0-12	.007		2110 110	III. U-U	.000		u	ailie	702		•				
## Player	Arka	ansas	.	F0		D.			ъ.									
5 Chris Jefferies * 4 7 0 1 1 2 1 2 3 3 9 1 0 2 0 20 5 Derek Hood * 9 11 0 0 1 6 7 1 3 18 6 1 2 0 0 3 2 2 0 0 0 3 4 7 1 0 0 1 6 7 13 3 10 10 1 0 3 29 2 1 0 3 29 2 1 0 3 2 2 2 3 2 2 0 0 2 2 3 2 2 0 0 2 2 3 2 2 0 0 2 2 3 2 2 0 0 2 2 3 3 2 2 0 0 0 2 2 2 3 2 2 0 0 0 3 3 3 2	шш	DI					гт	ГТА				DE	TD		то	DI I/		N. ALINI
Chris Walker * 6	##_ 15																	
5 Derek Hood * 9 11 0 0 0 1 6 6 7 13 3 1 8 6 1 2 0 26 2 4 3 3 10 10 1 1 0 3 29 2 Pat Bradley * 7 11 5 7 4 6 0 2 2 3 32 31 1 2 0 0 26 2 1 1 1 0 6 6 6 6 2 1 3 3 10 10 10 1 0 3 29 2 2 2 2 3 23 2 3 1 2 0 0 26 2 2 2 3 2 3 2 3 1 2 0 0 26 2 2 2 3 2 2 3 2 3 2 3 1 2 0 0 26 2 2 2 3 2 2 3 2 3 2 2 0 1 1 22 3 2 2 0 1 1 22 3 2 2 0 1 1 2 2 3 2 2 0 1 1 2 2 3 2 2 0 1 1 2 2 3 2 2 0 1 1 2 2 3 2 2 1 1 2 0 4 4 1 0 1 1 1 1 1 1 1 1 1 1 1 1 1 1 1	10 41							-				•	•		•		•	
2 Kareem Reid * 2 11 0 6 6 6 6 2 1 3 3 3 10 10 1 0 3 29 Pat Bradley * 7 11 5 7 4 6 0 2 2 3 3 23 1 2 0 0 26 T.J. Cleveland 1 4 0 3 1 2 1 5 6 2 3 23 2 2 0 1 2 3 Brandon Dean 4 7 1 1 0 0 1 1 2 3 2 9 0 1 0 3 13 3 Teddy Gipson 1 5 0 2 2 2 1 1 1 2 0 4 4 1 0 1 15 2 Jason Jennings 0 0 0 0 2 4 0 3 3 2 2 2 0 1 0 1 0 3 13 4 Joe Dean Davenport 0 0 0 0 2 4 0 3 3 2 2 2 0 0 0 0 0 0 5 4 Joe Dean Davenport 0 0 0 0 2 2 1 0 1 0 2 0 0 2 0 8 4 Lance Keeling 0 1 0 1 0 0 1 0 1 0 2 0 0 2 8 4 Lance Keeling 0 1 0 1 0 1 0 0 0 0 0 0 0 0 0 0 0 0 0																		
2 Pat Bradley * 7 11 5 7 4 6 0 2 2 3 3 23 1 2 0 0 2 65 T.J. Cleveland 1 4 0 3 1 2 1 5 6 2 3 2 2 0 1 22 3 Brandon Dean 4 7 1 1 0 0 1 2 3 2 9 9 0 1 0 3 13 3 13 Teddy Gipson 1 5 0 2 2 2 1 1 1 2 0 4 4 1 0 1 1 15 5 4 Joe Dean Davenport 0 0 0 0 2 4 0 3 3 2 2 0 0 0 0 0 5 4 Joe Dean Davenport 0 0 0 0 2 2 1 1 0 1 0 2 0 0 0 2 0 8 4 Lance Keeling 0 1 0 1 0 0 1 0 1 0 0 1 0 0 1 1 0 0 2 0 0 2 2 1 1 0 1 0	55 12																	
T.J. Cleveland 1 4 0 3 1 2 1 5 6 2 3 2 2 0 1 22 3 Brandon Dean 4 7 1 1 0 0 1 2 3 2 9 0 1 0 3 13 3 Teddy Gipson 1 5 0 2 2 2 1 1 2 0 4 4 1 0 1 15 2 Jason Jennings 0 0 0 0 0 2 4 0 3 3 2 2 0 0 0 0 5 4 Joe Dean Davenport 0 0 0 0 2 2 1 0 1 0 2 0 0 2 0 0 2 4 Joe Dean Davenport 0 0 0 0 2 2 1 0 1 0 2 0 0 2 0 2 8 4 Lance Keeling 0 1 0 1 0 0 1 0 1 0 0 0 1 1 0 0 0 2 0 0 2 2 Jason Gilbert 1 2 1 2 0 0 0 0 0 0 0 3 0 0 0 0 2 2 3 Jason Gilbert 1 2 1 2 0 0 0 0 0 0 0 2 2 4 Totals 35 70 12 30 22 31 17 29 46 19 104 27 12 6 8 200 6% 1st Half: 14-33 424 2nd Half: 21-37 .568 Game: .500 DEADBALL -Pt. F6% 1st Half: 7-14 .500 2nd Half: 5-16 .313 Game: .400 REBOUNDS Throw% 1st Half: 9-12 .750 2nd Half: 13-19 .684 Game: .710 4																		
3 Brandon Dean 4 7 1 1 0 0 1 1 2 3 2 9 0 1 0 3 13 3 13 3 14 14 15 14 15 14 15 15 16 .31 3	22																	
3 Teddy Gipson 1 5 0 2 2 2 1 1 1 2 0 4 4 1 0 1 15 2 2 3 3 3 2 2 0 0 0 0 5 4 3 3 2 2 0 0 0 0 5 4 3 3 2 2 0 0 0 0 5 4 3 4 3 10 0 1 15 2 3 3 2 2 0 0 0 0 5 4 3 3 2 2 0 0 0 0 5 4 3 3 2 2 0 0 0 0 5 4 3 3 2 2 0 0 0 0 5 4 3 3 2 2 0 0 0 0 5 4 3 3 2 2 0 0 0 0 5 4 3 4 3 10 1 1 1 1 1 1 1 1 1 1 1 1 1 1 1 1 1	5																	
2 Jason Jennings 0 0 0 0 2 4 0 3 3 2 2 0 0 0 0 0 5 4 4 1 0 0 0 0 0 0 0 0 0 0 0 0 0 0 0 0 0	13																	
4 Joe Dean Davenport 0 0 0 0 2 2 1 1 0 1 0 2 0 0 2 0 8 4 Lance Keeling 0 1 0 1 0 0 1 0 0 1 0 0 0 2 Jason Gilbert 1 2 1 2 0 0 0 0 0 0 0 0 3 0 0 0 0 0 2 2 TEAM 0 2 2 31 17 29 46 19 104 27 12 6 8 200 G% 1st Half: 14-33 .424 2nd Half: 21-37 .568 Game: .400 REBOUNDS Throw% 1st Half: 9-12 .750 2nd Half: 13-19 .684 Game: .710 4 Sechnical fouls: None core by Periods 1st 2nd Total	23																	
4 Lance Keeling 0 1 0 1 0 0 1 0 1 0 0 0 1 1 0 0 2 Jason Gilbert 1 2 1 2 0 0 0 0 0 0 0 3 0 0 0 0 2 TEAM 0 2 2 Totals 35 70 12 30 22 31 17 29 46 19 104 27 12 6 8 200 G% 1st Half: 14-33 .424 2nd Half: 21-37 .568 Game: .500 DEADBALL -PL. FG% 1st Half: 7-14 .500 2nd Half: 5-16 .313 Game: .400 REBOUNDS Throw% 1st Half: 9-12 .750 2nd Half: 13-19 .684 Game: .710 4 echnical fouls: None core by Periods 1st 2nd Total	52																	
Jason Gilbert 1 2 1 2 0 0 0 0 3 0 0 0 2 TEAM Totals 35 70 12 30 22 31 17 29 46 19 104 27 12 6 8 200 6% 1st Half: 14-33 .424 2nd Half: 21-37 .568 Game: .500 DEADBALL .Pt. F6% 1st Half: 7-14 .500 2nd Half: 5-16 .313 Game: .400 REBOUNDS Throw% 1st Half: 9-12 .750 2nd Half: 13-19 .684 Game: .710 4 echnical fouls: None core by Periods 1st 2nd Total	54																	
TEAM Totals 35 70 12 30 22 31 17 29 46 19 104 27 12 6 8 200 6% 1st Half: 14-33 .424 2nd Half: 21-37 .568 Game: .500 DEADBALL -Pt. F6% 1st Half: 7-14 .500 2nd Half: 5-16 .313 Game: .400 REBOUNDS Throw% 1st Half: 9-12 .750 2nd Half: 13-19 .684 Game: .710 4 echnical fouls: None core by Periods 1st 2nd Total	24																	
Totals 35 70 12 30 22 31 17 29 46 19 104 27 12 6 8 200 6% 1st Half: 14-33 .424 2nd Half: 21-37 .568 Game: .500 DEADBALL -Pt. F6% 1st Half: 7-14 .500 2nd Half: 5-16 .313 Game: .400 REBOUNDS Throw% 1st Half: 9-12 .750 2nd Half: 13-19 .684 Game: .710 4 echnical fouls: None core by Periods 1st 2nd Total	4		1	2	1	2	0	0				0	3	0	0	0	0	2
6% 1st Half: 14-33.424 2nd Half: 21-37.568 Game: .500 DEADBALL -Pt. F6% 1st Half: 7-14.500 2nd Half: 5-16.313 Game: .400 REBOUNDS Throw% 1st Half: 9-12.750 2nd Half: 13-19.684 Game: .710 4 echnical fouls: None core by Periods 1st 2nd Total																		
Pt. F6% 1st Half: 7-14 .500 2nd Half: 5-16 .313 Game: .400 REBOUNDS Throw% 1st Half: 9-12 .750 2nd Half: 13-19 .684 Game: .710 4 echnical fouls: None core by Periods 1st 2nd Total		Totals	35	70	12	30	22	31	17	29	46	19	104	27	12	6	8	200
Throw% 1st Half: 9·12 .750 2nd Half: 13·19 .684 Game: .710 4 echnical fouls: None core by Periods 1st 2nd Total	FG%																	
echnical fouls: None core by Periods 1st 2nd Total			7-14	.500		2nd Ha	lf: 5-1	6.313		G	ame: .	400		REB	OUNI	OS		
core by Periods 1st 2nd Total	F Th	row% 1st Half:	9-12	.750		2nd Ha	lf: 13-	19 .684		G	ame: .	710		4				
	Tech	inical fouls: None																
	Senr	a hy Pariade 1	et.	200	d	Total												

ARANGAS REAL CHAMPONSHIPS

	1999	292 thre
INDIVIDUAL STATISTICAL CHAMDIONS	1995	361 thre

ישועושווי	JAL STATISTICAL CHAIVIPIONS
1991	Oliver Miller, 70.4 field goal
	percentage (254-361)
1976	Sidney Moncrief, 66.5 field goal
	percentage (149-224)*
1974	Rickey Medlock, 91.6 free
	throw percentage (87-95)
1961-63	Tommy Boyer, 89.2 career free

Team Champion

throw percentage (315-353)**
Tommy Boyer, 44 consecutive free throws, most by a major college

player**

Tommy Boyer, 91.3 free throw percentage (147-161)

Tommy Boyer, 93.3 free throw percentage (125-134) (all-time NCAA record at the time)

1994

TEAM STATISTICAL CHAMPIONS

1999	292 three-point field goals made
1995	361 three-point field goals made*
1005	701

1995 721 assists

1995 3,416 points scored

1995 445 steals

1995 39 games played

1994 91.2 winning percentage (31-3)1994 301 three-point field goals made

1994 687 assists

1994 20.2 assists per game

1994 91.2 winning percentage (31-3)1994 17.9-point margin of victory (93.4-75.6)


1992 674 assists

1991 3,783 points scored

1991 467 steals

1989 11.6 steals (372 in 32 games)
1978 54.6 field goal percentage (1,060-1,943)
1977 54.5 field goal percentage (849-1,558)

1962 .776 free throw percentage (502-647)





Arkansas 94, Kentucky 92 Jan. 29, 1995

Jan. 29, 1999

Bud Walton Arena • Fayetteville, Ark. • Att.: 20,298

	tucky	т	ro.		D4			D-1									
	DI.	Tot		-	-Pt				ounds		DF			т.	DI I/		
#	Player	FG	FGA	FG	FGA	FT	FTA	OF	DE	Tot	PF 2	TP	A 7	T0 4	BLK	2	MIN
2	Rodrick Rhodes *	4	13	1	6	2	2	0	3	3		11	-	-	0	_	35
10	Walter McCarty *	7	9	2	3	0	0	2	5	7	4	16	2	0	0	0	24
0	Andre Riddick *	1	6	0	0	0	1	3	5	8	4	2	1	1	3	0	24
00	Tony Delk *	9	15	6	9	7	8	1	2	3	3	31	2	3	0	1	35
5 32	Jeff Sheppard * Jared Prickett	5 1	9	2	5 0	2	2	1 0	2	3 1	5 2	14 2	2	3	0	0	26 9
52 25		2	3	2	3	2	2	0	0	0	0	8	4	1	0	1	
	Anthony Epps	1		1	3 1	0	0	0	U 1	U 1	U 1		1	2	U 1	0	15 12
24	Antoine Walker		3				-	-				3	-	_		-	
1	Mark Pope	1	2	0	0	3	4	1	1	2	4	5	0	0	0	0	16
}	Chris Harrison	0	1	0	1	0	0	0	0	0	1	0	0	0	0	0	1
34	Scott Padgett	0	0	0	0	0	0	0	0	0	0	0	0	0	0	0	1
22	Allen Edwards	0	1	0	1	0	0	0	0	0 4	0	0	0	0	0	0	2
	TEAM					40	40	_	22					4-	4	4	
	Totals	31	64	14	29	16	19	10	22	32	26	92	19	15	4	4	200
G%	1st Half	- 15 2	n E00		2nd Ur		34 .471		C.	ame: .4	10/			DEAL	BALL		
	FG% 1st Half				2nd Ha					ame: .4					UNDS		
	row% 1st Half				2nd Ha					ame: .4				2	פחווחו		
	IUW/U ISLIIdii	. 0-11	.121		ZIIU III	III. 0-0	1.000		u.	aillec	J 4 2			2			
۱rka	ınsas																
		Tot	-FG	3	-Pt			Reb	ounds								
#	Player	FG	FGA	FG	FGA	FT	FTA	OF	DE	Tot	PF	TP	Α	TO	BLK	S	MIN
14	Corliss Williamson *	9	15	0	0	10	13	2	7	9	1	28	3	2	3	2	33
10	Scotty Thurman *	5	6	4	5	8	8	0	4	4	2	22	2	2	0	1	37
5	Dwight Stewart *	2	7	2	5	0	0	0	3	3	5	6	2	3	2	0	19
2	Clint McDaniel *	2	5	1	4	4	6	1	0	1	2	9	4	2	0	2	30
4	Corey Beck *	2	5	0	1	4	5	2	4	6	4	8	8	4	0	1	36
23	Reggie Garrett	3	6	1	2	1	1	0	0	0	4	8	0	1	0	0	17
4	Darnell Robinson	4	8	0	2	0	0	2	2	4	1	8	1	3	1	1	16
}	Al Dillard	2	4	1	2	0	0	0	0	0	1	5	0	1	0	0	8
3	Lee Wilson	0	1	0	0	Ó	0	1	1	2	0	0	Ō	0	1	0	3
1	Landis Williams	0	0	Ô	Ô	Ô	0	0	0	0	0	0	0	0	0	0	1
	TEAM							1	3	4							
T	otals	29	57	9	21	27	33	9	24	33	20	94	20	18	7	7	200
G%	1st Half	- 1/1 2	5 500		2nd Ur	lf∙ 15	29 .517	,	C.	ame: .!	500		DΕΛ	DBAL			
	FG% 1st Half				2nd Ha					ame: .4				OUNE			
	row% 1st Half						.222 17 .765			ame: .4			3	OUNL	,,,		
1111	UWV/U ISL FIBIL	. 14-11	.070		ZIIU Ti	13.	17.700		a.	aiie	510		J				
Technical fouls: Kentucky – Sheppard																	

One of many clutch shots by Scotty Thurman, this one a pull-up jumper with eight seconds left, was the game-winner against Kentucky.

No. 9 ARKANSAS 94, No. 5 KENTUCKY 92 Jan. 29, 1995, at Fayetteville

Kentucky's second-ever trip to Fayetteville was a highly-anticipated event. CBS moved the game to Super Bowl Sunday to ensure a large audience for the nationally televised event.

The Wildcats were 13-2, including 7-0 in the Southeastern Conference. Arkansas, the preseason No. 1 choice and defending national champion, had looked vulnerable at times during the season and was 15-4 with a 4-3 SEC mark.

By halftime it was obvious another special event was taking place, just as every Arkansas-Kentucky game had been. The Wildcats led by one when Reggie Garrett stunned the visitors with a halfcourt buzzer shot to give UA a 49-47 halftime lead.

UA was tied or led the entire second half until Walter McCarty's short jumper gave Kentucky an 82-80 lead with 5:19 left. From that point on, neither team led by more than four, and there were three ties and three lead changes.

The teams traded salvos until Clint McDaniel made just one free throw with 51 seconds remaining. When McCarty scored on a putback with 24 seconds to go, UK led by one.

Scotty Thurman, UA's greatest last-second shot maker ever, made sure the crowd went home happy. He drove past UK defenders, pulled up and hit an 18-footer with eight seconds to go to put the Razorbacks in front for good. McDaniel made a baseline steal in the final second and hit a free throw for the final two-point margin.

Thurman and Corliss Williamson combined for 50 points as the Hogs won their fourth straight regular season game over the Wildcats.

Kentucky Arkansas

^{*} All-time NCAA record for a freshman

^{**} Since broken

^{*} All-time NCAA record

ARKANSAS' ALL-SOUTHEASTERN CONFERENCE SELECTIONS

2011 Rotnei Clarke, Coaches' 2nd, AP HM
2010 Courtney Fortson, Coaches' 2nd, AP HM
2009 Mike Washington, Coaches' & AP 2nd
2008 Sonny Weems, Coaches' 1st, AP 2nd
2007 Patrick Beverley, Coaches' 2nd
2006 Ronnie Brewer, Coaches' & AP 1st
Jonathon Modica, Coaches' 2nd. AP HM
2005 Ronnie Brewer, Coaches' 1st, AP 2nd
2004 Jonathon Modica, Coaches' 2nd
2004 Jonathon Modica, Coaches' 3rd
2002 Jannero Pargo, AP & Coaches' 3rd

Joe Johnson, Coaches' 2nd, AP 3rd
 Jannero Pargo, AP & Coaches' 3rd
 Joe Johnson, AP 2nd, Coaches' 3rd

1999 Derek Hood, AP & Coaches' 2nd

1998 Nick Davis, AP 1st, Coaches' 2nd Pat Bradley, AP & Coaches' 2nd

1997 Pat Bradley, AP & Coaches' 3rd Derek Hood, AP & Coaches' 3rd

1995 Scotty Thurman, AP & Coaches' 1st Corliss Williamson, AP & Coaches' 1st Corey Beck, AP 3rd Clint McDaniel, AP 3rd

1994 Scotty Thurman, AP & Coaches' 1st Corliss Williamson, AP & Coaches' 1st

1993 Scotty Thurman, AP 2nd, Coaches' 1st Darrell Hawkins, AP 3rd, Coaches' 2nd Corliss Williamson, Coaches' 2nd



Steven Hill was named the SEC's Defensive Player of the Year in 2007.



Mike Washington earned post-season honors from the SEC, Associated Press, NABC and USBWA in 2009

1992 Todd Day, AP 1st, Coaches' Lee Mayberry, AP 1st, Coaches' Oliver Miller, AP 3rd

* Coaches began selecting more than one team following the 1992 season

SEC ALL-FRESHMAN SELECTIONS

2010 Marshawn Powell
2009 Courtney Fortson
2007 Patrick Beverley
2005 Darian Townes
2004 Ronnie Brewer
Olu Famutimi
2003 Jonathon Modica
2000 Joe Johnson
1997 Glendon Alexander
1996 Kareem Reid

1994 Darnell Robinson1993 Scotty Thurman

Corliss Williamson

SEC PLAYER OF THE YEAR (Coaches)

1995 Corliss Williamson 1994 Corliss Williamson

SEC PLAYER OF THE YEAR (AP)

1995 Corliss Williamson1994 Corliss Williamson

Honors & Awards

SEC NEWCOMER OF THE YEAR (AP)

2007 Patrick Beverley

SEC FRESHMAN OF THE YEAR

2007 Patrick Beverley

SEC DEFENSIVE PLAYER OF THE YEAR

2007 Steven Hill

SEC SIXTH MAN OF THE YEAR

2006 Eric Ferguson

SEC PLAYERS OF THE WEEK

2011 Rotnei Clarke, Jan. 31 & Feb. 28

2010 Rotnei Clarke, Nov. 16 Courtney Fortson, Feb. 8

2009 Michael Washington, Nov. 17 & Jan. 5 Courtney Fortson, Dec. 15

2008 Sonny Weems, Feb. 4

2007 Gary Ervin, Jan. 8 & March 5

2006 Jonathon Modica, Feb. 6

2005 Jonathon Modica, Feb. 14

2002 Jannero Pargo, Dec. 23 & Jan. 28

2001 Jannero Pargo, Jan. 22

1998 Kareem Reid, Dec. 15

1995 Corliss Williamson, Feb. 13 Scotty Thurman, Feb. 20



Courtney Fortson earned SEC Player of the Week honors and SEC Freshman Player of the Week honors in 2009. He was the first freshman in school history to earn the overall SEC Player of the Week award.

Honors & Awards



Sonny Weems earned post-season honors from the SEC, NABC and USBWA in 2008.

Scotty Thurman, Feb. 7 & Feb. 21
Corliss Williamson, Feb. 28
Todd Day, Jan. 13 & March 2

SEC FRESHMAN PLAYERS OF THE WEEK

(Beginning in 2007)

2010 Marshawn Powell, Feb. 1
2009 Courtney Fortson, Dec. 22
2007 Patrick Beverley, Nov. 13, Nov. 27 & Feb. 19

SEC ALL-DEFENSIVE TEAM

(Selected in 1991 and 1992; and again in 2008)

2011 Delvon Johnson2008 Steven Hill1992 Lee Mayberry

SEC COMMUNITY SERVICE TEAM

2011 Marcus Britt
2010 Rotnei Clarke
2009 Michael Sanchez
2008 Darian Townes
2007 Sean McCurdy
2006 Dontell Jefferson
2005 Steven Hill

2004 Billy Pharis2003 Blake Eddins2002 Blake Eddins2001 Brandon Davis2000 Brandon Davis

Pat Bradley

1999

NATIONAL ASSOCIATION OF BASKETBALL COACHES (NABC) ALL-DISTRICT SELECTIONS

2009 Michael Washington, 2nd 2008 Sonny Weems, 2nd

2007 Patrick Beverley, 2nd 2006 Ronnie Brewer, 1st

2005 Ronnie Brewer, 1st

2002 Jannero Pargo, 1st

2001 Joe Johnson, 1st

1999 Derek Hood, 2nd Kareem Reid, 2nd

1998 Kareem Reid, 2nd

1997 Kareem Reid, 2nd

1995 Corliss Williamson, 1st Scotty Thurman, 2nd

1994 Scotty Thurman, 1st Corliss Williamson, 1st

1993 Scotty Thurman, 2nd

1992 Todd Day, 1st Lee Mayberry, 2nd Oliver Miller, 2nd

1991 Todd Day, 1st Lee Mayberry, 1st Oliver Miller, 1st

1990 Todd Day, 1st Lenzie Howell, 1st Lee Mayberry, 1st Oliver Miller, 1st

1988 Andrew Lang, 1st

1985 Charles Ballentine, 1st Joe Kleine, 1st



Todd Day was first-team All-Southwest Conference in 1990 and '91, and first-team All-SEC in 1992.



Terry Day led the team with 9.0 rebounds per game and was an NABC first-team all-district pick in 1957.

1984 Alvin Robertson, 1st Joe Kleine, 2nd

1983 Darrell Walker, 1st

1982 Scott Hastings, 1st 1981 Scott Hastings, 1st

U.S. Reed, 1st

1980 U.S. Reed, 1st Scott Hastings, 2nd

1979 Sidney Moncrief, 1st

1978 Ron Brewer, 1st Marvin Delph, 1st Sidney Moncrief, 1st

1977 Ron Brewer, 1st Marvin Delph, 1st Sidney Moncrief, 1st

1976 Marvin Delph, 3rd Daryll Saulsberry, 3rd

1975 Kent Allison, 1st Rickey Medlock, 3rd

1974 Dean Tolson, 2nd

1973 Martin Terry, 1st Dean Tolson, 3rd

1972 Martin Terry, 3rd

1968 James Eldridge, 3rd

1967 Tommy Rowland, 2nd

1966 Ricky Sugg, 2nd

1965 Ricky Sugg, 3rd

1964 Jim Magness, 2nd

1963 Tommy Boyer, 2nd

1962 Jerry Carlton, 1st

Tommy Boyer, 2nd 1960 Clyde Rhoden, 1st

1958 Fred Grim, 1st

1957 Terry Day1956 Jerald Barnett

1955 Buddy Smith

1954 Jerald Barnett

1953 Gene Lambert

1950 Robert Ambler

James Cathcart

UNITED STATES BASKETBALL WRITERS ASSOCIATION ALL-DISTRICT VII SELECTIONS

2011 Rotnei Clarke

2010 Rotnei Clarke

2009 Michael Washington

2008 Sonny Weems

2007 Patrick Beverley

2006 Ronnie Brewer 2005 Ronnie Brewer

2004 Jonathon Modica

ALL-TOURNAMENT TEAMS

FINAL FOUR

1995 Clint McDaniel Corliss Williamson

1994 Corey Beck Scotty Thurman Corliss Williamson – MVP

1978 Ron Brewer

Final Four All-Tournament teams first selected in 1952



Eddie Sutton was named national coach of the year following the Final Four season of 1978.

NCAA TOURNAMENT ALL-REGIONAL

MIDWEST

1995 Scotty Thurman Corliss Williamson - MVP

1994 Clint McDaniel
Scotty Thurman
Corliss Williamson

1990 Lenzie Howell - MVP Lee Mayberry Oliver Miller

1991 Todd Day Oliver Miller

1979 Sidney Moncrief Steve Schall

MIDEAST

1983 Darrell Walker

WEST

1978 Ron Brewer - MVP Marvin Delph Sidney Moncrief

SOUTHEASTERN CONFERENCE

2008 Charles Thomas

Darian Townes 2007 Sonny Weems

2001 Joe Johnson

2000 Brandon Dean - MVP Joe Johnson

1999 Derek Hood Kareem Reid

1995 Scotty Thurman Corliss Williamson

1994 Corliss Williamson

1992 Todd Day

NATIONAL ASSOCIATION OF BASKETBALL COACHES (NABC) ALL-STAR GAME PARTICIPANTS

1993 Darrell Hawkins

1992 Lee Mayberry

1991 Ron Huery

1988 Andrew Lang

1984 Alvin Robertson

1983 Darrell Walker

1982 Scott Hastings

1979 Sidney Moncrief

COACH OF THE YEAR

NATIONAL

1994 Nolan Richardson – NABC, Naismith, Chevrolet/CBS, Atlanta Tipoff Club, Kodak

1978 Eddie Sutton - AP, UPI, USBWA

Honors & Awards



Eric Ferguson was the SEC's Sixth Man of the Year in 2006.

NATIONAL ASSOCIATION OF BASKETBALL COACHES DISTRICT 9

1994 Nolan Richardson

1991 Nolan Richardson

1990 Nolan Richardson

1978 Eddie Sutton

1977 Eddie Sutton

SOUTHEASTERN CONFERENCE

1998 Nolan Richardson – Coaches' & Birmingham Tipoff Club (Rupp Cup)

ALL-SOUTHWEST CONFERENCE SELECTIONS

(First team only)

1991 Todd Day Lee Mayberry

1990 Todd Day

Oliver Miller

Lee Mayberry

1989 Keith Wilson

1988 Ron Huery

1985 Joe Kleine

1984 Joe Kleine Alvin Robertson

1983 Darrell Walker

1000 Buildi Waiker

1982 Scott Hastings

1981 Scott Hastings1980 Scott Hastings

1979 Sidney Moncrief

1978 Ron Brewer Marvin Delph

Sidney Moncrief

Honors & Awards



Brandon Dean was the MVP of teh 2000 Southeastern Conference Tournament after leading Arkansas to the title with four wins in four days.

- 1977 Ron Brewer
 Marvin Delph
 Sidney Moncrief
 1975 Kent Allison
- Robert Birden
- 1974 Dean Tolson
- 1973 Martin Terry
- 1972 Martin Terry
- 1963 Tommy Boyer
- 1962 Jerry Carlton Tommy Boyer
- 1961 Jerry Carlton Clyde Rhoden Pat Foster
- 1960 Clyde Rhoden
- 1958 Fred Grim
- 1956 Jerald Barnett Manuel Whitley
- 1951 D.L. Miller
- 1950 Jim Cathcart
- 1949 Kenneth Kearns
- 1948 George Kok
- 1947 Alvin Williams
- 1946 George Kok
- 1945 George Kok
- 1944 Deno Nichols Billy Flynt
- 1943 Gordon Carpenter Clayton Wynne
- 1942 R.C. Pitts

- 1941 Johnny Adams John Frieberger Howard Hickey
- 1940 Howard Hickey
- 1939 Johnny Adams
- 1938 Don Lockard Jack Robbins
- 1937 Don Lockard Jack Robbins
- 1936 Elwin Gilliland Jim Lee Howell Ike Poole
- 1935 Taft Moody Ike Poole
- 1934 Taft Moody
- 1933 Tom Murphy
- 1932 Tom Murphy James "Doc" Sexton
- 1931 Milan Creighton
- 1930 Wear Schoonover Milan Creighton Roy Prewitt
- 1929 Tom Pickell Gene Lambert Sr. Wear Schoonover
- 1928 Glen Rose Tom Pickell Gene Lambert Sr. Wear Schoonover
- 1927 Glen Rose Harold Steele Tom Pickell



Martin Terry earned first-team All-SWC honors in 1972 and 1973.



Alvin Robertson was a first-team All-SWC selection in 1984, the same year he earned All-America honors.

1926 Rolla Adams Elbert Pickell Glen Rose Curtis Parker 1925 Rolla Adams

SEC LEGENDS

- 2011 George Kok
- 2010 Jim Counce
- 2009 Scotty Thurman
- 2008 Corliss Williamson
- 2007 U.S. Reed
- 2006 Marvin Delph
- 2005 Scott Hastings
- 2004 Todd Day
- 2003 Lee Mayberry
- 2002 Ron Brewer
- 2001 Joe Kleine
- 2000 Tommy Boyer
- 1999 Sidney Moncrief

OLYMPIANS

1984 Joe Kleine Alvin Robertson

ARKANSAS SPORTS HALL OF FAME

(Established in January, 1959, to honor individuals who have made a special contribution to athletics in Arkansas.)

(Only inductees that coached, played or were closely affiliated with University of Arkansas athletics are listed)

1959	Jim Lee Howell, football; Wear Schoonover,
	football

- 1960 Jim Benton, football; John Barnhill, football, college athletics; Steve Creekmore, football, golf
- 1961 Hugo Bezdek, football, baseball
- 1962 None
- 1963 Clyde Scott, football, track; George Cole, football, college athletics; Russell May, football
- 1964 Glen Rose, basketball, football; Dan Estes, football
- 1965 Gordon Carpenter, basketball; Tom Murphy, basketball, football; J.L. Carter, football
- 1966 Francis Schmidt, football
- 1967 Frank Broyles, football, college athletics
- 1968 Howard "Red" Hickey, football; Gene "Sodie" Davidson, football
- 1970 Melvin McGaha, baseball, basketball, football; Fred Thomsen, football
- 1971 Wilson Matthews, football; Pat Summerall, football
- 1972 Maurice "Footsie" Britt, football; Dave Hanner, football; Boyd Cypert, college athletics
- 1973 Ray Hamilton, football; Sam Coleman, high school athletics
- 1974 Jack Robbins, football
- 1975 Miller Barber, golf; Lamar McHan, football
- 1976 Billy Ray Smith, Sr., football
- 1977 Leon "Muscles" Campbell, football; **Tom Pickell, basketball**

1978 Fred Williams, football

- 1979 Lance Alworth, football; **Johnny Adams**, basketball
- 1980 Barry Switzer, football
- 1981 Clifford Shaw, officiating; Jim Mooty, football; Wayne Harris, football
- 1982 Aubrey "Cobb" Fowler, football, track; Milan Creighton, football
- 1983 Lou Holtz, football; Eddie Sutton, basketball1984 Fred Akers, football; Kay Eakin, football
- 1985 Eugene Lambert, basketball; Floyd Sagely, football
- 1986 Loyd Phillips, football; W. Howard Pearce, football, stadium management
- 987 John McDonnell, track; Jim Lindsey, football; Alton Baldwin, football
- 1988 **George Kok, basketball**; Dwight Sloan, football; Lewis Carpenter, football
- 1989 Ken Hatfield, football; Harold Horton, football; Brad Scott, football; R.H. Sikes, golf
- 1990 Henry Moore, football
- 1991 Norm DeBriyn, baseball; Pat Foster, basketball; Gerald Nesbitt, football
- 1992 Preston Carpenter, football; Dan Hampton, football
- 1993 **Sidney Moncrief, basketball**; Buddy Bob Benson, football
- 1994 Joe Ferguson, football; Ron Brewer, basketball; Ike Poole, football, basketball
- 1995 Billy Ray Smith, Jr., football; Chuck Dicus, football
- 1996 Bill Burnett, football; Kevin McReynolds, baseball; Raymond Peters, football
- 1997 Bill Montgomery, football; Billy Moore, football; Mike Conley, track
- 1998 Nolan Richardson, basketball; Marvin Delph, basketball; Jimmy Johnson, football; Firmon Bynum, football

Honors & Awards

- 1999 Ronnie Caveness, football; Jerry Jones, football 2000 **Tommy Boyer, basketball**; Bobby Burnett, football
- 2001 Orville Henry, journalism; Jerry Lamb, football; Ken Turner, football
- 2002 Steve Atwater, football; Brandon Burlsworth, football; **Joe Kleine**, **basketball**; Cliff Powell, football
- 2003 O'Neale Adams, football; Louis Schaufele, football, baseball; Darrell Walker, basketball
- 2004 Jesse Branch, football; Bud Campbell, journalism; Bud Canada, football; Steve Cox, football; Wayne Martin, football
- 2005 William "Bud" Brooks, football; **Scott** Hastings, basketball
- 2006 Gary Anderson, football; John Daly, golf; Paul Eells, television and radio play-by-play; Fred Grim, basketball; Bettye Fiscus Dickey, basketball
- 2007 Bobby Crockett, football; Tom Pagnozzi, baseball; George Walker, football; Jim Elder, journalism
- 2008 **Todd Day, basketball**; Bruce James, football; Jon Richardson, football
- 2009 Martine Bercher, football; R.C. Thielemann, football; Corliss Williamson, basketball; Jarrell Williams, football
- 2010 Bill Ferrell, trainer and baseball coach; Leotis Harris, football; **Scotty Thurman, basketball**; 1964 National Championship football team
- 2011 Dick Bumpas, football; Jerry Carlton, basketball; Ben Cowins, football; Quinn Grovey, football; Cliff Horton, football; Cliff Lee, baseball

UNIVERSITY OF ARKANSAS SPORTS HALL OF HONOR

The Univeristy of Arkansas Sports Hall of Honor was established in 1988 as a means of honoring the all-time great athletes and coaches that have done so much in establishing a tradition of excellence in University of Arkansas athletics. Only former Razorback lettermen are allowed to vote.

- 1988 Lance Alworth, John Barnhill, Frank Broyles, Sidney Moncrief, Glen Rose, Clyde Scott
- 1989 Jim Benton, George Cole, Wayne Harris, Wilson Matthews, Kevin McReynolds, **Wear Schoonover**
- 1990 Miller Barber, Mel McGaha, John McDonnell, Loyd Phillips, **Jack Robbins**, **Jim Lee Howell**
- 1991 Leon Campbell, Mike Conley, Norm DeBriyn,
 Dan Hampton, Dave Hanner, Fred Williams
- 1993 **Ron Brewer**, Chuck Dicus, Joe Ferguson, Lamar McHan, Pat Summerall
- 1994 George Kok, Maurice Britt, Bill Ferrell, Steve Little, Bettye Fiscus, Billy Ray Smith Sr., Niall O'Shaughnessy, John Daly
- 1995 Bill Burnett, Ken Hatfield, Eddie Sutton, R.H. Sikes, Tim Lollar, J. William Fulbright, Bud Brooks
- 1996 Preston Carpenter, Bob Cheyne, Joe Falcon, Eugene Lambert, Bill Montgomery, Billy Moore, Nolan Richardson, Barry Switzer, Melody Sye

- 97 Harold Horton, Jim Mooty, Lon Farrell, Billy Ray Smith, Jr., Johnny Ray, Frank O'Mara, Jim Lindsey, Henry Moore, Floyd Sagely
- 1998 Steve Atwater, **Marvin Delph**, Paul Donovan, Bev Lewis, Eddie Bradford, **Ike Poole**, Steve Creekmore, Sr.
- 1999 Fred Akers, Tommy Boyer, Ronnie Caveness, Jimmy Johnson, Gordon Long, Gerald Nesbitt, Tom Pagnozzi, Stanley Redwine, George Walker
- 2000 Jesse Branch, Bobby Burnett, Lew Carpenter, Delmonica DeHorney, Howard "Red" Hickey, Jeff King, Joe Kleine, Tom Murphy, Dean Weber
- 2001 Alton Baldwin, Jim Bone, Deena Drossin, Pat Foster, Quinn Grovey, Glen Ray Hines, Cliff Powell, Reuben Reina, Jarrell Williams
- 2002 Todd Day, Bobby Crockett, Martine Bercher, Rick Schaeffer, Deane Pappas, Amber Nicholas Shirey, Harold E. "Sonney" Henson, Ronnie Underwood, Ray Hamilton
- 2003 **Johnny Adams**, Gary Anderson, Bud Canada, Chip Hooper, Fred Marshall, Jerry Mazzanti, Cynthia Moore, Scott Tabor, Corliss Williamson
- 2004 Brandon Burlsworth, Jerry Carlton, Peter Doohan, Harry Jones, Jerry Jones, Seneca Lassiter, Wayne Martin, Lee Mayberry, Tracy Webb Rice
- 2005 Dick Booth, Bill Gray, Leotis Harris, Scott Hastings, Steve Krueger, Jerry Lamb, Jon Richardson, Christy Smith, R.C. Thielemann

- 2006 Scott Bull, Dick Bumpas, Jay Donathan, Ron Hightower, Bobby Proctor, Louis Schaufele, Martin Terry, Amy Yoder Begley, Lance Harter
- Jim Barnes, Jackie Brasuell, Ben Cowins, Megan Flowers, Dean Garrett, Brenden Pappas, Randy Stewart, Phillip Stidham, **Scotty Thurman**
- 2008 Rodney Brand, Tommy Brasher, Bruce James, Daniel Lincoln, Ryan Lundquist, George McKinney, Gi-Gi Miller, **Darrell Walker**, Steed White
- 2009 Shawn Andrews, Richard Bell, Ron Calcagni, Veronica Campbell-Brown, **Dr. Jim Counce**, Alistair Cragg, Billy Joe Moody, Tom Pucci
- 2010 Bubba Carpenter, Milan Creighton, Ike Forte, Karen Gorham, Greg Koch, Kevin Scanlon, U.S. Reed, Tracy Robertson, Terry Don Phillips, Erick Walder, Jim Williams
- 2011 Gary Adams, Steve Cox, Jessica Koch Dailey, Fred Grim, Almer Lee Brison Manor Jr., Jessica Field Phelan, Godfrey Siamusiye, Pat Serret, Jimmy Walker

ALL-TIME FINAL RANKINGS

1977

Associated Press

- 1. Michigan
- 2. 3. UCLA
- Kentucky
- 4. UNLV
- North Carolina 5.
- Syracuse
- Marquette
- 8. San Francisco
- Wake Forest
- 10. Notre Dame
- 11. Alabama
- 12. Detroit
- 13. Minnesota
- 14. Utah
- 15. Tennessee
- 16. Kansas St.
- 17. UNC-Charlotte
- 18. ARKANSAS
- 19. Louisville
- 20. Virginia Military

United Press International

- 1. Michigan
- 2. San Francisco
- North Carolina
- 4. UCLA
- 5. Kentucky
- 6. 7. UNLV
- ARKANSAS
- 8. Tennessee
- Syracuse 10. Útah
- 11. Kansas St.
- 12. Cincinnati
- 13. Louisville
- 14. Marquette
- 15. Providence 16. Indiana St.
- 17. Minnesota
- 18. Alabama
- 19. Detroit
- 20. Purdue

1978

ΑP

- Kentucky
- 2. 3. UCLA
- DePaul
- 4. 5.
- Michigan St. ARKANSAS
- Notre Dame
- Duke
- 8. Marquette
- Louisville
- 10. Kansas
- 11. San Francisco
- 12. New Mexico
- 13. Indiana
- 14. Utah
- 15. Florida St.
- 16. North Carolina
- 17. Texas
- 18. Detroit
- 19. Miami (Ohio)
- 20. Pennsylvania

UPI

- Kentucky
- 2. UCLA 3.
- Marquette
- New Mexico 4.
- 5. Michigan St. ARKANSAS
- 6. DePaul
- 8. Kansas
- Duke
- 11. Notre Dame

- 12. Florida St.
- 13. San Francisco
- 14. Louisville
- 15. Indiana
- 16. Houston 17. Utah St.
- 18. Utah
- 19. Texas
- 20. Georgetown

1979

- Indiana St.
- 2. UCLA
- Michigan St.
- Notre Dame ARKANSAS
- DePaul
- 6. LSU
- Syracuse
- North Carolina
- 10. Marquette
- 11. Duke
- 12. San Francisco 13. Louisville
- 14. Pennsylvania
- 15. Purdue
- 16. Oklahoma
- 17. St. John's (N.Y.)
- 18. Rutgers
- 19. Toledo
- 20. Iowa

- Indiana St.
 - 2. UCLA
 - North Carolina
 - 4. Michigan St.
 - Notre Dame ARKANSAS
 - Duke
 - DePaul LSU
 - 10. Syracuse
 - 11. Iowa
 - 12. Georgetown 13. Marquette
 - 14. Purdue
 - 15. Texas
 - 16. Temple
 - 17. San Francisco
 - 18. Tennessee 19. Louisville
 - 20. Detroit

1981

ΑP

- DePaul
- 2. Oregon St.
- Arizona St. 3.
- 4. LSU
- Virginia
- 6. North Carolina
- Notre Dame
- Kentucky
- 9. Indiana
- 10. UCLA
- 11. Wake Forest
- 12. Louisville
- 13. Iowa 14. Utah
- 15. Tennessee
- 16. Brigham Young
- 17. Wyoming 18. Maryland
- 19. Illinois 20. ARKANSAS

1982

ΑP

- North Carolina
- DePaul
- 3. Virginia Oregon St.
- Missouri Georgetown
- Minnesota 8.
- Idaho Memphis St.
- 10. Tulsa 11. Fresno St.
- 12. ARKANSAS
- 13. Alabama
- 14. West Virginia 15. Kentucky
- 16. Iowa 17. Ala.-Birmingham
- 18. Wake Forest
- 19. UCLA 20. Louisville

- UPI
 - North Carolina
 - DePaul 3. Virginia
 - Oregon St.
- Missouri
- Minnesota
- Georgetown Idaho
- Memphis St.
- 10. Fresno St.
- 11. Tulsa 12. Alabama
- 13. ARKANSAS
- 14. Kentucky
- 15. Wyoming
- 16. Iowa 17. West Virginia
- 18. Kansas St. 19. Wake Forest 20. Louisville

1983

- ΑP
 - Houston
 - 2. Louisville
 - St. John's (N.Y.) Virginia
 - Indiana
 - 6. UNLV
 - UCLA 7.
 - North Carolina
 - ARKANSAS
 - 10. Missouri 11. Boston College
- 12. Kentucky
- 13. Villanova
- 14. Wichita St. 15. UT-Chattanooga
- 16. N.C. St.
- 17. Memphis St.
- 18. Georgia 19. Oklahoma St.

20. Georgetown

- UPI
 - Houston 1. Louisville
 - St. John's (N.Y.) 3. Virginia
 - Indiana UNLV
 - UCLA North Carolina ARKANSAS

13. Boston College

- 14. N.C. St.
- 15. Georgia 16. UT-Chattanooga
- 17. Memphis St.
- 18. Illinois St. 19. Oklahoma St.
- 20. Georgetown

ESPN/USA Today

- 1. N.C. State
- Houston
- 3. Louisville
- 4. Georgia
- Virginia
- Kentucky North Carolina
- 8. St.John's (N.Y.)
- Indiana
- 10. ARKANSAS 11. Villanova
- 12. Memphis State
- 13. Boston College
- 14. Iowa
- 15. Wichita State 16. UCLA
- 17. Ohio State
- 18. UNLV
- 19. Missouri 20. Georgetown
- 21. Fresno State
- 22. Utah 23. Syracuse
- 24. Washington St.

25. Tennessee

1984

- AP
 - North Carolina 1.
 - 2. Georgetown 3. Kentucky
 - 4. DePaul 5. Houston
 - 6. Illinois
 - Oklahoma ARKANSAS
 - Texas-El Paso 10. Purdue
 - 11. Maryland
 - 12. Tulsa 13. UNLV
 - 14. Duke 15. Washington
 - 16. Memphis St.
 - 17. Oregon St.
 - 18. Syracuse
- 19. Wake Forest 20. Temple
- UPI
 - North Carolina Georgetown
- 3. Kentucky 4. DePaul
- 5. Houston Illinois
- ARKANSAS 8. Oklahoma
- Texas-El Paso 10. Maryland
- 11. Purdue 12. Tulsa
- 13. UNLV 14. Duke 15. Washington
- Syracuse 18. Indiana 19. Auburn

16. Memphis St.

ESPN/USA Today

- Georgetown 1. Houston
- Kentucky
- 4. North Carolina
- Illinois 5. DePaul 6.
- Virginia
- Wake Forest
- Memphis State 10. UNLV
- 11. Indiana
- 12. Maryland 13. ARKANSAS
- 14. Oklahoma 15. Dayton
- 16. Louisville
- 17. Purdue 18. Syracuse
- 19. Washington
- 20. Texas-El Paso 21. Tulsa
- 22. Duke 23. Michigan 24. SMU

25. Temple

1985

- ESPN/USA Today
 - 1. Villanova
 - 2. Georgetown St.John's (N.Y.)
 - Georgia Tech Memphis State
 - Oklaĥoma 6. North Carolina 7.
- 8. Louisiana Tech Michigan
- 10. N.C. State 11. Illinois
- 12. Loyola (Ill.) 13. Dúke
- 14. Auburn 15. Boston College
- 16. Kansas 17. Syracuse
- 18. Maryland 19. Va. Ćommonwealth
- 20. UNLV 21. Ala.-Birmingham 22. Alabama

23. UCLA 24. Kentucky

UPI

3.

9.

1989

25. ARKANŚAS

- Arizona 2. Georgetown
- Illinois 4. North Carolina 5. Oklahoma
- Indiana Duke Missouri

Syracuse

10. Michigan 11. Seton Hall

15. Iowa

- 12. Stanford 13. Louisville 14. UNLV
- 16. Florida St. 17. ARKANSAS 18. N.C. St.

20. Alabama

19. West Virginia

- ESPN/USA Today
 - Michigan 1.
 - Seton Hall 3.
 - Illinois
 - Duke
 - Georgetown 5.
 - 6. Syracuse
 - Arizona
 - UNLV 10. Indiana

North Carolina

- 11. Missouri
- 12. Oklahoma 13. Louisville
- 14. N.C. State
- 15. Virginia
- 16. Iowa
- 17. Minnesota
- 18. West Virginia
- 20. ARKANSAS
- 22. Florida State 23. Texas-El Paso

- AP
 - 2. UNLV 3. Connecticut
 - Kansas
 - Georgetown
 - 11. Missouri
 - 14. Arizona
 - 17. Clemson
 - 20. Minnesota
- 22. Oregon St.

 - UNLV

 - Georgetown
- 13. La Salle

14. Duke

- 17. Clemson

- 19. Ball State
- 21. Stanford
- 24. South Alabama 25. UCLA
- 1990
 - Oklahoma
 - Michigan St.
 - 6. Syracuse ÁRKANSAS
 - Georgia Tech 10. Purdue
 - 12. La Salle
 - 15. Duke 16. Louisville
 - 18. Illinois 19. LSU
- UPI

 - Georgia Tech ARKANSAS
 - 12. Arizona
 - 15. Michigan

- 13. Michigan
- 21. Loyola (Calif.)
- 23. Alabama 24. New Mexico St.
- Oklahoma 1.
- 5. Kansas Syracuse 6.
- 11. Missouri
- 16. Louisville
- 20. New Mexico St.

22. Michigan St. 23. Georgetown 24. N.C. St.

25. Texas

23. DePaul

25. Tulane

22. Oklahoma

24. St. John's (N.Y.)

23. Virginia

22. Oklahoma St.

24. Western Kentucky

25. New Mexico St.

HAZUL	RBACKS			ALL - Ti	ME FINAL R	ANKINGS
ESPN/USA Today 1. UNLV 2. Duke 3. Georgia Tech 4. ARKANSAS 5. Connecticut 6. Purdue 7. Michigan St. 8. Minnesota 9. Loyola (Calif.) 10. Syracuse 11. Oklahoma 12. Texas 13. Clemson 14. Kansas 15. Georgetown 16. Alabama 17. Xavier (Ohio) 18. Michigan 19. La Salle 20. Missouri 21. Arizona 22. Ball State 23. UCLA 24. Louisville	ESPN/USA Today 1. Duke 2. UNLV 3. Kansas 4. North Carolina 5. ARKANSAS 6. Seton Hall 7. St. John's (N.Y.) 8. Ohio State 9. Indiana 10. Arizona 11. Temple 12. Utah 13. Oklahoma St. 14. Alabama 15. Connecticut 16. Syracuse 17. Kentucky 18. E. Michigan 19. Nebraska 20. Georgetown 21. Pittsburgh 22. New Mexico St. 23. N.C. State 24. E. Tenn. St.	ESPN/USA Today 1. Duke 2. Indiana 3. Michigan 4. Ohio State 5. Cincinnati 6. Kentucky 7. Kansas 8. UCLA 9. Oklahoma St. 10. ARKANSAS 11. Southern Cal 12. North Carolina 13. Seton Hall 14. Florida State 15. Massachusetts 16. Arizona 17. Memphis St. 18. Missouri 19. Alabama 20. Michigan St. 21. Georgia Tech 22. Texas-El Paso 23. Georgetown 24. Syracuse	ESPN/USA Today 1. North Carolina 2. Michigan 3. Kentucky 4. Kansas 5. Indiana 6. Cincinnati 7. Florida State 8. Vanderbilt 9. Duke 10. ARKANSAS 11. Seton Hall 12. Arizona 13. Temple 14. Wake Forest 15. Louisville 16. Western Kentucky 17. California 18. Virginia 19. Iowa 20. Utah 21. George Washington 22. Massachusetts 23. Xavier-Ohio 24. UCLA	ESPN/USA Today 1. ARKANSAS 2. Duke 3. Arizona 4. Florida 5. Purdue 6. Missouri 7. Connecticut 8. Michigan 9. North Carolina 10. Louisville 11. Boston College 12. Kansas 13. Kentucky 14. Syracuse 15. Massachusetts 16. Indiana 17. Marquette 18. Temple 19. Tulsa 20. Maryland 21. Oklahoma St. 22. UCLA 23. Minnesota 24. Texas	ESPN/USA Today 1. UCLA 2. ARKANSAS 3. North Carolina 4. Oklahoma St. 5. Kentucky 6. Connecticut 7. Massachusetts 8. Virigina 9. Wake Forest 10. Kansas 11. Maryland 12. Mississippi St. 13. Arizona State 14. Memphis 15. Tulsa 16. Georgetown 17. Syracuse 18. Missouri 19. Purdue 20. Michigan St. 21. Alabama 22. Utah 23. Villanova 24. Texas	ESPN/USA Today 1. Kentucky 2. Utah 3. North Carolina 4. Stanford 5. Duke 6. Arizona 7. Connecticut 8. Kansas 9. Purdue 10. Michigan St. 11. Rhode Island 12. UCLA 13. Syracuse 14. Cincinnati 15. Maryland 16. Princeton 17. Michigan 18. West Virginia 19. South Carolina 20. Ole Miss 21. New Mexico 22. ARKANSAS 23. Valparaiso 24. Washington
25. North Carolina	25. UCLA 1992	25. LSU	25. Minnesota 1994	25. Pennsylvania 1995	25. Arizona 1996	25. TCU 1999
1991 AP	1992 AP	1993 AP	1994 AP	1995 AP	ESPN/USA Today	1999 AP
 UNLV ARKANSAS Indiana North Carolina Ohio St. Duke Syracuse Arizona Kentucky Utah Nebraska Kansas Seton Hall Oklahoma St. New Mexico St. UCLA East Tenn. St. Princeton Alabama St. John's (N.Y.) Mississippi St. LSU Texas DePaul Southern Miss 	 Duke Kansas Ohio St. UCLA Indiana Kentucky UNLV Southern Cal ARKANSAS Arizona Oklahoma St. Cincinnati Alabama Michigan St. Michigan Missouri Massachusetts North Carolina Seton Hall Florida St. Syracuse Georgetown Oklahoma DePaul LSU 	 Indiana Kentucky Michigan North Carolina Arizona Seton Hall Cincinnati Vanderbilt Kansas Duke Florida St. ARKANSAS Iowa Massachusetts Louisville Wake Forest New Orleans Georgia Tech Utah Western Kentucky New Mexico Purdue Oklahoma St. New Mexico St. UNLV 	 North Carolina ARKANSAS Purdue Connecticut Missouri Duke Kentucky Massachusetts Arizona Louisville Michigan Temple Kansas Florida Syracuse California UCLA Indiana Oklahoma St. Texas Marquette Nebraska Minnesota St. Louis Cincinnati 	 UCLA Kentucky Wake Forest North Carolina Kansas ARKANSAS Massachusetts Connecticut Villanova Maryland Michigan St. Purdue Virginia Oklahoma St. Arizona Arizona St. Oklahoma Mississippi St. Utah Alabama Western Kentucky Georgetown Missouri Iowa St. Syracuse 	 Kentucky Massachusetts Syracuse Mississippi St. Kansas Cincinnati Georgetown Connecticut Wake Forest Texas Tech Arizona Utah Georgia Tech Louisville Purdue Georgia Villanova ARKANSAS UCLA Iowa State Virginia Tech Iowa Marquette North Carolina New Mexico 	 Duke Michigan St. Connecticut Auburn Maryland Utah Stanford Kentucky St. John's (N.Y.) Miami (Fla.) Cincinnati Arizona North Carolina Ohio St. UCLA Col. of Charleston ARKANSAS Wisconsin Indiana Tennessee Iowa Kansas Florida UNC-Charlotte New Mexico
UPI 1. UNLV	UPI 1. Duke	UPI 1. Indiana	UPI 1. ARKANSAS	UPI 1. UCLA	1998	ESPN/USA Today 1. Connecticut
2. ARKANSAS 3. Indiana 4. North Carolina 5. Ohio St. 6. Duke 7. Arizona 8. Syracuse 9. Nebraska 10. Utah 11. Seton Hall 12. Kansas 13. Oklahoma St. 14. UCLA 15. East Tenn. St. 16. Alabama 17. New Mexico St. 18. Mississippi St. 19. St. John's (N.Y.) 20. Princeton 21. LSU	2. Kansas 3. UCLA 4. Ohio St. 5. Arizona 6. Indiana 7. Southern Cal 8. ARKANSAS 9. Kentucky 10. Oklahoma St. 11. Michigan St. 12. Missouri 13. Alabama 14. Cincinnati 15. North Carolina 16. Florida St. 17. Michigan 18. Seton Hall 19. Georgetown 20. Syracuse 21. Massachusetts	2. North Carolina 3. Michigan 4. Kentucky 5. Arizona 6. Seton Hall 7. Cincinnati 8. Vanderbilt 9. Kansas 10. Duke 11. Florida St. 12. ARKANSAS 13. Iowa 14. Louisville 15. Wake Forest 16. Massachusetts 17. Utah 18. New Orleans 19. Georgia Tech 20. Purdue 21. UNLV	2. North Carolina 3. Purdue 4. Connecticut 5. Missouri 6. Duke 7. Massachusetts 8. Kentucky 9. Arizona 10. Louisville 11. Michigan 12. Temple 13. Kansas 14. Syracuse 15. Florida 16. California 17. UCLA 18. Indiana 19. Oklahoma St. 20. Marquette 21. Texas	 Kentucky Wake Forest Kansas North Carolina ARKANSAS Massachusetts Connecticut Villanova Michigan St. Maryland Purdue Arizona Virginia Arizona St. Oklahoma St. Mississippi St. Utah Oklahoma Alabama Syracuse Missouri 	AP 1. North Carolina 2. Kansas 3. Duke 4. Arizona 5. Kentucky 6. Connecticut 7. Utah 8. Princeton 9. Cincinnati 10. Stanford 11. Purdue 12. Michigan 13. Ole Miss 14. South Carolina 15. TCU 16. Michigan St. 17. ARKANSAS 18. New Mexico 19. UCLA	2. Duke 3. Michigan St. 4. Ohio St. 5t. Kentucky 5t. St. John's (N.Y.) 7. Auburn 8. Maryland 9. Stanford 10. Utah 11. Cincinnati 12t.Miami (Fla.) 12t.Gonzaga 14. Temple 15. Iowa 16. Arizona 17. Florida 18. North Carolina 19. Oklahoma 20. Miami (Ohio) 21. UCLA

22. St. Louis

23. Minnesota

25. Ala.-Birmingham

24. Nebraska

22t.Iowa St. 24. Oregon

25. Stanford

* UPI poll discontin-

ued following 1996

season

20. Maryland 21. Syracuse 22. Illinois 23. Xavier

24. Temple

25. Murray St.

23. Kansas 24. SW Missouri St. 25. ARKANSAS

22. Purdue

ALL - AMERICANS



John Adams 1941 – Helms Foundation 1st/ *Converse Yearbook* 2nd



Tommy Boyer 1963 - UPI, Converse HM



Ron Brewer

1978 – Converse, USBWA, WA 1st/
AP 2nd/BW 3rd
Helms Foundation

1977 – Helms Foundation



Ronnie Brewer 2006 - Basketball Times 3rd AP, CollegeInsider.com HM




Jerry Carlton 1961 - Converse HM



Todd Day 1992 – WA 1st/NABC, TSN, BW 2nd/ AP & UPI 3rd 1991 – WA 1st/AP 2nd/ BT, NABC, BW 3rd 1990 - Basketball Times 3rd



Marvin Delph 1978 – *Converse Yearbook* 2nd 1977 - AP, TSN HM



Bill Flynt 1946 – Helms Foundation 3rd



Fred Grim 1958 - Associated Press HM



Scott Hastings 1982 - Helms Foundation 1981 - Helms Foundation



George Kok 1946 – The *Sporting News* 2nd 1948 – AP 3rd



Gene Lambert 1929 – Helms Foundation 1st



Lee Mayberry 1992 – AP, *Basketball Times* & NABC 3rd



Sidney Moncrief 1979 – AP, Converse, NABC, USBWA, WA 1st/TSN & UPI 2nd 1978 – WA 1st/UPI 2nd/AP, NABC 3rd/Helms

1977 - AP, TSN HM



Tom Pickell 1929 – *College Humor* Magazine



Ike Poole 1936 – Helms Foundation 1st/ Converse 2nd



Clyde Rhoden 1960 - Converse HM



Jack Robbins 1938 - NEA 3rd



Alvin Robertson 1984 - UPI 2nd/AP 3rd



Glen Rose 1928 – Helms Foundation 1st (1978 NABC Golden Anniversary Award)

ALL - AMERICANS



Wear Schoonover 1930 – *College Humor* Magazine 2nd



James "Doc" Sexton 1932 – College Humor Magazine 3rd 1931 – College Humor Magazine 3rd



Martin Terry 1973 – Helms Foundation 1st



Scotty Thurman

1995 – Basketball Times 3rd
Associated Press HM

1994 - Associated Press HM



Darrell Walker 1983 – AP/Converse & UPI 2nd Helms Foundation



Corliss Williamson 1995 – TSN, WA, BW 1st/AP, NABC, UPI, USBWA 2nd 1994 – WA 1st/AP, NABC, UPI, USBWA, BW 2nd/BT 3rd



Clayton Wynne 1943 – Pic Magazine 3rd

Note: AP (1948-) and UPI (1949-96) selected only a first team until 1951;College Humor Magazine selected teams from 1929-33 and in 1936; Converse Yearbook selected teams from 1932-83; the Helms Foundation (1905-83) selected only a first team; the NABC selected only a first team until 1948; NEA (Newspaper Enterprise Association) selected teams from 1917-73; Pic Magazine selected teams from 1942-44; The Sporting News selected teams from 1943-46 and since 1997; the USBWA (United States Basketball Writers Association) selected a 10-player first team from 1957-83, five-player first and second teams from 1984-97 and added a third team in 1998; and the Wooden Award has selected a first and second team since 1977.

FRESHMAN ALL-AMERICANS



Patrick Beverley 2007 - CollegeInsider.com 1st Basketball Times 2nd Rivals.com, CollegeHoops.net 3rd



Ronnie Brewer 2004 – Rivals.com 2nd College Basketball News 3rd



Courtney Fortson 2009 – CollegeHoops.net 3rd




Joe Johnson 2000 – Basketball Times 2nd



Marshawn Powell 2010 - Rivals.com 3rd



Scotty Thurman 1993 – The Sporting News 1st



Corliss Williamson 1993 – The Sporting News 1st

Legend

AP – Associated Press

BT – Basketball Times

BW - Basketball Weekly

Converse – Converse Magazine

NABC - National Association of Basketball Coaches

NEA – Newspaper Enterprises Association

TSN – The Sporting News

UPI – United Press International

USBWA – United States Basketball Writers Association

WA – Wooden Award

RAZORBACKS IN THE NBA



Atlanta Hawks

Scott Hastings Joe Johnson Andrew Lang Sidney Moncrief



Boston Celtics

Todd Day Joe Johnson Joe Kleine



Chicago Bulls

Ron Brewer Ronnie Brewer Tony Brown Joe Kleine Andrew Lang Jannero Pargo Darrell Walker



Cleveland Cavaliers

Ron Brewer



Dallas Mavericks

Oliver Miller



Denver Nuggets

Scott Hastings Darrell Walker Sonny Weems



Detroit Pistons

Corey Beck Scott Hastings Oliver Miller Isaiah Morris Alvin Robertson Darrell Walker Corliss Williamson



Golden State Warriors

Ron Brewer



Houston Rockets

Rockets
Tony Brown



Indiana Pacers Tony Brown



Los Angeles Clippers

Clippers Tony Brown



Los Angeles Lakers

Tony Brown Joe Kleine Jannero Pargo



Memphis Grizzlies

Ronnie Brewer Lee Mayberry



Miami Heat

Todd Day Scott Hastings



Milwaukee Bucks

Tony Brown
Todd Day
Andrew Lang
Lee Mayberry
Sidney Moncrief
Alvin Robertson



Minnesota Timberwolves

Todd Day Andrew Lang Oliver Miller



New Jersey Nets

Ron Brewer Tony Brown Joe Kleine



New Orleans Hornets

Corey Beck Derek Hood Jannero Pargo



New York Knicks

Scott Hastings Andrew Lang Melvin McGaha Darrell Walker



Oklahoma City Thunder

Tony Brown Dean Tolson



Philadelphia 76ers

Andrew Lang Corliss Williamson



Phoenix Suns

Todd Day Joe Johnson Joe Kleine Andrew Lang Oliver Miller



Portland Trailblazers

Ron Brewer Byron Irvin Joe Kleine



Sacramento Kings

Joe Kleine Clint McDaniel Oliver Miller Corliss Williamson



San Antonio Spurs

Ron Brewer Alvin Robertson



Toronto Raptors

Oliver Miller Jannero Pargo Alvin Robertson Sonny Weems Corliss Williamson



Utah Jazz

Ronnie Brewer Tony Brown



Washington Wizards

Byron Irvin Darrell Walker

Note: Listing updated at end of 2010-11 NBA season.

RAZORBACKS IN THE NBA

All-Time NBA Draft Picks

Ambler, Bob - 1951, 7th round, #62, Tri-Cities Blackhawks (now Atlanta)

Ballentine, Charles – 1985, 6th round, #120, Sacramento Kings

Brewer, Ron – 1978, 1st round, #7, Portland Trailblazers

Brewer, Ronnie – 2006, 1st round, #14, Utah Jazz

Brown, Tony - 1982, 4th round, #82, New Jersey Nets

Carlton, Jerry – 1962, 13th round, #96, St. Louis Hawks (now Atlanta)

Day, Todd – 1992, 1st round, #8, Milwaukee Bucks

Delph, Marvin – 1979, 6th round, #110 Boston Celtics;

1978, 3rd round, #65, Buffalo Braves (now Los Angeles Clippers)

Grim, Fred – 1958, 5th round, #38, Syracuse Nationals

Hastings, Scott – 1982, 2nd round, #29, New York Knicks

Johnson, Joe – 2001, 1st round, #10, Boston Celtics

Kleine, Joe – 1985, 1st round, #6, Sacramento Kings

Lang, Andrew – 1988, 2nd round, #28, Phoenix Suns

Mayberry, Lee – 1992, 1st round, #23, Milwaukee Bucks

Miller, Oliver – 1992, 1st round, #22, Phoenix Suns

Moncrief, Sidney – 1979, 1st round, #5, Milwaukee Bucks

Morris, Isaiah – 1992, 2nd round, #37, Miami Heat

Peterson, Keith – 1982, 8th round, #165, Dallas Mavericks

Reed, U.S. - 1981, 5th round, #104, Kansas City Kings (now Sacramento Kings)

Robertson, Alvin – 1984, 1st round, #7, San Antonio Spurs

Robinson, Darnell – 1996, 2nd round, #58, Dallas Mavericks

Schall, Steve – 1980, 10th round, #209, San Antonio Spurs;

1979, 5th round, #106, San Antonio Spurs

Sutton, Leroy – 1984, 8th round, #176, Dallas Mavericks

Terry, Martin – 1973, 3rd round, #39, Chicago Bulls

Tolson, Dean – 1974, 5th round, #80, Seattle Supersonics

Walker, Darrell – 1983, 1st round, #12, New York Knicks

Weems, Sonny - 2008, 2nd round, #39, Chicago Bulls

White, Dennis - 1974, 10th round, #167, KC-O

Williamson, Corliss – 1995, 1st round, #13, Sacramento Kings

Zahn, Allan – 1980, 7th round, #153, San Antonio Spurs

All-NBA Teams

2010 - Joe Johnson, Third Team, Atlanta

1986 – Sidney Moncrief, Second Team, Milwaukee; Alvin Robertson, Second Team, San Antonio

1985 - Sidney Moncrief, Second Team, Milwaukee

1984 - Sidney Moncrief, Second Team, Milwaukee

1983 - Sidney Moncrief, First Team, Milwaukee

1982 - Sidney Moncrief, Second Team, Milwaukee

All-Defensive Teams

1991 – Alvin Robertson, First Team

1990 - Alvin Robertson, Second Team

1989 – Alvin Robertson, Second Team

1988 – Alvin Robertson, Second Team

1987 - Alvin Robertson, First Team

1986 – Sidney Moncrief, First Team, Milwaukee; Alvin Robertson, Second Team, San Antonio

1985 – Sidney Moncrief, First Team, Milwaukee

1984 – Sidney Moncrief, First Team, Milwaukee

1983 – Sidney Moncrief, First Team, Milwaukee

1982 – Sidney Moncrief, Second Team, Milwaukee

NBA All-Rookie Team

Ron Brewer, 1978-79, First Team

NBA Sixth Man of the Year

Corliss Williamson, 2001-02

NBA Defensive Player of the Year

Sidney Moncrief, 1982-83 & 1983-84 Alvin Robertson, 1985-86

NBA Most Improved Player

Alvin Robertson, 1985-86, San Antonio

NBA Titles

Scott Hastings, 1990, Detroit Corliss Williamson, 2004, Detroit

All-Star Appearances

Joe Johnson – 5

Sidney Moncrief – 5

Alvin Robertson – 4

NBA Player of the Month Award

Joe Johnson March '08 (East) Sidney Moncrief December '81 Alvin Robertson December '85



Corliss Williamson was the No. 13 pick by the Sacramento Kings in the 1995 NBA Draft.



Joe Johnson is one of six Razorbacks to be picked among the top 10 in the draft. He was taken No. 10 in 2001.



Like father, like son, Ronnie Brewer followed in his father's footsteps as a first-round NBA Draft pick from Arkansas in 2006.

Lettermen

<u>A</u>		
Adams, Elmo	1950	Beebe, Ark.
Adams, Johnny	1939, 40, 41	Beebe, Ark.
Adams, Marvin	1952, 53, 54	Caddo, Okla.
Adams, O'Neal	1940, 41, 42	Beebe, Ark.
Adams, Robert	1948, 1950	Mulberry, Ark.
Adams, Rolla	1924, 25, 26	
Adebayo, Sunday	1998	Benin City, Nigeria
Alexander, Glendon	1997	Carrolton, Texas
Allison, Kent	1975	South Bend, Ind.
Ambler, Robert	1949, 50 ,51	Texarkana, Ark.
Anderson, Bobby	1961, 62	Pine Bluff, Ark.
Ayers, James	1926	Dierks, Ark.

В		
Bailey, Alvin	1979	West Helena, Ark.
Baker, Carl	2000, 01, 02, 03	Palestine, Ark.
Baker, Shawn	1987, 88	Tulsa, Okla.
Balentine, Charles	1982, 83, 84, 85	Newport, Ark.
Bane, Jim	1963, 64	Branson, Mo.
Barnes, Alton	1970	Pine Bluff, Ark.
Barnett, Jerald	1954, 55, 56	Harrison, Ark.
Bass, Jody	1972, 73	Denton, Texas
Bates, Steve	1978	Fort Wayne, Ind.
Beall, Elstner	1933	
Beck, Corey	1993, 94, 95	Memphis, Tenn.
Bedford, Darryl	1983, 84	Smyrna, Ga.
Bennett, Chris	1976, 78	Little Rock, Ark.
Benton, James	1937, 38	Fordyce, Ark.
Beverley, Patrick	2007, 08	Chicago, III.
Biggers, Ray	1992, 93, 94	Houston, Texas
Biley, Ken	1991, 92, 93, 94	Pine Bluff, Ark.
Birden, Robert	1974, 75, 76	Pine Bluff, Ark.
Blackburn, Clifford	1924	Danville, Ark.
Blackmon, Jamar	2003, 04	Little Rock, Ark.
Blasingame, John	1960, 61	Monette, Ark.
Borgsmiller, John	1950	
Boss, Ora Lee	1958, 59	Green Forest, Ark.
Bowers, Arlyn	1989, 90, 91	Menphis, Tenn.
Box, Larry	1972	Leachville, Ark.
Boyer, Tommy	1961, 62, 63	Fort Smith, Ark.
Bradley, A.B.	1942, 43	Clinton, Ark.




Roger Crawford

Bradley, Pat	1996, 97, 98, 99	Everett, Mass.
Brady, Harold	1937, 38	
Brannon, Robert	1983	Columbia, S.C.
Brasfield, Travis	1932, 33, 34	
Brewer, Ron	1976, 77, 78	Fort Smith, Ark.
Brewer, Ronnie	2004, 05, 06	Fayetteville, Ark.
Briggs, E.J.	1940	
Britt, Marcus	2008, 09, 10, 11	Madison, Ark.
Britt, Maurice	1939	Lonoke, Ark.
Brodie, Frank	1936, 37	
Brown, Mike	1972	White Hall, Ark.
Brown, Tony	1979, 80, 81, 82	Chicago, III.
Bryant, Gerald	1951	Many, La.
Bryant, Glenn	2010, 11	Detroit, Mich.
Buckner, Ray	1975, 76, 77	Pine Bluff, Ark.
Burk, Houston	1925, 26, 27	
Butler, Walter "Pete"	1955, 56	Jefferson City, Mo.
Byles, Tony	1946, 47	Robeline, La.

С		
Campbell, Doug	1972, 73	Lyons, Kan.
Campbell, Johnny	1947, 48	Harrison, Ark.
Carlton, Jerry	1960, 61, 62	Sheridan, Ark.
Carpenter, Gordon	1941,42, 43	
Carpenter, Jay	1957, 58, 59	Jefferson City, Mo.
Carpenter, Mike	1986	Knoxville, Tenn.
Carter, Alan	1943	
Cathcart, James	1948, 49, 50	
Chambers, Lendon	1939	
Clark, Andre	2009	North Little Rock, Ark.
Clark, Carter	2001	Springfield, Mo.
Clarke, Rotnei	2009, 10, 11	Verdigris, Okla.
Cleveland, T.J.	1999, 2000, 01	, 02 Birmingham, Ala.
Clifton, Gus	1932	
Coffman, M.B. "Skippy"	1962, 63	Little Rock, Ark.
Coleman, Paul	1948, 49	
Cone, Benton	1967, 68, 69	Wilmot, Ark.
Cook, Orval	1964, 65, 66	Cleveland, Okla.
Copeland, Jody	1945	
Corzine, Corky	1976	Florissant, Mo.
Counce, Jim	1975, 76, 77, 7	78 Memphis, Tenn.
Cox, Stephen	2008, 09, 10	Jonesboro, Ark.
Craft, Reggie	1979	
Crane, Jay	1984, 85, 86	Ft. Worth, Texas
Cranford, Preston	2004, 06, 07	Heber Springs, Ark.
Crawford, Roger	1993, 94	Birmingham, Ala.
Credit, Mario	1987, 88, 89, 9	O Kansas City, Kan.
Creighton, Milan	1929, 30, 31	Gothenberg, Neb.
Crockett, James	1978, 79	West Helena, Ark.
Cutts, Willie	1983	Fort Worth, Texas

D		
Davis, Brandon	1998, 99, 2000, 01	Camden, Ark.
Davis, Kendrick	2003, 04	Houston, Texas
Davis, Nick	1996, 97, 98	Columbia, S.C.
Davis, Shawn	1989, 90, 91, 92	Maud, Texas
Day, Terry	1955, 56, 57	Magnolia, Ark.
Day, Todd	1989, 90, 91, 92	Memphis, Tenn.
Dean, Brandon	1999, 2000, 01, 02	Monroe, La.
DeBose, Keenan	1983, 84	Killeen, Texas
Delph, Marvin	1975, 76, 77, 78	Conway, Ark.
Dickson, Joe	1955, 56, 57	Little Rock, Ark.
Dillard, Alex	1994, 95	Bassemer, Ala.
Donaldson, John	1938	

Dunn, Wayne	1956, 57, 58	Hampton, Ark.
Dykes, Jimmy	1982, 83, 84	Fayetteville, Ark.
E		
Eddins, Blake	2000, 01, 02, 03	Montgomery, Ala.
Eidson, Harold	1929	Centerville, Ark.
Eldridge, James	1968, 69, 70	Green Forest, Ark.
Elkins, Orval	1952, 53, 54	Minden, La.
Engskov, John	1994, 95, 96	Berryville, Ark.
Ervin, Gary	2007, 08	Brooklyn, N.Y.
F		
Famutimi, Olu	2004, 05	Flint, Mich.
Farmer, Jemal	2010, 11	Chicago, III.
Ferguson, Eric	2003, 04, 05, 06	Long Island, N.Y.
Fletcher, Clyde	1991, 92	Memphis, Tenn.
Flynt, Bill	1944, 45, 46	Lonoke, Ark.
Fortson, Courtney	2009, 10	Montgomery, Ala.
Foster, Pat	1959, 60, 61	Emerson, Ark.
Freeman, Allie	1985, 86, 87, 88	Little Rock, Ark.
Freeman, Wally	1966, 67	Sheridan, Ark.
Frieberger, John	1939, 40, 41	Point, Texas
Friess, Brad	1979, 80, 81, 82	Austin, Texas
Fulton, John	1935	Malvern, Ark.



Clyde Fletcher

G		
Gammill, Gerald	1939, 40	
Garner, Ronnie	1959, 60, 61	Hot Springs, Ark.
Gehring, Ken	1977	Akron, Ohio
Gibson, Ray	1931, 32, 33	Prairie Grove, Ark.
Gilbert, Jason	1999	Mountain View, Ark.
Gilliland, Elwin	1935, 36, 37	Beebe, Ark.
Gipson, Teddy	1999, 2000, 01,	02 Farmerville, La.
Gomez, Dionisio	2000, 01, 02, 03	Fayetteville, Ark.
Green, Steve	1997	Monticello, Ark.
Grim, Fred	1956, 57, 58	Green Forest, Ark.
Grindle, LaVerne	1959, 60	Overton, Texas
Grisham, Larry	1957, 58	Jonesboro, Ark.
Grisham, Larry	1969	White Hall, Ark.
Guess, Charles	1965, 66	

Н		
Hagood, Leslie	1938	
Haizlip, Ralph	1927, 28	Hot Springs, Ark.
Hale, Arthur	1927, 28, 29	Fayetteville, Ark.
Hale, Harrison, Jr.	1930	Fayetteville, Ark.
Hall, Antwon	1996	Chicago, III.
Hamilton, Ray	1936, 37, 38	Lonoke, Ark.
Hankins, Justin	1999	Elkins, Ark.
Hankins, Zane	1958, 59	Newport, Ark.
Hastings, Scott	1979, 80, 81, 82	2 Independence, Kan.
Hawkins, Darrell	1989, 90, 92, 93	3 Prairie View, Texas
Hays, Dennie	1936	
Heider, Joel	1971, 72	Kansas City, Kan.
Henderson, Jethro	1930	Hot Springs, Ark.
Henry, Jason	2009	West Memphis, Ark.
Hess, Jack	1950, 51	Verden, Okla.
Hester, Bill (Toar)	1951	Hall Summitt, La.
Hickey, Howard	1939, 40, 41	Clarksville, Ark.
Hill, Steven	2005, 06, 07, 08	
Hilliard, Keith	1980	Memphis, Tenn.
Hogue, Larry	1962, 63, 64	North Little Rock, Ark.
Holt, Ken	1929, 30, 31	•
Honea, Robert	1942	
Honea, Elmer	1935	Fayetteville, Ark.
Hood, Derek	1996, 97, 98, 99	•
Horrell, Scott	1980	Marmaduke, Ark.
Horsell, J.L.	1934, 35, 36	•
Horst, Howard	1928	
Horton, Clifford	1947, 48	Marshall, Ark.
Howell, Jim Lee	1934, 35, 36	Lonoke, Ark.
Howell, Lenzie	1989, 90	Dallas, Texas
Hudspeth, Gerald	1949, 50	St. Joe, Ark.
Huery, Ron	1987, 88, 90, 9	
Hunter, Vincent	2004, 06, 07, 08	
Hurd, Anthony	1987	Kansas City, Mo.
Hutchison, Kenny	1985, 86, 87	New York, N.Y.
, , , , , , , , , , , , , , , , , , , ,	,,	,
1		
Irvin, Byron	1985, 86	Chicago, III.
, _ ,	,	
J		
Jay, Jim	1963, 64	Lincoln, Ark.
Jefferies, Chris	1999	Fresno, Calif.
Jefferson, Dontell	2005, 06	Lithonia, Ga.
Jelks, J.L.	1931 32, 33	Jonesboro, Ark.
Jennings, Jason	1998, 99	Bald Knob, Ark.
Johnson, Delvon	2010, 11	Chicago, III.
Johnson, Joe	2000, 01	Little Rock, Ark.
Joliff, Charles	1944, 45, 46	Manila, Ark.
Jones, Ben	1943, 44	Watlenson, Ark.
Jones, Loyd	1960	Lincoln, Ark.
1 11 11	0000 04	

Jones, Matt

Jones, Michael

Jordan, Berry

2002, 04

2002

2002, 03, 04, 05

K

17		
Kays, Paul	1928	Fayetteville, Ark.
Kearns, Kenneth	1945, 46, 48	
Kearns, Walter	1951, 52, 53	Denton, Texas
Keeling, Lance	1997, 99	St. Joe, Ark.
Keeter, Danny	1969, 70	Mountain Home, Ark.
Kelly, Carey	1980, 81, 82, 83	Canton, Miss.
Kendall, Bruce	1931, 32, 33	Berryville, Ark.
Kimbrell, Jacky	1967, 68, 69	Turrell, Ark.
King, Cyrus	1924, 25	Stuttgart, Ark.
Kissee, Jim	1964, 65	Marshfield, Mo.
Kitchen, Robert	1983, 84 Mus	kegon Heights, Mich.
Kleine, Joe	1983, 84, 85	Slater, Mo.
Kok, George	1945, 46, 47, 48	Grand Rapids, Mich.
Kretschmar, Joe	1956	Jefferson City, Mo.

L		
Lambert, Eugene, Jr.	1951, 52, 53	Fayetteville, Ark
Lambert, Eugene, Sr.	1928, 29	Augusta, Ark
Lane, Alonzo	2000, 01, 02, 03	Canton, Miss
Lang, Andrew	1985, 86, 87, 88	Pine Bluff, Ark
Lee, Almer	1970, 71	Fort Smith, Ark
Lewis, Tryon	1952	Fayetteville, Ark
Linn, Warren	1990, 92, 93	Tulsa, Okla
Lively, Charles	1943	Des Arc, Ark
Lockard, Don	1936, 37, 38	
Logue, Donald	1950	Fayetteville, Ark
Lucas, Mike	1985	Dallas, Texas
Lucke, Joel	1951, 52, 53	Pine Bluff, Ark
Lunday, Kenneth	1935, 36	Miami, Okla



Almer Lee

M

Fort Smith, Ark.

Little Rock, Ark.

Jacksonville, Fla.

Magness, Jim 1963, 64 Hot Springs, Ark. Hickory, Va. Mann, Marvin 1961 Marks, Larry 1988, 89, 90 Columbia, Tenn. Martin, Elmer 1992, 93, 94, 95 Memphis, Tenn. Martin, Neal 1938, 39 Texarkana, Ark.

1936, 37 Martin, Robert Mayberry, Lee 1989, 90, 91, 92 Tulsa, Okla. McAlister, Leslie (Mack) 1968, 70 Jonesboro, Ark. 1977 Marshfield, Wis. McClary, Cam

Lettermen

McCurdy, Sean	2006, 07	Westport, Conn
McConnell, J.D.	1964, 65, 66	Fayetteville, Mo
McDaniel, Clint	1992, 93, 94, 95	Tulsa, Okla
McDonald, Leo	1954, 55	Many, La
McGaha, Melvin	1944, 45, 46, 47	Oak Grove, La
McGowan, Cyrus	2006, 07	Meridian, Miss
McGuire, J.C.	1924	
McKellar, Philip	1987 No	rth Little Rock, Ark
McKenzie, Robert	1968, 69, 70	White Hall, Ark
Medlock, Rickey	1973, 74, 75	Cave City, Ark
Merritt, Reggie	1993, 94, 95, 96	Little Rock, Ark
Miller, Oliver	1989, 90, 91, 92	Ft. Worth, Texa
Miller, D. L.	1950, 51	Van Buren, Ark
Mills, William	1985, 86	Perkins, Ga
Mitchell, A.E.	1930	
Modica, Jonathon	2003, 04, 05, 06	Smackover, Ark
Moncrief, Sidney	1976, 77, 78, 79	Little Rock, Ark
Monk, Marcus	2005	Lepanto, Ark
Moody, Taft	1933, 34	
Mooney, Fred	1970, 71	Jonesboro, Ark
Moore, Brandon	2009	New Orleans, La
Moore, Stephan	1985, 86, 87, 88	Cushing, Okla
Morris, Isaiah	1991, 92	Richmond, Va
Morrison, Alan	1960, 61	Texarkana, Ark
Mukubu, Wen	2003, 04	Miami, Fla
Munsey, Sammy	2006	Little Rock, Ark
Murphy, Tom	1931, 32, 33	Batesville, Ark
Murphy, Vernon	1971, 72	Texarkana, Texa
Murry, Ernie	1990, 91	Wabbeska, Ark



Vernon Murphy

ı		

Nash, Eugene	1979, 80, 81, 82	Tyronza, Ark.
Newby, Jack	1934	Little Rock, Ark.
Nichols, Deno	1944	
Nobles, Julysses	2010, 11	Jackson, Miss.
Norton, Ricky	1981, 82, 83, 84	Okolona, Ark.
Nutt, Houston	1977	Little Rock, Ark.

Oliver, Tom	1930	Jacksonville, Ark.

Lettermen

P		
Pargo, Jannero	2001, 02	Chicago, III.
Parker, Curtis	1924, 26	Winthrop, Ark.
Pauley, Dan	1974	Kansas City, Mo.
Peterson, Jeff	2011	Springfield, Mo.
Peterson, Keith	1979, 80, 81, 82	Little Rock, Ark.
Pharis, Billy	2004	Van Buren, Ark.
Pickell, Elbert	1924, 25, 26	
Pickell, Tom	1927, 28, 29	
Pickren, Jim	1929, 30, 31	Salem, Ark.
Pilgrim, Lawson	1977	Conway, Ark.
Pitts, R.C.	1940, 41, 42	Oxford, Miss.
Poerschke, Eric	1984, 85, 86, 87	Houston, Texas
Poole, H.L.Ike	1934, 35, 36	McGehee, Ark.
Powell, Marshawn	2010, 11	Newport News, Va.
Prewitt, Roy	1928, 29, 30	Grady, Ark.
Price, Norman	1949, 50, 51	Mansfield, Ark.
Price, Steve	1973,74, 75	Delray Beach, Fla.

R		
Rankin, Tommy	1958, 59, 60	Jonesboro, Ark.
Rankin, Roxie	1944, 47	Fayetteville, Ark.
Ratliff, Mike	1984, 85, 86, 87	Brooklyn, N.Y.
Ray, Herman	1935	Little Rock, Ark.
Reed, U.S.	1978, 79, 80, 81	Pine Bluff, Ark.
Rehl, Kevin	1985, 86	Verma-Alma, Okla.
Reid, Kareem	1996, 97, 98, 99	Bronx, N.Y.
Renfro, Elza	1924	Fayetteville, Ark.
Rhoden, Clyde	1959, 60, 61	Hot Springs, Ark.
Richie, Ocie	1945	
Rimac, Davor	1992, 93, 94, 95	Zagreb, Croatia
Rittman, Richard	1957, 58	Stuttgart, Ark.
Robbins, Jack	1936, 37, 38	Little Rock, Ark.
Robbins, Nobel	1941	
Robertson, Alvin	1982, 83, 84	Barberton, Ohio
Robinson, Darnell	1994, 95, 96	Oakland, Calif.
Rogers, Jerry	1961, 62 No	rth Little Rock, Ark.
Rose, Glen	1926, 27, 28 No	rth Little Rock, Ark.
Rose, Scott	1983, 84, 85, 86	Memphis, Tenn.

A St ANS	
	•

Floyd Sagely

Rowland, Tommy 1965, 66, 67 Little Rock, Ar			
Rucker, Paul 1934, 35 Bauxite, Ar Ruckman, Charles 1925, 26 S Sagely, Floyd 1952, 53, 54 Van Buren, Ar Sailer, Bill 1952, 53 Branson, M Sanchez, Michael 2009, 10, 11 Springdale, Ar Satchell, Larry 2000, 01, 02, 03 Waco, Texa Saulsberry, Daryll 1975, 76 Albequerque, N.M Schall, Steve 1976, 77, 78, 79 Raytown, M Schoonover, Wear 1928, 29, 30 Pocahontas, Ar Schulte, Jack 1974, 75, 76 Ellisville, M Schumchyk, Frank 1944, 45, 46 Long Island, N. Schumchyk, Mike 1944, 45, 46 Long Island, N. Scott, Darryl 1985, 86 Wynne, Ar Scott, Darvil 1979 South Bend, In Scott, David 1979 South Bend, In Scott, Tim 1987, 88 Little Rock, Ar Scroggins, Carroll 1953, 54, 55 Center Ridge, Ar Searls, John 1971 Pine Bluff, Ar Self, David 1966, 67	Rousseau, Steve	1964, 65, 66	Dewitt, Ark.
Sagely, Floyd	Rowland, Tommy	1965, 66, 67	Little Rock, Ark.
Sagely, Floyd 1952, 53, 54 Van Buren, Ar Sailer, Bill 1952, 53 Branson, M Sanchez, Michael 2009, 10, 11 Springdale, Ar Satchell, Larry 2000, 01, 02, 03 Waco, Texa Schall, Steve 1976, 77, 78, 79 Raytown, M Schoonover, Wear 1928, 29, 30 Pocahontas, Ar Schulte, Jack 1974, 75, 76 Ellisville, M Schumchyk, Frank 1944, 45, 46 Long Island, N. Schumchyk, Mike 1944, 45, 46 Long Island, N. Scott, Darryl 1985, 86 Wynne, Ar Scott, David 1979 South Bend, In Scott, Rickey 2011 Irving, Texa Scott, Tim 1987, 88 Little Rock, Ar Scroggins, Carroll 1953, 54, 55 Center Ridge, Ar Searles, John 1971 Pine Bluff, Ar Self, David 1966, 67, 68 El Dorado, Ar Self, Jewell 1959 Little Rock, Ar Sexton, Doc 1931, 32, 33 Shaw, Raymond 1952, 53, 54 Lafayette, L	Rucker, Paul	1934, 35	Bauxite, Ark.
Sagely, Floyd 1952, 53, 54 Van Buren, Ar Sailer, Bill 1952, 53 Branson, M Sanchez, Michael 2009, 10, 11 Springdale, Ar Satchell, Larry 2000, 01, 02, 03 Waco, Texa Saulsberry, Daryll 1975, 76 Albequerque, N.B Schall, Steve 1976, 77, 78, 79 Raytown, M Schonoover, Wear 1928, 29, 30 Pocahontas, Ar Schulte, Jack 1974, 75, 76 Ellisville, M Schumchyk, Frank 1944, 45, 46 Long Island, N. Schumchyk, Mike 1944, 45, 46 Long Island, N. Scott, David 1979 South Bend, In Scott, Rickey 2011 Irving, Texa Scott, Rickey 2011 Irving, Texa Scott, Tim 1987, 88 Little Rock, Ar Scerles, John 1971 Pine Bluff, Ar Self, David 1966, 67, 68 El Dorado, Ar Self, Jewell 1959 Little Rock, Ar Sexton, Doc 1931, 32, 33 Shaw, Raymond 1952, 53, 54 Lafayette, L <	Ruckman, Charles	1925, 26	
Sagely, Floyd 1952, 53, 54 Van Buren, Ar Sailer, Bill 1952, 53 Branson, M Sanchez, Michael 2009, 10, 11 Springdale, Ar Satchell, Larry 2000, 01, 02, 03 Waco, Texa Saulsberry, Daryll 1975, 76 Albequerque, N.B Schall, Steve 1976, 77, 78, 79 Raytown, M Schonoover, Wear 1928, 29, 30 Pocahontas, Ar Schulte, Jack 1974, 75, 76 Ellisville, M Schumchyk, Frank 1944, 45, 46 Long Island, N. Schumchyk, Mike 1944, 45, 46 Long Island, N. Scott, David 1979 South Bend, In Scott, Rickey 2011 Irving, Texa Scott, Rickey 2011 Irving, Texa Scott, Tim 1987, 88 Little Rock, Ar Scerles, John 1971 Pine Bluff, Ar Self, David 1966, 67, 68 El Dorado, Ar Self, Jewell 1959 Little Rock, Ar Sexton, Doc 1931, 32, 33 Shaw, Raymond 1952, 53, 54 Lafayette, L <	c		
Sailer, Bill 1952, 53 Branson, M Sanchez, Michael 2009, 10, 11 Springdale, Ar Satchell, Larry 2000, 01, 02, 03 Waco, Text Saulsberry, Daryll 1975, 76 Albequerque, N.M Schall, Steve 1976, 77, 78, 79 Raytown, M Schonover, Wear 1928, 29, 30 Pocahontas, Ar Schulte, Jack 1974, 75, 76 Ellisville, M Schumchyk, Frank 1944, 45, 46 Long Island, N. Schumchyk, Mike 1944, 45, 46 Long Island, N. Scott, Darryl 1985, 86 Wynne, Ar Scott, Darryl 1985, 86 Wynne, Ar Scott, Rickey 2011 Irving, Text Scott, Rickey 2011 Irving, Text Scott, Tim 1987, 88 Little Rock, Ar Scarles, John 1971 Pine Bluff, Ar Searles, John 1971 Pine Bluff, Ar Setl, Jewell 1959 Little Rock, Ar Sexton, Doc 1931, 32, 33 Shaw, Raymond 1952, 53, 54 Lafayette, L Shepherd, R		1952, 53, 54	Van Buren, Ark.
Sanchez, Michael 2009, 10, 11 Springdale, Ar Satchell, Larry 2000, 01, 02, 03 Waco, Text Saulsberry, Daryll 1975, 76 Albequerque, N.M Schall, Steve 1976, 77, 78, 79 Raytown, M Schonover, Wear 1928, 29, 30 Pocahontas, Ar Schulte, Jack 1974, 75, 76 Ellisville, M Schumchyk, Frank 1944, 45, 46 Long Island, N. Schumchyk, Mike 1944, 45, 46 Long Island, N. Scott, Darryl 1985, 86 Wynne, Ar Scott, Darryl 1985, 86 Wynne, Ar Scott, Rickey 2011 Irving, Text Scott, Rickey 2011 Irving, Text Scott, Tim 1987, 88 Little Rock, Ar Scarles, John 1971 Pine Bluff, Ar Searles, John 1971 Pine Bluff, Ar Self, David 1966, 67, 68 El Dorado, Ar Sexton, Doc 1931, 32, 33 Little Rock, Ar Sexton, Boc 1993, 32, 33 Chicago, I Shaw, Raymond 1952, 53, 54 <td< td=""><td></td><td></td><td>•</td></td<>			•
Satchell, Larry 2000, 01, 02, 03 Waco, Text Saulsberry, Daryll 1975, 76 Albequerque, N.M. Schall, Steve 1976, 77, 78, 79 Raytown, M Schonoover, Wear 1928, 29, 30 Pocahontas, Ar Schulte, Jack 1974, 75, 76 Ellisville, M Schumchyk, Frank 1944, 45, 46 Long Island, N. Schumchyk, Mike 1985, 86 Wynne, Ar Scott, Darryl 1995, 86 Wynne, Ar Scott, Darvid 1979 South Bend, In Scott, Tim 1987, 88 Little Rock, Ar Scroggins, Carroll 1953, 54, 55 Center Ridge, Ar Searles, John 1971 Pine Bluff, Ar Self, David 1966, 67, 68 El Dorado, Ar Self, Jewell 1959 Little Rock, Ar Sexton, Doc 1931, 32, 33 Shaw, Raymond 1952, 53, 54 Lafayette, L Shepherd, Robert 1992, 93 Chicago, I Chicago, I Sims, Keith 1944 Skulman, Greg 1980, 81, 82 Ozark, Ar Smith, Buddy	•		
Saulsberry, Daryll 1975, 76 Albequerque, N.M. Schall, Steve 1976, 77, 78, 79 Raytown, M. Schonover, Wear 1928, 29, 30 Pocahontas, Ar Schulte, Jack 1974, 75, 76 Ellisville, M. Schumchyk, Frank 1944, 45, 46 Long Island, N. Schumchyk, Mike 1944, 45, 46 Long Island, N. Scott, Darryl 1985, 86 Wynne, Ar Scott, David 1979 South Bend, In Scott, Rickey 2011 Irving, Texa Scott, Tim 1987, 88 Little Rock, Ar Scott, Tim 1987, 88 Little Rock, Ar Scarles, John 1971 Pine Bluff, Ar Searles, John 1971 Pine Bluff, Ar Self, Jawell 1959 Little Rock, Ar Sexton, Doc 1931, 32, 33 Lafayette, L Shaw, Raymond 1952, 53, 54 Lafayette, L Shepherd, Robert 1992, 93 Chicago, I Sims, Keith 1944 Skulman, Greg 1980, 81, 82 Ozark, Ar Smith, Buddy			
Schall, Steve 1976, 77, 78, 79 Raytown, M Schonover, Wear 1928, 29, 30 Pocahontas, Ar Schulte, Jack 1974, 75, 76 Ellisville, M Schumchyk, Frank 1944, 45, 46 Long Island, N. Schumchyk, Mike 1944, 45, 46 Long Island, N. Scott, Darryl 1985, 86 Wynne, Ar Scott, David 1979 South Bend, In Scott, Rickey 2011 Irving, Texa Scott, Tim 1987, 88 Little Rock, Ar Scroggins, Carroll 1953, 54, 55 Center Ridge, Ar Searles, John 1971 Pine Bluff, Ar Self, David 1966, 67, 68 El Dorado, Ar Self, Jewell 1959 Little Rock, Ar Sexton, Doc 1931, 32, 33 Lafayette, L Shaw, Raymond 1952, 53, 54 Lafayette, L Shepherd, Robert 1992, 93 Chicago, I Sims, Keith 1944 Skulman, Greg 1980, 81, 82 Ozark, Ar Smith, Buddy 1954, 55, 56 Bucyrus, Oh			
Schoonover, Wear 1928, 29, 30 Pocahontas, Ar Schulte, Jack 1974, 75, 76 Ellisville, M Schumchyk, Frank 1944, 45, 46 Long Island, N. Schumchyk, Mike 1944, 45, 46 Long Island, N. Scott, Darryl 1985, 86 Wynne, Ar Scott, David 1979 South Bend, In Scott, Rickey 2011 Irving, Texa Scott, Tim 1987, 88 Little Rock, Ar Scroggins, Carroll 1953, 54, 55 Center Ridge, Ar Searles, John 1971 Pine Bluff, Ar Self, David 1966, 67, 68 El Dorado, Ar Self, Jewell 1959 Little Rock, Ar Sexton, Doc 1931, 32, 33 Lafayette, L Shaw, Raymond 1952, 53, 54 Lafayette, L Shepherd, Robert 1992, 93 Chicago, I Sims, Keith 1944 Skulman, Greg 1980, 81, 82 Ozark, Ar Smith, Buddy 1954, 55, 56 Bucyrus, Oh Smith, Sammie 1954, 55, 56 Bucyrus, Oh Smith, Sammie 1954	• • • • • • • • • • • • • • • • • • • •		• • •
Schulte, Jack 1974, 75, 76 Ellisville, M Schumchyk, Frank 1944, 45, 46 Long Island, N. Schumchyk, Mike 1944, 45, 46 Long Island, N. Scott, David 1979 South Bend, In Scott, David 1979 South Bend, In Scott, Rickey 2011 Irving, Texa Scott, Tim 1987, 88 Little Rock, Ar Scroggins, Carroll 1953, 54, 55 Center Ridge, Ar Searles, John 1971 Pine Bluff, Ar Self, David 1966, 67, 68 El Dorado, Ar Self, Jewell 1959 Little Rock, Ar Sexton, Doc 1931, 32, 33 Lafayette, L Shaw, Raymond 1952, 53, 54 Lafayette, L Shepherd, Robert 1992, 93 Chicago, I Sims, Keith 1944 Skulman, Greg 1980, 81, 82 Ozark, Ar Smith, Buddy 1954, 55, 56 Bucyrus, Oh Smith, Sammie 1959, 51, 52 Little Rock, Ar Smith, Sammie 1950, 51, 52 Little Rock, Ar Snively, John 1982, 83	•		
Schumchyk, Frank 1944, 45, 46 Long Island, N. Schumchyk, Mike 1944, 45, 46 Long Island, N. Scott, Darryl 1985, 86 Wynne, Ar Scott, David 1979 South Bend, In Scott, Rickey 2011 Irving, Texa Scott, Tim 1987, 88 Little Rock, Ar Scroggins, Carroll 1953, 54, 55 Center Ridge, Ar Searles, John 1971 Pine Bluff, Ar Self, David 1966, 67, 68 El Dorado, Ar Self, Jewell 1959 Little Rock, Ar Sexton, Doc 1931, 32, 33 Lafayette, L Shaw, Raymond 1952, 53, 54 Lafayette, L Shepherd, Robert 1992, 93 Chicago, I Sims, Keith 1944 Skulman, Greg 1980, 81, 82 Ozark, Ar Smith, Buddy 1954, 55, 56 Bucyrus, Oh Smith, Sammie 1954, 55, 56 Bucyrus, Oh Smith, Sammie 1950, 51, 52 Little Rock, Ar Snively, John 1982, 83 Pawhuska, Okl Snively, John 1982, 83 Pa			•
Schumchyk, Mike 1944, 45, 46 Long Island, N. Scott, Darryl 1985, 86 Wynne, Ar Scott, David 1979 South Bend, In Scott, Rickey 2011 Irving, Text Scott, Tim 1987, 88 Little Rock, Ar Scroggins, Carroll 1953, 54, 55 Center Ridge, Ar Searles, John 1971 Pine Bluff, Ar Self, David 1966, 67, 68 El Dorado, Ar Self, Jewell 1959 Little Rock, Ar Sexton, Doc 1931, 32, 33 Lafayette, L Shaw, Raymond 1952, 53, 54 Lafayette, L Shepherd, Robert 1992, 93 Chicago, I Sims, Keith 1944 Skulman, Greg 1980, 81, 82 Ozark, Ar Smith, Buddy 1954, 55, 56 Bucyrus, Oh DeQueen, Ar Smith, Glenn 1939 Smith, Norman 1954, 55, 56 Bucyrus, Oh Smith, Sammie 1950, 51, 52 Little Rock, Ar Sneed, Brice 1959 Green Forest, Ar Snively, John 1982, 83 Pawhuska, Okl	•		•
Scott, Darryl 1985, 86 Wynne, Ar Scott, David 1979 South Bend, In Scott, Rickey 2011 Irving, Texa Scott, Tim 1987, 88 Little Rock, Ar Scroggins, Carroll 1953, 54, 55 Center Ridge, Ar Searles, John 1971 Pine Bluff, Ar Self, David 1966, 67, 68 El Dorado, Ar Self, Jewell 1959 Little Rock, Ar Sexton, Doc 1931, 32, 33 Shaw, Raymond 1952, 53, 54 Lafayette, L Shepherd, Robert 1992, 93 Chicago, I Chicago, I Sims, Keith 1944 Skulman, Greg 1980, 81, 82 Ozark, Ar Smith, Buddy 1954, 55, 56 BucQueen, Ar Smith, Glenn 1939 Smith, Norman 1954, 55, 56 Bucyrus, Oh Smith, Sammie 1950, 51, 52 Little Rock, Ar Snied, Brice 1959 Green Forest, Ar Sniedly, John 1982, 83 Pawhuska, Okl Southerland, Billy 1940 Pendleton, Texa Sniedle, Harold 1925, 26, 27 <td< td=""><td></td><td></td><td></td></td<>			
Scott, David 1979 South Bend, In Irving, Texas Scott, Rickey 2011 Irving, Texas Scott, Tim 1987, 88 Little Rock, Ar Scroggins, Carroll 1953, 54, 55 Center Ridge, Ar Searles, John 1971 Pine Bluff, Ar Self, David 1966, 67, 68 El Dorado, Ar Self, Jewell 1959 Little Rock, Ar Sexton, Doc 1931, 32, 33 Shaw, Raymond 1952, 53, 54 Lafayette, L Shepherd, Robert 1992, 93 Chicago, I Chicago, I Sims, Keith 1944 Skulman, Greg 1980, 81, 82 Ozark, Ar Smith, Buddy 1954, 55, 56 Bucyrus, Oh DeQueen, Ar Smith, Glenn 1939 Smith, Norman 1954, 55, 56 Bucyrus, Oh Smith, Sammie 1950, 51, 52 Little Rock, Ar Snied, John 1982, 83 Pawhuska, Okl Southerland, Billy 1940 Pendleton, Texa Snively, John 1982, 83 Pawhuska, Okl Southerland, Billy 1940 Pendlet	• •		
Scott, Rickey 2011 Irving, Text Scott, Tim 1987, 88 Little Rock, Ar Scroggins, Carroll 1953, 54, 55 Center Ridge, Ar Searles, John 1971 Pine Bluff, Ar Self, David 1966, 67, 68 El Dorado, Ar Self, Jewell 1959 Little Rock, Ar Sexton, Doc 1931, 32, 33 Shaw, Raymond 1952, 53, 54 Lafayette, L Shepherd, Robert 1992, 93 Chicago, I Chicago, I Sims, Keith 1944 Skulman, Greg 1980, 81, 82 Ozark, Ar Smith, Buddy 1954, 55, 56 Bucyrus, Oh DeQueen, Ar Smith, Glenn 1939 Brith, Norman 1954, 55, 56 Bucyrus, Oh Smith, Sammie 1950, 51, 52 Little Rock, Ar Snively, John 1982, 83 Pawhuska, Okl Southerland, Billy 1940 Pendleton, Text Snively, John 1982, 83 Pawhuska, Okl Southerland, Billy 1940 Pendleton, Text Steele, Harold 1925, 26, 27	•		•
Scott, Tim 1987, 88 Little Rock, Ar Scroggins, Carroll 1953, 54, 55 Center Ridge, Ar Searles, John 1971 Pine Bluff, Ar Self, David 1966, 67, 68 El Dorado, Ar Self, Jewell 1959 Little Rock, Ar Sexton, Doc 1931, 32, 33 Shaw, Raymond 1952, 53, 54 Lafayette, L Shepherd, Robert 1992, 93 Chicago, I Chicago, I Sims, Keith 1944 Skulman, Greg 1980, 81, 82 Ozark, Ar Smith, Buddy 1954, 55, 56 DeQueen, Ar Smith, Glenn 1939 Brith, Norman 1954, 55, 56 Bucyrus, Oh Smith, Sammie 1950, 51, 52 Little Rock, Ar Sneed, Brice 1959 Green Forest, Ar Snively, John 1982, 83 Pawhuska, Okl Southerland, Billy 1940 Pendleton, Texa Steele, Harold 1925, 26, 27 Tulsa, Okl Stephens, Gary 1967, 68, 69 North Little Rock, Ar Stewart, Dwight 1993, 94, 95 Memphis, Ten			•
Scroggins, Carroll 1953, 54, 55 Center Ridge, Ar Searles, John 1971 Pine Bluff, Ar Self, David 1966, 67, 68 El Dorado, Ar Self, Jewell 1959 Little Rock, Ar Sexton, Doc 1931, 32, 33 Shaw, Raymond 1952, 53, 54 Lafayette, L Shepherd, Robert 1992, 93 Chicago, I Sims, Keith 1944 Skulman, Greg 1980, 81, 82 Ozark, Ar Smith, Buddy 1954, 55, 56 DeQueen, Ar Smith, Glenn 1939 Bucyrus, Oh Smith, Norman 1954, 55, 56 Bucyrus, Oh Smith, Sammie 1950, 51, 52 Little Rock, Ar Sneed, Brice 1959 Green Forest, Ar Snively, John 1982, 83 Pawhuska, Okl Southerland, Billy 1940 Pendleton, Texa Spears, Roger 1972, 73, 74 Tulsa, Okl Steele, Harold 1925, 26, 27 Stephens, Gary 1967, 68, 69 North Little Rock, Ar Stewart, Dwight 1993, 94, 95 Memphis, Ten	•		•
Searles, John 1971 Pine Bluff, Ar Self, David 1966, 67, 68 El Dorado, Ar Self, Jewell 1959 Little Rock, Ar Sexton, Doc 1931, 32, 33 Shaw, Raymond 1952, 53, 54 Lafayette, L Shepherd, Robert 1992, 93 Chicago, I Chicago, I Sims, Keith 1944 Skulman, Greg 1980, 81, 82 Ozark, Ar Smith, Buddy 1954, 55, 56 DeQueen, Ar Smith, Glenn 1939 Smith, Norman 1954, 55, 56 Bucyrus, Oh Smith, Sammie 1950, 51, 52 Little Rock, Ar Sneed, Brice 1959 Green Forest, Ar Snively, John 1982, 83 Pawhuska, Okl Southerland, Billy 1940 Pendleton, Texa Spears, Roger 1972, 73, 74 Tulsa, Okl Steele, Harold 1925, 26, 27 Stephens, Gary 1967, 68, 69 North Little Rock, Ar Stewart, Dwight 1993, 94, 95 Memphis, Ten Stolzer, Lawrence 1957, 58 Little Rock, Ar Stroud			-
Self, David 1966, 67, 68 El Dorado, Ar Self, Jewell 1959 Little Rock, Ar Sexton, Doc 1931, 32, 33 Shaw, Raymond 1952, 53, 54 Lafayette, L Shepherd, Robert 1992, 93 Chicago, I Sims, Keith 1944 Skulman, Greg 1980, 81, 82 Ozark, Ar Smith, Buddy 1954, 55, 56 DeQueen, Ar Smith, Glenn 1939 Bucyrus, Oh Smith, Norman 1954, 55, 56 Bucyrus, Oh Smith, Sammie 1950, 51, 52 Little Rock, Ar Sneed, Brice 1959 Green Forest, Ar Snively, John 1982, 83 Pawhuska, Okl Southerland, Billy 1940 Pendleton, Text Spears, Roger 1972, 73, 74 Tulsa, Okl Steele, Harold 1925, 26, 27 Stephens, Gary 1967, 68, 69 North Little Rock, Ar Stewart, Dwight 1993, 94, 95 Memphis, Ten Stolzer, Lawrence 1957, 58 Little Rock, Ar Stroud, Steve 1976, 77 Batesville, Ar S			
Self, Jewell 1959 Little Rock, Ar Sexton, Doc 1931, 32, 33 Shaw, Raymond 1952, 53, 54 Lafayette, L Shepherd, Robert 1992, 93 Chicago, I Sims, Keith 1944 Skulman, Greg 1980, 81, 82 Ozark, Ar Smith, Buddy 1954, 55, 56 DeQueen, Ar Smith, Glenn 1939 Smith, Norman 1954, 55, 56 Bucyrus, Oh Smith, Sammie 1950, 51, 52 Little Rock, Ar Sneed, Brice 1959 Green Forest, Ar Snively, John 1982, 83 Pawhuska, Okl Southerland, Billy 1940 Pendleton, Text Spears, Roger 1972, 73, 74 Tulsa, Okl Steele, Harold 1925, 26, 27 Tethens, Gary 1967, 68, 69 North Little Rock, Ar Stewart, Dwight 1993, 94, 95 Memphis, Ten Stolzer, Lawrence 1957, 58 Little Rock, Ar Stroud, Steve 1976, 77 Batesville, Ar Sugg, Ricky 1964, 65, 66 Berryville, Ar Sullinger, J.J. 2002			
Sexton, Doc 1931, 32, 33 Shaw, Raymond 1952, 53, 54 Lafayette, L Shepherd, Robert 1992, 93 Chicago, I Sims, Keith 1944 Skulman, Greg 1980, 81, 82 Ozark, Ar Smith, Buddy 1954, 55, 56 DeQueen, Ar Smith, Glenn 1939 Smith, Norman 1954, 55, 56 Bucyrus, Oh Smith, Sammie 1950, 51, 52 Little Rock, Ar Sneed, Brice 1959 Green Forest, Ar Snively, John 1982, 83 Pawhuska, Okl Southerland, Billy 1940 Pendleton, Tex Spears, Roger 1972, 73, 74 Tulsa, Okl Steele, Harold 1925, 26, 27 Tetephens, Gary 1967, 68, 69 North Little Rock, Ar Stewart, Dwight 1993, 94, 95 Memphis, Ten Stolzer, Lawrence 1957, 58 Little Rock, Ar Stroud, Steve 1976, 77 Batesville, Ar Sugg, Ricky 1964, 65, 66 Berryville, Ar Sullinger, J.J. 2002 Columbus, Oh			•
Shaw, Raymond 1952, 53, 54 Lafayette, L Shepherd, Robert 1992, 93 Chicago, I Sims, Keith 1944 Skulman, Greg 1980, 81, 82 Ozark, Ar Smith, Buddy 1954, 55, 56 DeQueen, Ar Smith, Buddy 1939 Smith, Norman 1954, 55, 56 Bucyrus, Oh Smith, Sammie 1950, 51, 52 Little Rock, Ar Snied, Brice 1959 Green Forest, Ar Snively, John 1982, 83 Pawhuska, Okl Southerland, Billy 1940 Pendleton, Text Spears, Roger 1972, 73, 74 Tulsa, Okl Steele, Harold 1925, 26, 27 Stephens, Gary 1967, 68, 69 North Little Rock, Ar Stewart, Dwight 1993, 94, 95 Memphis, Ten Stolzer, Lawrence 1957, 58 Little Rock, Ar Stroud, Steve 1976, 77 Batesville, Ar Sugg, Ricky 1964, 65, 66 Berryville, Ar Sullinger, J.J. 2002 Columbus, Oh	•		LILLIE HUCK, AIK.
Shepherd, Robert 1992, 93 Chicago, I Sims, Keith 1944 Skulman, Greg 1980, 81, 82 Ozark, Ar Smith, Buddy 1954, 55, 56 DeQueen, Ar Smith, Glenn 1939 Smith, Norman 1954, 55, 56 Bucyrus, Oh Smith, Sammie 1950, 51, 52 Little Rock, Ar Sneed, Brice 1959 Green Forest, Ar Snively, John 1982, 83 Pawhuska, Okl Southerland, Billy 1940 Pendleton, Texa Spears, Roger 1972, 73, 74 Tulsa, Okl Steele, Harold 1925, 26, 27 Tetephens, Gary 1967, 68, 69 North Little Rock, Ar Stewart, Dwight 1993, 94, 95 Memphis, Ten Stolzer, Lawrence 1957, 58 Little Rock, Ar Stroud, Steve 1976, 77 Batesville, Ar Sugg, Ricky 1964, 65, 66 Berryville, Ar Sullinger, J.J. 2002 Columbus, Oh			Lafavette La
Sims, Keith 1944 Skulman, Greg 1980, 81, 82 Ozark, Ar Smith, Buddy 1954, 55, 56 DeQueen, Ar Smith, Buddy 1939 Bucyrus, Oh Smith, Norman 1954, 55, 56 Bucyrus, Oh Smith, Sammie 1950, 51, 52 Little Rock, Ar Sneed, Brice 1959 Green Forest, Ar Snively, John 1982, 83 Pawhuska, Okl Southerland, Billy 1940 Pendleton, Text Spears, Roger 1972, 73, 74 Tulsa, Okl Steele, Harold 1925, 26, 27 Stephens, Gary 1967, 68, 69 North Little Rock, Ar Stewart, Dwight 1993, 94, 95 Memphis, Ten Stewart, Dwight 1993, 94, 95 Memphis, Ten Stolzer, Lawrence 1957, 58 Little Rock, Ar Stroud, Steve 1976, 77 Batesville, Ar Sugg, Ricky 1964, 65, 66 Berryville, Ar Sullinger, J.J. 2002 Columbus, Oh	•		•
Skulman, Greg 1980, 81, 82 Ozark, Ar Smith, Buddy 1954, 55, 56 DeQueen, Ar Smith, Glenn 1939 Smith, Norman 1954, 55, 56 Bucyrus, Oh Smith, Sammie 1950, 51, 52 Little Rock, Ar Sneed, Brice 1959 Green Forest, Ar Snively, John 1982, 83 Pawhuska, Okl Southerland, Billy 1940 Pendleton, Text Spears, Roger 1972, 73, 74 Tulsa, Okl Steele, Harold 1925, 26, 27 Stephens, Gary 1967, 68, 69 North Little Rock, Ar Stewart, Dwight 1993, 94, 95 Memphis, Ten Stolzer, Lawrence 1957, 58 Little Rock, Ar Stroud, Steve 1976, 77 Batesville, Ar Sugg, Ricky 1964, 65, 66 Berryville, Ar Sullinger, J.J. 2002 Columbus, Oh			Ullicayu, III.
Smith, Buddy 1954, 55, 56 DeQueen, Ar Smith, Glenn 1939 DeQueen, Ar Smith, Norman 1954, 55, 56 Bucyrus, Oh Smith, Sammie 1950, 51, 52 Little Rock, Ar Sneed, Brice 1959 Green Forest, Ar Snively, John 1982, 83 Pawhuska, Okl Southerland, Billy 1940 Pendleton, Texa Spears, Roger 1972, 73, 74 Tulsa, Okl Steele, Harold 1925, 26, 27 Stephens, Gary 1967, 68, 69 North Little Rock, Ar Stewart, Dwight 1993, 94, 95 Memphis, Ten Stolzer, Lawrence 1957, 58 Little Rock, Ar Stroud, Steve 1976, 77 Batesville, Ar Sugg, Ricky 1964, 65, 66 Berryville, Ar Sullinger, J.J. 2002 Columbus, Oh			Ozark Ark
Smith, Glenn 1939 Smith, Norman 1954, 55, 56 Bucyrus, Oh Smith, Sammie 1950, 51, 52 Little Rock, Ar Sneed, Brice 1959 Green Forest, Ar Snively, John 1982, 83 Pawhuska, Okl Southerland, Billy 1940 Pendleton, Text Spears, Roger 1972, 73, 74 Tulsa, Okl Steele, Harold 1925, 26, 27 Stephens, Gary 1967, 68, 69 North Little Rock, Ar Stewart, Dwight 1993, 94, 95 Memphis, Ten Stolzer, Lawrence 1957, 58 Little Rock, Ar Stroud, Steve 1976, 77 Batesville, Ar Sugg, Ricky 1964, 65, 66 Berryville, Ar Sullinger, J.J. 2002 Columbus, Oh	. •		•
Smith, Norman 1954, 55, 56 Bucyrus, Oh Smith, Sammie 1950, 51, 52 Little Rock, Ar Sneed, Brice 1959 Green Forest, Ar Snively, John 1982, 83 Pawhuska, Okl Southerland, Billy 1940 Pendleton, Text Spears, Roger 1972, 73, 74 Tulsa, Okl Steele, Harold 1925, 26, 27 Stephens, Gary 1967, 68, 69 North Little Rock, Ar Stewart, Dwight 1993, 94, 95 Memphis, Ten Stolzer, Lawrence 1957, 58 Little Rock, Ar Stroud, Steve 1976, 77 Batesville, Ar Sugg, Ricky 1964, 65, 66 Berryville, Ar Sullinger, J.J. 2002 Columbus, Oh	•		Dequeen, Ark.
Smith, Sammie 1950, 51, 52 Little Rock, Ar Sneed, Brice 1959 Green Forest, Ar Snively, John 1982, 83 Pawhuska, Okl Southerland, Billy 1940 Pendleton, Text Spears, Roger 1972, 73, 74 Tulsa, Okl Steele, Harold 1925, 26, 27 Stephens, Gary 1967, 68, 69 North Little Rock, Ar Stewart, Dwight 1993, 94, 95 Memphis, Ten Stolzer, Lawrence 1957, 58 Little Rock, Ar Stroud, Steve 1976, 77 Batesville, Ar Sugg, Ricky 1964, 65, 66 Berryville, Ar Sullinger, J.J. 2002 Columbus, Oh	•		Duayrua Ohia
Sneed, Brice 1959 Green Forest, Ar Snively, John 1982, 83 Pawhuska, Okl Southerland, Billy 1940 Pendleton, Texa Spears, Roger 1972, 73, 74 Tulsa, Okl Steele, Harold 1925, 26, 27 Stephens, Gary 1967, 68, 69 North Little Rock, Ar Stewart, Dwight 1993, 94, 95 Memphis, Ten Stolzer, Lawrence 1957, 58 Little Rock, Ar Stroud, Steve 1976, 77 Batesville, Ar Sugg, Ricky 1964, 65, 66 Berryville, Ar Sullinger, J.J. 2002 Columbus, Oh	•		•
Snively, John 1982, 83 Pawhuska, Okl Southerland, Billy 1940 Pendleton, Texa Spears, Roger 1972, 73, 74 Tulsa, Okl Steele, Harold 1925, 26, 27 Stephens, Gary 1967, 68, 69 North Little Rock, Ar Stewart, Dwight 1993, 94, 95 Memphis, Ten Stolzer, Lawrence 1957, 58 Little Rock, Ar Stroud, Steve 1976, 77 Batesville, Ar Sugg, Ricky 1964, 65, 66 Berryville, Ar Sullinger, J.J. 2002 Columbus, Oh			
Southerland, Billy 1940 Pendleton, Text Spears, Roger 1972, 73, 74 Tulsa, Okl Steele, Harold 1925, 26, 27 Stephens, Gary 1967, 68, 69 North Little Rock, Ar Stewart, Dwight 1993, 94, 95 Memphis, Ten Stolzer, Lawrence 1957, 58 Little Rock, Ar Stroud, Steve 1976, 77 Batesville, Ar Sugg, Ricky 1964, 65, 66 Berryville, Ar Sullinger, J.J. 2002 Columbus, Oh			
Spears, Roger 1972, 73, 74 Tulsa, Okl Steele, Harold 1925, 26, 27 Stephens, Gary 1967, 68, 69 North Little Rock, Ar Stewart, Dwight 1993, 94, 95 Memphis, Ten Stolzer, Lawrence 1957, 58 Little Rock, Ar Stroud, Steve 1976, 77 Batesville, Ar Sugg, Ricky 1964, 65, 66 Berryville, Ar Sullinger, J.J. 2002 Columbus, Oh	•		•
Steele, Harold 1925, 26, 27 Stephens, Gary 1967, 68, 69 North Little Rock, Ar Stewart, Dwight 1993, 94, 95 Memphis, Ten Stolzer, Lawrence 1957, 58 Little Rock, Ar Stroud, Steve 1976, 77 Batesville, Ar Sugg, Ricky 1964, 65, 66 Berryville, Ar Sullinger, J.J. 2002 Columbus, Oh			
Stephens, Gary 1967, 68, 69 North Little Rock, Ar Stewart, Dwight 1993, 94, 95 Memphis, Ten Stolzer, Lawrence 1957, 58 Little Rock, Ar Stroud, Steve 1976, 77 Batesville, Ar Sugg, Ricky 1964, 65, 66 Berryville, Ar Sullinger, J.J. 2002 Columbus, Oh			i uisa, ukia.
Stewart, Dwight 1993, 94, 95 Memphis, Ten Stolzer, Lawrence 1957, 58 Little Rock, Ar Stroud, Steve 1976, 77 Batesville, Ar Sugg, Ricky 1964, 65, 66 Berryville, Ar Sullinger, J.J. 2002 Columbus, Oh	•		N. d. Park D. J. A.L.
Stolzer, Lawrence1957, 58Little Rock, ArStroud, Steve1976, 77Batesville, ArSugg, Ricky1964, 65, 66Berryville, ArSullinger, J.J.2002Columbus, Oh			
Stroud, Steve1976, 77Batesville, ArSugg, Ricky1964, 65, 66Berryville, ArSullinger, J.J.2002Columbus, Oh			• •
Sugg, Ricky 1964, 65, 66 Berryville, Ar Sullinger, J.J. 2002 Columbus, Oh			
Sullinger, J.J. 2002 Columbus, Oh			•
Sullivan, Kashard 2003, 04, 05 Ft. Lauderdale, Fl			
0 1 4000 00 00 01 0			
Sutton, Leroy 1980, 82, 83, 84 South Bend, In	Sutton, Leroy	1980, 82, 83, 8	34 South Bend, Ind.

-		
<u> </u>		
Talkington, John	1964, 65, 67	Midwest City, Okla.
Tanneberger, Ricky	1968, 69, 70	Little Rock, Ark.
Tatum, Charles	2000, 01, 02, 04	Midland, Texas
Terry, Charles	1975, 76	Emporia, Kan.
Terry, Martin	1972, 73	Emporia, Kan.
Thomas, Charles	2005, 06, 07, 08	Jackson, Miss.
Thompson, Ali	1996, 97, 98	Jonesboro, Ark.
Thompson, Harry	1957, 58, 59	Mount Pleasant, Ark.
Thurman, Scotty	1993, 94, 95	Ruston, La.
Tolson, Dean	1972, 73, 74	Kansas City, Mo.
Townes, Darian	2005, 06, 07, 08	Alexandria, Va.
Towns, Marlon	1996	Memphis, Tenn.
Trapp, Charles	1930	Little Rock, Ark.
Trumbo, Donald	1956	Fayetteville, Ark.
Trumbo, Trey	1976, 77	Fayetteville, Ark.
Tuck Honry	1037	

V		
Vint, Bobby	1968, 70, 71	North Little Rock, Ark
Vogel, Warren	1963, 64	Marion, Kan
W		
Wade, Mardracus	2011	Memphis, Tenn
Waithe, Marvell	2011	Toronto, Canada
Walker, Chris	1997, 98, 99	, 2000 Pine Bluff, Ark
Walker, Darrell	1981, 82, 83	Chicago, III
Walker, J.W.	1952	Russellville, Ark
Wallace, Roosevelt	1991, 92	Cleveland, Ohio
Wallace, Tarik	1997, 98	Richmond, Va
Waller, P.T. "Duddy"	1951	Emerson, Ark
Washington, Mike	2007, 08, 09	, 10 McGehee, Ark
Watts, Donnie	1969, 71	Hot Springs, Ark
Weems, Sonny	2007, 08	West Memphis, Ark
Welsh, Stef	2007, 08, 09	, 10 Newport News, Va
West, James	1950, 51	Van Buren, Ark
Wheeler, Paul	1944, 45, 46	
Whitby, Cannon	1987, 88, 89	, 90 Obion County, Tenn
White, Dennis	1972, 73, 74	Independence, Mo
Whitley, Manuel	1950, 53	Bismarck, Ark
Whitney, Guy	1996, 97, 98	Bentonville, Ark
Williams, Alvin	1946, 47, 48	
Williams, Landis	1995, 96, 97	, 98 Tulsa, Okla
Williams, Robert	1949, 50, 51	Billings, Mo
Williamson, Corliss	1993, 94, 95	Russellville, Ark
Wilson, Jessie	1942, 43	
Wilson, Jim	1962, 63	Cherry Valley, Ark
Wilson, Lee	1994, 95, 96	, 97 Waco, Texas
Wilson, Keith	1987, 88, 89	Fort Smith, Ark
Windle, James	1959	Miami, Okla
Wofford, Larry	1961, 62, 63	Fort Smith, Ark



1941, 42, 43

Hulbert, Ark.

Mike Washington

Wynne, Clayton

Υ		
Young, Mike	1978, 79, 80, 81	Wolflake, Ind.
Young, Ott	1942	
Z		
Zahn, Alan	1977, 78, 79, 80	Albequerque, N.M.

ARKANSAS BASKETBALL



1,000 - Point Scorers

TODD Seasons G FGM-FGA Pct. 3FGM-3FGA Pct. FTM-FTA Pct. Reb. Avg.		
	Pts. Avg.	Ava. P
1988-89 32 148-328 .451 31-90 .344 98-137 ./15 129 4.0	425 13.3	
DAY 1989-90 35 237-483 .491 71-176 .403 139-183 .760 188 5.4	684 19.5	
2,395 Points 1990-91 38 277-586 .473 67-189 .354 165-221 .747 201 5.3	786 20.7	
1989-92 1991-92 22 173-347 .499 57-133 .429 97-127 .764 155 7.0	500 22.7	
Totals 127 835-1744 .479 226-588 .384 499-668 .747 673 5.3	2395 18.9	
Tutals 127 030-1744 473 220-300 .304 435-000 .747 073 3.3	2353 10.5	J.J 2J
SIDNEY Seasons G FGM-FGA Pct. 3FGM-3FGA Pct. FTM-FTA Pct. Reb. Avg.	Pts. Avg.	
19/5-/6 28 149-224 .665 — — 56-// ./2/ 213 /.6	354 12.6	7.6
MONCRIEF 1976-77 28 157-242 .649 117-171 .684 235 8.4	431 15.4	8.4 43
2,066 Points 1977-78 36 209-354 .590 – – 203-256 .793 278 7.7	621 17.3	7.7 63
1976-79 1978-79 30 224-400 .560 — — 212-248 .855 289 9.6	660 22.0	9.6 60
Totals 122 739-1220 .616 — — 588-752 .765 1015 8.3	2066 16.9	8.3 20
Seasons G FGM-FGA Pct. 3FGM-3FGA Pct. FTM-FTA Pct. Reb. Avg.	Pts. Avg.	Ava D
LEE Seasons G FGM-FGA Pct. 3FGM-3FGA Pct. FTM-FTA Pct. Reb. Avg. 1988-89 32 157-314 .500 33-74 .446 67-91 .736 102 3.2	Pts. Avg. 414 12.9	
4 040 P. L.	508 14.5	
	500 13.2	
1989-92 1991-92 34 181-368 .492 63-162 .389 93-125 .744 78 2.3	518 15.2	
Totals 139 723-1460 .495 218-514 .424 276-381 .724 409 2.9	1940 14.0	2.9 19
SCOTT Seasons G FGM-FGA Pct. 3FGM-3FGA Pct. FTM-FTA Pct. Reb. Avg.	Pts. Avg.	
19/8-/9 30 9/-191 .508 — — 54-/4 ./30 138 4.6	248 8.3	
/ 4 1	469 16.2	
1,779 Points 1980-81 32 192-341 .563 – – 139-189 .735 173 5.4	523 16.3	
1979-82 1981-82 29 204-369 .553 — — 131-177 .740 194 6.7	539 18.6	6.7 53
Totals 120 665-1223 .544 — — 449-600 .748 699 5.8	1779 14.8	5.8 17
PAT Seasons G FGM-FGA Pct. 3FGM-3FGA Pct. FTM-FTA Pct. Reb. Avg.	Pts. Avg.	Aug D
		Avy. F
1995-96 33 10/-256 418 82-198 414 39-51 ./65 6/ 2.0	335 10.2	
1995-96 33 107-256 418 82-198 414 39-51 .765 67 2.0		2.0 33
BRADLEY 1995-96 33 107-256 .418 82-198 .414 39-51 .765 67 2.0	461 14.4	2.0 33 2.3 46
BRADLEY 1996-97 32 150-339 .442 98-230 .426 63-69 .913 72 2.3 1,765 Points 1997-98 33 161-421 .382 98-242 .384 74-82 .902 88 2.7	461 14.4 489 14.8	2.0 33 2.3 46 2.7 48
BRADLEY 1996-97 32 150-339 .442 98-230 .426 63-69 .913 72 2.3 1,765 Points 1997-98 33 161-421 .382 98-242 .384 74-82 .902 88 2.7 1996-99 1998-99 34 158-396 .399 93-245 .380 71-86 .826 86 2.5	461 14.4 489 14.8 480 14.1	2.0 33 2.3 46 2.7 48 2.5 48
BRADLEY 1996-97 32 150-339 .442 98-230 .426 63-69 .913 72 2.3 1,765 Points 1997-98 33 161-421 .382 98-242 .384 74-82 .902 88 2.7	461 14.4 489 14.8	2.0 33 2.3 46 2.7 48 2.5 48
BRADLEY 1996-97 32 150-339 .442 98-230 .426 63-69 .913 72 2.3 1,765 Points 1997-98 33 161-421 .382 98-242 .384 74-82 .902 88 2.7 1996-99 1998-99 34 158-396 .399 93-245 .380 71-86 .826 86 2.5 Totals 132 576-1412 .408 366-915 .400 247-288 .858 313 2.4	461 14.4 489 14.8 480 14.1 1765 13.4	2.0 33 2.3 46 2.7 48 2.5 48 2.4 17
BRADLEY 1996-97 32 150-339 .442 98-230 .426 63-69 .913 72 2.3 1,765 Points 1997-98 33 161-421 .382 98-242 .384 74-82 .902 88 2.7 1996-99 1998-99 34 158-396 .399 93-245 .380 71-86 .826 86 2.5 Totals 132 576-1412 .408 366-915 .400 247-288 .858 313 2.4	461 14.4 489 14.8 480 14.1 1765 13.4	2.0 33 2.3 46 2.7 48 2.5 48 2.4 17 Pts. Av
BRADLEY 1996-97 32 150-339 .442 98-230 .426 63-69 .913 72 2.3 1,765 Points 1997-98 33 161-421 .382 98-242 .384 74-82 .902 88 2.7 1996-99 1998-99 34 158-396 .399 93-245 .380 71-86 .826 86 2.5 Totals 132 576-1412 .408 366-915 .400 247-288 .858 313 2.4 JOE Seasons G FGM-FGA Pct. 3FGM-3FGA Pct. FTM-FTA Pct. Reb. Avg. Pts. 1982-83 30 165-307 .538 — 69-109 .633 219 7.3	461 14.4 489 14.8 480 14.1 1765 13.4 Avg. 399 13.3	2.0 33 2.3 44 2.7 44 2.5 44 2.4 17 Pts. Av
BRADLEY 1996-97 32 150-339 .442 98-230 .426 63-69 .913 72 2.3 1,765 Points 1997-98 33 161-421 .382 98-242 .384 74-82 .902 88 2.7 1996-99 1998-99 34 158-396 .399 93-245 .380 71-86 .826 86 2.5 Totals 132 576-1412 .408 366-915 .400 247-288 .858 313 2.4 JOE Seasons G FGM-FGA Pct. 3FGM-3FGA Pct. FTM-FTA Pct. Reb. Avg. Pts. 1982-83 30 165-307 .538 — — 69-109 .633 219 7.3 KLEINE 1983-84 32 209-351 .595 — — 163-211 .773 293 9.2	461 14.4 489 14.8 480 14.1 1765 13.4 Avg. 399 13.3 581 18.2	2.0 33 2.3 44 2.7 48 2.5 48 2.4 17 Pts. Av 7.3 39 9.2 58
BRADLEY 1996-97 32 150-339 .442 98-230 .426 63-69 .913 72 2.3 1,765 Points 1997-98 33 161-421 .382 98-242 .384 74-82 .902 88 2.7 1996-99 1998-99 34 158-396 .399 93-245 .380 71-86 .826 86 2.5 Totals 132 576-1412 .408 366-915 .400 247-288 .858 313 2.4 JOE Seasons G FGM-FGA Pct. 3FGM-3FGA Pct. FTM-FTA Pct. Reb. Avg. Pts. 1982-83 30 165-307 .538 — — 69-109 .633 219 7.3 KLEINE 1983-84 32 209-351 .595 — — 163-211 .773 293 9.2 1,753 Points 1984-85 35 294-484 .607 — — 185-257 .720 294 8.4	461 14.4 489 14.8 480 14.1 1765 13.4 Avg. 399 13.3 581 18.2 773 22.1	2.0 33 2.3 44 2.7 48 2.5 48 2.4 17 Pts. Av 7.3 38 9.2 58 8.4 77
BRADLEY 1996-97 32 150-339 .442 98-230 .426 63-69 .913 72 2.3 1,765 Points 1997-98 33 161-421 .382 98-242 .384 74-82 .902 88 2.7 1996-99 1998-99 34 158-396 .399 93-245 .380 71-86 .826 86 2.5 Totals 132 576-1412 .408 366-915 .400 247-288 .858 313 2.4 JOE Seasons G FGM-FGA Pct. 3FGM-3FGA Pct. FTM-FTA Pct. Reb. Avg. Pts. 1982-83 30 165-307 .538 — — 69-109 .633 219 7.3 KLEINE 1983-84 32 209-351 .595 — — 163-211 .773 293 9.2	461 14.4 489 14.8 480 14.1 1765 13.4 Avg. 399 13.3 581 18.2	2.0 33 2.3 44 2.7 48 2.5 48 2.4 17 Pts. Av 7.3 38 9.2 58 8.4 77
BRADLEY 1996-97 32 150-339 .442 98-230 .426 63-69 .913 72 2.3 1,765 Points 1997-98 33 161-421 .382 98-242 .384 74-82 .902 88 2.7 1996-99 1998-99 34 158-396 .399 93-245 .380 71-86 .826 86 2.5 Totals 132 576-1412 .408 366-915 .400 247-288 .858 313 2.4 JOE Seasons G FGM-FGA Pct. 3FGM-3FGA Pct. FTM-FTA Pct. Reb. Avg. Pts. 1982-83 30 165-307 .538 — — 69-109 .633 219 7.3 KLEINE 1983-84 32 209-351 .595 — — 163-211 .773 293 9.2 1,753 Points 1984-85 35 294-484 .607 — — 185-257 .720 294 8.4	461 14.4 489 14.8 480 14.1 1765 13.4 Avg. 399 13.3 581 18.2 773 22.1	2.0 33 2.3 44 2.7 48 2.5 48 2.4 17 Pts. Av 7.3 38 9.2 58 8.4 77
BRADLEY 1996-97 32 150-339 442 98-230 426 63-69 913 72 2.3 1,765 Points 1997-98 33 161-421 382 98-242 384 74-82 902 88 2.7 1996-99 1998-99 34 158-396 399 93-245 380 71-86 826 86 2.5 Totals 132 576-1412 408 366-915 400 247-288 858 313 2.4 JOE Seasons G FGM-FGA Pct. 3FGM-3FGA Pct. FTM-FTA Pct. Reb. Avg. Pts. 1982-83 30 165-307 .538 — 69-109 .633 219 7.3 KLEINE 1983-84 32 209-351 .595 — 163-211 .773 293 9.2 1,753 Points 1984-85 35 294-484 .607 — 185-257 .720 294 8.4 1983-85 Totals 97 668-1142 .585 — 417-577 .723 806 8.3	461 14.4 489 14.8 480 14.1 1765 13.4 Avg. 399 13.3 581 18.2 773 22.1	2.0 33 2.3 44 2.7 48 2.5 48 2.4 17 Pts. Av 7.3 38 9.2 58 8.4 77
BRADLEY 1996-97 32 150-339 .442 98-230 .426 63-69 .913 72 2.3 1,765 Points 1997-98 33 161-421 .382 98-242 .384 74-82 .902 88 2.7 1996-99 1998-99 34 158-396 .399 93-245 .380 71-86 .826 86 2.5 Totals 132 576-1412 .408 366-915 .400 247-288 .858 313 2.4 JOE Seasons G FGM-FGA Pct. 3FGM-3FGA Pct. FTM-FTA Pct. Reb. Avg. Pts. 1982-83 30 165-307 .538 — — 69-109 .633 219 7.3 KLEINE 1983-84 32 209-351 .595 — — 163-211 .773 293 9.2 1,753 Points 1984-85 35 294-484 .607 — — 185-257 .720 294 8.4 1983-85 Totals 97 668-1142 .585 — — 417-577 .723 806 8.3	461 14.4 489 14.8 480 14.1 1765 13.4 Avg. 399 13.3 581 18.2 773 22.1 1753 18.1 Pts. Avg.	2.0 33 2.3 46 2.7 48 2.5 48 2.4 17 Pts. Avg. Pt Avg. Pt Avg. Pt Avg. Pt Avg. Pt Avg. Pt
BRADLEY 1996-97 32 150-339 .442 98-230 .426 63-69 .913 72 2.3 1,765 Points 1997-98 33 161-421 .382 98-242 .384 74-82 .902 88 2.7 1996-99 1998-99 34 158-396 .399 93-245 .380 71-86 .826 86 2.5 Totals 132 576-1412 .408 366-915 .400 247-288 .858 313 2.4 JOE Seasons G FGM-FGA Pct. 3FGM-3FGA Pct. FTM-FTA Pct. Reb. Avg. Pts. 1982-83 30 165-307 .538 — 69-109 .633 219 7.3 KLEINE 1983-84 32 209-351 .595 — 163-211 .773 293 9.2 1,753 Points 1984-85 35 294-484 .607 — 185-257 .720 294 8.4 1983-85 Totals 97 668-1142 .585 — 417-577 .723 806 8.3	461 14.4 489 14.8 480 14.1 1765 13.4 Avg. 399 13.3 581 18.2 773 22.1 1753 18.1 Pts. Avg. 162 6.2	2.0 33 2.3 46 2.7 48 2.5 48 2.4 17 Pts. Avg. Pt 2.5 10
BRADLEY 1996-97 32 150-339 .442 98-230 .426 63-69 .913 72 2.3 1,765 Points 1997-98 33 161-421 .382 98-242 .384 74-82 .902 88 2.7 1996-99 1998-99 34 158-396 .399 93-245 .380 71-86 .826 86 2.5 Totals 132 576-1412 .408 366-915 .400 247-288 .858 313 2.4 JOE Seasons G FGM-FGA Pct. 3FGM-3FGA Pct. FTM-FTA Pct. Reb. Avg. Pts. 1982-83 30 165-307 .538 — 69-109 .633 219 7.3 KLEINE 1983-84 32 209-351 .595 — 163-211 .773 293 9.2 1,753 Points 1984-85 35 294-484 .607 — 185-257 .720 294 8.4 1983-85 Totals 97 668-1142 .585 — 417-577 .723 806 8.3 MARVIN Seasons G FGM-FGA Pct. 3FGM-3FGA Pct. FTM-FTA Pct. Reb. Avg. Pts. 1983-85 Totals 97 668-135 .504 — 26-32 .813 66 2.5 1974-75 26 68-135 .504 — 26-32 .813 66 2.5 1975-76 27 196-393 .499 — 48-58 .828 190 7.0	461 14.4 489 14.8 480 14.1 1765 13.4 Avg. 399 13.3 581 18.2 773 22.1 1753 18.1 Pts. Avg. 162 6.2 440 16.3	2.0 33 2.3 46 2.7 48 2.5 48 2.4 17 Pts. Avg. Pt 2.5 10 7.0 44
BRADLEY 1996-97 32 150-339 442 98-230 426 63-69 913 72 2.3 1,765 Points 1997-98 33 161-421 382 98-242 384 74-82 902 88 2.7 1996-99 1998-99 34 158-396 399 93-245 380 71-86 826 86 2.5 Totals 132 576-1412 408 366-915 400 247-288 858 313 2.4 JOE KLEINE 1982-83 30 165-307 538 69-109 683 219 7.3 293 92 1,753 Points 1984-85 35 294-484 607 185-257 720 294 8.4 1983-85 Totals 97 668-1142 585 417-577 723 806 8.3 MARVIN DELPH 1975-76 27 196-393 499 48-58 828 190 7.0 1,742 Points 1976-77 28 245-460 533 62-84 738 154 5.5	461 14.4 489 14.8 480 14.1 1765 13.4 Avg. 399 13.3 581 18.2 773 22.1 1753 18.1 Pts. Avg. 162 6.2 440 16.3 552 19.7	2.0 33 2.3 46 2.7 48 2.5 48 2.4 17 Pts. Avg. Pt 2.5 16 7.0 44 5.5 58
BRADLEY 1996-97 32 150-339 .442 98-230 .426 63-69 .913 72 2.3 1,765 Points 1997-98 33 161-421 .382 98-242 .384 74-82 .902 88 2.7 1996-99 1998-99 34 158-396 .399 93-245 .380 71-86 .826 86 2.5 Totals 132 576-1412 .408 366-915 .400 247-288 .858 313 2.4 JOE Seasons G FGM-FGA Pct. 3FGM-3FGA Pct. FTM-FTA Pct. Reb. Avg. Pts. 1983-84 32 209-351 .595 — — 163-211 .773 293 9.2 1,753 Points 1984-85 35 294-484 .607 — — 185-257 .720 294 8.4 1983-85 Totals 97 668-1142 .585 — — 417-577 .723 806 8.3 MARVIN Seasons G FGM-FGA Pct. 3FGM-3FGA Pct. FTM-FTA Pct. Reb. Avg. Pct. 1983-85 Totals 97 668-1142 .585 — — 417-577 .723 806 8.3 MARVIN Seasons G FGM-FGA Pct. 3FGM-3FGA Pct. FTM-FTA Pct. Reb. Avg. Pct. 1983-85 Totals 97 668-1142 .585 — — 417-577 .723 806 8.3 MARVIN Seasons G FGM-FGA Pct. 3FGM-3FGA Pct. FTM-FTA Pct. Reb. Avg. Pct. 1974-75 26 68-135 .504 — — 26-32 .813 66 2.5 1974-75 27 196-393 .499 — — 48-58 .828 190 7.0 1974-75 28 245-460 .533 — — 62-84 .738 154 5.5 1975-78 1975-78 1977-78 35 253-452 .560 — — 82-94 .872 199 5.7	461 14.4 489 14.8 480 14.1 1765 13.4 Avg. 399 13.3 581 18.2 773 22.1 1753 18.1 Pts. Avg. 162 6.2 440 16.3 552 19.7 588 16.8	2.0 33 2.3 46 2.7 48 2.5 48 2.4 17 Pts. Avg. Pt 2.5 16 7.0 44 5.5 58 5.7 56
BRADLEY 1996-97 32 150-339 442 98-230 426 63-69 913 72 2.3 1,765 Points 1997-98 33 161-421 382 98-242 384 74-82 902 88 2.7 1996-99 1998-99 34 158-396 399 93-245 380 71-86 826 86 2.5 Totals 132 576-1412 408 366-915 400 247-288 858 313 2.4 JOE KLEINE 1982-83 30 165-307 538 69-109 683 219 7.3 293 92 1,753 Points 1984-85 35 294-484 607 185-257 720 294 8.4 1983-85 Totals 97 668-1142 585 417-577 723 806 8.3 MARVIN DELPH 1975-76 27 196-393 499 48-58 828 190 7.0 1,742 Points 1976-77 28 245-460 533 62-84 738 154 5.5	461 14.4 489 14.8 480 14.1 1765 13.4 Avg. 399 13.3 581 18.2 773 22.1 1753 18.1 Pts. Avg. 162 6.2 440 16.3 552 19.7	2.0 33 2.3 46 2.7 48 2.5 48 2.4 17 Pts. Avg. Pt 2.5 16 7.0 44 5.5 58 5.7 56
BRADLEY 1996-97 32 150-339 .442 98-230 .426 63-69 .913 72 2.3 1,765 Points 1997-98 33 161-421 .382 98-242 .384 74-82 .902 88 2.7 1996-99 1998-99 34 158-396 .399 93-245 .380 71-86 .826 86 2.5 Totals 132 576-1412 .408 366-915 .400 247-288 .858 313 2.4 JOE Seasons G FGM-FGA Pct. 3FGM-3FGA Pct. FTM-FTA Pct. Reb. Avg. Pts. 1983-84 32 209-351 .595 — — 163-211 .773 293 9.2 1,753 Points 1984-85 35 294-484 .607 — — 185-257 .720 294 8.4 1983-85 Totals 97 668-1142 .585 — — 417-577 .723 806 8.3 MARVIN Seasons G FGM-FGA Pct. 3FGM-3FGA Pct. FTM-FTA Pct. Reb. Avg. Pct. 1983-85 Totals 97 668-1142 .585 — — 417-577 .723 806 8.3 MARVIN Seasons G FGM-FGA Pct. 3FGM-3FGA Pct. FTM-FTA Pct. Reb. Avg. Pct. 1983-85 Totals 97 668-1142 .585 — — 417-577 .723 806 8.3 MARVIN Seasons G FGM-FGA Pct. 3FGM-3FGA Pct. FTM-FTA Pct. Reb. Avg. Pct. 1974-75 26 68-135 .504 — — 26-32 .813 66 2.5 1974-75 27 196-393 .499 — — 48-58 .828 190 7.0 1974-75 28 245-460 .533 — — 62-84 .738 154 5.5 1975-78 1975-78 1977-78 35 253-452 .560 — — 82-94 .872 199 5.7	461 14.4 489 14.8 480 14.1 1765 13.4 Avg. 399 13.3 581 18.2 773 22.1 1753 18.1 Pts. Avg. 162 6.2 440 16.3 552 19.7 588 16.8	2.0 33 2.3 46 2.7 48 2.5 48 2.4 17 Pts. Avg. Pt 2.5 16 7.0 44 5.5 58 5.7 56
BRADLEY 1996-97 32 150-339 .442 98-230 .426 63-69 .913 72 2.3 1,765 Points 1997-98 33 161-421 .382 98-242 .384 74-82 .902 88 2.7 1996-99 1998-99 34 158-396 .399 93-245 .380 71-86 .826 86 2.5 Totals 132 576-1412 .408 366-915 .400 247-288 .858 313 2.4 JOE KLEINE 1983-84 32 209-351 .595 — 69-109 .633 219 7.3 1,753 Points 1984-85 35 294-484 .607 — 69-109 .633 219 7.3 1983-85 Totals 97 668-1142 .585 — 417-577 .723 806 8.3 MARVIN DELPH 1975-76 27 196-393 .499 — 48-58 .828 190 7.0 1,742 Points 1976-77 28 245-460 .533 — 62-84 .738 154 5.5 1975-78 1977-78 35 253-452 .560 — 82-94 .872 199 5.7 Totals 116 762-1440 .529 — 218-268 .813 609 5.3	461 14.4 489 14.8 480 14.1 1765 13.4 Avg. 399 13.3 581 18.2 773 22.1 1753 18.1 Pts. Avg. 162 6.2 440 16.3 552 19.7 588 16.8	2.0 3: 2.3 4(2.7 4(2.5 4(2.4 17) Pts. Av 7.3 3: 9.2 5(8.4 7) 8.3 17 Avg. Pt 2.5 1(7.0 44 5.5 55 5.7 56 5.3 17
BRADLEY 1996-97 32 150-339 .442 98-230 .426 63-69 .913 72 2.3 1,765 Points 1997-98 33 161-421 .382 98-242 .384 74-82 .902 88 2.7 1996-99 1998-99 34 158-396 .399 93-245 .380 71-86 .826 86 2.5 Totals 132 576-1412 .408 366-915 .400 247-288 .858 313 2.4 JOE Seasons G FGM-FGA Pct. 3FGM-3FGA Pct. FTM-FTA Pct. Reb. Avg. Pts. 1982-83 30 165-307 .538 — — 69-109 .633 219 7.3 KLEINE 1983-84 32 209-351 .595 — — 163-211 .773 293 9.2 1,753 Points 1984-85 35 294-484 .607 — — 185-257 .720 294 8.4 1983-85 Totals 97 668-1142 .585 — — 417-577 .723 806 8.3 MARVIN DELPH 1975-76 27 196-393 .499 — — 48-58 .828 190 7.0 1,742 Points 1976-77 28 245-460 .533 — — 62-84 .738 154 5.5 1975-78 1977-78 35 253-452 .560 — — 82-94 .872 199 5.7 Totals 116 762-1440 .529 — — 218-268 .813 609 5.3 CORLISS Seasons G FGM-FGA Pct. 3FGM-3FGA Pct. FTM-FTA Pct. Reb. Avg. Pts. 1992-93 18 101-176 .574 0.0 000 61-98 .622 92 5.1	461 14.4 489 14.8 480 14.1 1765 13.4 Avg. 399 13.3 581 18.2 773 22.1 1753 18.1 Pts. Avg. 162 6.2 440 16.3 552 19.7 588 16.8 1742 15.0	2.0 3: 2.3 4(2.7 4(2.5 4(2.4 17) Pts. Av 7.3 3(9.2 5(8.4 7) 8.3 17 Avg. Pt 5.5 5(5.7 5(5.3 17) Avg. Pt
BRADLEY 1995-96 33 107-266 .418 82-198 .414 39-51 .765 67 2.0	461 14.4 489 14.8 480 14.1 1765 13.4 Avg. 399 13.3 581 18.2 773 22.1 1753 18.1 Pts. Avg. 162 6.2 440 16.3 552 19.7 588 16.8 1742 15.0 Pts. Avg.	2.0 3: 2.3 4(2.7 4(2.5 4(2.4 17) Pts. Av 7.3 3: 9.2 5(8.4 7) 8.3 17 Avg. Pt 5.5 5(5.7 5(5.3 17) Avg. Pt 5.1 2(4.4 2.5 10 Avg. Pt 5.1 2(5.5 5.3 17)
BRADLEY	461 14.4 489 14.8 480 14.1 1765 13.4 Avg. 399 13.3 581 18.2 773 22.1 1753 18.1 Pts. Avg. 162 6.2 440 16.3 552 19.7 588 16.8 1742 15.0 Pts. Avg. 263 14.6	2.0 3: 2.3 4(2.7 4(2.5 4(2.4 17) Pts. Av 7.3 3(9.2 5(8.4 7) 8.3 17 Avg. Pt 2.5 1(5.5 5(5.7 5(5.3 17) Avg. Pt 5.1 2(7.7 6(7
BRADLEY	461 14.4 489 14.8 480 14.1 1765 13.4 Avg. 399 13.3 581 18.2 773 22.1 1753 18.1 Pts. Avg. 162 6.2 440 16.3 552 19.7 588 16.8 1742 15.0 Pts. Avg. 263 14.6 695 20.4 770 19.7	2.0 3: 2.3 4(2.7 4(2.5 4(2.4 17) Pts. Av 7.3 3: 9.2 5(8.4 7) 8.3 17 Avg. Pt 2.5 10 5.7 5(5.7 5(5.3 17) Avg. Pt 5.1 2(7.7 6(7.5 7) 7.5 7)
BRADLEY	461 14.4 489 14.8 480 14.1 1765 13.4 Avg. 399 13.3 581 18.2 773 22.1 1753 18.1 Pts. Avg. 440 16.3 552 19.7 588 16.8 1742 15.0 Pts. Avg. 263 14.6 695 20.4	2.0 3: 2.3 4(2.7 4(2.5 4(2.4 17) Pts. Av 7.3 3: 9.2 5(8.4 7) 8.3 17 Avg. Pt 2.5 10 5.7 5(5.7 5(5.3 17) Avg. Pt 5.1 2(7.7 6(7.5 7) 7.5 7)
BRADLEY	461 14.4 489 14.8 480 14.1 1765 13.4 Avg. 399 13.3 581 18.2 773 22.1 1753 18.1 Pts. Avg. 162 6.2 440 16.3 552 19.7 588 16.8 1742 15.0 Pts. Avg. 263 14.6 695 20.4 770 19.7	2.0 3: 2.3 4(2.7 4(2.5 4(2.4 17) Pts. Av 7.3 3: 9.2 5(8.4 7) 8.3 17 Avg. Pt 2.5 10 5.7 5(5.7 5(5.3 17) Avg. Pt 5.1 2(7.7 6(7.5 7) 7.5 7)
Seasons G FGM-FGA Pct. SFGM-SFGA Pct. FTM-FTA Pct. Reb. Avg. Property Prope	461 14.4 489 14.8 480 14.1 1765 13.4 Avg. 399 13.3 581 18.2 773 22.1 1753 18.1 Pts. Avg. 162 6.2 440 16.3 552 19.7 588 16.8 1742 15.0 Pts. Avg. 263 14.6 695 20.4 770 19.7 1728 19.0	2.0 33 2.3 46 2.7 48 2.7 48 2.5 48 2.4 17 Pts. Av 7.3 33 9.2 56 8.4 77 8.3 17 Avg. Pt 5.5 56 5.7 56 5.7 56 5.7 56 5.7 56 7.7 66 7.7 66 7.7 66 7.5 77 7.1 17
BRADLEY 1996-97 32 150-339 442 88-230 426 63-89 913 72 2.3	461 14.4 489 14.8 480 14.1 1765 13.4 Avg. 399 13.3 581 18.2 773 22.1 1753 18.1 Pts. Avg. 162 6.2 440 16.3 552 19.7 588 16.8 1742 15.0 Pts. Avg. 263 14.6 695 20.4 770 19.7 1728 19.0 Pts. Avg.	2.0 33 2.3 44 2.7 48 2.7 48 2.5 48 2.4 17 Pts. Avg. Pt 2.5 10 7.0 44 5.5 58 5.7 58 5.7 58 5.7 58 5.7 58 5.7 58 7.7 68 7.7 68 7.7 68 7.7 7.1 17
BRADLEY	461 14.4 489 14.8 480 14.1 1765 13.4 Avg. 399 13.3 581 18.2 773 22.1 1753 18.1 Pts. Avg. 162 6.2 440 16.3 552 19.7 588 16.8 1742 15.0 Pts. Avg. 263 14.6 695 20.4 770 19.7 1728 19.0 Pts. Avg. 230 7.7	2.0 33 2.3 4(2.7 48 2.7 48 2.7 48 2.5 48 2.4 17 Pts. Avg. Pt 3.7 25 8.4 77 8.3 17 Avg. Pt 5.1 20 7.7 66 7.7 66 7.7 66 7.7 7.1 17 Avg. Pt 3.7 25
BRADLEY	461 14.4 489 14.8 480 14.1 1765 13.4 Avg. 399 13.3 581 18.2 773 22.1 1753 18.1 Pts. Avg. 162 6.2 440 16.3 552 19.7 588 16.8 1742 15.0 Pts. Avg. 263 14.6 695 20.4 770 19.7 1728 19.0 Pts. Avg. 230 7.7 390 11.1	2.0 33 2.3 44 2.7 48 2.7 48 2.4 17 Pts. Avg. Pt 2.5 10 7.0 44 5.5 58 5.7 58 5.7 58 5.7 58 5.7 58 7.7 68 7.7 68 7.7 68 7.5 77 7.1 17
BRADLEY 1995-96 33 107-266 A18 82-198 A26 63-69 913 72 23 1,765 Points 1997-98 33 161-421 .382 98-242 .384 74-82 .902 88 2.7 1996-99 1998-99 34 158-396 .399 93-245 .380 71-86 .826 86 2.5 1996-99 1998-99 34 158-396 .399 93-245 .380 71-86 .826 86 2.5 1096-99 1988-99 34 158-396 .399 39-245 .380 71-86 .826 86 2.5 1096-99 1988-99 34 158-396 .399 39-245 .380 71-86 .826 86 2.5 1096-99 1988-99 30 165-307 .538 -	461 14.4 489 14.8 480 14.1 1765 13.4 Avg. 399 13.3 581 18.2 773 22.1 1753 18.1 Pts. Avg. 162 6.2 440 16.3 552 19.7 588 16.8 1742 15.0 Pts. Avg. 263 14.6 695 20.4 770 19.7 1728 19.0 Pts. Avg. 230 7.7 390 11.1 596 15.7	2.0 33 2.3 44 2.7 48 2.7 48 2.5 48 2.4 17 Pts. Avg. Pt 2.5 10 7.0 44 5.5 58 5.7 58 5.7 58 5.7 58 5.7 58 7.7 68 7.7 68 7.5 77 7.1 17 Avg. Pt 3.7 23 6.3 33 7.7 58
BRADLEY	461 14.4 489 14.8 480 14.1 1765 13.4 Avg. 399 13.3 581 18.2 773 22.1 1753 18.1 Pts. Avg. 162 6.2 440 16.3 552 19.7 588 16.8 1742 15.0 Pts. Avg. 263 14.6 695 20.4 770 19.7 1728 19.0 Pts. Avg. 230 7.7 390 11.1	2.0 33 2.3 44 2.7 48 2.7 48 2.4 17 Pts. Av 7.3 33 9.2 58 8.4 7 8.3 17 Avg. Pt 5.5 59 5.7 58 5.7 58 5.7 58 5.7 58 7.7 68 7.7 68 7.7 68 7.7 117 Avg. Pt 3.7 23 6.3 33 7.7 55 7.7 44

1.000 - Point Scorers



SCOTTY THURMAN 1,650 Points 1994-95 1993-95

Pct. Avg. Avg. FGM-FGA Pct. 3FGM-3FGA Pct. FTM-FTA Reb Pts. Seasons G 1992-93 204-439 .465 80-181 .442 52-65 .800 136 4.4 540 17.4 31 1993-94 201-429 .469 85-198 .429 52-71 .732 153 4.5 539 15.9 34 37 102-239 .427 57-73 .781 3.9 15.4 206-450 .458 145 571 .432 161-209 .770 434 4.3 16.2 102 611-1318 .464 267-618 1650 Totals



GEORGE KOK 1.644 Points 1946-47 1945-48

Seasons G FGM-FGA Pct. 3FGM-3FGA Pct. FTM-FTA Pct. Reh Avg. Pts. Avg. 65-95 1944-45 24 NA .684 449 18.7 192 na na 1945-46 154 80-107 23 NA .748 388 16.8 na na 66-97 14.1 24 136 NA .680 na na 338 1947-48 191 87-128 20.4 23 NA .680 na na 469 673 298-427 1644 17.5 Totals 94 NA .698 na na



JONATHON MODICA 1,589 Points 2003-06

G/GS FGM-FGA Pct. 3FGM-3FGA Pct. FTM-FTA Pct Pts. Reb. Avg. Seasons Avg. 2002-03 28/19 117-252 .464 31-86 .360 58-88 .659 125 4.5 323 11.5 2003-04 157-340 .462 37-114 111-142 .782 28/23 .325 125 4.5 462 16.5 2004-05 53-91 30/12 103-198 30-70 .429 .582 85 2.8 .520 289 9.6 104-142 2005-06 32/32 178-376 .473 55-157 .350 .732 128 4.0 515 16.1 **Totals** 118/86 555-1166 .476 153-427 .358 326-463 .704 463 3.9 1589 13.5



RON **HUERY** 1,550 Points 1987-91

G FGM-FGA Pct. 3FGM-3FGA Pct. FTM-FTA Pct. Pts. Reb. Avg. Avg. Seasons 106-137 1986-87 33 129-291 .443 22-61 .361 .774 117 3.5 386 11.7 147-324 1987-88 30 .454 27-69 .391 82-113 .726 121 4.0 403 13.4 74-94 1989-90 33 119-257 .463 17-52 .327 .787 98 3.0 329 10.0 126-150 124 1990-91 38 139-284 .489 28-73 .384 .840 3.3 432 11.4 94-255 388-494 .785 Totals 134 534-1156 .462 .369 460 3.4 1550 11.6



KAREEM REID 1,475 Points 1996-99

FGM-FGA Pct. 3FGM-3FGA Pct. FTM-FTA Pct. Pts. G Reb Avg. Ast. Seasons Avg. .259 33 141-357 .395 28-108 116-169 .686 101 3.1 219 1995-96 426 12.9 1996-97 112-271 .413 17-73 .233 74-106 .698 86 2.7 315 32 182 9.8 1997-98 32 127-295 .431 39-113 .345 88-119 .738 68 2.1 166 381 11.9 .399 1998-99 34 117-293 36-112 .321 83-108 .769 86 2.5 181 353 10.4 Totals 497-1216 .409 120-406 .296 361-502 .719 427 2.6 748 1475 11.3



RON **BREWER** 1.440 Points 1977-78 1976-78

FGM-FGA Pct. 3FGM-3FGA FTM-FTA Pct. Pts. G Pct. Reb. Seasons Avg. Avg. 74-99 .748 1975-76 28 130-226 .575 3.8 334 11.9 105 1976-77 27 199-326 .610 61-97 .629 85 3.1 459 17.0 36 258-486 .531 131-157 .834 112 3.1 647 18.0 Totals 91 587-1038 .566 266-353 .754 302 3.3 1440 15.8



RONNIE **BREWER** 1,416 Points 2004-06

Pct. 3FGM-3FGA Pct. FGM-FGA FTM-FTA Pct. Reb Stl. Pts. Seasons G Avg. Ast. Avg. 5.5 2003-04 28/28 125-260 .481 17-64 .266 74-129 .574 153 94 57 341 12.2 2004-05 30/29 171-360 .475 36-91 .396 108-165 .655 145 4.8 101 76 486 16.2 2005-06 32/31 197-447 .441 51-151 .338 144-192 .750 154 4.8 104 83 589 18.4 **Totals** 90/88 493-1067 .462 104-306 .340 326-486 .671 452 5.0 299 216 1416 15.7



MARTIN TERRY 1,368 Points Totals 1972-73

Seasons G FGM-FGA Pct. 3FGM-3FGA Pct. FTM-FTA Pct. Reb. Avg. Pts. Avg. 1971-72 207-261 .793 24.3 26 213-454 .464 141 5.4 633 1972-73 207-242 264-508 .520 .855 95 3.7 735 28.3 26 477-962 414-503 52 .496 .823 236 4.5 1368 26.3



Seasons G FGM-FGA Pct. 3FGM-3FGA Pct. FTM-FTA Pct. Reb. Avg. Pts. Avg. DARRELL 1980-81 31 137-269 .509 75-125 .600 139 4.5 349 11.3 WALKER 1981-82 29 162-316 .513 106-161 .658 152 5.2 430 14.8 1,325 Points 1982-83 30 197-374 .527 152-238 .639 172 5.7 546 18.2 1981-83 **Totals** 90 496-959 .517 333-524 .635 463 5.1 1325 14.7

Blks

48

Avg.

9.9

Avg.

Avg.

1.000 - Point Scorers



DARIAN TOWNES 1,318 Points 2005-08

Seasons

2004-05 30/14 122-235 2005-06 32/12 126-252 2006-07 35/5 118-220 2007-08 35/8 168-279 TOTAL 132/39 534-986

G

G/GS FGM-FGA

.500 0-0 .536 1-1 .602 0-0 .542 2-2

Pct.

.519

3FGM-3FGA Pct.

1.000

.000

1-1

52-83 1.000 47-84 .000 89-142 1.000 248-395

Pct.

.420

Pct.

Pct.

.000

Pct.

.000

Pct.

.231

.273

Pct.

.366

.303

Pct.

FTM-FTA

60-86

.560 .627 .628

FTM-FTA

Pct.

.698

.627

150 193 644

Reb.

137

164

Pct.

Avg.

4.6

5.1

4.3

5.5

4.9

Reb.

52 304 56 38

284 8.1 425 12.1 194 1318 10.0

Pts.

404

Pts.

366

Pts.

85

353

Pts.

Pts.

193

160

1149

Pts.

231

290

Pts.

203

Pts.

305

Avg.

10.2

9.5

Avg.

15.5

A<u>vg.</u>

12.2

Avg.

2.7

11.8

Avg.

7.5

Avg.

6.0

9.8

5.5

9.7

10.7

9.2

8.9

Avg.

7.0

8.5

Avg.

7.3



DEAN **TOLSON** 1,316 Points 1972-74

Seasons

1971-72 1972-73 25 1973-74 21 72 Totals

26 164-340 .482 183-356 204-373 551-1069

FGM-FGA

.514 .547 .515

Pct.

Pct.

.482

Pct.

.473

Pct.

.611

Pct.

76-155 74-142 64-115 214-412

.490 257 .521 310 .557 278 .585 845

12.4 440 17.6 22.5 13.2 472 1316 17.0 11.7



ROTNEI **CLARKE** 1,306 Points 2009-11

G FGM-FGA Seasons 2008-09 30/30 2009-10 31/30 2010-11 31/31 **TOTAL** 92/91

120-294 .408 151-332 .455 144-328 .439 415-954 .435

3FGM-3FGA Pct. 83-211 100-234 91-208

274-653

3FGM-3FGA

3FGM-3FGA

0-0

3FGM-3FGA

0-0

0-0

3FGM-3FGA

3-13

21-77

3FGM-3FGA

3FGM-3FGA

3FGM-3FGA

.393 43-46 .427 67-81 .438 92-107

FTM-FTA

.935 .827 .860 202-234 .863

Pct.

Pct.

.735

Pct

Pct.

.650

Pct.

.768

.747

Pct.

.515

.623

Pct.

1.9 56 74 2.4 94 3.0 224

Reh

15.1 469 15.2 471 2.4 1306 14.2



U.S. **REED** 1,260 Points 1978-81

Totals

FGM-FGA G Seasons 1977-78 31 1978-79 30 1979-80 29 1980-81 32 155-302

122

27-48 128-238 .538 166-298 .557 .513

427-886

FGM-FGA

.563

31-45 .689 97-141 74-93 106-140

308-419

FTM-FTA

36-82

FTM-FTA

37 1.2 .688 95 3.2 .796 108 3.7 .757 131

Reb.

406 14.0 4.1 13.0 416 371 1260 10.3 3.0



DEREK HOOD ,247 Points 1996-99

G <u>Seasons</u> 1995-96 33 1996-97 32 1997-98 32 1998-99 34

105-222 130-269 119-237 173-306 **Totals** 131

.483 .502 .565 527-1034 .510

0-1 .000 0-0 .000 0-2 .000 0-3 .000

50-79 32-60 75-110

193-331

FTM-FTA

39-60

200 .439 6.1 246 .633 257 8.0 .533 196 6.1 .682

Reb.

92

78

585

Reb

75

69

Reb.

62

Reb.

310 9.7 270 8.4 349 10.3 421 12.4 .583 1002 7.6 1247 9.5

Avg.

2.9

2.7

4.5

Avg.

2.3

2.0

Avg.

2.2

Avg.



MARIO CREDIT 1,162 Points 1987-90

FGM-FGA G Seasons 1986-87 32 77-126 1987-88 30 1988-89 32 1989-90 33

107-183 149-246 106-185 **Totals** 127 439-740

.585

FGM-FGA

.606 .573 .593

0-0 .000 0-0 .000 0-0 .000

.000 79-118 68-117 98-126 284-421

141 4.7 293 .669 .581 146 4.6 .778 129 3.9 .675

366 11.4 310 9.4 508 4.0 1162 9.1 Pts. Reb Avg. Avg.



CHARLES THOMAS 1,149 Points 2005-08

Seasons

32/21 103-198 34/29 120-270 34/17 113-216 129/85 388-810

G/GS

29/18

52-126 .413 .520 .444 .523

.479

Pct.

Pct.

Pct.

6-12 .500 7-39 .179 5-13 .385

99-137 117-151 83-114

352-471

FTM-FTA

17-33

33-53

FTM-FTA

FTM-FTA

53-69

.723 160 5.0 311 .775 195 5.7 364 .728 152 4.5 314



BRANDON DEAN 1,130 Points

1999-02

G FGM-FGA <u>Seasons</u> 1998-99 33 1999-00 34 2000-01 31 2001-02 29 **Totals**

92-202 112-254 91-211 132-273

.455 30-82 .441 33-109 .431 38-105 .484 48-135 127 427-940

.362 34-55 67 2.2 8.2 .618 254 .356 43-59 .729 83 3.0 355 12.2 .454 149-431 .346 127-200 .635 294 2.3 1130 8.3



ALVIN **ROBERTSON** 1,097 Points 1982-84

Seasons G FGM-FGA 1981-82 28 84-159 1982-83 28 1983-84 32 88

.528 .548 161-294 187-375 .499 432-828 .522

35-58 .603 76-115 122-182 233-355

137 .661 .670 175 .656 374

4.9 14.2 398 5.5 496 15.5 4.3 1097 12.4

ZORBACKS

1,000 - Point Scorers

CHANGE RESERVED RESOLUTION SANIARS	de dignose mon								1,	UUU	_ I O	11/1	JUUI	rpus	-
	JAMES	Seasons	G	FGM-FG	βA	Pct.	3FGM-3	FGA	Pct.	FTM-FTA	Pct.	Reb.	Avg.	Pts.	Avg.
		1967-68	24	155-30	15	.508	_		_	88-128	.688	173	7.2	398	16.6
↓ ↓ J □ J E	LDRIDGE	1968-69	24	141-30	18	.458	_		_	46-73	.630	170	7.1	328	13.7
(rá(n)1,	,090 Points	1969-70	24	149-33	9	.440	_		_	58-81	.716	174	7.3	364	15.2
	1968-70	Totals	72	445-95	i2 .	.467	_		_	192-282	.681	517	7.2	1090	15.1
	TORANAN/	Seasons	G	FGM-FG	3A	Pct.	3FGM-3	FGA	Pct.	FTM-FTA	Pct.	Reb.	Avg.	Pts.	Avg.
	TOMMY	1960-61	23	99-22	9	.432	_		_	43-58	.741	105	4.6	241	10.5
	BOYER	1961-62	23	131-30		.425	_		_	125-134	.933	111	4.8	387	16.8
	,067 Points	1962-63	24	146-32	26	.448	_		_	147-161	.913	76	3.2	439	18.3
	1961-63	Totals	70	376-86	3 .	.436	_		_	315-353	.892	292	4.2	1067	15.2
1															
	MIKE	Seasons	G/GS	FGM-FGA	Pct.	3FG	iM-3FGA	Pct.	FTM-F	TA Pct.	Reb.	Avg.	Ast.	Pts.	Avg.
		2006-07	25/1	36-79	.456	i	4-14	.286	14-2		42	1.6	6	90	3.5
	ASHINGTON	2007-08	35/9	52-126	.413		7-27	.259	38-6	.623	138	3.9	18	149	4.3
	,065 Points	2008-09	30/30	178-323	.551		5-30	.167	103-1	71 .602	294	9.8	27	464	15.5
	2007-10	2009-10		126-254	.496	i	6-26	.231	104-1		177	6.1	22	362	12.5
0		Totals	120/67	392-782	.501	2	22-97	.227	259-4	115 .624	651	5.4	73	1065	8.9
	ERIC	Seasons	G/GS	FGM-FGA	Pct.	3FG	iM-3FGA	Pct.	FTM-F	TA Pct.	Reb.	Avg.	Ast.	Pts.	Avg.
(n) (l		2002-03	28/26	104-296	.351	4	6-150	.307	51-8	.600	86	3.1	91	305	10.9
	ERGUSON	2003-04	28/20	75-202	.371	2	29-85	.341	48-5	6 .857	73	2.6	78	227	8.1
		2004-05		98-245	.400	4	4-119	.370	23-3	.605	80	2.7	128	263	8.8
	2003-06	2005-06	31/9	92-228	.404	4	1-126	.325	27-4	.600	74	2.4	82	252	8.1
Y /		Totals	117/72	369-971	.380	16	60-480	.333	149-2	224 .665	313	2.7	379	1047	8.9
	JERRY	Seasons	G	FGM-FG		Pct.	3FGM-3	FGA	Pct.	FTM-FTA	Pct.	Reb.	Avg.	Pts.	Avg.
ے (نگار نگا	ARLTON	1959-60	24	100-23		.433	_		-	59-80	.738	105	4.4	259	10.8
		1960-61	23	122-28		.434	_		-	101-117	.863	96	4.2	345	15.0
	,042 Points	1961-62	24	149-35	-	.419	_		_	140-159	.880	119	5.0	438	18.2
	1960-62	Totals	71	371-86	i7 .	.428	_		-	300-356	.843	320	4.5	1042	14.7
	CLINT	Seasons	G	FGM-FG	6A	Pct.	3FGM-3	FGA	Pct.	FTM-FTA	Pct.	Reb.	Avg.	Pts.	Avg.
		1991-92	27	33-97	'	.340	11-3		.314	29-39	.744	29	1.1	106	3.9
	IcDANIEL	1992-93	30	76-17	7 .	.429	21-7	3	.288	52-77	.675	58	1.9	225	7.5
		1993-94	31	81-19	9 .	.407	38-10)8	.352	52-69	.754	87	2.8	252	8.1
	1992-95	1994-95	37	139-30	12	.460	55-13	39	.396	91-119	.765	113	3.1	424	11.5
		Totals	125	329-77	5 .	.425	125-3	55	.352	224-304	.737	287	2.3	1007	8.1

FGM-FGA

125-283

108-242

135-305

367-830

Pct.

.442

.446

.443

.442

All-American Corliss Williamson, who helped Arkansas win the 1994 national championship and return to the NCAA title game in 1995, is eighth on the school's career list in scoring (1,728 points), eighth in field goals made (657), fifth in field goal percentage (.583), sixth in free throws made (413), 10th in rebounding (647) and 10th in blocked shots (94).

Seasons

1967-68

McKENZIE 1968-69

1,006 Points 1969-70

24

21

24



Pct.

FTM-FTA

109-132

68-84

95-145

272-361

Pct.

.826

.810

.655

.753

A<u>vg</u>.

6.3

5.0

7.6

6.3

Pts.

359

284

365

1006

Avg.

15.0

13.5

15.2

14.6

Reb.

150

104

182

436

Scoring Records

SCORING

<u>Gar</u>	ne	
1.	51	Rotnei Clarke vs. Alcorn St., 2010
2.	47	Martin Terry vs. SMU, 1973
3.	46	Martin Terry vs. Texas A&M, 1972
4.	45	Dean Tolson vs. Texas A&M, 1974
5.	43	Todd Day vs. LSU, 1992
	43	Martin Terry vs. Memphis, 1973
Sea	son	
1.	786	Todd Day, 1991
2.	773	Joe Kleine, 1985
3.	770	Corliss Williamson, 1995
	735	Martin Terry, 1973
	695	Corliss Williamson, 1994
	684	Todd Day, 1990
7.	660	Sidney Moncrief, 1979
8.	647	Ron Brewer, 1978
9.	633	Martin Terry, 1972
10.	621	Sidney Moncrief, 1978
Car	eer	
1.		Todd Day, 1989-92
2.	2,066	
3.	,	Lee Mayberry, 1989-92
		Scott Hastings, 1979-82
5.	1,765	Pat Bradley, 1996-99
6.	1,753	
7.	1,742	
	- / 	F /

SEC Game Todd Day vs. LSU, 1992 1. 43

2.	39	Todd Day vs. Alabama, 1992
3.	37	Jonathon Modica vs. South
		Carolina, 2/4/06
4.	36	Rotnei Clarke vs. Vanderbilt, 1/29/11
5.	35	Courtney Fortson vs. Miss. St.,
		1/28/10
	35	Jannero Pargo at Miss. St., 2/27/02
	35	Jannero Pargo vs. Florida, 1/26/02

Lee Mayberry vs. LSU, 1992

Todd Day vs. Auburn, 1992

35 **SEC Season**

35

1.	368	Todd Day, 1992
2.	348	Corliss Williamson, 1995
3.	333	Corliss Williamson, 1994
4.	301	Ronnie Brewer, 2006
5.	288	Courtney Fortson, 2010
5.	276	Sonny Weems, 2008
6.	2.75	Scotty Thurman, 1994

SEC Career

1.	866	Corliss Williamson, 1993-95
2.	855	Jonathon Modica, 2003-06
3.	834	Pat Bradley, 1996-99
4.	819	Scotty Thurman, 1993-95
5.	753	Ronnie Brewer, 2004-06

SEASON SCORING LEADERS

1,674 Oliver Miller, 1989-92 10. 1,650 Scotty Thurman, 1993-95

1,728 Corliss Williamson, 1993-95

	7.1			
<u>Year</u>	Player	G	Pts.	Avg.
2010-11	Rotnei Clarke	31	471	15.2
2009-10	Courtney Fortson	18	323	17.9
2008-09	Michael Washington		464	15.5
2007-08	Sonny Weems	34	509	15.0
2006-07	Patrick Beverley	35	485	13.9
2005-06	Ronnie Brewer	32	589	18.4
2004-05	Ronnie Brewer	30	486	16.2
2003-04	Jonathon Modica	28	462	16.5
2002-03	Jonathon Modica	28	323	11.5
2001-02	Jannero Pargo	29	482	16.6
2000-01	Joe Johnson	30	427	14.2
1999-00	Joe Johnson	23	368	16.0
1998-99	Pat Bradley	34	480	14.1
1997-98	Pat Bradley	33	489	14.8
1996-97	Pat Bradley	32	461	14.4
1995-96	Kareem Reid	33	426	12.9
1994-95	Corliss Williamson	39	770	19.7
1993-94	Corliss Williamson	34	695	20.4
1992-93	Scotty Thurman	31	540	17.4
1991-92	Lee Mayberry	34	500	15.2
1990-91	Todd Day	38	786	20.7
1989-90	Todd Day	35	684	19.5
1988-89	Lenzie Howell	32	466	14.6
1987-88	Ron Huery	30	403	13.4
1986-87	Tim Scott	33	393	11.9
1985-86	Mike Ratliff	28	368	13.1
1984-85	Joe Kleine	35	773	22.1
1983-84	Joe Kleine	32	581	18.2
1982-83	Darrell Walker	30	546	18.2
1981-82	Scott Hastings	29	539	18.6
1980-81	Scott Hastings	32	523	16.3
1979-80	Scott Hastings	29	469	16.2
	O			

<u>Year</u>	Player	G	Pts.	Avg.
1978-79	Sidney Moncrief	30	660	22.0
1977-78	Ron Brewer	36	647	18.0
1976-77	Marvin Delph	28	552	19.7
1975-76	Marvin Delph	27	440	16.3
1974-75	Kent Allison	26	393	15.1
1973-74	Dean Tolson	21	472	22.5
1972-73	Martin Terry	26	735	28.3
1971-72	Martin Terry	26	633	24.3
1970-71	Almer Lee	23	441	19.2
1969-70	Almer Lee	24	409	17.0
1968-69	James Eldridge	24	328	13.7
1967-68	James Eldridge	24	398	16.6
1966-67	Tommy Rowland	24	443	18.5
1965-66	Ricky Sugg	24	328	13.6
1964-65	Ricky Sugg	24	340	14.2
1963-64	Jim Magness	24	356	14.8
1962-63	Tommy Boyer	24	439	18.3
1961-62	Jerry Carlton	24	438	18.2
1960-61	Pat Foster	23	355	15.4
1959-60	Clyde Rhoden	24	389	16.2
1958-59	Clyde Rhoden	24	350	14.6
1957-58	Fred Grim	27	380	14.1
1956-57	Terry Day	24	301	12.5
1955-56	Manuel Whitley	24	407	17.0
1954-55	Jerald Barnett	24	247	10.3
1953-54	Jerald Barnett	23	225	9.8
1952-53	Eugene Lambert, Jr.	21	270	12.9
1951-52	Walter Kearns	24	216	9.0
1950-51	Billy Hester	22	201	9.1
1949-50	Jim Cathcart	23	233	10.1
1948-49	Bob Ambler	26	259	10.0
1947-48	George Kok	23	469	20.4
1946-47	Al Williams	24	380	15.8

SEASON SCORING AVERAGE

Martin Terry, 1973

	1.	20.3	Martin Terry, 1973
			(735 Pts., 26 games)
	2.	24.3	Martin Terry, 1972
			(633 Pts., 26 games)
	3.	22.5	Dean Tolson, 1974
			(472 Pts., 26 games)
•	4.	22.1	Joe Kleine, 1985
			(773 Pts., 35 games)
	5.	22.0	Sidney Moncrief, 1979
,			(660 Pts., 30 games)
	_		
	<u>Ca</u>	reer	
	<u>Ca</u> :	reer 26.3	Martin Terry, 1972-73
	<u>Ca</u> :		Martin Terry, 1972-73 (1,368 Pts., 52 games)
	<u>Ca</u> 1. 2.		
	1.	26.3	(1,368 Pts., 52 games)
	1.	26.3	(1,368 Pts., 52 games) Corliss Williamson, 1993-95 (1,728 Pts., 91 games) Todd Day, 1989-92
	1. 2.	26.3 19.0	(1,368 Pts., 52 games) Corliss Williamson, 1993-95 (1,728 Pts., 91 games) Todd Day, 1989-92 (2,395 Pts., 127 games)
	1. 2.	26.3 19.0	(1,368 Pts., 52 games) Corliss Williamson, 1993-95 (1,728 Pts., 91 games) Todd Day, 1989-92 (2,395 Pts., 127 games) Dean Tolson, 1972-74
	 1. 2. 3. 	26.3 19.0 18.9	(1,368 Pts., 52 games) Corliss Williamson, 1993-95 (1,728 Pts., 91 games) Todd Day, 1989-92 (2,395 Pts., 127 games) Dean Tolson, 1972-74 (1,316 Pts., 72 games)
	 1. 2. 3. 	26.3 19.0 18.9	(1,368 Pts., 52 games) Corliss Williamson, 1993-95 (1,728 Pts., 91 games) Todd Day, 1989-92 (2,395 Pts., 127 games) Dean Tolson, 1972-74

SEC Season

Season

28.3

1.	23.0	Todd Day, 1992
2.	21.8	Corliss Williamson, 1995
3.	20.8	Corliss Williamson, 1994
4.	18.8	Ronnie Brewer, 2006
5.	18.0	Courtney Fortson, 2010
		•

(1,753 Pts., 97 games)

SEC Career 1 23.0 Todd Day 1992

1.	23.0	1000 Day, 1992
2.	19.7	Corliss Williamson, 1993-95
3.	17.1	Scotty Thurman, 1993-95
4.	16.5	Courtney Fortson, 2009-2010
5.	16.3	Lee Mayberry, 1992
6.	15.7	Ronnie Brewer, 2004-06
7.	15.3	Jannero Pargo, 2001-02
8.	14.5	Joe Johnson, 2000-01
9.	14.1	Sonny Weems, 2007-08
10.	14.0	Marshawn Powell, 2010-pres.

Career Scoring Leaders



Todd Day 2,395, 1989-92



Sidney Moncrief 2,066, 1976-79



Lee Mayberry 1,940, 1989-92

ALL - TIME INDIVIDUAL 30 - POINT EFFORTS

Most Recent: 1/29/11 (Rotnei Clarke 36 vs. Vanderbilt) Most in Same Season: 10 by Martin Terry, 1973

Most in Career: 18 by Martin Terry, 1972-73 Last with Five or More in Same Season: Jannero Pargo.

Last with Five or More in Same Season: Jannero Pargo, 2002 (five) Most Recent Consecutive 30-Point Games: Jannero Pargo, 35 vs. Florida (1/26/02); 33 at Alabama (1/30/02)

Last Game with Multiple Players Scoring 30 Points: 2/8/89 vs. Texas (Keith Wilson, 31 points, Mario Credit, 30 points, W 105-82)

30 points, W 10	5-82)		
Player	Points	Opponent	Year
Rotnei Clarke	51	Alcorn St.	11/13/09
Martin Terry	47	SMU	2/24/73
Martin Terry	46	Texas A&M	1/22/72
Dean Tolson	45	Texas A&M	3/2/74
Todd Day	43	LSU	1/11/92
Martin Terry	43	Memphis	12/23/72
Joe Kleine	41	lowa St.	12/27/84
Dean Tolson	41	Indiana St.	1/5/74
Ricky Sugg	41	Centenary	12/13/65
Martin Terry Al Dillard	40 39	Southern Illinois Delaware St.	12/11/71
Todd Day	39 39	Alabama	12/11/93 3/14/92
Sidney Moncrief	39	Southern Mississippi	12/23/78
Vernon Murphy	39	Missouri-St. Louis	12/21/70
Jonathon Modica	37	South Carolina	2/4/06
Joe Kleine	37	TCU	2/9/85
Alvin Robertson	37	North Texas	12/17/83
Martin Terry	37	Southern Illinois	12/30/72
Rotnei Clarke	36	Vanderbilt	1/29/11
Joe Kleine	36	Texas Tech	3/10/85
Martin Terry	36	Missouri-St. Louis	1/6/73
Vernon Murphy	36	Baylor	3/2/71
Johnny Adams	36	TCU	2/21/41
Courtney Fortson	35	Mississippi St.	1/28/10
Jannero Pargo	35 35	Mississippi St. Florida	2/27/02
Jannero Pargo Lee Mayberry	35	LSU	1/26/02 3/3/92
Todd Day	35	Auburn	1/4/92
Darrell Walker	35	Alabama St.	12/15/82
Martin Terry	35	Texas A&M	1/13/73
Martin Terry	35	TCU	2/20/73
Martin Terry	35	Tulane	12/9/72
Tommy Rowland	35	Centenary	12/12/66
Tommy Boyer	35	LSU	12/19/62
Michael Washington	34	North Texas	1/3/09
Scotty Thurman	34	Ole Miss	1/6/93
Scotty Thurman	34 34	Missouri	12/19/92
Todd Day Mario Credit	34	Texas Loyola-Marymount	1/25/90 3/16/89
Tim Scott	34	Kansas	12/6/86
Martin Terry	34	TCU	1/27/73
Martin Terry	34	Texas	2/22/72
Dean Tolson	34	Baylor	2/29/72
Jonathon Modica	33	Mississippi St.	2/14/04
Jannero Pargo	33	Alabama	1/30/02
Pat Bradley	33	South Carolina	2/18/98
Todd Day	33	AlaBirmingham	1/30/91
Joe Kleine	33	Texas-San Antonio	12/18/84
Sidney Moncrief	33	Rice	2/3/79
Dean Tolson	33 33	Texas Rice	1972
Martin Terry Martin Terry	33	Baylor	3/4/72 2/29/72
Vernon Murphy	33	Oklahoma	1/5/71
Robert McKenzie	33	Oklahoma City	1/25/68
Tommy Boyer	33	TCU	1962
George Kok	33	Rice	2/28/48
Rotnei Clarke	32	East Tennessee St.	11/27/09
Jannero Pargo	32	Tennessee-Chattanooga	12/20/01
Pat Bradley	32	Western Carolina	12/7/98
Pat Bradley	32	North Texas	12/30/98
Scotty Thurman	32	Auburn	1/15/94
Lenzie Howell	32	Texas A&M	2/21/90
Joe Kleine	32	Texas Toxas Toch	1/12/85
Joe Kleine	32	Texas Tech	1/16/85

Player	Points	Opponent	Year
Joe Kleine	32	Alabama St.	12/21/83
Joe Kleine	32	North Texas	12/17/83
Ted Thompson	32	Western Kentucky	12/3/73
Dean Tolson	32	TCU	2/12/72
Martin Terry	32	Texas A&M	2/15/72
Jerry Carlton	32	Rice	1962
George Kok	32	Sedalia AAB	1946
George Kok	32	Rice	1946
George Kok	32	Texas A&M	1945
Sonny Weems	31	Indiana	3/21/08
Todd Day	31	Jackson St.	12/21/91
Todd Day	31	Alabama	3/21/91
Lee Mayberry	31	U.S. International	12/9/89
Lenzie Howell	31	Texas A&M	3/11/89
Keith Wilson	31	Texas	2/8/89
Joe Kleine	31	Ohio St.	12/1/84
Martin Terry	31	Texas	2/13/73
Martin Terry	31	Rice	3/4/72
Tommy Rowland	31	Michigan	12/30/66
Tommy Boyer	31	Baylor	1963
Tommy Boyer	31	TCU	1963
Pete Butler	31	Texas	1955
George Kok	31	Pepperdine	1948
Johnny Adams	31	Warrensburg (Mo.)	1940
Michael Washington	30	Southeastern La.	11/14/08
Jannero Pargo	30	Memphis	1/2/02
Joe Johnson	30	Mississippi St.	1/22/00
Pat Bradley	30	Missouri	12/7/96
Corliss Williamson	30	Georgia	3/11/94
Todd Day	30	Florida St.	1/21/91
Todd Day	30	Houston	2/7/91
Mario Credit	30	Texas	2/8/89
Sidney Moncrief	30	Oklahoma	12/2/78
Steve Schall	30	North Texas	1/4/79
Marvin Delph	30	Texas	2/1/78
Marvin Delph	30	SMU	2/2/77
Rickey Medlock	30	SMU	2/16/74
Martin Terry	30	Missouri Western	12/4/72
Martin Terry	30	Rice	2/5/72
Dean Tolson	30	Rice	3/4/72
Donnie Watts	30	Rice	1971
Almer Lee	30	Texas A&M	1971
Tommy Boyer	30	Texas Tech	2/19/63
Manuel Whitley	30	Texas A&M	1956



Rotnei Clarke set the school single-game scoring record and the Arkansas and SEC record for three-point baskets in a game in the 2009-10 season opener against Alcorn State with 51 points and 13 threes.

Field Goal Records

FIELD GOALS MADE

Co	 .	
	<u>me</u>	Doop Tolson vs. Towas ASTM 1074
1.	20	Dean Tolson vs. Texas A&M, 1974
2.	17	Martin Terry vs. So. Illinois, 1972
3.	16	Todd Day vs. LSU, 1992
	16	Dean Tolson vs. Indiana St., 1974
	16	Martin Terry vs. SMU, 1973
	16	Vernon Murphy vs. Missouri-
		St. Louis, 1971
Can		
	son	I IZI 1005
1.	294	Joe Kleine, 1985
2.	283	Corliss Williamson, 1995
3.	277	Todd Day, 1991
4.	273	Corliss Williamson, 1994
5.	264	Martin Terry, 1973
6.	258	Ron Brewer, 1978
7.	254	Oliver Miller, 1991
8.	253	Marvin Delph, 1978
9.	245	Marvin Delph, 1977
	237	Todd Day, 1990
11.		Sidney Moncrief, 1979
	213	Martin Terry, 1972
13.		Joe Kleine, 1984
15.	209	Sidney Moncrief, 1978
1.5		Souther Therman 1005
15.		Scotty Thurman, 1995 Scotty Thurman, 1993
16.	204	Scotty Inurman, 1993
	204	Scott Hastings, 1982
	204	Dean Tolson, 1974
19.		Scotty Thurman, 1994
20.	199	Ron Brewer, 1977
Ca	reer	
1.	835	Todd Day, 1989-92
2.	762	Marvin Delph, 1975-78
3.	739	Sidney Moncrief, 1976-79
4.	723	Log Marcharry 1080 02
5.		Lee Mayberry, 1989-92 Oliver Miller, 1989-92
	680	Univer Miller, 1969-92
6.	668	Joe Kleine, 1983-85
7.	665	Scott Hastings, 1979-82
8.	657	Corliss Williamson, 1993-95
9.	611	Scotty Thurman, 1993-95
10.		Ron Brewer, 1975-78 Pat Bradley, 1996-99
11.		Pat Bradley, 1996-99
	555	Jonathon Modica, 2003-06
13.	551	Dean Tolson, 1972-74
14.	534	Ron Huery, 1987-88, 90-91
	534	Darian Townes, 2005-08

1.	16	10dd Day Vs. LSU, 1992
2.	14	Todd Day vs. Alabama, 1992
3.	12	Eight times (last by Rotnei
		Clarke vs. Vanderbilt, 1/29/11)

SEC Season

1.	129	Corliss Williamson, 1994		
2.	128	Todd Day, 1992		
3.	119	Corliss Williamson, 1995		
4.	103	Scotty Thurman, 1994		
5.	102	Scotty Thurman, 1993		
	102	Sonny Weems, 2008		

SEC Career

1.	318	Corliss Williamson, 1993-95
2.	300	Scotty Thurman, 1993-95
3.	295	Jonathon Modica, 2003-06
4.	269	Pat Bradley, 1996-99
5.	262	Darian Townes, 2005-08

FIELD GOALS ATTEMPTED			
Gai	me		
1.	30	Dean Tolson vs. TCU, 1972	
2.	29	Martin Terry vs. SMU, 1973	
	29	Terry Day vs. Oklahoma, 1957	
4.	28	Pat Bradley vs. North Texas, 1999	
	28	Ronnie Garner vs. SMU, 1960	
6.	27	Courtney Fortson at Vanderbilt	
0.	_,	(3/8/09)	
	27	Martin Terry vs. TCU, 1973	
Coo		·	
	son	Todd Day 1001	
1.	586	Todd Day, 1991 Corliss Williamson, 1995	
2.	515		
3.	508	Martin Terry, 1973	
4.	486	Ron Brewer, 1978	
5.	484	Joe Kleine, 1985	
6.	483	Todd Day, 1990	
7.	460	Marvin Delph, 1977	
8.	454	Martin Terry, 1972	
9.	452	Marvin Delph, 1978	
10.	450	Scotty Thurman, 1995	
Car	reer		
1.	1,744	Todd Day, 1989-92	
2.	1,460	Lee Mayberry, 1989-92	
3.	1,440	Marvin Delph, 1975-78	
4.	1,412	Pat Bradley, 1996-99	
5.	1,318	Scotty Thurman, 1993-95	
6.	1,223	Scott Hastings, 1979-82	
7.	1,220	Sidney Moncrief, 1976-79	
8.	1,216	Kareem Reid, 1996-99	
9.	1,166	Jonathon Modica, 2003-06	
10.	1,156	Ron Huery, 1987-88, 90-91	
11.	1,142	Joe Kleine, 1983-85	
12.	1,127	Corliss Williamson, 1993-95	
13.	1,069	Oliver Miller, 1989-92	
	1,069	Dean Tolson, 1972-74	
15.	1,067	Ronnie Brewer, 2004-06	
SE (C Game		
<u>3EC</u>	27	Courtney Fortson at Vanderbilt,	
1.	21	(3/8/09)	
2.	26	Courtney Fortson vs. Miss. St.,	
		(1/14/10)	
	26	Todd Day vs. LSU, 1992	
4.	25	Scotty Thurman vs. Ole Miss, 1993	
5.	23	Scotty Thurman vs. Alabama, 1995	
	23	Todd Day vs. Vanderbilt, 1992	
SEC	C Seaso	n	
3 <u>EC</u>	257	Todd Day, 1992	
2	240	Courtney Fortson 2010	

1.	257	Todd Day, 1992
2.	240	Courtney Fortson, 2010
3.	229	Sonny Weems, 2008
4.	226	Pat Bradley, 1998
5.	225	Ronnie Brewer, 2006

SEC Career

1.	695	Pat Bradley, 1996-99
2.	666	Jonathon Modica, 2003-06
3.	645	Scotty Thurman, 1993-95
4.	573	Ronnie Brewer, 2003-06
5.	545	Kareem Reid, 1996-99

FIELD-GOAL PERCENTAGE

Ga	me (Mi	nimum 8 Atte	mpts)
		Lee Wilson vs.	
		(9-9), 1995	

	()-)	, 1773			
1.000	Isaiah	Morris	vs.	Miss.	St.
	(8-8)	1992			

1.000 Daryll Saulsberry vs. MacMurray (10-10), 1975

1.000 Steve Schall vs. Weber St. (9-9), 1979

1.000 Joe Kleine vs. St. Peter's (8-8), 1984

Season (Minimum 60 Attempts)

<u> </u>	13011 (14)	minum oo Attempts)
1.	*.704	Oliver Miller (254-361), 1991
2.	.699	Leroy Sutton (79-113), 1983
3.	.691	Charles Balentine (47-68), 1983
4.	.687	Sidney Moncrief (90-131), 1976
5.	.678	Steven Hill (59-87), 2008
6.	.662	Leroy Sutton (100-151), 1984
* Le	ed the NO	CAA

Career (Minimum 700 Attempts)

1.	.636	Oliver Miller (680-1,069), 1989-92
2.	.606	Sidney Moncrief (739-1,220), 1976-79
3.	.593	Mario Credit (439-740), 1987-90
4.	.585	Joe Kleine (668-1,142), 1983-85
5.	.583	Corliss Williamson (657-1,127), 1993-95

SEC Game (Minimum 9 Attempts)

<u> Gaill</u>	e (Millimum 9 Attempts)
.889	Corliss Williamson (8-9)
	vs. LSU, 1993
.846	Corliss Williamson (11-13)
	vs. LSU, 1994
.833	Corliss Williamson (10-12)
	vs. South Carolina, 1994
.818	Patrick Beverley (9-11)
	vs. Auburn, 3/8/08
.818	Derek Hood (9-11)
	vs. Auburn, 1999
.818	Oliver Miller (9-11)
	vs. Mississippi St., 1992
	.889 .846 .833 .818

SEC Season (Minimum 90 Attempts)

1.	.652	Corliss Williamson (129-198), 1994
2.	.625	Darian Townes (70-112), 2008
3.	.594	Oliver Miller (82-138), 1992
4.	.592	Dwight Stewart (58-98), 1993
5.	.588	Corliss Williamson (70-119), 1993
6.	.560	Sunday Adebayo (51-91), 1996

SEC Career (Minimum 200 Attempts)

1.	.585	Corliss Williamson (626-1,070), 1993-95
2.	.569	Roger Crawford (124-218), 1993-94
3.	.530	Lee Wilson (166-313), 1994-97
4.	.528	Darian Townes (262-496), 2005-08
5.	.517	Corey Beck (226-437), 1993-95
6.	.513	Darrell Hawkins (123-240), 1992-93



Oliver Miller holds the school season (.704) and career records (.636) for field goal percentage.

Season Field - Goal Percentage Leaders

CO	At the last hearth and the last of the last	NAME OF TAXABLE PARTY.		OFVOO
	100 Attempts)	DOM (TO 4	ъ.
Season 2010 11	Player	FGM	FGA	<u>Pct.</u>
2010-11 2009-10	Delvon Johnson Marshawn Powell	111 190	204 380	.544 .500
2009-10	Michael Washington	178	323	.551
2007-08	Darian Townes	168	279	.602
2006-07	Steven Hill	93	145	.641
2005-06	Charles Thomas	103	198	.520
2004-05	Jonathon Modica	103	198	.520
2003-04	Ronnie Brewer	125	260	.481
2002-03	Dionisio Gomez	91	195	.467
2001-02	Dionisio Gomez	61	116	.526
2000-01	Alonzo Lane	88	171	.515
1999-00	Alonzo Lane	108	193	.560
1998-99	Derek Hood	173	306	#.565
1997-98 1996-97	Landis Williams Lee Wilson	84 84	139 157	.604 .535
1995-96	Lee Wilson	86	162	.533
1994-95	Corliss Williamson	283	515	.550
1993-94	Corliss Williamson	273	436	.626
1992-93	Corliss Williamson	101	176	.574
1991-92	Oliver Miller	186	309	.602
1990-91	Oliver Miller	254	361	*.704
1989-90	Oliver Miller	152	238	.639
1988-89	Mario Credit	149	246	.606
1987-88	Mario Credit	107	183	.585
1986-87	Mario Credit	77 5.6	126	.611
1985-86	Eric Poerschke	56 294	113	.496
1984-85 1983-84	Joe Kleine Leroy Sutton	100	484 151	.607 .662
1982-83	Leroy Sutton	79	113	.699
1981-82	Tony Brown	109	185	.589
1980-81	Scott Hastings	192	341	.563
1979-80	U.S. Reed	166	298	.557
1978-79	Steve Schall	138	223	.619
1977-78	Sidney Moncrief	209	354	.590
1976-77	Sidney Moncrief	157	242	.649
1975-76	Sidney Moncrief	149	224	.665
1974-75 1973-74	Kent Allison Dean Tolson	172 204	282 373	.610 .547
1973-74	Martin Terry	264 264	508	.520
1972-73	Doug Campbell	73	142	.514
1970-71	Donnie Watts	149	290	.514
1969-70	Ricky Tanneberger	75	161	.460
1968-69	Ricky Tanneberger	94	200	.470
1967-68	James Eldridge	155	305	.508
1966-67	Tommy Rowland	148	300	.483
1965-66	J.D. McConnell	120	259	.463
1964-65	John Talkington	107	220	.486
1963-64	Warren Vogel	111	242	.459
1062 63	Ricky Sugg	85 87	185 183	.459
1962-63 1961-62	Jim Magness Jim Wilson	74	163	.475 .454
1960-61	Ronnie Garner	102	212	.482
1959-60	Jerry Carlton	100	231	.433
1958-59	Clyde Rhoden	131	314	.417
1957-58	Jay Carpenter	71	183	.388
1956-57	Fred Grim	107	297	.360
1955-56	Manuel Whitley	135	322	.419
1954-55	Jerald Barnett	88	199	.442
1953-54	Norman Smith	61	155	.393
1952-53	Raymond Shaw	60 74	151 166	.398
1951-52 1950-51	Eugene Lambert Jr. Billy Hester	74 71	166 149	.445 .476
	EC * Led the NCAA	/ 1	177	.4/0
	- 11			

Career Field Goals Leaders



Todd Day 835, 1989-92



Marvin Delph 762, 1975-78



Derek Hood led the Southeastern Conference with a .565 field goal percentage in 1999.



Sidney Moncrief 739, 1976-79



1968 marked the first year Arkansas' season field goal percentage leader topped 50 percent when James Eldridge paced the club with a .508 mark.

Free Throw Records

FREE THROWS MADE

<u>Uai</u>	110	
1.	22	Martin Terry vs. Texas A&M, 1972
2.	19	Vernon Murphy vs. Missouri-
		St. Louis, 1971
3.	18	Tommy Boyer vs. Texas Tech, 1963
4.	17	Corliss Williamson vs. Ole Miss, 1995
	17	Martin Terry vs. Tulane, 1973
Sea	son	
1.	212	Sidney Moncrief, 1979
2.	207	Martin Terry, 1973
	207	Martin Terry, 1972
4.	203	Corliss Williamson, 1995
	203	Sidney Moncrief, 1978
6.	185	Joe Kleine, 1985
7.	165	Todd Day, 1991
8.	163	Joe Kleine, 1984
9.	152	Darrell Walker, 1983
10.	149	Corliss Williamson, 1994
Car	.00*	
	eer	C: 1 M
1.	588	Sidney Moncrief, 1976-79
2.	499	Todd Day, 1989-92

Ζ.	499	10dd Day, 1989-92
3.	449	Scott Hastings, 1979-82
4.	417	Joe Kleine, 1983-85
5.	414	Martin Terry, 1972-73
6.	413	Corliss Williamson, 1993-95
7.	388	Ron Huery, 1987-88, 90-91
8.	361	Kareem Reid, 1996-99
9.	352	Charles Thomas, 2005-08
10.	333	Darrell Walker, 1981-83
11.	326	Ronnie Brewer, 2004-06
	326	Jonathon Modica, 2003-06
13.	315	Tommy Boyer, 1961-63
14.	309	Oliver Miller, 1989-92
15.	308	U.S. Reed, 1978-81

	C Gan	
1.	17	Corliss Williamson vs. Ole
		Miss, 1995
2.	14	Courtney Fortson vs. Miss.
		St., 1/28/10
3.	13	Corliss Williamson vs. Miss.
		St., 1994
	13	Corliss Williamson vs. LSU, 1995
5.	12	Courtney Fortson vs. Georgia, 2/3/10
	12	Vincent Hunter vs. Ole Miss, 1/17/04
	12	Corey Beck vs. Alabama, 1994
	12	Lee Mayberry vs. Kentucky, 1992
	12	Todd Day vs. LSU, 1992
		,
SEC	C Seas	son

 94 Courtney Fortson, 2010 79 Ronnie Brewer, 2006 75 Corliss Williamson, 1994 77 Todd Day, 1992 	,	Corliss Williamson, 1995	109	1.
4. 75 Corliss Williamson, 1994		Courtney Fortson, 2010	94	2.
		Ronnie Brewer, 2006	79	3.
5 72 Todd Day 1002	ŧ	Corliss Williamson, 1994	75	4.
3 /2 10uu Day, 1992		Todd Day, 1992	72	5

SEC Career			
1.	229	Corliss Williamson, 1993-95	
2.	196	Ronnie Brewer, 2004-06	
3.	171	Jonathon Modica, 2003-06	
4.	157	Kareem Reid, 1996-99	
5.	137	Pat Bradley, 1996-99	

FREE THROWS ATTEMPTED

<u>Gai</u>	Game			
1.	24	Martin Terry vs. Texas A&M, 1972		
2.	23	Vernon Murphy vs. Oklahoma, 1971		
3.	22	Corliss Williamson vs. Ole Miss, 1995		
	22	Lawrence Stolzer vs. Ft. Chaffee, 1957		
5.	21	Martin Terry vs. Tulane, 1973		
		,		
Sea	son			
1.	304	Corliss Williamson, 1995		
2.	261	Martin Terry, 1972		
3.	257	Joe Kleine, 1985		
4.	256	Sidney Moncrief, 1978		
5.	248	Sidney Moncrief, 1979		
6.	242	Martin Terry, 1973		
7.	238	Darrell Walker, 1983		
8.	221	Todd Day, 1991		
9.	213	Corliss Williamson, 1994		
10.	211	Joe Kleine, 1984		
10.	211	Joe Riellie, 1904		
Car	eer			
1.	752	Sidney Moncrief, 1976-79		
2.	668	Todd Day, 1989-92		
3.	615	Corliss Williamson, 1993-95		
4.	600	Scott Hastings, 1979-82		
5.	577	Joe Kleine, 1983-85		
5. 6.	524	Darrell Walker, 1981-83		
7.	503	Martin Terry, 1972-73		
8.	502	Kareem Reid, 1996-99		
9.	494	Ron Huery, 1987-88, 90-91		
9. 10.	486	Ronnie Brewer, 2004-06		
10.	478	Oliver Miller, 1989-92		
	471	Charles Thomas, 2005-08		
	463	Jonathon Modica, 2003-06		
14.	421	Mario Credit, 1986-90		
15.	419	U.S. Reed, 1978-81		
CE/	SEC Game			
<u>SEC</u>	22			
2.	18	Courtney Fortson vs. Ole Miss, 1995		
۷.		Courtney Fortson vs. Miss. St., 1/28/10		
4	18 17	Corliss Williamson vs. Kentucky, 1994		
4.		Corliss Williamson vs. LSU, 1995		
5.	16	Courtney Fortson vs. Georgia, 2/3/10		

<u>2F</u> 0	C Ga	me
1.	22	Corliss Williamson vs. Ole Miss, 1995
2.	18	Courtney Fortson vs. Miss. St., 1/28/10
	18	Corliss Williamson vs. Kentucky, 1994
4.	17	Corliss Williamson vs. LSU, 1995
5.	16	Courtney Fortson vs. Georgia, 2/3/10
		Corey Beck vs. Alabama, 1994

SE	C Seas	on
1.	158	Corliss Williamson, 1995
2.	123	Courtney Fortson, 2010
3.	105	Ronnie Brewer, 2006
4.	98	Corliss Williamson, 1994
5.	94	Todd Day, 1992

SEC Career				
1.	323	Corliss Williamson, 1993-95		
2.	287	Ronnie Brewer, 2004-06		
3.	244	Jonathon Modica, 2003-06		
4.	210	Kareem Reid, 1996-99		
5.	192	Corey Beck, 1993-95		

FREE-THROW PERCENTAGE

Game (Minimum 11 Attempts)		
1.		Tommy Boyer vs. Texas Tech
		(18-18), 1963
	1.000	Kareem Reid vs. Memphis
		(14-14), 1999
	1.000	Scott Hastings vs. Rice
		(14-14), 1982
	1.000	Ron Huery vs. California
		(12-12), 1986
	1.000	Sidney Moncrief vs. Houston
		(11-11), 1979
	1.000	Ron Brewer vs. TCU
		(11-11), 1978
Season (Minimum 20 Attempts)		

1.	.952	Charles Tatum (20-21), 2001
2.	.939	Rickey Medlock (62-66), 1975
3.	.935	Rotnei Clarke (43-46), 2009
4.	.933	Tommy Boyer (125-134), 1962
5.	.916	Rickey Medlock (87-95), 1974
6.	.915	Robert Birden (65-71), 1975

Career (Minimum 150 Attempts)				
1.	.904	Rickey Medlock (178-197), 1973-75		
2.	.892	Tommy Boyer (315-353), 1961-63		
3.	.863	Rotnei Clarke (202-234), 2009-11		
4.	.858	Pat Bradley (247-288), 1996-99		
5.	.843	Jerry Carlton (300-356), 1960-62		
6.	.823	Darrell Hawkins (219-266), 1988-93		

υ.	.623	Dallell Hawkills (219-200), 1900-9
SEC	C Game	e (Minimum 8 Attempts)
1.		Julysses Nobles (10-10)
		vs. Auburn (1/25/11)
	1.000	Kendrick Davis (9-9)
		vs. Ole Miss (1/17/04)
	1.000	Charles Thomas (8-8)
		vs. Mississippi St. (3/1/06)
	1.000	Eric Ferguson (8-8)
		vs. Ole Miss (1/17/04)
	1.000	Jannero Pargo (8-8)
		at Alabama (1/30/02)
	1.000	Jannero Pargo (8-8)
		vs. Florida (1/26/02)
	1.000	Kareem Reid (8-8)
		vs. South Carolina, 1998
	1.000	Ali Thompson (9-9)
		vs. Mississippi St., 1997
	1.000	Pat Bradley (8-8)
		vs. Kentucky, 1996
	1.000	Scotty Thurman (8-8)
		vs. Kentucky, 1995
	1.000	Robert Shepherd (10-10)
		vs Kentucky 1993

1.000	Scotty Thurman (8-8)
	vs. Kentucky, 1995
1.000	Robert Shepherd (10-10)
	vs. Kentucky, 1993
1.000	Scotty Thurman (8-8)
	vs. Álabama, 1993
1.000	Isaiah Morris (8-8)
	vs. Mississippi St., 1992
C Seasor	Minimum 30 Attemn

1.	.941	Pat Bradley (32-34), 1997
	.941	Darrell Hawkins (32-34), 1992
3.	.881	Jannero Pargo (37-42), 2002
4.	.868	Rotnei Clarke (59-68), 2011
_		

		.7 1 1	Dallell Hawkills (32-34), 1992
3	3.	.881	Jannero Pargo (37-42), 2002
4	1 .	.868	Rotnei Clarke (59-68), 2011
4	5.	.867	Pat Bradley (39-45), 1998
			* * * * * * * * * * * * * * * * * * * *


SEC Career (Minimum 60 Attempts)		
1.	.885	Darrell Hawkins (77-87), 1992-93
2.	.863	Jannero Pargo (63-73), 2001-02
3.	.861	Rotnei Clarke (93-108), 2009-11
4.	.840	Pat Bradley (137-163), 1996-99
5.	.797	Robert Shepherd (51-64), 1992-93

Season Free - Throw Percentage Leaders

(Minimum 45		ETT) (EE	ъ.
Season	Player	FTM	FTA 17	Pct.
2010-11	Mardracus Wade	41 67	47	.872 .827
2009-10	Rotnei Clarke	43	81 46	.935
2008-09	Rotnei Clarke		46 76	.803
2007-08	Sonny Weems	61		
2006-07	Patrick Beverley	112	138	.812
2005-06	Ronnie Brewer	144	192	.750
2004-05	Charles Thomas	53	69	.768
2003-04	Eric Ferguson	48	56	.857
2002-03	Kendrick Davis	53	67	.791
2001-02	Jannero Pargo	57	73	.781
2000-01	Jannero Pargo	43	49	.878
1999-00	Joe Johnson	60	79	.759
1998-99	Pat Bradley	71	86	.826
1997-98	Pat Bradley	74	82	.902
1996-97	Pat Bradley	63	69	.913
1995-96	Pat Bradley	39	51	.765
1994-95	Scotty Thurman	57	73	.781
1993-94	Clint McDaniel	52	69	.754
1992-93	Darrell Hawkins	96	116	.828
1991-92	Darrell Hawkins	74	81	.914
1990-91	Ron Huery	126	150	.840
1989-90	Arlyn Bowers	54	68	.794
1988-89	Lenzie Howell	134	176	.761
1987-88	Allie Freeman	47	55	.855
1986-87	Philip McKellar	51	59	.864
1985-86	Mike Ratliff	94	126	.746
1984-85	William Mills	43	59	.729
1983-84	Joe Kleine	163	211	.773
1982-83	Ricky Norton	36	46	.783
1981-82	Tony Brown	52	68	.765
1980-81	U.S. Reed	106	140	.757
1979-80	U.S. Reed	74	93	.796
1978-79	Sidney Moncrief	212	248	.855
1977-78	Marvin Delph	82	94	.872
1976-77	Jim Counce	35	45	.778
1975-76	Marvin Delph	48	58	.828
1974-75	Rickey Medlock	62	66	.939
1973-74	Rickey Medlock	87	95	*.916
1972-73	Martin Terry	207	242	.855
1971-72	Vernon Murphy	98	119	.824
1970-71	Donnie Watts	62	76	.816
1969-70	James Eldridge	58	81	.716
1968-69	Robert McKenzie	68	84	.810
1967-68	Robert McKenzie	109	132	.826
1966-67	David Self	40	51	.784
1965-66	J.D. McConnell	37	46	.804
1964-65	Steve Rousseau	88	12	.786
1963-64	Ricky Sugg	39	47	.830
1962-63	Tommy Boyer	147	161	*.913
1961-62	Tommy Boyer	125	134	*.933
1960-61	Jerry Ćarltón	101	117	.863
1959-60	Ronnie Garner	89	112	.794
1958-59	Jay Carpenter	70	96	.729
1957-58	Fred Grim	86	102	.843
1956-57	Larry Grisham	89	113	.788
1955-56	Jerald Barnett	69	93	.742
1954-55	Jerald Barnett	71	95	.747
1953-54	Raymond Shaw	49	69	.710
1952-53	Walter Kearns	46	54	.852
1951-52	Eugene Lambert Jr.	57	86	.663
1950-51	D.L. Miller	57	76	.750
1949-50	Jim Cathcart	63	108	.583
	*			



Jerry Carlton (left) and Tommy Boyer (right) led the Razorbacks in free throw shooting between 1961-63. The duo also ranked No. 1 and No. 2 in the nation in free throw shooting during the 1962 season, marking the only time in NCAA history that teammates led the nation in the category.



Pat Bradley led the team in free throw shooting all four years from 1996-99 and ranks third on the career list with a percentage of .858.

Career Free Throws Leaders



* Led the NCAA

Sidney Moncrief 588, 1976-79



Todd Day 499, 1989-92



Scott Hastings 449, 1979-82

REBOUNDING RECORDS

REBOUNDING

Ga	me	
1.	23	Nick Davis vs. Jackson State, 1997
2.	22	Dean Tolson vs. Texas, 1973
	22	Dean Tolson vs. Rice, 1973
	22	Dean Tolson vs. TCU, 1972
5.	21	Three times, last by Tolson vs. Rice, 1973

vs. Rice, 19/3			
Sea	son		
1.	349	Derek Hood, 1999	
2.	322	Nick Davis, 1998	
3.	310	Dean Tolson, 1973	
4.	294	Michael Washington, 2009	
	294	Oliver Miller, 1991	
	294	Joe Kleine, 1985	
7.	293	Corliss Williamson, 1995	
	293	Joe Kleine, 1984	
9.	289	Sidney Moncrief, 1979	
10.	278	Sidney Moncrief, 1978	
	278	Dean Tolson, 1974	
12.	262	Corliss Williamson, 1994	
13.	261	Oliver Miller, 1992	
14.	257	Derek Hood, 1997	
	257	Dean Tolson, 1972	
16.	240	Andrew Lang, 1987	

<u>Car</u>	eer	
1.	1,015	Sidney Moncrief, 1976-79
2.	1,002	Derek Hood, 1996-99
3.	886	Oliver Miller, 1989-92
4.	845	Dean Tolson, 1972-74
5.	806	Joe Kleine, 1983-85
6.	690	Andrew Lang, 1985-88
7.	680	Scott Hastings, 1979-82
8.	673	Todd Day, 1989-92
9.	651	Mike Washinton, 2007-2010
10.	647	Corliss Williamson, 1993-95
11.	644	Darian Townes, 2005-08
12.	609	Marvin Delph, 1975-78
13.	585	Charles Thomas, 2005-08
14.	523	Nick Davis, 1996-98
15.	516	James Eldridge, 1968-70

SEC	C Gar	ne
1.	17	Dionisio Gomez vs. Georgia, 1/18/03
	17	Derek Hood vs. Mississippi St., 1999
	17	Nick Davis vs. Alabama, 1998
	17	Nick Davis vs. Auburn, 1998
5.	16	Steven Hill vs. Alabama (1/27/07)
	16	Nick Davis vs. Georgia, 1996
	16	Corliss Williamson vs. Kentucky
		1994
	16	Todd Day vs. Tennessee, 1992
		•

SEC	C Seaso	on
1.	152	Derek Hood, 1999
2.	148	Nick Davis, 1998
3.	142	Michael Washington, 2009
4.	133	Patrick Beverley, 2008
5.	125	Corliss Williamson, 1994
6.	111	Marshawn Powell, 2010
7.	110	Todd Day, 1992
8.	109	Corliss Williamson, 1995

SEC	C Care	er
1.	468	Derek Hood, 1996-99
2.	315	Mike Washington, 2007-2010
3.	303	Darian Townes, 2005-08
4.	297	Corliss Williamson, 1993-95
5.	262	Charles Thomas, 2005-08
6.	261	Ronnie Brewer, 2004-06
7.	258	Jonathon Modica, 2003-06
8.	247	Nick Davis, 1996-98
9.	227	Scotty Thurman, 1993-95
10.	225	Dionisio Gomez, 2000-03

REBOUNDING AVERAGE

Sea	son	
1.	13.2	Dean Tolson, 1974
		(278 in 21 games)
2.	12.4	Dean Tolson, 1973
		(310 in 25 games)
3.	#10.3	Derek Hood, 1999
		(349 in 34 games)
4.	9.9	Dean Tolson, 1972
		(257 in 26 games)
5.	#9.8	Mike Washington, 2009
		(294 in 30 games)
	#9.8	Nick Davis, 1998
		(322 in 33 games)
# Le	ed the SE	C



Nick Davis, who led the SEC in rebounding in 1998, holds the school record for rebounds in a game with 23.

Career			
1.	11.7	Dean Tolson, 1972-74	
		(845 in 72 games)	
2.	8.3	Joe Kleine, 1982-85	
		(806 in 97 games)	
	8.3	Sidney Moncrief, 1976-79	
		(1,015 in 122 games)	
	8.3	Vernon Murphy, 1971-72	
		(282 in 34 games)	
5.	8.2	Kent Allison, 1975	
		(213 in 26 games)	

SEC Season			
1.	9.5	Derek Hood, 1999	
		(152 in 16 games)	
2.	9.3	Nick Davis, 1998	
		(148 in 16 games)	
3.	8.9	Michael Washington, 2009	
		(142 in 16 games)	
4.	8.3	Patrick Beverley, 2009	
		(133 in 16 games)	
5.	7.8	Corliss Williamson, 1994	
		(125 in 16 games)	
6.	7.0	Mike Washington, 2010	
		(105 in 15 games)	
7.	6.9	Marshawn Powell, 2010	
		(111 in 16 games)	
	6.9	Todd Day, 1992	
		(110 in 16 games)	

SEC	C Car	eer
1.	7.3	Derek Hood
		(468 in 64 games), 1996-99
2.	6.9	Todd Day
		(110 in 16 games), 1992
3.	6.6	Corliss Williamson
		(297 in 44 games), 1993-95
4.	6.5	Oliver Miller
		(104 in 16 games), 1992
5.	6.3	Patrick Beverley
		(202 in 32 games), 2007-08
6.	6.1	Marshawn Powell
		(195 in 32 games), 2010-pres.
7.	6.0	Joe Johnson
		(181 in 30 games), 2000-01

ARKANSAS' 18-REBOUND EFFORTS

<u>Player</u>	Reb.	Opponent Year
Nick Davis	23	Jackson St. 1997
Dean Tolson	22	Texas 1973
Dean Tolson	22	Rice 1973
Dean Tolson	22	TCU 1972
Dean Tolson	21	S. Illinois 1973
Dean Tolson	21	Rice 1973
Doug Campbell	21	Rockhurst 1972
Dean Tolson	20	Rice 1974
John Talkington	20	Texas 1966
Dean Tolson	19	Baylor 1974
Dean Tolson	19	Texas 1974
Dean Tolson	19	TCU 1974
Dean Tolson	19	Rice 1972
Mike Washington	18	Florida 3/12/09
Charles Thomas	18	Miss. St. 3/10/07
Sidney Moncrief	18	Oklahoma 1979
Dean Tolson	18	TCU 1974
Jay Carpenter	18	Wichita St. 1957


ZORBACKS

<u>Season</u>	Player	Games	Reb.	Avg.
2010-11	Delvon Johnson	31	223	7.2
2009-10	Marshawn Powell	32	215	6.7
2008-09	Michael Washington	30	294	#9.8
2007-08	Patrick Beverley	35	231	6.6
2006-07	Charles Thomas	35	195	5.7
2005-06	Darian Townes	32	164	5.1
2004-05	Ronnie Brewer	30	145	4.8
2003-04	Ronnie Brewer	28	153	5.5
2002-03	Dionisio Gomez	28	186	6.6
2001-02	Dionisio Gomez	28	139	5.0
2000-01	Joe Johnson	30	193	6.4
1999-00	Joe Johnson	23	132	5.7
1998-99	Derek Hood	34	349	#10.3
1997-98	Nick Davis	33	322	#9.8
1996-97	Derek Hood	32	257	#8.0
1995-96	Derek Hood	33	200	6.1
1994-95	Corliss Williamson	39	293	7.5
1993-94	Corliss Williamson	34	262	7.7
1992-93	Darrell Hawkins	31	140	4.5
1991-92	Oliver Miller	34	261	7.7
1990-91	Oliver Miller	38	294	7.7
1989-90	Oliver Miller	35	219	6.3
1988-89	Lenzie Howell	32	224	7.0
1987-88	Andrew Lang	30	218	7.3
1986-87	Andrew Lang	32	240	7.5
1985-86	Andrew Lang	26	168	6.5
1984-85	Joe Kleine	35	294	8.4
1983-84	Joe Kleine	32	293	9.2
1982-83	Joe Kleine	30	219	7.3
1981-82	Scott Hastings	29	175	6.0
1980-81	Scott Hastings	32	173	5.4
1979-80	Scott Hastings	29	194	6.7
1978-79	Sidney Moncrief	30	289	9.6
1977-78	Sidney Moncrief	36	278	7.7
1976-77	Sidney Moncrief	28	235	8.4
1975-76	Sidney Moncrief	28	213	7.6
1974-75	Kent Allison	26	213	8.2
1973-74	Dean Tolson	21	278	13.2
1972-73	Dean Tolson	25	310	12.4
1971-72	Dean Tolson	26	257	9.9
1970-71	Vernon Murphy	26	230	8.8
1969-70	Robert McKenzie	24	181	7.5
1968-69	James Eldridge	24	169	7.0
1967-68	Gary Stephens	24	182	7.6
1966-67	Tommy Rowland	23	206	9.0
1965-66	John Talkington	23	196	8.5
1064.65	J. D. McConnell	23	196	8.5
1964-65	J. D. McConnell	22	153	7.0
1963-64	Jim Magness	23	129	5.6
1962-63	Jim Wilson	24	181	7.5
1961-62	Jim Wilson	24	158	6.6
1960-61	Ronnie Garner	23	180	7.8
1959-60	Ronnie Garner	24	230	9.6
1958-59	Jay Carpenter	24	211	8.8
1957-58	Harry Thompson	24	204	8.5
1956-57	Terry Day	24	216	9.0
1955-56	Manuel Whitley	24	233	9.7
1954-55	Pete Butler	24	173	7.2
1953-54	Raymond Shaw	23	138	6.0
1952-53 # Lad the SEC	Walter Kearns	21	143	6.8
u Loa Tho NH				

Season Rebounding Leaders



Michael Washington became Arkansas' first conference rebounding champion since 1999 when he led the SEC with 9.8 per game in 2009.



Harry Thompson led the 1958 Southwest Conference champion Razorbacks with 8.5 boards per game.

Career Rebounding Leaders



Led the SEC

Sidney Moncrief 1,015, 1976-79



Derek Hood 1,002, 1996-99



Oliver Miller 886, 1989-92

HREE - POINT SHOOTING RECORDS

THREE-POINT FIELD GOALS MADE

<u>Gar</u>	ne	
1.	#13	Rotnei Clarke vs. Alcorn St.
		(11/13/09)
2.	12	Al Dillard vs. Delaware St., 1994
3.	10	Rotnei Clarke vs. East Tenn. St.
		(11/27/09)
	10	Pat Bradley vs. North Texas, 1999
5.	9	Lee Mayberry vs. LSU, 1992
# SE	C Record	1

Sea	son	
1.	102	Scotty Thurman, 1995
2.	100	Rotnei Clarke, 2010
3.	98	Pat Bradley, 1997
4.	95	Jannero Pargo, 2002
5.	93	Pat Bradley, 1998
	93	Pat Bradley, 1999

	93	rat bladley, 1999
Car	reer	
		D . D 11 400 C 00
1.	366	Pat Bradley, 1996-99
2.	274	Rotnei Clarke, 2009-11
3.	267	Scotty Thurman, 1993-95
4.	226	Todd Day, 1989-92
5.	218	Lee Mayberry, 1989-92
6.	168	Jannero Pargo, 2001-02
7.	160	Eric Ferguson, 2003-06
8.	153	Jonathon Modica, 2003-06
9.	149	Brandon Dean, 1999-02
10.	140	Stef Welsh, 2007-10

SEC Game

	7	Pat Bradley vs. S. Carolina, 1998	SEC	C Care	er
	7	Scotty Thurman vs. Auburn, 1995			
	7	Todd Day vs. Auburn, 1992	9.	101	Sc
	7	Jannero Pargo at Alabama (1/30/02)	8.	102	Ja
3.	7	Jannero Pargo at Miss. St. (2/27/02)	7.	106	Pa
2.	8	Tarik Wallace vs. Auburn, 1998	6.	107	Sc

Lee Mayberry vs. LSU, 1992

SEC	SEC Season		
1.	52	Jannero Pargo, 2002	
2.	47	Scotty Thurman, 1995	
	47	Pat Bradley, 1998	
4.	46	Rotnei Clarke, 2009	
5.	45	Rotnei Clarke, 2011	
	45	Rotnei Clarke, 2010	

SEC	C Care	er
1.	159	Pat Bradley, 1996-99
2.	136	Rotnei Clarke, 2009-11
3.	130	Scotty Thurman, 1993-95
4.	94	Jonathon Modica, 2003-06
5.	93	Jannero Pargo, 2001-02
6.	84	Eric Ferguson, 2003-06
7.	77	Patrick Beverley, 2007-08
8.	76	Brandon Dean, 1999-02
9.	66	Tarik Wallace, 1997-98

THREE-POINT FIELD GOALS ATTEMPTED

Ga	me	
1.	#24	Pat Bradley vs. North Texas, 1998
2.	22	Al Dillard vs. Delaware St., 1993
3.	17	Rotnei Clarke vs. Alcorn St. (11/13/09)
	17	Rotnei Clarke vs. East Tenn. St. (11/27/09)
5.	14	Stefan Welsh vs. Ole Miss (3/4/09)
6.	14	Jannero Pargo at Alabama (1/30/02)
7.	14	Pat Bradley vs. Miss. St., 1999
8.	13	Five times
		(last: Jason Gilbert vs. Santa Clara, 1999)
	_	

1.	245	Pat Bradley, 1999
2.	242	Pat Bradley, 1998
3.	239	Scotty Thurman, 1995
4.	234	Rotnei Clarke, 2010
5.	230	Pat Bradley, 1997
		•

<u>Ca</u> :	reer	
1.	#915	Pat Bradley, 1996-99
2.	653	Rotnei Clarke, 2009-11
3.	618	Scotty Thurman, 1993-95
4.	588	Todd Day, 1989-92
5.	514	Lee Mayberry, 1989-92
6.	480	Eric Ferguson, 2003-06
7.	452	Stef Welsh, 2007-10
8.	431	Brandon Dean, 1999-02
9.	427	Jonathon Modica, 2003-06
10.	406	Kareem Reid, 1996-99
# SI	EC Recor	d

SEC Game

1.	14	Stef Welsh vs. Ole Miss (3/4/09)
	14	Jannero Pargo at Alabama (1/30/02)
	14	Pat Bradley vs. Miss. St., 1999
4.	13	Tarik Wallace vs. Kentucky, 1998
	13	Scotty Thurman vs. Auburn, 1995
	13	Scotty Thurman vs. LSU, 1994
	13	Scotty Thurman vs. Ole Miss, 1993

1.	121	Rottiei Ciarke, 2009
2.	120	Rotnei Clarke, 2010
3.	119	Jannero Pargo, 2002
	119	Pat Bradley, 1998
5.	117	Pat Bradley, 1997
6.	107	Scotty Thurman, 1995
7.	106	Pat Bradley, 1996
8.	102	Jannero Pargo, 2001
9.	101	Scotty Thurman, 1993

1.	429	Pat Bradley, 1996-99
2.	336	Rotnei Clarke, 2009-11
3.	303	Scotty Thurman, 1993-95
4.	266	Eric Ferguson, 2003-06
5.	263	Jonathon Modica, 2003-06

SEASON THREE-POINT FIELD GOAL PERCENTAGE LEADERS

(Minimum 50 Attempts)

Season	Player	3PTM	3PTA	Pct.
2010-11	Rotnei Clarke	91	208	.438
2009-10	Rotnei Clarke	100	234	#.427
2008-09	Rotnei Clarke	83	211	.393
2007-08	Patrick Beverley	65	172	.378
2006-07	Patrick Beverley	73	189	.386
2005-06	Jonathon Modica	ı 55	157	.350
2004-05	Jonathon Modica	ı 30	70	.429
2003-04	Billy Pharis	25	66	.379
2002-03	Jonathon Modica	ı 31	86	.360
2001-02	Jannero Pargo	95	220	.432
2000-01	Joe Johnson	35	79	.443
1999-00	T. J. Cleveland	49	118	.415
1998-99	Chris Walker	33	72	.458
1997-98	Pat Bradley	93	242	.384
1996-97	Pat Bradley	98	230	.426
1995-96	Pat Bradley	82	198	.414
1994-95	Scotty Thurman	102	239	#.427
1993-94	Scotty Thurman	85	198	.429
1992-93	Scotty Thurman	80	181	.442
1991-92	Todd Day	57	133	.428
1990-91	Arlyn Bowers	41	86	.477
1989-90	Lee Mayberry	65	129	.504
1988-89	Lee Mayberry	33	74	.446
1987-88	Ron Huery	27	69	.391
1986-87	Philip McKellar	31	72	.431
# Led the	SEC			

THREE-POINT FIELD GOAL PERCENTAGE

Game (Minimum 4 Attempts)				
1. 1.00	O Courtney Fortson at S. Alabama (4-4), 11/26/08			
1.00	O Patrick Beverley vs. Auburn (6-6), 3/8/08			
1.00	O Sonny Weems vs. LSU (5-5), 1/26/08			
1.00	O Brandon Dean vs. Northwestern (La.) St.			
	(4-4), 12/20/00			
1.00	O Chris Walker vs. Mississippi St. (4-4), 2000			
1.00	O. Chris Walker vs. Texas-Arlington (4-4), 2000.			

1.000	Chris walker vs. lexas-Arnington (4-4), 200
1.000	Jason Gilbert vs. Providence (4-4), 1999
1.000	Dwight Stewart vs. Georgetown (4-4), 199-
1.000	Arlyn Bowers vs. SMU (4-4), 1989

1.000 Lee Mayberry vs. Rice (4-4), 1989

Season (Minimum 33 Attempts)				
1.	.504	Lee Mayberry (65-129), 1990		
2.	.490	Corey Beck (24-49), 1995		
3.	.489	Arlyn Bowers (23-47), 1989		
4.	.485	Mike Ratliff (16-33), 1987		
5.	.477	Arlyn Bowers (41-86), 1991		
5.	.4//	Ariyn Bowers (41-86), 1991		

Career	(Minimum	300	Attempts)	
	(-

1.	.432	Scotty Thurman (267-618), 1993-95
2.	.425	Jannero Pargo (168-395), 2001-02
3.	.424	Lee Mayberry (218-514), 1989-92
4.	.420	Rotnei Clarke (274-653), 2009-11
5.	.401	Al Dillard (138-344), 1994-95
6.	.400	Pat Bradley (366-915), 1996-99

SEC Game (Minimum 5 Attempts)

1.	1.000	Patrick Beverley (6-6) vs. Auburn (3/8/08)
	1.000	Sonny Weems (5-5) vs. LSU (1/26/08)
3.	.875	Jannero Pargo (7-8) vs. Florida (1/26/02)
4.	.833	Rotnei Clarke (5-6) vs. LSU (2/12/11)
	.833	Michael Jones $(5-6)$ vs. Auburn $(2/4/04)$

SEC Season (Minimum 50 Attempts)

1.	.4/4	Rotnei Clarke (45-95), 2011
2.	.465	Al Dillard (33-71), 1995
3.	.451	Teddy Gipson (23-51), 2000
4.	.447	Patrick Beverley (38-85), 2008
5.	.440	Joe Johnson (22-50), 2000
6.	.439	Scotty Thurman (47-107), 1995

SEC Career (Minimum 75 Attempts)

1.	.436	Lee Mayberry (34-78), 1992
2.	.433	Joe Johnson (39-90), 2000-01
3.	.429	Scotty Thurman (130-303), 1993-95
4.	.425	Patrick Beverley (77-181), 2007-08
5.	.421	Jannero Pargo (93-221), 2001-02
6.	.408	Todd Day (40-98), 1992

Career Three-Point Field Goals Leaders



Pat Bradley 366, 1996-99



Rotnei Clarke 274, 2009-11

STEAL RECORDS

<u>Ga</u>	me	
1.	9	Robert Shepherd vs. Arizona, 1994
2.	8	Clint McDaniel vs. Florida A&M, 1995
	8	Darrell Hawkins vs. Holy Cross, 1993
	8	Keith Wilson vs. Rice, 1989
	8	Alvin Robertson vs. Virginia, 1984
	8	Alvin Robertson vs. Purdue, 1983
	8	Todd Day vs. Texas A&M, 1991
		•

Season			
1.	#102	Clint McDaniel, 1995	
2.	100	Lee Mayberry, 1991	
3.	97	Keith Wilson, 1989	
4.	92	Alvin Robertson, 1984	
5.	88	Alvin Robertson, 1983	
6.	87	Robert Shepherd, 1993	
7.	85	Todd Day, 1991	
8.	83	Ronnie Brewer, 2006	
	83	Arlyn Bowers, 1990	
10.	82	Todd Day, 1990	
	82	Ron Huery, 1990	
# SEC Record			

Career			
1.	291	Lee Mayberry, 1989-92	
2.	271	Todd Day, 1989-92	
3.	251	Kareem Reid, 1996-99	
4.	230	Darrell Walker, 1981-83	
5.	226	T.J. Cleveland, 1999-02	
	226	Clint McDaniel, 1992-95	
7.	217	Alvin Robertson, 1982-84	
8.	215	Ronnie Brewer, 2004-06	
9.	207	Ron Huery, 1987-88, 90-91	
10.	188	Keith Wilson, 1987-89	

SEC Game				
1.	7	Todd Day vs. Vanderbilt, 1992		
2.	6	Ronnie Brewer vs. Florida, 3/10/06		
	6	Ronnie Brewer vs. Florida, 2/28/04		
	6	Clint McDaniel vs. Ole Miss, 1995		
	6	Clint McDaniel vs. Ole Miss, 1994		

6 Todd Day vs. LSU, 1992 6 Lee Mayberry vs. Vanderbilt, 1992

SEC	SEC Season				
1.	45	Robert Shepherd, 1993			
2.	43	Todd Day, 1992			
3.	38	Ronnie Brewer, 2004			
4.	36	Ronnie Brewer, 2005			
	36	Lee Mayberry, 1992			
	36	Clint McDaniel, 1995			

SEC Career				
1.	121	Kareem Reid, 1996-99		
2.	103	Ronnie Brewer, 2004-06		
3.	91	T.J. Cleveland, 1999-02		
4.	87	Eric Ferguson, 2003-06		
	87	Clint McDaniel, 1992-95		

SEASON STEALS LEADERS

<u>Season</u>		Games	Steals	
2010-11	Julysses Nobles	31	35	1.13
2009-10	Rotnei Clarke	32	36	1.13
2008-09	Courtney Fortson	n 29	33	1.14
2007-08	Sonny Weems	34	45	1.32
2006-07	Patrick Beverley	35	61	1.74
2005-06	Ronnie Brewer	32	83	#2.59
2004-05	Ronnie Brewer	30	76	2.53
2003-04	Ronnie Brewer	28	57	2.04
2002-03	Eric Ferguson	28	52	1.86
2001-02	T. J. Cleveland	29	56	1.93
2000-01	T. J. Cleveland	31	61	1.97
1999-00	T. J. Cleveland	26	70	2.70
1998-99	Kareem Reid	34	57	1.68
1997-98	Kareem Reid	32	61	1.91
1996-97	Kareem Reid	32	68	2.13
1995-96	Kareem Reid	33	65	1.97
1994-95	Clint McDaniel	37	102	2.76
1993-94	Corey Beck	34	68	2.00
1992-93	Robert Shepherd	31	87	#2.81
1991-92	Lee Mayberry	34	75	2.21
1990-91	Lee Mayberry	38	100	2.63
1989-90	Todd Day	35	82	2.34
1988-89	Keith Wilson	32	97	3.03
1987-88	Tim Scott	30	52	1.73
1986-87	Ron Huery	33	59	1.79
1985-86	Byron Irvin	28	31	1.11
1984-85	Charles Balentin	e 35	45	1.29
1983-84	Alvin Robertson	32	92	2.88
1982-83	Alvin Robertson	28	88	3.14
1981-82	Darrell Walker	29	67	2.31
1980-81	Darrell Walker	31	79	2.55
1979-80	U.S. Reed	29	36	1.24
1978-79	Sidney Moncrief	30	44	1.47
1977-78	Ron Brewer	36	77	2.14
# Led the	SEC			



Corey Beck led the 1994 national championship team with 2.0 steals per game.



Ron Brewer led the Hogs in steals in 1978.



Twenty-six years after his father led Arkansas in steals, Ronnie Brewer led the team in steals for the first of three straight seasons in 2004.

Career Steals Leaders



Lee Mayberry 291, 1989-92



Todd Day 271, 1989-92



Kareem Reid 251, 1996-99

Assist Records

	TIONINI IIIICOMDO				
Ga	me				
1.	15	Dontell Jefferson vs. Portland St., 11/18/05			
	15				
3.		Kareem Reid vs Jackson St., 1996			
э.	14	Kareem Reid vs. Troy St., 1996			
_	14	Kareem Reid vs. LSU, 1996			
5.	13	Lee Mayberry vs Texas A&M, 1991			
Sea	son				
1.	219	Kareem Reid, 1996			
2.	209	Lee Mayberry, 1991			
3.	207	Corey Beck, 1995			
4.	202	Lee Mayberry, 1992			
5.	191	Alvin Robertson, 1984			
6.	183	Lee Mayberry, 1990			
7.	182	Kareem Reid, 1997			
8.	181	Kareem Reid, 1999			
9.	172	Courtney Fortson, 2009			
10.	169	Gary Ervin, 2007			
	169	Corey Beck, 1994			
Car	reer				
1.	749	Kareem Reid, 1996-99			
2.	729	Lee Mayberry, 1989-92			
	483	Corey Beck, 1993-95			
	379	Eric Ferguson, 2003-06			
	351	Ron Huery, 1987-88, 90-91			
6.	341	Alvin Robertson, 1982-84			
7.	210	To 14 Dec. 1000 02			

SEC Game

10. 302

11. 299

319 303

303

7.

1.	14	Kareem Reid vs. LSU, 1996
2.	12	Kareem Reid vs. Florida, 1995
	12	Oliver Miller vs. LSU, 1992
4.	11	Courtney Fortson vs. Florida (1/21/10)

Todd Day, 1989-92

Gary Ervin, 2007-08

Keith Wilson, 1987-89

Darrell Walker, 1981-83 Ronnie Brewer, 2004-06

5. 10 Six times (last by Courtney Fortson vs. Alabama, 1/16/10)

SEC Season

1.	107	Kareem Reid, 1996
2.	95	Courtney Fortson, 2010
3.	93	Lee Mayberry, 1992
4.	88	Gary Ervin, 2007
5.	87	Corey Beck, 1994
6.	84	Clint McDaniel, 1995
7.	77	Courtney Fortson, 2009
8.	75	Kareem Reid, 1997
	75	Kareem Reid 1998

SEC Career

OL.	SEC Career				
1.	326	Kareem Reid, 1996-99			
2.	231	Corey Beck, 1993-95			
3.	207	Eric Ferguson, 2003-06			
4.	172	Courtney Fortson, 2009-10			
5.	154	Ronnie Brewer, 2004-06			
6.	150	Gary Ervin, 2007-08			
7.	112	T.J. Cleveland, 1999-02			

SEASON ASSISTS LEADERS

Season	Player	Games	Acciete	Ανα
2010-11	Julysses Nobles	31	92	2.97
2009-10	Courtney Fortson		103	5.72
2008-09	Courtney Fortson		172	5.93
2007-08	Gary Ervin	35	134	3.83
2006-07	Gary Ervin	35	169	4.83
2005-06	Dontell Jefferson		142	4.44
2004-05	Eric Ferguson	30	128	4.27
2003-04	Ronnie Brewer	28	94	3.36
2002-03	Eric Ferguson	28	91	3.25
2001-02	Jannero Pargo	29	96	3.31
2000-01	T. J. Cleveland	31	83	2.68
1999-00	T. J. Cleveland	26	76	2.92
1998-99	Kareem Reid	34	181	5.32
1997-98	Kareem Reid	32	166	5.18
1996-97	Kareem Reid	32	183	#5.72
1995-96	Kareem Reid	33	219	6.64
1994-95	Corey Beck	39	207	5.31
1993-94	Corey Beck	34	169	4.97
1992-93	Corey Beck	30	107	3.57
1991-92	Lee Mayberry	34	202	5.94
1990-91	Lee Mayberry	38	209	5.50
1989-90	Lee Mayberry	35	183	5.23
1988-89	Keith Wilson	32	138	4.31
1987-88	Keith Wilson	28	80	2.86
1986-87	Ron Huery	33	89	2.70
1985-86	Scott Rose	24	60	2.50
1984-85	William Mills	32	143	4.47
1983-84	Alvin Robertson	32	191	5.97
1982-83	Alvin Robertson	28	101	3.61
1981-82	Darrell Walker	29	101	3.48
1980-81	Darrell Walker	31	103	3.32
1979-80	Alan Zahn	29	74	2.55
1978-79	Sidney Moncrief	30	80	2.67
1977-78	Jim Counce	36	119	3.31
# Led the	SEC			



As a freshman in 2009, Courtney Fortson was second in the SEC and No. 18 in the nation with 5.9 assists per game.



Kareem Reid led the SEC in assists in 1997, and holds school records for season and career totals.



Julysses Nobles ranked No. 12 in the SEC in assists as a sophomore in 2010-11.


Career Assists Leaders



Kareem Reid 748, 1996-99



Lee Mayberry 729, 1989-92



Corey Beck 483, 1993-95

BLOCKED SHOT RECORDS

<u>Ga</u>	Game				
1.	10	Steven Hill vs. Texas St., 12/6/05			
	10	Oliver Miller vs. Texas, 1990			
3.	9	Oliver Miller vs. Louisiana Tech, 1991			
	9	Oliver Miller vs. S. Alabama, 1991			
5.	8	Delvon Johnson vs. Seton Hall, 12/8/10			
	8	Steven Hill vs. UTPA, 12/30/05			
	8	Andrew Lang vs. Texas Tech, 1987			
	8	Andrew Lang vs. Rice, 1987			
9.	7	Delvon Johnson vs. Georgia, 2/2/11			
	7	Delvon Johnson vs. N.C. A&T, 12/29/10			
	7	Delvon Johnson vs. Texas A&M, 12/18/10			
	7	Steven Hill vs. Stephen F. Austin St., 11/18/06			
	7	Steven Hill vs. SE Mo. St., 11/10/06			
	7	Darian Townes vs. Portland St., 11/18/05			
	7	Nick Davis vs. Alabama St., 1998			
	7	Nick Davis vs. Mississippi St., 1998			
	7	Oliver Miller vs. Rice, 1990			
Season					
1.	112	Oliver Miller, 1991			
2.	99	Steven Hill, 2007			
_	~ -	T 1 T 1 T 1 T 1 T 1 T 1 T 1 T 1 T 1 T 1			

5.	88	Oliver Miller, 1992
Ca	reer	
1.	345	Oliver Miller, 1989-92
2.	318	Steven Hill, 2005-08
3.	252	Andrew Lang, 1985-88
4.	194	Darian Townes, 2005-08
5.	130	Nick Davis, 1996-98
6.	111	Larry Satchell, 2000-03
7.	107	Delvon Johnson, 2010-11
	107	Mike Washington, 2007-2010
9.	103	Derek Hood, 1996-99
10.	102	Todd Dav. 1989-92

Delvon Johnson, 2011 Steven Hill, 2006

CEC	Cama
SEC	Game

24 24

91

91

1.	7	Delvon Johnson vs. Georgia, 2/2/11
	7	Steven Hill vs. Alabama, 1/18/06
	7	Nick Davis vs. Miss. St., 1998
4.	6	Nick Davis vs. Tennessee, 1998
	6	Nick Davis vs. Tennessee, 1998
6.	5	Steven Hill vs. Miss. St., 2/16/08
	5	Steven Hill vs. LSU, 1/26/08
	5	Steven Hill vs. Miss. St., 2/14/07
	5	Rashard Sullivan at Ole Miss, 3/6/04
	5	Larry Satchell vs. Auburn, 2001
	5	Alonzo Lane vs. Alabama, 2000
	5	Nick Davis vs. Auburn, 1997
	5	Corliss Williamson vs. LSU, 1993
	5	Oliver Miller vs. Ole Miss, 1992
	5	Oliver Miller vs. Tennessee, 1992

SEC	SEC Season					
1.	50	Steven Hill, 2007				
2.	46	Steven Hill, 2006				
3.	44	Nick Davis, 1998				
4.	41	Steven Hill, 2008				
5.	40	Oliver Miller, 1992				
6.	35	Delvon Johnson, 2011				
7.	30	Larry Satchell, 2001				
8.	28	Chris Jefferies, 1999				
9.	24	Michael Washington, 2009				

Darian Townes, 2007

Larry Satchell, 2003

SEC Career

1.	153	Steven Hill, 2005-08
2.	75	Darian Townes, 2005-08
3	74	Larry Satchell 2000-03

65 Nick Davis, 1996-98

5. 53 Mike Washington, 2007-106. 45 Corliss Williamson, 1993-95

SEASON BLOCKED SHOTS LEADERS

Season		Games	Blocks	
2010-11	Delvon Johnson	31	91	2.94
2009-10	Marshawn Powel	1 32	42	1.31
2008-09	Mike Washingtor	ı 30	39	1.30
2007-08	Steven Hill	35	74	2.11
2006-07	Steven Hill	35	99	2.83
2005-06	Steven Hill	32	91	2.84
2004-05	Steven Hill	30	54	1.80
2003-04	Rashard Sullivan	26	28	1.08
2002-03	Larry Satchell	24	29	1.21
2001-02	Larry Satchell	26	20	0.78
2000-01	Larry Satchell	31	45	1.50
1999-00	Alonzo Lane	34	34	1.00
1998-99	Chris Jefferies	34	46	1.35
1997-98	Nick Ďavis	33	80	2.42
1996-97	Nick Davis	27	31	1.15
1995-96	Lee Wilson	33	32	0.97
1994-95	Corliss Williamson	1 39	33	0.85
1993-94	Corliss Williamson	ı 34	39	1.15
1992-93	Corliss Williamson		22	1.22
1991-92	Oliver Miller	34	88	2.59
1990-91	Oliver Miller	38	112	2.95
1989-90	Oliver Miller	35	85	2.43
1988-89	Oliver Miller	30	60	2.00
1987-88	Andrew Lang	30	79	2.63
1986-87	Andrew Lang	32	85	2.66
1985-86	Andrew Lang	26	65	2.50
1984-85	Andrew Lang	33	23	0.70
1983-84	Joe Kleine	32	21	0.66
1982-83	Darrell Walker	30	11	0.37
1981-82	Scott Hastings	29	23	0.79
1980-81	Darrell Walker	$\overline{31}$	28	0.90
1979-80	Scott Hastings	29	17	0.59
1978-79	U.S. Reed	30	19	0.63
1,,,,,,	Steve Schall	30	19	0.63
1977-78	Steve Schall	36	47	1.31
1,,,,,	ote te ochun	0.0	/	1.01



Andrew Lang led the team in blocked shots all four years and is third on the career list with 252.

Career Blocked Shots Leaders



Oliver Miller 345, 1989-92



Steven Hill 318, 2005-08



Steven Hill ended his career in 2008 with 318 rejections to rank second at Arkansas and fourth in the Southeastern Conference.



Delvon Johnson blocked seven or more shots in a game four times as a senior in 2010-11. No other Razorback has as many seven-block games in a single season.



Andrew Lang 252, 1985-88

Team Records

|--|

166 vs. U.S. International, 12/9/89 Game:

*3,783, 1991 Season:

117 vs. Auburn, 1/15/94 SEC Game:

SEC Season: 1,468, 1992

Best Scoring Average

99.6, 1991 Season: SEC Season: 91.8, 1992

Most Field Goals

68 vs. U.S. International, 12/9/89 Game: Season: 1,414, 1991

SEC Game: 43 vs. Auburn, 1/15/94

529, 1992 SEC Season:

Most Field Goals Attempted

101 vs. U.S. International, 12/9/89 Game: 2,820 1991 Season: 88 vs. Mississippi St., 2/20/93 SEC Game:

SEC Season: 1,075, 1992

Best Field-Goal Percentage .794 vs. Texas Tech (27-34), 2/20/79 Game: Season: *.546, 1978 (1,060-1,943) .621 vs. Miss. St. (41-66), 2/20/93 SEC Game: .497, 1993 (521-1,049) SEC Season:

Most Three-Point Field Goals

Game: 21 vs. Troy St., 12/10/96 **361, 199⁵ Season:

17 vs. Auburn, 1/15/95; SEC Game: vs. Auburn, 2/21/98

143, 1995 SEC Season:

Most Three-Point Field Goals Attempted

54 vs. North Texas, 12/30/98 Game: Season: 917, 1995 38 vs. Ole Miss, 3/4/09 SEC Game:

SEC Season: 391, 2002

Best Three-Point Field Goal Percentage

.667 vs. LSU (Min. 8 att.) (10-15), 1/26/08; Prairie View A&M (8-12),

12/18/04; Western Carolina (14-21), 12/7/98

.395 (210-532), 1993 Season: .667 vs. LSU (10-15), 1/26/08 SEC Game: SEC Season: .400 (110-275), 1992

Most Free Throws

48 vs. Ole Miss, 1/17/04 Game: 713, 1991 Season: SEC Game: 48 vs. Ole Miss, 1/17/04

300, 1992 SEC Season:

Most Free Throws Attempted

65 vs. TCU, 3/1/55 Game: Season: 975, 1991

SEC Game: 53 vs. Ole Miss, 1/17/04

400, 1992 SEC Season:

Best Free-Throw Percentage

1.000 vs. Texas Tech (12 of 12), Game: 1/8/66; 1.000 vs. Centenary (12-12), 1/9/75; 1.000 vs. S. Carolina (1-1), 2001

.776, 1962 (502-646) Season:

SEC Game: .941 vs. LSU (16-17), 2/12/05 .750 (300 of 400), 1992 SEC Season:

Most Rebounds

77 vs. Jackson St., 11/22/02 Game: Season: 1,540, 1991

61 vs. Ole Miss, 1/18/92 SEC Game:

SEC Season: 616, 1994

Best Rebound Average

52.0, 1974 SEC Season: 38.5, 1994

Steals

26 vs. La.-Monroe, 11/25/00

Game: *467, 1991 Season:

SEC Game: 21 vs. Mississippi St., 1/15/92 SEC Season: 185, 1992

<u>Assists</u>

47 vs. U.S. International, 12/9/89 Game: Season:

32 vs. Mississippi St., 2/20/93 SEC Game: 299, 1993 SEC Season:

Blocked Shots

Game: 18 vs. Missouri, 12/5/95

229, 1991 Season:

SEC Game: 12 vs. Georgia, 2/2/11

98, 2007 SEC Season:

Personal Fouls

Game: 38 vs. Missouri, 12/3/60

789, 1995 Season:

33 vs. Ole Miss, 1/9/99 SEC Game:

SEC Season: 364, 1993

Turnovers

Game: 32 vs. Providence, 11/16/07; Grambling, 11/28/86

Season: 633, 1995

SEC Game: 28 vs. Auburn, 2/5/00

SEC Season: 258, 2003

* Led the NCAA || ** All-Time NCAA Record

GAMES

<u>Season</u>

1.	*39	1994-95 (32-7)	
2.	38	1990-91 (34-4)	
3.	35	2007-08 (23-12)	
	35	2006-07 (21-14)	
	35	1989-90 (30-5)	
	35	1984-85 (22-13)	
7	34	1003 04 (31 3)	

34 1991-92 (26-8)

1998-99 (23-11) 34 1999-2000 (19-15) 34

* Led the NCAA

SEC Season

16 20 Times

WINS

Season *34

32	1994-95 (7 loss)
32	1977-78 (4 loss)
31	1993-94 (3 loss)
30	1989-90 (5 loss)
26	1991-92 (8 loss)
26	1982-83 (4 loss)
26	1976-77 (2 loss)
25	1988-89 (7 loss)
25	1983-84 (7 loss)
	32 31 30 26 26 26 26 25

1990-91 (4 loss)

1978-79 (5 loss) 2.5 * Led the NCAA

SEC	Seas	on	
1.	14	1994 (2 loss)	
2.	13	1992 (3 loss)	
3.	12	1995 (4 loss)	
4.	11	1998 (5 loss)	
5.	10	2006 (6 loss)	
	10	2001 (6 loss)	
	10	1993 (6 loss)	
8.	9	2008 (7 loss)	
	9	1999 (7 loss)	
	9	1996 (7 loss)	

LOSSES

Sea	Season				
1.	21	1970-71 (5 wins)			
2.	19	2002-03 (9 wins)			
3.	19	1969-70 (5 wins)			
4.	18	2009-10 (14 wins)			
	18	1971-72 (8 wins)			
6.	17	1966-67 (6 wins)			
7.	16	2008-09 (14 wins)			
	16	2003-04 (12 wins)			
	16	1973-74 (10 wins)			

16 **SEC Season**

$\overline{\mathbf{v}}$	JCu3011	
1.	14	2009 (2 wins)
2.	12	2004 (4 wins)
	12	2003 (4 wins)
4.	10	2005 (6 wins)
	10	2002 (6 wins)
6.	9	2011 (7 wins)
	9	2010 (7 wins)
	9	2007 (7 wins)
	9	2000 (7 wins)
10.	8	1997 (8 wins)

1985-86 (12 wins)

WINNING PERCENTAGE

<u>Season</u>

1.	.950	1928-29 (19-1)
	.950	1927-28 (19-1)
3.	.929	1976-77 (26-2)
4.	.920	1925-26 (23-2)
5.	.912	1993-94 (31-3)
6.	.895	1990-91 (34-4)
7.	.889	1935-36 (24-3)
	.889	1977-78 (32-4)
9.	.875	1926-27 (14-2)
10.	.870	1940-41 (20-3)

CEC Concor

<u>SE</u>	C Seaso	JII
1.	.875	1994 (14-2)
2.	.813	1992 (13-3)
3.	.750	1995 (12-4)
4.	.688	1998 (11-5)
5.	.625	2006 (10-6)
	.625	2001 (10-6)
	.625	1993 (10-6)
8.	.563	2008 (9-7)
	.563	1999 (9-7)

POINTS

.563

166 vs. U.S. International (101), 12/9/89 1.

137 vs. Troy St. (70), 1997 2.

3. 131 vs. Montevallo (63), 1994 131 vs. Baylor (109), 1972

1996 (9-7)

130 vs. Alcorn St. (68), 11/13/10

6. 129 vs. Texas Southern (63), 1994 128 vs. Bethune-Cookman (46), 1992

127 vs. Jackson St. (74), 1997

126 vs. Jackson St. (66), 1991 9. 123 vs. Delaware St. (66), 1994

123 vs. Quincy College (60), 1992 123 vs. Jackson St. (76), 1992

*3,783 1990-91 (38 games)

2.	*#3,416	1994-95	(39	games)
3.	3,345	1989-90	(35	games)
4.	3,176	1993-94	(34	games)
5.	3,053	1991-92	(34	games)
6.	2,870	1988-89	(32)	games)
7.	2,716	1997-98	(33)	games)
8.	2,705	1977-78	(36	games)
9.	2,695	1992-93	(31)	games)
10.	2,675	1998-99	(34	games)

* Led the NCAA || # SEC Record

2011 - 12 Media Guide

ZORBACKS

SEC	Game	
1.	117	vs. Auburn (105), 1994
2.	115	vs. Mississippi St. (58), 1993
3.	114	vs. Ole Miss (93), 1992
4.	110	vs. Auburn (92), 1992
5.	108	vs. LSU (105), 1994
6.	107	vs. Auburn (83), 1998
7.	106	vs. LSU (92), 1992
8.	105	vs. LSU (81), 1995
	105	vs. Kentucky (88), 1992
10.	104	vs. Auburn (88), 1999
SEC	Season	
1.	1,468	1992 (16 games)
2.	1,408	1993 (16 games)

1,390 1994 (16 games) 1995 (16 games) 1998 (16 games)

1996 (16 games)

1999 (16 games)

2010 (16 games)

2006 (16 games)

10. 1,163 2001 (16 games) **SCORING AVERAGE**

1,362 1,293 1,198

1,191

1,183

1,174

Sea	son			
1.	99.6	1990-91 (3783 points - 38 games)		
2.	95.6	1989-90 (3345 points - 35 games)		
3.	#93.4	1993-94 (3176 points - 34 games)		
4.	#89.8	1991-92 (3053 points - 34 games)		
5.	89.7	1988-89 (2870 points - 32 games)		
6.	88.5	1971-72 (2301 points - 26 games)		
7.	#87.6	1994-95 (3416 points - 31 games)		
8.	86.9	1992-93 (2695 points - 31 games)		
9.	86.3	1970-71 (2245 points - 26 games)		
10.	85.1	1973-74 (2212 points - 26 games)		
# Le	# Led the SEC			

SEC	Season	
1.	91.8	1992 (1,468 points - 16 games)
2.	88.0	1993 (1,408 points - 16 games)
3.	86.9	1994 (1,390 points - 16 games)
4.	85.1	1995 (1,362 points - 16 games)
5.	80.8	1998 (1,293 points - 16 games)
6.	74.9	1996 (1,198 points - 16 games)
7.	74.4	1999 (1,191 points - 16 games)
8.	73.9	2010 (1,183 points – 16 games)
9.	73.4	2006 (1,174 points – 16 games)
10.	72.7	2001 (1,163 points - 16 games)

FIELD GOALS MADE

Gan	Game			
1.	68	vs. U.S. International, 12/9/89		
2.	57	vs. Troy St., 1999		
3.	51	vs. Baylor, 1972		
4.	50	vs. Montevallo, 1994		
	50	vs. Quincy College, 1992		
6.	48	vs. Montevallo, 1995		
	48	vs. Delaware St., 1994		
	48	vs. Bethune-Cookman, 1992		
	48	vs. TCU, 1976		
	48	vs. Jackson St., 1992		
11.	47	vs. Centenary, 1995		
	47	vs. Oklahoma, 1991		
	47	vs. Loyola-Marymount, 1989		

Seas	son	
1.	1,414	1990-91 (2,820 attempts)
2.	1,229	1989-90 (2,440 attempts)
3.	1,223	1994-95 (2,634 attempts)
4.	1,154	1993-94 (2,363 attempts)
5.	1,128	1991-92 (2,275 attempts)
6.	1,071	1988-89 (2,172 attempts)
7.	1,060	1977-78 (1,943 attempts)
8.	995	1992-93 (2,039 attempts)
9.	984	1997-98 (2,208 attempts)
10.	980	1998-99 (2,206 attempts)
		* '

<u>SEC</u>	Game	
1.	43	vs. Auburn (83 attempts), 1994
2.	41	vs. Miss. St. (66 attempts), 1993
	41	vs. LSU (84 attempts), 1993
4.	40	vs. Auburn (73 attempts), 1998
5.	38	vs. Vanderbilt (76 attempts), 1993
	38	vs. Ole Miss (81 attempts), 1992
	38	vs. Ole Miss (83 attempts), 1992
8.	37	vs. Georgia (76 attempts), 3/1/09
	37	vs. LSU (64 attempts), 1992
	37	vs. Vanderbilt (68 attempts), 1993
	37	vs. Vanderbilt (73 attempts), 1992
	37	vs. Miss. St. (77 attempts), 1997
	37	vs. Florida (77 attempts), 1995
	37	vs. Florida (82 attempts), 1998
<u>SEC</u>	Season	
1.	529	1992 (1,075 attempts)
2.	521	1993 (1,049 attempts)
3.	502	1994 (1,058 attempts)
		1000 /105= *

1998 (1,065 attempts)

1995 (1,048 attempts) 1996 (1,021 attempts)

1999 (1,006 attempts) 1997 (1,007 attempts)

2008 (923 attempts)

2000 (991 attempts)

FIELD GOALS ATTEMPTED

472

469

443

432

422

420 10. 418

7.

8.

Ga	Game				
1.	101	vs. U.S. International, 12/9/89			
2.	99	vs. Troy St., 1999			
3.	97	vs. Western Kentucky, 1974			
4.	95	vs. Texas, 1957			
5.	94	vs. Jackson St., 1991			
	94	vs. TCU, 1964			
	94	vs. Jackson St., 1992			

Seas	son	
1.	2,820	1990-91 (1,414 made)
2.	2,634	1994-95 (1,223 made)
3.	2,440	1989-90 (1,229 made)
4.	2,363	1993-94 (1,154 made)
5.	2,275	1991-92 (1,128 made)
6.	2,208	1997-98 (984 made)
7.	2,206	1998-99 (980 made)
8.	2,172	1988-89 (1,071 made)
9.	2,168	1999-2000 (931 made)
10.	2,143	1995-96 (947 made)



Arkansas led the nation in field goal percentage at .546 in 1978, and Sidney Moncrief led the team that year at .590 (209-354).

TEAM RECORDS

SEC	Game	
1.	88	vs. Tennessee (35 made), 1993
2.	84	vs. LSU (41 made), 1994
3.	83	vs. Auburn (43 made), 1994
4.	83	vs. Ole Miss (38 made), 1992
5.	82	vs. Florida (37 made), 1998
6.	81	vs. Ole Miss (38 made), 1992
7.	80	vs. Auburn (31 made), 1995
8.	78	vs. Alabama (36 made), 1994
9.	77	vs. Mississippi St. (37 made), 1997
	77	vs. Florida (37 made), 1995
	77	vs. LSU (35 made), 1999
	77	vs. Mississippi St. (26 made), 1994

SEC	Season	l
1.	1,075	1992 (529 made)
2.	1,065	1998 (472 made)
3.	1,058	1994 (502 made)
4.	1,049	1993 (521 made)
5.	1,048	1995 (469 made)
6.	1,021	1996 (443 made)
7.	1,007	1997 (422 made)
8.	1,006	1999 (432 made)
9.	996	2009 (415 made)
10.	991	2000 (418 made)

FIELD-GOAL PERCENTAGE

Gar	ne	
1.	.794	vs. Texas Tech, 1979 (27 of 34)
2.	.744	vs. Baylor, 1979 (29 of 39)
3.	.727	vs. Alabama St., 1984 (32 of 44)
4.	.707	vs. Rice, 1978 (29 of 41)
5.	.683	vs. SMU, 1984 (28 of 41)
6.	.680	vs. Wake Forest, 1977 (34 of 50)
7.	.679	vs. Rice, 1983 (36 of 53)
8.	.676	vs. Texas, 1985 (25 of 37)
9.	.673	vs. U.S. International, 1990 (68 of 101)
	.673	vs. SE Missouri St., 1984 (37 of 55)
11.	.671	vs. Baylor, 1990 (43 of 64)
12.	.667	vs. Texas A&M, 1982 (34 of 51)
	.667	vs. Nebraska, 1982 (26 of 39)
	.667	vs. TCU, 1978 (28 of 42)
	.667	vs. Southwest Missouri St., 1979 (38 of 57)

<u>Sea</u>	Season			
1.	*.546	1977-78 (1,060-1,943)		
2.	*.545	1976-77 (849-1,558)		
3.	.537	1983-84 (831-1,547)		
4.	.535	1978-79 (849-1,587)		
5.	.534	1981-82 (806-1,510)		
6.	.531	1975-76 (910-1,715)		
7.	.530	1974-75 (807-1,524)		
8.	.525	1982-83 (833-1,586)		
9.	.522	1980-81 (850-1,629)		
10.	.515	1984-85 (899-1,744)		
* Le	ed the No	CAA		

SEC	Game	
1.	.621	vs. Mississippi St. (41-66), 1993
2.	.607	vs. Auburn (34-56), 1992
3.	.586	vs. LSU (34-58), 1993
4.	.583	vs. Vanderbilt (28-48), 3/1/08
5.	.578	vs. LSU (37-64), 1992
6.	.577	vs. Auburn (30-52), 1/10/08
7.	.574	vs. Vanderbilt (31-54), 1/29/11
8.	.571	vs. Alabama (32-56), 1/20/01
	.571	vs. Georgia (36-63), 1993
10.	.569	vs. Auburn (29-51), 2/11/06

TEAM RECORDS

SEC	Season	
1.	.497	1993 (521-1,049)
2.	.492	1992 (529-1,075)
3.	.474	1994 (502-1,058)
4.	.466	2007 (404-867)
5.	.453	2006 (416-918)
6.	.448	1995 (469-1,048)
7.	.443	1998 (472-1,065)
8.	.434	1996 (443-1,021)
9.	.430	2010 (414-962)
10.	.429	1999 (432-1,006)

THREE-POINT FIELD GOALS

Game				
1.	#21	vs. Troy State (37 attempts), 12/10/96		
2.	20	vs. Texas Southern (36 attempts), 1994		
3.	19	vs. North Texas (54 attempts), 1999		
	19	vs. Montevallo (36 attempts), 1994		
5.	18	vs. Delaware St. (45 attempts), 1994		
6.	17	vs. Auburn (28 attempts), 1998		
	17	vs. Auburn (36 attempts), 1995		
8.	16	vs. Alcorn St. (30 attempts), 11/13/10		
	16	vs. Louisville (36 attempts), 1998		
	16	vs. Missouri (25 attempts), 1994		
# S	EC Reco	ord		

Season			
1.	**361	1994-95 (917 attempts)	
2.	301	1993-94 (777 attempts)	
3.	296	1998-99 (808 attempts)	
4.	292	1999-00 (832 attempts)	
5.	274	1996-97 (736 attempts)	
6.	273	2000-01 (741 attempts)	
7.	242	1990-91 (633 attempts)	
8.	237	1997-98 (671 attempts)	
9.	232	2001-02 (694 attempts)	
10.	212	2006-07 (613 attempts)	
** All-Time NCAA Record			

SEC	Game	
1.	17	vs. Auburn (28 attempts), 1998
	17	vs. Auburn (36 attempts), 1995
3.	14	vs. Ole Miss (38 attempts), 3/4/09
	14	vs. Vanderbilt (25 attempts), 1995
	14	vs. LSU (34 attempts), 1994
6.	13	at Miss. St. (28 attempts), 2/27/02
	13	at LSU (31 attempts), 1/13/02
	13	vs. LSU (24 attempts), 2/17/01
	13	vs. Georgia (26 attempts), 3/3/01
	13	vs. LSU (23 attempts), 1992
	13	vs. Alabama (31 attempts), 1994

		isi iliaballia (si accellipts)) is
	13	vs. LSU (36 attempts), 1999
SEC	Season	l
1.	143	1995 (364 attempts)
2.	135	2002 (391 attempts)
3.	133	2001 (366 attempts)
	133	2000 (369 attempts)
5.	130	1997 (377 attempts)
6.	118	1999 (345 attempts)
7.	117	1994 (340 attempts)
8.	115	1998 (302 attempts)
9.	113	2008 (306 attempts)
10.	110	1992 (275 attempts)

THREE-POINT FIELD GOAL ATTEMPTS

Ga	me	
1.	#54	vs. North Texas (19 made), 1999
2.	45	vs. Delaware St. (18 made), 1994
3.	38	vs. Ole Miss (14 made), 3/4/09
	38	vs. Texas-Arlington (14 made), 2000
	38	vs. Montevallo (14 made), 1995
6.	37	vs. UNT (10 made), 12/5/01
	37	vs. Iowa (12 made), 1999
	37	vs. Troy St. (21 made), 1997
9.	36	vs. Centenary (15 made), 11/28/00
	36	vs. LSU (13 made), 1999
	36	vs. Louisville (16 made), 1998
	36	vs. Auburn (17 made), 1995
	36	vs. Texas Southern (20 made), 1994
	36	vs. Montevallo (19 made), 1994
# S.	EC Reco	rd



Al Dillard is widely considered one of the best three-point shooters in Arkansas history. He made 12 from long range in Arkansas' win over Delaware State in 1994.

1.	#917	1994-95 (361 made)
2.	832	1999-00 (292 made)
3.	808	1998-99 (296 made)
4.	777	1993-94 (301 made)
5.	741	2000-01 (273 made)
6.	736	1996-97 (274 made)
7.	694	2001-02 (232 made)
3.	671	1997-98 (237 made)
9.	633	1990-91 (242 made)
10.	613	2006-07 (212 made)

SEC	Game	
1.	38	vs. Ole Miss (14 made), 3/4/09
2.	36	vs. LSU (13 made), 1999
	36	vs. Auburn (17 made), 1995
4.	35	vs. Vanderbilt (11 made), 1997
5.	34	vs. LSU (14 made), 1994
6.	32	vs. LSU (11 made), 2000
7.	31	at LSU (13 made), 1/13/02
	31	vs. Alabama (13 made), 1994
9.	30	at Alabama (11 made), 1/30/02
	30	vs. Auburn (12 made), 1999
	30	vs. LSU (11 made), 1995
	30	vs. Kentucky (9 made), 1998
	30	vs. Tennessee (9 made), 1993

SEC Season				
1.	391	2002 (135 made)		
2.	377	1997 (130 made)		
3.	369	2000 (133 made)		
4.	366	2001 (133 made)		
5.	364	1995 (143 made)		
6.	356	2009 (108 made)		
7.	345	1999 (118 made)		
8.	340	1994 (117 made)		
9.	330	2004 (98 made)		
10.	316	2003 (99 made)		

THREE-POINT FIELD GOAL PERCENTAGE

Game (Minimum 8 Attempts)				
1.	.667	vs. LSU (10-15), 1/26/08		
		vs. Prairie View A&M (8-12), 12/18/04		
		vs. Western Carolina (14-21), 1999		
4.	.650	vs. Hartford (13-20), 12/23/04		
5.	.647	vs. Winthrop (11-17), 11/19/04		
6.	.640	vs. Missouri (16-25), 1994		
7.	.625	vs. Michigan St. (5-8), 1996		
	.625	vs. Bethune-Cookman (10-16), 1992		
	.625	vs. Auburn (10-16), 1992		
	.625	vs. Florida St. (10-16), 1991		

Season (Minimum 320 Attempts) 1. .395 1992-93 (210-532) 2. #.394 1994-95 (361-917) .394 1989-90 (197-500) .387 1993-94 (301-777) 1993-94 (301-777) 1990-91 (242-633) 1991-92 (193-516) 2004-05 (182-489) 1996-97 (274-736) .382 .374 .372 .372 2000-01 (273-741) 1998-99 (296-808) 1987-88 (119-328) .368 .366 10 .363 # Led the SEC

SEC	SEC Game (Minimum 8 Attempts)				
1.	.667	vs. LSU (10-15), 1/26/08			
2.	.625	vs. Auburn (10-16), 1992			
3.	.607	vs. Auburn (17-28), 1998			
4.	.600	vs. South Carolina (12-20), 1998			
5.	.588	vs. Mississippi St. (10-17), 2000			
6.	.583	vs. LSU (7-12), 2/12/11			
7.	.571	vs. Auburn (8-14), 1993			
8.	.565	vs. LSU (13-23), 1992			
9.	.563	vs. Vanderbilt (13-18), 3/1/08			
	.563	vs. Kentucky (9-16), 1/29/06			
	.563	vs. Alabama (9-16), 2/5/03			
	.563	vs. Mississippi St. (9-16), 1993			

SEC	C Season	n (Minimum 250 Attempts)
1.	.400	1992 (110-275)
2.	.393	1995 (143-364)
3.	.387	1993 (108-279)
4.	.381	1998 (115-302)
5.	.369	2008 (113-306)
6.	.363	2001 (133-366)
7.	.360	2000 (133-364)
8.	.354	2007 (95-268)
9.	.345	2002 (135-391)
	.345	1997 (130-377)

FREE THROWS MADE

1.	48	vs. Ole Miss, 1/17/04
2.	46	vs. TCU, 1955
3.	41	vs. Kentucky, 1992
	41	vs. Rice, 1972
Seas	son	
1.	713	1990-91 (975 attempts)
2.	690	1989-90 (942 attempts)
3.	621	1971-72 (882 attempts)
4.	616	1986-87 (892 attempts)
5.	609	1994-95 (902 attempts)
6.	604	1991-92 (815 attempts)
7.	587	1988-89 (868 attempts)
8.	585	1977-78 (781 attempts)
9.	583	1970-71 (820 attempts)
10.	567	1993-94 (834 attempts)
SEC	Game	
1.	48	vs. Ole Miss (53 attempts), 1/17/04
2.	41	vs. Kentucky (49 attempts), 1992
3.	32	vs. Auburn (39 attempts), 1992
	32	vs. Ole Miss (41 attempts), 1994
	32	vs. Ole Miss (45 attempts), 1995
6.	30	vs. Ole Miss (39 attempts), 1992

vs. Kentucky (40 attempts), 1993 vs. Ole Miss (40 attempts), 2/15/06

9.	28 28	vs. Alabama (35 attempts), 1/29/09 vs. Ole Miss (42 attempts), 1993
SEC	Season	
1.	300	1992 (400 attempts)
2.	281	1995 (395 attempts)
3.	269	1994 (386 attempts)
4.	260	2011 (364 attempts)
5.	258	1993 (369 attempts)
6.	250	2010 (357 attempts)
7.	248	2006 (359 attempts)
8.	234	1998 (353 attempts)
9.	225	1996 (352 attempts)
10.	217	2007 (309 attempts)

30 29 28

TEAM RECORDS

FREE THROWS ATTEMPTED			
Gan	ne		
1.	65	vs. TCU, 1955	
2.	55	vs. Rice, 1972	
3.	53	vs. Ole Miss, 1/17/04	
	53	vs. Northeastern Illinois, 1997	
5.	49	vs. Kentucky, 1992	
	49	vs. Northeast Louisiana, 1991	
Seas	son		
	975	1990-91 (713 made)	
2.	942	1989-90 (690 made)	
3.	902	1994-95 (609 made)	
4.	892	1986-87 (616 made)	
5.	882	1971-72 (621 made)	
6.	868	1988-89 (587 made)	
7.	834	1993-94 (567 made)	
8.	820	1970-71 (583 made)	
9.	815	1991-92 (604 made)	

/ .	034	1773-74 (307 IIIauc)
8.	820	1970-71 (583 made)
9.	815	1991-92 (604 made)
10.	799	1982-83 (505 made)
or o		
<u> 2FC</u>	Game	
1.	53	vs. Ole Miss (48 made), 1/17/04
2.	49	vs. Kentucky (41 made), 1992
3.	46	vs. Ole Miss (26 made), 1998
4.	45	vs. Ole Miss (32 made), 1995
5.	42	vs. Florida (26 made), 2/18/06
	42	vs. Ole Miss (28 made), 1993
7.	41	vs. Ole Miss (32 made), 1994
8.	40	vs. Ole Miss (29 made), 2/15/06
	40	vs. Kentucky (30 made), 1993
10.	39	vs. Auburn (32 made), 1992
	39	vs. Ole Miss (30 made), 1992
SEC	Sassan	

		, , , , , , , , , , , , , , , , , , , ,
SEC	Season	
1.	400	1992 (300 made)
2.	395	1995 (281 made)
3.	386	1994 (269 made)
4.	369	1993 (258 made)
5.	364	2011 (260 made)
6.	359	2006 (248 made)
7.	357	2010 (250 made)
8	353	1998 (234 made)
9.	352	1996 (225 made)
10.	311	2008 (203 made)

FREE-THROW PERCENTAGE

Game (Minimum 10 Attempts)			
1.	1.000	vs. Centenary (12-12), 1975	
	1.000	vs. Texas Tech (12-12), 1966	
3.	.952	vs. SMU (20-21), 1978	
4.	.941	vs. LSU (16-17), 2/12/05	
	.941	vs. Houston (16-17), 1978	
6.	.938	vs. Rice (30-32), 1982	
7.	.937	vs. TCU (15-16), 1959	
8.	.923	vs. SMU (12-13), 1978	
	.923	vs. SMU (12-13), 1961	
	.923	vs. Tennessee (12-13), 1993	

	.923	vs. Tennessee (12-13), 1993			
Sea	Season (Minimum 450 Attempts)				
1.	.776	1961-62 (502-647)			
2.	.750	1965-66 (411-548)			
3.	.749	1977-78 (585-781)			
4.	.746	1962-63 (434-582)			
5.	#.741	1991-92 (604-815)			
6.	.737	1967-68 (440-597)			
7.	.732	1989-90 (690-942)			
8.	.731	1990-91 (713-975)			
9.	.721	1975-76 (419-581)			
10.	.718	1979-80 (438-610)			
	.718	1966-67 (328-457)			
# Led the SEC					

SEC	Game	(Minimum 12 Attempts)
1.	.941	vs. LSU (16-17), 2/12/05
2.	.923	vs. Vanderbilt (12-13), 1997
	.923	vs. Tennessee (12-13), 1993
4.	.917	vs. South Carolina (22-24), 2/21/04
	.917	vs. Alabama (11-12), 1999
	.917	vs. South Carolina (11-12), 1994
7.	.875	vs. South Carolina (14-16), 1999
	.875	vs. Alabama (14-16), 2000
9.	.870	vs. Auburn (20-23), 1998
	.870	vs. Mississippi St. (20-23), 1996

SE	C Season	(Minimum 250 Attempts)
$\overline{1}$.	.750	1992 (300-400)
2.	.714	2011 (260-364)
3.	.711	1995 (281-395)
4.	.702	2007 (217-309)
	.702	2001 (212-302)
6.	.700	2010 (250-357)
7.	.699	1993 (258-369)
8.	.697	1994 (269-386)
9.	.697	1999 (209-300)
10.		1997 (188-270)
		,
RE	BOUNI	DING
Ga	me	
1.	77	vs. Jackson St., 11/22/02
2.	73	vs. Rice, 1960
3.	72	vs. Texas, 1957
4.	71	vs. Rockhurst, 1972
	71	vs. Ole Miss, 1965
Sea	ason	
1.	1,540	1990-91 (38 games)
2.	1,528	1994-95 (39 games)
3.	1,416	1993-94 (34 games)
4.	1,352	1973-74 (26 games)
5.	1,319	1991-92 (34 games)
6.	1,314	1995-96 (33 games)
7.	1,306	1997-98 (33 games)
8.	1,296	1989-90 (35 games)
9.	1,274	2007-08 (35 games)
10.	1,266	1998-99 (34 games)
SE	C Game	
1.	61	vs. Ole Miss, 1992
2.	51	vs. Alabama, 1998
3.	49	vs. Auburn, 2/14/01
	49	vs. Mississippi St., 1997

<i>-</i> -	1,2/1	2007 00 (33 gaines)
10.	1,266	1998-99 (34 games)
SEC	Game	
1.	61	vs. Ole Miss, 1992
2.	51	vs. Alabama, 1998
3.	49	vs. Auburn, 2/14/01
	49	vs. Mississippi St., 1997
5.	48	vs. LSU, 1994
6.	47	vs. Ole Miss, 2/9/08
	47	vs. LSU, 1995
	47	vs. Alabama, 1995
9.	46	at Vanderbilt, 2/26/03
	46	vs. Auburn, 1999
	46	vs. Tennessee, 1998
	46	vs. Ole Miss, 1994
		•

SEC	Seaso	n
1.	616	1994 (16 games)
2.	615	1996 (16 games)
3.	600	1998 (16 games)
4.	592	1995 (16 games)



Dean Tolson averaged an astonishing 13.2 rebounds to lead the 1973-74 team. That squad averaged 52 rebounds per game, Arkansas' singleseason record.

5.	580	2008 (16 games)
	580	2003 (16 games)
7.	572	1992 (16 games)
8.	571	2007 (16 games)
9.	568	2006 (16 games)
10.	562	2010 (16 games)

REBOUNDING AVERAGE

l.	52.0	1973-74 (1,352 - 26 games)
2.	47.5	1971-72 (1,236 - 36 games)
3.	45.9	1972-73 (1,193 - 26 games)
1.	45.5	1961-62 (1,092 - 24 games)
5.	44.0	1962-63 (1,056 - 24 games)
ó.	43.9	1965-66 (1,010 - 23 games)
7.	42.0	1971-72 (1,091 - 26 games)
3.	#41.6	1993-94 (1,416 - 34 games)
9.	39.9	1975-76 (1,118 - 28 games)
0.	39.8	1995-96 (1,314 - 33 games)

SEC	Seasor	1
1.	38.5	1994 (616 - 16 games)
2.	38.4	1996 (615 - 16 games)
3.	37.5	1998 (600 - 16 games)
4.	37.0	1995 (592 - 16 games)
5.	36.2	2008 (580 – 16 games)
	36.2	2003 (580 - 16 games)
7.	35.8	1992 (572 - 16 games)
8.	35.7	2007 (571 - 16 games)
9.	35.5	2006 (568 - 16 games)
10.	35.1	2010 (562 – 16 games)

STEALS

Gan	ne	
1.	26	vs. La-Monroe, 11/25/00
2.	24	vs. Maryland-Eastern Shore, 1/2/01
3.	21	vs. Grambling, 12/31/00
	21	vs. Jackson St., 1997
	21	vs. Mississippi St., 1992
6.	20	vs. Ole Miss, 1995
	20	vs. Montevallo, 1994
	20	vs. Rice, 1991
	20	vs. Texas A&M, 1991
10.	19	vs. Maine, 11/12/01
	19	vs. Bethune-Cookman, 1998
	19	vs. Vanderbilt, 1992
	19	vs. Baylor, 1991

Sea	son	
1.	*467	1990-91 (38 games)
2.	*#445	1994-95 (39 games)
3.	388	1989-90 (35 games)
4.	#379	1999-00 (34 games)
5.	372	1988-89 (32 games)
6.	#365	2000-01 (31 games)
7.	#358	1991-92 (34 games)
8.	356	1997-98 (33 games)
9.	#352	1992-93 (31 games)
10.	352	1993-94 (34 games)
*Le	ed the NO	CAA # Led the SEC

Lea the NCAA # Lea the SEC			
SEC	C Game	!	
1.	21	vs. Mississippi St., 1992	
2.	20	vs. Ole Miss, 1995	
3.	19	vs. LSU, 2001	
	19	vs. Vanderbilt, 1992	
5.	18	vs. LSU, 1998	
	18	vs. Mississippi St., 1993	
7.	17	vs. Ole Miss, 2/2/00	
	17	vs. Ole Miss, 1/5/00	
	17	vs. LSU, 1999	
	17	vs. Vanderbilt, 1996	
CPC C			

SEC	Season	
1.	185	1992 (16 games)
2.	176	1995 (16 games)
3.	169	1993 (16 games)
4.	164	1998 (16 games)
5.	162	2001 (16 games)
6.	161	2000 (16 games)
7.	159	1999 (16 games)

TEAM RECORDS

8.	152	1997 (16 games)
9.	147	1994 (16 games)
10.	146	2002 (16 games)

ASSISTS

Game				
1.	47	vs. U.S. International, 12/9/89		
2.	#40	vs. Troy St., 12/10/96		
3.	35	vs. Montevallo, 1994		
4.	32	vs. Jackson St., 1997		
	32	vs. Texas Southern, 1994		
	32	vs. Mississippi St., 1993		
	32	vs. Quincy College, 1992		
	32	vs. Bethune-Cookman, 1992		
	32	vs. Georgia St., 1991		
10.	31	vs. Centenary, 1995		
	31	vs. Tulsa, 1994		
	31	vs. Jackson St., 1993		
# SE	C Reco			

Sea	son	
1.	819	1990-91 (38 games)
2.	*721	1994-95 (39 games)
3.	*687	1993-94 (34 games)
4.	674	1991-92 (34 games)
5.	667	1989-90 (35 games)
6.	582	1992-93 (31 games)
7.	570	1988-89 (32 games)
8.	563	1998-99 (33 games)
9.	526	1997-98 (33 games)
10.	521	2006-07 (35 games)
* Le	ed the N	CAA

SEC	Game	
1.	32	vs. Mississippi St., 1993
2.	27	vs. Auburn, 1999
3.	26	vs. LSU, 1999
	26	vs. LSU, 1995
5.	25	vs. Alabama, 1/6/07
	25	vs. Auburn, 1995
	25	vs. South Carolina, 1992
8.	24	vs. Tennessee2/25/06
	24	vs. Kentucky, 1993
	24	vs. Alabama, 1992

SEC	Season	
1.	299	1993 (16 games)
2.	292	1994 (16 games)
	292	1992 (16 games)
4.	264	1995 (16 games)
5.	245	2007 (16 games)
	245	1998 (16 games)
7.	236	1999 (16 games)
8.	230	1996 (16 games)
9.	229	2002 (16 games)
10.	228	2008 (16 games)
	228	1997 (16 games)

BLOCKED SHOTS

Gar	ne	
1.	#18	vs. Missouri, 1996
	16	vs. Texas, 1990
3.	15	vs. South Alabama, 1991
	14	vs. Stephen F. Austin St., 11/18/06
	14	vs. Louisiana Tech, 1991
6.	13	vs. Prairie View A&M, 12/18/04
		vs. Alabama St., 1998
# SF	C Recor	
Seas	son	
1.	229	1990-91 (38 games)
2.	221	2006-07 (35 games)
3.	194	2005-06 (32 games)
4.	182	2010-11 (31 games)
	182	2007-08 (35 games)
6.	172	1989-90 (35 games)
7.	170	1991-92 (34 games)
8.	158	1997-98 (33 games)
9.	156	2004-05 (30 games)
10.	147	1988-89 (32 games)
10.	147	1995-96 (33 games)
	147	1998-99 (34 games)
	147	1977-78 (36 games)
		1577 70 (50 gaines)



Jannero Pargo had seven steals against Louisiana-Monroe in 2001 when Arkansas set a single-game record with 26.

CEC	C	
<u>SEC</u>	Game	
1.	12	vs. Georgia, 2/2/11
2.	10	vs. Ole Miss, 1/13/07
	10	vs. Alabama, 1/6/07
	10	vs. Alabama, 2/21/06
	10	vs. Ole Miss, 1/25/06
	10	vs. Alabama, 1/19/00
	10	vs. Georgia, 1997
8.	9	vs. Auburn, 1/25/11
	9	vs. Tennessee, 1998
	9	vs. LSU, 1998
	9	vs. Florida, 1996
	9	vs. Ole Miss, 1995
	9	vs. Florida, 1992
SEC	Season	

1.	98	2007 (16 games)
2.	88	2006 (16 games)
3.	79	2008 (16 games)
4.	78	1998 (16 games)
5.	76	2001 (16 games)
6.	73	2011 (16 games)
7.	71	1992 (16 games)
8.	65	1999 (16 games)
9.	63	2010 (16 games)
10.	60	2005 (16 games)

PERSONAL FOLLIS

PERSUNAL FUULS			
Gar	ne		
1.	38	vs. Missouri, 1961	
	37	vs. SMU, 1952	
3.	36	vs. TCU, 1976	
4.	35	vs. South Carolina, 3/11/04	
	35	at Illinois, 12/8/01	
	35	vs. Cincinnati, 1996	
	35	vs. Rice, 1957	
8.	33	vs. Ole Miss, 1999	
	33	vs. Texas, 1991	
10.	32	vs. Ole Miss, 2/2/00	
	32	vs. Vanderbilt, 1993	
	32	vs. Florida St., 1990	
Sea	son		
1.	789	1994-95 (39 games)	
2.	775	1990-91 (38 games)	
3.	728	1986-87 (33 games)	
	708	1993-94 (34 games)	
5.	707	1992-93 (31 games)	

SEC	Game	` ' '
10.	678	1995-96 (33 games)
9.	680	1997-98 (33 games)
8.	683	1984-85 (35 games)
7.	688	1989-90 (35 games)
6.	705	1999-2000 (34 games)

31	ec Game	
1.	. 33	vs. Ole Miss, 1999
2.	. 32	at Mississippi St., 2/27/02
3.	. 32	vs. Ole Miss, 2/2/00
	32	vs. Vanderbilt, 1993
5.	. 30	vs. Ole Miss, 1/31/01
	30	vs. Alabama, 1/19/00
	30	vs. LSU, 2000 1/26/00
	30	vs. Alabama, 1993
9.	. 29	at Alabama, 1/30/02
	29	vs. Florida, 1/26/02

		, , ,
SEC	Season	
1.	364	1993 (16 games)
2.	361	2002 (16 games)
3.	350	1998 (16 games)
4.	347	1994 (16 games)
5.	345	2000 (16 games)
6.	338	2003 (16 games)
7.	334	1996 (16 games)
8.	333	1999 (16 games)
9.	332	2001 (16 games)
10.	324	1997 (16 games)

TURNOVERS

1.	32	vs. Providence, 11/16/07
	32	vs. Grambling, 1987
3.	31	vs. Alcorn St., 1996
4.	29	vs. Missouri, 1997
	29	vs. Mercer, 1983
	29	vs. Southern Miss., 1981
7.	28	vs. Auburn, 2/5/00
	28	vs. Cincinnati, 1996
	28	vs. Southeast Missouri St., 1993
10.	27	vs. Jackson St., 11/22/02
	27	vs. LSU, 2/17/01
	27	vs. McNeese St., 1997
	27	vs. Jackson St., 1994

1.	633	1994-95 (39 games)			
2.	575	1990-91 (38 games)			
3.	563	1986-87 (33 games)			
4.	560	1977-78 (36 games)			
5.	558	1995-96 (33 games)			
	548	1997-98 (33 games)			
7.	539	1993-94 (34 games)			
8.	538	1984-85 (35 games)			
9.	532	2006-07 (35 games)			
10.	531	2007-08 (35 games)			
SEC Game					

1.	28	vs. Auburn, 2/5/00
2.	27	vs. LSU, 2/17/01
3.	25	at South Carolina, 2/21/09
	25	vs. Alabama, 1998
	25	vs. Ole Miss, 1997
	25	vs. Kentucky, 1997
7.	24	vs. Tennessee, 2/24/07
	24	at Auburn, 3/5/05
	24	at Ole Miss, 1/25/03
	24	vs. Ole Miss, 1997
	24	vs. Kentucky, 1996
	24	vs. Ole Miss, 1994

	_	
SEC	Season	
1.	258	2003 (16 games)
2.	256	2007 (16 games)
3.	252	1998 (16 games)
4.	251	2001 (16 games)
5.	248	1995 (16 games)
6.	244	1996 (16 games)
7.	241	1994 (16 games)
8.	239	1997 (16 games)
9.	236	1999 (16 games)
10.	233	2000 (16 games)

TEAM COMPARISONS

Season	'49-50	′50-51	′51-52	′52-53	′53-54	′54-55	'55-56	'56-57	′57-58	'58-59	'59-60	'60-61	′61-62	'62-63	'63-64	'64-65	'65-66	'66-67	'67-68	'68-69	'69-70
Games	24	24	24	21	23	24	24	24	27	24	24	23	24	24	23	23	23	23	24	24	24
RAZORE	BACKS	;																			
Tot. Pts.	1139	1122	1187	1382	1496	1727	1616	755	1628	1491	1706	1738	1730	1734	1675	1730	1727	1388	1716	1601	1724
Avg. Pts.	47.4	46.8	49.4	65.8	65.0	72.0	67.3	62.9	60.3	62.1	71.1	75.6	72.1	72.3	72.4	75.2	75.1	60.3	71.5	66.7	71.8
FG	425	408	435	484	505	565	571	541	625	571	599	655	614	650	647	649	658	530	638	621	699
FGA	NA	1312	1331	1558	1605	1579	1642	1749	1835	1572	1559	1497	1576	1556	1560	1471	1509	1188	1436	1415	1597
FG Pct.	NA	.345	.326	.311	.314	.358	.347	.309	.341	.363	.384	.437	.390	.418	.415	.441	.436	.446	.444	.439	.438
3-Pt. FG																					
3-Pt. Att.																					
3-Pt. Pct.																					
FT	289	306	317	414	486	597	474	469	378	349	508	428	502	434	381	432	411	328	440	359	334
FTA	525	492	547	656	755	867	715	717	598	538	684	574	647	582	524	578	548	457	597	539	488
FT Pct.	.550	.622	.579	.632	.643	.689	.663	.654	.632	.648	.743	.745	.776	.746	.727	.747	.750	.718	.737	.666	.700
Rebounds				924	872	1050	1147	1225	1228	1095	1117	1043	1092	1056	999	954	1010	746	952	916	934
Reb. Avg.				44.0	37.9	43.8	47.8	51.0	45.5	45.6	46.5	45.3	45.5	44.0	43.4	41.5	43.9	32.4	39.7	38.2	38.9
Assists																					
Steals																					
Blocks																					
Turnovers																					
Fouls	492	516	577	518	618	517	376	483	530	444	486	476	535	507	520	455	434	383	481	470	465
		516	577	518	618	517	376	483	530	444	486	476	535	507	520	455	434	383	481	470	465
OPPONE	ENTS																				
OPPONE Season	NTS '49-50	′50-51	′51-52	′52-53	′53-54	′54-55	′55-56	′56-57	'57-58	′58-59	′59-60	′60-61	'61-62	'62-63	'63-64	'64-65	'65-66	'66-67	′67-68	'68-69	<u>′69-70</u>
OPPONE Season Tot. Pts.	ENTS '49-50 1171	′50-51	′51-52 1275	'52-53 1322	'53-54 1432	′54-55 1715	′55-56 1551	'56-57 788	′57-58 1580	′58-59 1535	′59-60 1676	′60-61 1597	′61-62 1665	'62-63 1686	'63-64 1732	′64-65 1725	′65-66	′66-67 1511	′67-68 1760	'68-69 1600	′69-70 1836
OPPONE Season Tot. Pts. Avg. Pts.	'49-50 1171 48.8	′50-51 1101 45.8	'51-52 1275 53.1	'52-53 1322 62.9	'53-54 1432 62.3	′54-55 1715 71.4	'55-56 1551 64.6	'56-57 788 65.6	'57-58 1580 58.5	'58-59 1535 63.9	'59-60 1676 69.8	'60-61 1597 69.5	′61-62 1665 69.4	'62-63 1686 70.3	'63-64 1732 75.3	'64-65 1725 75.0	'65-66 1631 71.0	'66-67 1511 65.7	'67-68 1760 73.3	'68-69 1600 66.7	'69-70 1836 76.5
OPPONE Season Tot. Pts. Avg. Pts. FG	'49-50 1171 48.8 405	'50-51 1101 45.8 376	'51-52 1275 53.1 460	'52-53 1322 62.9 401	'53-54 1432 62.3 414	'54-55 1715 71.4 548	'55-56 1551 64.6 558	'56-57 788 65.6 528	'57-58 1580 58.5 532	'58-59 1535 63.9 568	'59-60 1676 69.8 593	'60-61 1597 69.5 570	'61-62 1665 69.4 578	'62-63 1686 70.3 597	'63-64 1732 75.3 620	764-65 1725 75.0 652	'65-66 1631 71.0 611	'66-67 1511 65.7 578	'67-68 1760 73.3 641	'68-69 1600 66.7 578	'69-70 1836 76.5 693
OPPONE Season Tot. Pts. Avg. Pts. FG	'49-50 1171 48.8	′50-51 1101 45.8	'51-52 1275 53.1	'52-53 1322 62.9	'53-54 1432 62.3	′54-55 1715 71.4	'55-56 1551 64.6	'56-57 788 65.6	'57-58 1580 58.5	'58-59 1535 63.9	'59-60 1676 69.8	'60-61 1597 69.5	'61-62 1665 69.4	'62-63 1686 70.3	'63-64 1732 75.3	'64-65 1725 75.0	'65-66 1631 71.0	'66-67 1511 65.7	'67-68 1760 73.3	'68-69 1600 66.7	'69-70 1836 76.5 693 1540
OPPONE Season Tot. Pts. Avg. Pts. FG FGA FG Pct.	'49-50 1171 48.8 405 NA	'50-51 1101 45.8 376 1199	'51-52 1275 53.1 460 1363	'52-53 1322 62.9 401 1187	'53-54 1432 62.3 414 1269	'54-55 1715 71.4 548 1463	'55-56 1551 64.6 558 1478	'56-57 788 65.6 528 1364	'57-58 1580 58.5 532 1500	'58-59 1535 63.9 568 1425	'59-60 1676 69.8 593 1482	'60-61 1597 69.5 570 1347	'61-62 1665 69.4 578 1430	'62-63 1686 70.3 597 1460	'63-64 1732 75.3 620 1448	'64-65 1725 75.0 652 1446	'65-66 1631 71.0 611 1407	'66-67 1511 65.7 578 1251	'67-68 1760 73.3 641 1468	'68-69 1600 66.7 578 1260	'69-70 1836 76.5 693
OPPONE Season Tot. Pts. Avg. Pts. FG FGA FG Pct. 3-Pt. FG	1171 48.8 405 NA	'50-51 1101 45.8 376 1199 .314	'51-52 1275 53.1 460 1363 .336	'52-53 1322 62.9 401 1187 .337	'53-54 1432 62.3 414 1269 .326	'54-55 1715 71.4 548 1463 .374	'55-56 1551 64.6 558 1478 .377	'56-57 788 65.6 528 1364 .387	'57-58 1580 58.5 532 1500 .354	'58-59 1535 63.9 568 1425 .398	'59-60 1676 69.8 593 1482 .400	'60-61 1597 69.5 570 1347 .423	'61-62 1665 69.4 578 1430 .404	'62-63 1686 70.3 597 1460 .409	'63-64 1732 75.3 620 1448 .428	'64-65 1725 75.0 652 1446 .451	'65-66 1631 71.0 611 1407 .434	'66-67 1511 65.7 578 1251 .462	'67-68 1760 73.3 641 1468 .443	'68-69 1600 66.7 578 1260 .459	'69-70 1836 76.5 693 1540 .450
OPPONE Season Tot. Pts. Avg. Pts. FG FGA FG Pct. 3-Pt. FG 3-Pt. Att.	1171 48.8 405 NA NA	'50-51 1101 45.8 376 1199 .314	'51-52 1275 53.1 460 1363 .336	'52-53 1322 62.9 401 1187 .337	'53-54 1432 62.3 414 1269 .326	754-55 1715 71.4 548 1463 .374	'55-56 1551 64.6 558 1478 .377	788 65.6 528 1364 .387	'57-58 1580 58.5 532 1500 .354	1535 63.9 568 1425 .398	'59-60 1676 69.8 593 1482 .400	'60-61 1597 69.5 570 1347 .423	'61-62 1665 69.4 578 1430 .404	'62-63 1686 70.3 597 1460 .409	'63-64 1732 75.3 620 1448 .428	764-65 1725 75.0 652 1446 .451	'65-66 1631 71.0 611 1407 .434	'66-67 1511 65.7 578 1251 .462	'67-68 1760 73.3 641 1468 .443	1600 66.7 578 1260 .459	'69-70 1836 76.5 693 1540 .450
OPPONE Season Tot. Pts. Avg. Pts. FG FGA FG Pct. 3-Pt. FG 3-Pt. Att. 3-Pt. Pct.	1171 48.8 405 NA NA 	'50-51 1101 45.8 376 1199 .314	'51-52 1275 53.1 460 1363 .336 	'52-53 1322 62.9 401 1187 .337 	'53-54 1432 62.3 414 1269 .326	'54-55 1715 71.4 548 1463 .374 	'55-56 1551 64.6 558 1478 .377	'56-57 788 65.6 528 1364 .387	'57-58 1580 58.5 532 1500 .354 	'58-59 1535 63.9 568 1425 .398	'59-60 1676 69.8 593 1482 .400	'60-61 1597 69.5 570 1347 .423	'61-62 1665 69.4 578 1430 .404	'62-63 1686 70.3 597 1460 .409	'63-64 1732 75.3 620 1448 .428	'64-65 1725 75.0 652 1446 .451	'65-66 1631 71.0 611 1407 .434	'66-67 1511 65.7 578 1251 .462	'67-68 1760 73.3 641 1468 .443	'68-69 1600 66.7 578 1260 .459	'69-70 1836 76.5 693 1540 .450
OPPONE Season Tot. Pts. Avg. Pts. FG FGA FG Pct. 3-Pt. FG 3-Pt. Att.	1171 48.8 405 NA NA 	'50-51 1101 45.8 376 1199 .314 	'51-52 1275 53.1 460 1363 .336 	'52-53 1322 62.9 401 1187 .337 	'53-54 1432 62.3 414 1269 .326 	'54-55 1715 71.4 548 1463 .374 	'55-56 1551 64.6 558 1478 .377 	'56-57 788 65.6 528 1364 .387 	'57-58 1580 58.5 532 1500 .354 	'58-59 1535 63.9 568 1425 .398 	'59-60 1676 69.8 593 1482 .400 	'60-61 1597 69.5 570 1347 .423 	'61-62 1665 69.4 578 1430 .404 	'62-63 1686 70.3 597 1460 .409	'63-64 1732 75.3 620 1448 .428 	'64-65 1725 75.0 652 1446 .451	'65-66 1631 71.0 611 1407 .434 	'66-67 1511 65.7 578 1251 .462 	'67-68 1760 73.3 641 1468 .443 	'68-69 1600 66.7 578 1260 .459 	'69-70 1836 76.5 693 1540 .450
OPPONE Season Tot. Pts. Avg. Pts. FG FGA FG Pct. 3-Pt. FG 3-Pt. Att. 3-Pt. Pct.	1171 48.8 405 NA NA 	'50-51 1101 45.8 376 1199 .314 349	'51-52 1275 53.1 460 1363 .336 355	'52-53 1322 62.9 401 1187 .337 	'53-54 1432 62.3 414 1269 .326 	'54-55 1715 71.4 548 1463 .374 	'55-56 1551 64.6 558 1478 .377 	'56-57 788 65.6 528 1364 .387 	'57-58 1580 58.5 532 1500 .354 	'58-59 1535 63.9 568 1425 .398 	'59-60 1676 69.8 593 1482 .400 490	'60-61 1597 69.5 570 1347 .423 457	'61-62 1665 69.4 578 1430 .404 509	'62-63 1686 70.3 597 1460 .409 	'63-64 1732 75.3 620 1448 .428 492	'64-65 1725 75.0 652 1446 .451 	'65-66 1631 71.0 611 1407 .434 409	'66-67 1511 65.7 578 1251 .462 355	'67-68 1760 73.3 641 1468 .443 	'68-69 1600 66.7 578 1260 .459 	'69-70 1836 76.5 693 1540 .450
OPPONE Season Tot. Pts. Avg. Pts. FG FGA FG Pct. 3-Pt. FG 3-Pt. Att. 3-Pt. Pct. FT	1171 48.8 405 NA NA 361 589	'50-51 1101 45.8 376 1199 .314 349 561	'51-52 1275 53.1 460 1363 .336 355	'52-53 1322 62.9 401 1187 520 796	'53-54 1432 62.3 414 1269 .326 604 953	'54-55 1715 71.4 548 1463 .374 619 889	'55-56 1551 64.6 558 1478 .377 435 633	'56-57 788 65.6 528 1364 .387 523 793	1580 58.5 532 1500 .354 516	1535 63.9 568 1425 .398 399 591	'59-60 1676 69.8 593 1482 .400 490 703	'60-61 1597 69.5 570 1347 .423 457 666	'61-62 1665 69.4 578 1430 .404 509 716	'62-63 1686 70.3 597 1460 .409 492 700	'63-64 1732 75.3 620 1448 .428 492 696	'64-65 1725 75.0 652 1446 .451 421 602	'65-66 1631 71.0 611 1407 .434 409 573	'66-67 1511 65.7 578 1251 .462 355 495	'67-68 1760 73.3 641 1468 .443 458 639	'68-69 1600 66.7 578 1260 .459 444 625	'69-70 1836 76.5 693 1540 440 610
OPPONE Season Tot. Pts. Avg. Pts. FG FGA FG Pct. 3-Pt. FG 3-Pt. Att. 3-Pt. Pct. FT FTA	1171 48.8 405 NA NA 361 589 .613	'50-51 1101 45.8 376 1199 .314 349 561 .622	'51-52 1275 53.1 460 1363 .336 355 571 .622	'52-53 1322 62.9 401 1187 .337 520 796 .653	'53-54 1432 62.3 414 1269 .326 604 953 .634	'54-55 1715 71.4 548 1463 .374 619 889 .695	'55-56 1551 64.6 558 1478 .377 435 633 .687	'56-57 788 65.6 528 1364 .387 523 793 .659	'57-58 1580 58.5 532 1500 .354 516 753 .685	'58-59 1535 63.9 568 1425 .398 399 591 .675	'59-60 1676 69.8 593 1482 .400 490 703 .697	'60-61 1597 69.5 570 1347 .423 457 666 .686	'61-62 1665 69.4 578 1430 .404 509 716 .712	'62-63 1686 70.3 597 1460 .409 492 700 .703	'63-64 1732 75.3 620 1448 .428 492 696 .707	'64-65 1725 75.0 652 1446 .451 421 602 .699	'65-66 1631 71.0 611 1407 .434 409 573 .714	'66-67 1511 65.7 578 1251 .462 355 495	'67-68 1760 73.3 641 1468 .443 458 639 .717	'68-69 1600 66.7 578 1260 .459 444 625 .710	'69-70 1836 76.5 693 1540 .450 440 610 .738
OPPONE Season Tot. Pts. Avg. Pts. FG FGA FG Pct. 3-Pt. FG 3-Pt. Att. 3-Pt. Pct. FT FTA FT Pct. Rebounds	**************************************	'50-51 1101 45.8 376 1199 .314 349 561 .622	'51-52 1275 53.1 460 1363 .336 355 571 .622	'52-53 1322 62.9 401 1187 520 796 .653	'53-54 1432 62.3 414 1269 .326 604 953 .634	'54-55 1715 71.4 548 1463 .374 619 889 .695	'55-56 1551 64.6 558 1478 .377 435 633 .687	'56-57 788 65.6 528 1364 .387 523 793 .659	1580 58.5 532 1500 .354 516 753 .685	1535 63.9 568 1425 .398 399 591 .675	'59-60 1676 69.8 593 1482 .400 490 703 .697	'60-61 1597 69.5 570 1347 .423 457 666 .686	'61-62 1665 69.4 578 1430 .404 509 716 .712	'62-63 1686 70.3 597 1460 .409 492 700 .703	'63-64 1732 75.3 620 1448 .428 492 696 .707	'64-65 1725 75.0 652 1446 .451 421 602 .699	'65-66 1631 71.0 611 1407 .434 409 573 .714	'66-67 1511 65.7 578 1251 .462 355 495 .717	'67-68 1760 73.3 641 1468 .443 458 639 .717	'68-69 1600 66.7 578 1260 .459 444 625 .710	'69-70 1836 76.5 693 1540 .450 440 610 .738
OPPONE Season Tot. Pts. Avg. Pts. FG FGA FG Pct. 3-Pt. FG 3-Pt. Att. 3-Pt. Pct. FT FTA FT Pct. Rebounds Reb. Avg.	**************************************	'50-51 1101 45.8 376 1199 .314 349 561 .622	'51-52 1275 53.1 460 1363 .336 355 571 .622	'52-53 1322 62.9 401 1187 .337 520 796 .653 803 38.2	'53-54 1432 62.3 414 1269 .326 604 953 .634 844 36.7	'54-55 1715 71.4 548 1463 .374 619 889 .695 939 39.1	'55-56 1551 64.6 558 1478 .377 435 633 .687 1012 42.2	788 65.6 528 1364 .387 523 793 .659 1051 43.8	57-58 1580 58.5 532 1500 .354 516 753 .685 1090 40.4	'58-59 1535 63.9 568 1425 .398 399 591 .675 1031 43.0	'59-60 1676 69.8 593 1482 .400 490 703 .697 1064 44.3	'60-61 1597 69.5 570 1347 .423 457 666 .686 931 40.5	'61-62 1665 69.4 578 1430 .404 509 716 .712 1035 43.1	'62-63 1686 70.3 597 1460 .409 492 700 .703 1089 45.4	'63-64 1732 75.3 620 1448 .428 492 696 .707 1086 47.2	'64-65 1725 75.0 652 1446 .451 421 602 .699 975 42.4	'65-66 1631 71.0 611 1407 .434 409 573 .714 1014 44.1	'66-67 1511 65.7 578 1251 .462 355 495 .717 838 34.9	'67-68 1760 73.3 641 1468 .443 458 639 .717 979 40.8	'68-69 1600 66.7 578 1260 .459 444 625 .710 879 36.6	'69-70 1836 76.5 693 1540 .450 440 610 .738
OPPONE Season Tot. Pts. Avg. Pts. FG FGA FG Pct. 3-Pt. FG 3-Pt. Att. 3-Pt. Pct. FT FTA FT Pct. Rebounds Reb. Avg. Assists	**************************************	'50-51 1101 45.8 376 1199 .314 349 561 .622	'51-52 1275 53.1 460 1363 .336 355 571 .622	'52-53 1322 62.9 401 1187 .337 520 796 .653 803 38.2	'53-54 1432 62.3 414 1269 .326 604 953 .634 844 36.7	'54-55 1715 71.4 548 1463 .374 619 889 .695 939 39.1	'55-56 1551 64.6 558 1478 .377 435 633 .687 1012 42.2	'56-57 788 65.6 528 1364 .387 523 793 .659 1051 43.8	57-58 1580 58.5 532 1500 .354 516 753 .685 1090 40.4	'58-59 1535 63.9 568 1425 .398 399 591 .675 1031 43.0	'59-60 1676 69.8 593 1482 .400 490 703 .697 1064 44.3	'60-61 1597 69.5 570 1347 .423 457 666 .686 931 40.5	'61-62 1665 69.4 578 1430 .404 509 716 .712 1035 43.1	'62-63 1686 70.3 597 1460 .409 492 700 .703 1089 45.4	'63-64 1732 75.3 620 1448 .428 492 696 .707 1086 47.2	'64-65 1725 75.0 652 1446 .451 421 602 .699 975 42.4	'65-66 1631 71.0 611 1407 .434 409 573 .714 1014 44.1	'66-67 1511 65.7 578 1251 .462 355 495 .717 838 34.9	'67-68 1760 73.3 641 1468 .443 458 639 .717 979 40.8	'68-69 1600 66.7 578 1260 .459 444 625 .710 879 36.6	'69-70 1836 76.5 693 1540 .450 440 610 .738 1109 46.2
OPPONE Season Tot. Pts. Avg. Pts. FG FGA FG Pct. 3-Pt. FG 3-Pt. Att. 3-Pt. Pct. FT FTA FT Pct. Rebounds Reb. Avg. Assists Steals	**************************************	'50-51 1101 45.8 376 1199 .314 349 561 .622	'51-52 1275 53.1 460 1363 .336 355 571 .622	'52-53 1322 62.9 401 1187 520 796 .653 803 38.2 	'53-54 1432 62.3 414 1269 .326 604 953 .634 844 36.7	'54-55 1715 71.4 548 1463 .374 619 889 .695 939 39.1	'55-56 1551 64.6 558 1478 .377 435 633 .687 1012 42.2	'56-57 788 65.6 528 1364 .387 523 793 .659 1051 43.8	'57-58 1580 58.5 532 1500 .354 516 753 .685 1090 40.4	'58-59 1535 63.9 568 1425 .398 399 591 .675 1031 43.0	'59-60 1676 69.8 593 1482 .400 490 703 .697 1064 44.3	'60-61 1597 69.5 570 1347 .423 457 666 .686 931 40.5	'61-62 1665 69.4 578 1430 .404 509 716 .712 1035 43.1	'62-63 1686 70.3 597 1460 .409 492 700 .703 1089 45.4	'63-64 1732 75.3 620 1448 .428 492 696 .707 1086 47.2	'64-65 1725 75.0 652 1446 .451 421 602 .699 975 42.4	'65-66 1631 71.0 611 1407 .434 409 573 .714 1014 44.1	'66-67 1511 65.7 578 1251 .462 355 495 .717 838 34.9	'67-68 1760 73.3 641 1468 .443 458 639 .717 979 40.8	'68-69 1600 66.7 578 1260 .459 444 625 .710 879 36.6	'69-70 1836 76.5 693 1540 .450 440 610 .738 1109 46.2
OPPONE Season Tot. Pts. Avg. Pts. FG FGA FG Pct. 3-Pt. FG 3-Pt. Att. 3-Pt. Pct. FT FTA FT Pct. Rebounds Reb. Avg. Assists Steals Blocks	**************************************	'50-51 1101 45.8 376 1199 .314 349 561 .622	'51-52 1275 53.1 460 1363 .336 355 571 .622	'52-53 1322 62.9 401 1187 .337 520 796 .653 803 38.2	'53-54 1432 62.3 414 1269 .326 604 953 .634 844 36.7	'54-55 1715 71.4 548 1463 .374 619 889 .695 939 39.1	'55-56 1551 64.6 558 1478 .377 435 633 .687 1012 42.2	'56-57 788 65.6 528 1364 .387 523 793 .659 1051 43.8	'57-58 1580 58.5 532 1500 .354 516 753 .685 1090 40.4	'58-59 1535 63.9 568 1425 .398 399 591 .675 1031 43.0	'59-60 1676 69.8 593 1482 .400 490 703 .697 1064 44.3	'60-61 1597 69.5 570 1347 .423 457 666 .686 931 40.5	'61-62 1665 69.4 578 1430 .404 509 716 .712 1035 43.1	'62-63 1686 70.3 597 1460 .409 492 700 .703 1089 45.4	'63-64 1732 75.3 620 1448 .428 492 696 .707 1086 47.2	'64-65 1725 75.0 652 1446 .451 421 602 .699 975 42.4	'65-66 1631 71.0 611 1407 .434 409 573 .714 1014 44.1	'66-67 1511 65.7 578 1251 .462 355 495 .717 838 34.9	'67-68 1760 73.3 641 1468 .443 458 639 .717 979 40.8	'68-69 1600 66.7 578 1260 .459 444 625 .710 879 36.6	'69-70 1836 76.5 693 1540 .450 440 610 .738 1109 46.2

TEAM COMPARISONS

Season	′70-71	′71-72	′72-73	′73-74	′74-75	′75-76	′76-77	′77-78	′78-79	′79-80	′80-81	′81-82	′82-83	'83-84	′84-85	'85-86	′86-87	'87-88	′88-89	′89-90	′90-91
Games	26	26	26	26	26	28	28	36	30	29	32	29	30	32	35	28	33	30	32	35	38
RAZORB	A CVC																				
Tot. Pts.	2245	2301	2173	2212	1911	2239	2073	2705	2238	1938	2199	2054	2171	2154	2284	1955	2578	2264	2870	3345	*3783
Avg. Pts.	86.3	88.5	83.5	85.1	73.5	80.0	74.0	75.1	74.6	66.8	68.7	70.8	72.4	67.3	65.3	69.8	78.1	75.5	89.7	95.6	99.6
FG	831	840	850	913	807	910	849	1060	849	750	850	806	833	831	899	754	908	839	1071	1229	1414
FGA	1754	1830	1749	2014	1524	1715	1558	1943	1587	1486	1629	1510	1586	1547	1744	1644	1997	1734	2172	2440	2820
FG Pct.	.474	.459	.486	.453	.530	.531	*.545	*.546	.535	.505	.522	.534	.525	.537	.515	.459	.455	.484	.493	.504	.501
3-Pt. FG																	146	119	141	197	242
3-Pt. Att.																	410	328	387	500	633
3-Pt. Pct.																	.356	.363	.354	.394	.382
FT	583	621	473	383	297	419	375	585	540	438	499	442	505	492	486	447	616	467	587	690	713
FTA	820	882	689	557	417	581	577	781	753	610	722	657	799	732	750	673	892	696	868	942	975
FT Pct.	.711	.704	.687	.688	.712	.721	.650	.749	.717	.718	.691	.673	.632	.672	.648	.664	.691	.671	.676	.732	.731
Rebounds	1091	1236	1193	1352	931	1118	1031	1242	1133	895	1021	862	998	992	1021	977	1261	1077	1231	1296	1540
Reb. Avg.	42.0	47.5	45.9	52.0	35.8	39.9	36.8	34.5	37.8	30.9	31.9	29.7	33.3	31.0	29.2	34.9	38.2	35.9	38.5	37.0	40.5
Assists					269	NA	270	425	404	340	386	448	385	463	518	361	434	407	570	667	819
Steals					NA	NA	169	245	143	194	249	247	277	236	232	198	313	271	372	388	*467
Blocks								147	97	76	95	64	38	55	67	114	142	139	147	172	229
Turnovers					NA	NA	438	560	459	404	479	431	519	525	538	431	563	433	463	455	575
Fouls	528	576	478	465	483	584	507	572	557	553	592	524	556	598	683	656	728	586	654	688	775
OPPONE	:NTS																				
Season	′70-71	′71 ₋ 72	′72-73	′73-74	′74-75	′75-76	′76-77	′77.78	′78-79	′79-8N	′80-81	'81-8 <i>2</i>	′82-83	'83-84	'84-85	′85-86	′86-87	′87-88	′88-89	'89-90	'90-91
Tot. Pts.	2344	2328	2055	2315	1707	1901	1701	2218	1878	1745	1913	1770	1836	1886	2158	1983	2434	1946	2414	2792	3054
Avg. Pts.	90.2	89.5	79.0	89.0	65.7	67.9	60.8	61.6	62.6	60.2	59.8	61.0	61.2	58.9	61.7	70.8	73.8	64.9	75.4	79.8	80.4
FG	927	901	877	1023	693	771	707	942	757	678	767	724	765	752	845	739	886	693	875	1016	1146
FGA	1873	1861	1942	2162	1532	1698	1669	2195	1743	1442	1663	1519	1559	1557	1717	1580	2005	1626	1969	2252	2558
FG Pct.	.495	.484	.452	.473	.452	.454	.424	.429	.434	.470	.461	.477	.491	.483	.492	.468	.442	.426	.444	.451	.448
3-Pt. FG																	106	136	150	190	184
3-Pt. Att.																	314	338	442	472	511
3-Pt. Pct.																	.338	.402	.339	.403	.360
FT	491	526	301	269	321	359	287	334	364	389	379	323	306	382	468	505	556	424	514	570	578
FTA	686	787	448	398	459	542	423	486	523	563	569	464	495	555	676	761	849	628	753	807	895
FT Pct.	.716	.668	.672	.676	.699	.662	.678	.687	.696	.691	.666	.696	.618	.688	.692	.664	.655	.675	.683	.706	.646
Rebounds	1210	1236	1128	1188	808	878	865	1109	884	839	928	852	820	784	962	1022	1279	989	1246	1399	1554
Reb. Avg.	46.6	47.5	43.4	45.7	31.1	31.4	30.9	30.8	29.5	28.9	29.0	29.4	27.3	24.5	27.5	36.5	38.8	33.0	38.9	40.0	40.9
Assists					195	NA	NA	358	300	285	339	310	345	379	450	403	500	358	505	536	592
Steals					NA	NA	NA	182	144	151	166	186	207	196	197	153	248	164	194	208	257
Blocks								60	52	62	80	68	92	78	82	71	64	57	76	88	91
Turnovers					NA	NA	NA	501	342	400	486	514	574	486	541	427	596	525	689	724	854
Fouls	630	620	694	544	482	569	543	724	679	605	661	586	676	692	723	612	743	630	725	739	769

TEAM COMPARISONS

Rane 34 31 34	Season	'91-92	'92-93	'93-94	'94-95	'95-96	'96-97	'97-98	'98-99	'99-00	'00-01	′01-02	′02-03	′03-04	′04-05	′05-06	′06-07	′07-08	'08-09	'09-1 0	′10-11
Total Page 18 18 18 18 18 18 18 18 18 18 18 18 18	Games	34	31	34	39	33	32	33	34	34	31	29	28	28	30	32	35	35	30	32	31
Totale 2005 2005 2009 2019 2019 2019 2019 2019 2019 2019 2019 2019 2019 2019 2019 2019 2019 2019 2019 2019 2019 2019 2019 2019 2019 2019 2019 2019 2019 2019 2019 2019 2019 2019 2019 2019 2019 2019 2019 2019 2019 2019 2019 2019 2019 2019 2019 2019 2019 2019 2019 2019 2019 2019 2019 2019 2019 2019 2019 2019 2019 2019 2019 2019 2019 2019 2019																					
chy kg 88 88 88 78 78 78 89 88 78 78 78 78 78 78 78 78 81 88 78	RAZORE	BACKS																			
F6 1128 96 1154 1223 947 919 984 980 931 881 775 611 678 773 841 881 930 797 822 786 F6A 2275 233 2363 2864 442 442 444 442 244 444 442 244 443 430 430 430 482 481 482 484 442 442 444 442 243 444 422 443 484 442 420 443 420 430<																					
F6P 278 288 288 288 1243 278 2208 2208 2208 2208 2808 185 480 4																					
Fe Pet 498 488 488 489<																					
3Pt.FG 183 210 '301 '361 190 '274 237 '286 292 '273 232 170 180 182 179 212 207 202 201 204 3Pt.Att. 516 532 777 917 586 736 671 808 832 741 694 548 573 488 533 613 607 608 579 563 3Pt.Pet. 374 395 397 394 324 372 393 386 351 388 334 310 314 372 336 346 341 332 347 362 FT 604 495 567 609 476 415 511 788 632 622 639 586 548 577 672 720																					
3P LALL 518 522 777 917 588 738 681 328 734 682 738 373 383 324 322 323 388 334 330 314 323 336 346 347 322 323 388 334 310 314 322 336 348 324 322 336 346 341 323 348 324 322 336 348 324 425																					
FP. Pet 3.74 3.95 3.95 3.94 3.72 3.95 3.96 3.95 3.96 3.95 3.96 3.96 3.96 3.91 3.91 3.92 3.92 3.95 3.91 3.92 4.92 3.92 4.92 3.93 3.92 4.95 5.93 5.92 4.92 4.92 4.92 4.92 4.92 4.92 4.92 4.92 4.92 4.92 4.93 4.92 4.92 4.92 4.92 4.92 4.92 4.92 4.92 4.93 6.92 5.92																					
FT PCL																					
FT Pet .21 .834 .92 .836 .612 .788 .612 .622 .629 <th< th=""><th></th><th></th><th></th><th></th><th></th><th></th><th></th><th></th><th></th><th></th><th></th><th></th><th></th><th></th><th></th><th></th><th></th><th></th><th></th><th></th><th></th></th<>																					
FF Pet. .74 .867 .880 .875 .824 .879 .848 .863 .890 .891 .890 .892 .892 .892 .893 .894 .110 1232 1232 1232 1232 1233 1232 1232 1233 1232 1232 1233 1233 1234 1232 1233 1233 1233 1234 1232 1233 1233 1233 1233 1233 1233 1233 1233 1233 1233 1233 1233 1234 1234 1234 1233 <																					
Rebounds 1319 1065																					
Reh. Avg. 38.8 44.4 41.6 39.2 39.8 39.6 37.2 34.1 35.5 32.1 38.0 34.5 34.5 34.5 34.5 34.5 48.5 24.5 25.0 38.0 39.0 39.0 39.0 39.0 39.0 39.0 39.0 39.0 39.0 39.0 48.5 25.0 38.0 48.0 39.0 48.0 39.0 48.0 39.0 48.0 39.0 48.0 49.0 29.0 49.0 15.0 15.0 18.0																					
Assists 674 582 *687 *721 501 509 526 563 458 476 445 275 363 495 521 505 390 440 373 Steals 358 352 352 *445 300 318 356 332 379 365 305 181 220 262 266 240 241 227 232 225 Blocks 170 97 129 147 124 158 147 120 124 99 99 108 156 149 221 182 86 130 182 Turnovers 50 457 789 689 696 683 680 633 756 658 555 555 541 612 662 521 598 561 OPPONETTS 388 988 690 689 78-89 79-89 79-90 00-01 10-12 02-03 03-																					
Steals Signate Signa																					
Blocks 170 97 129 129 147 124 158 147 120 124 98 99 108 168 169 194 221 182 86 130 182 180 140																					
Turnovers 500 451 539 633 588 494 548 494 494 451 413 486 427 428 532 531 419 439 811 Fouls 614 707 708 789 678 638 680 633 705 654 654 588 555 555 541 612 662 521 589 760 760 707 708 789 789 789 789 709 700 800																					
Fouls 614 707 708 789 678 638 680 633 705 654 658 555 555 541 612 662 521 598 561 OPPONETTS Season 91-92 92-93 93-93 94-95 95-95 96-97 97-98 98-99 99-09 90-01 10-10 20-20 90-04 10-40 10-20																					
COPPONENTS 91-92 91-92 91-92 91-92 92-93 93-94 94-95 95-96 95-																					
Season '91-92' '92-93' '93-94' '94-95' '95-96' '97-98' '98-99' '99-00' '01-02' '02-03' '03-04' '04-05' '05-06' '07-08' '08-09' '01-01' Tot. Pts. 2613 2403 2569 3115 2442 2281 2339 2443 2372 2108 1863 1921 1885 2076 2311 2392 2213 2366 2069 Avg. Pts. 76.9 77.5 75.6 79.9 74.0 71.3 72.4 71.9 69.8 68.8 72.7 66.5 68.6 62.8 62.9 66.0 68.3 73.9 74.0 74.7 FG 399 838 898 1094 832 8010 2010 2056 1873 1591 676 66.9 65.9 68.0 68.0 62.0 68.0 68.0 68.0 72.0 740 740 740 745 1591 475 471 422 420 <th>Touis</th> <th>014</th> <th>707</th> <th>700</th> <th>700</th> <th>070</th> <th>030</th> <th>000</th> <th>033</th> <th>703</th> <th>034</th> <th>034</th> <th>300</th> <th>333</th> <th>333</th> <th>341</th> <th>012</th> <th>002</th> <th>JZI</th> <th>330</th> <th>301</th>	Touis	014	707	700	700	070	030	000	033	703	034	034	300	333	333	341	012	002	JZI	330	301
Tot. Pts. 2613 2403 2569 3115 2442 2281 2389 2443 2372 2132 2108 1863 1921 1885 2076 2311 2392 2213 2366 2069 Avg. Pts. 76.9 77.5 75.6 79.9 74.0 71.3 72.4 71.9 69.8 68.8 72.7 66.5 68.6 62.8 64.9 66.0 68.3 73.8 73.9 66.7 FG 959 838 898 1094 832 801 844 858 799 712 676 618 66.4 653 752 828 838 796 825 747 FG 959 838 898 1094 420 200 417 427 404 425 419 434 410 416 411 426 431 432 412 421 425 428 431 430 412 433 460 66	OPPONE	NTS																			
Avg. Pts. 76.9 77.5 75.6 79.9 74.0 71.3 72.4 71.9 69.8 68.8 72.7 66.5 68.6 62.8 64.9 66.0 68.3 73.8 73.9 66.7 FG 959 838 898 1094 832 801 844 858 799 712 676 618 664 653 752 826 838 796 825 747 FGA 2124 1866 2234 2503 2074 1886 2010 2056 1873 1763 1591 1475 1529 1591 1806 2009 1967 1791 1910 1813 FG Pct. .452 .452 .402 .437 .401 .425 .420 .410 .425 .402 .401 .425 .402 .500 .500 .500 .500 .500 .500 .500 .500 .500 .500 .500 .500 .500	Season	'91-92	′92-93	'93-94	'9 4 -95	'95-96	′96-97	'97-98	'98-99	'99-00	′00-01	′01-02	′02-03	′03-04	'04-05	'05-06	′06-07	'07-08	'08-09	'09-10	′10-11
FG 959 838 898 1094 832 801 844 858 799 712 676 618 664 653 752 826 838 796 825 747 FGA 2124 1856 2234 2503 2074 1886 2010 2056 1873 1763 1591 1475 1529 1591 1806 2009 1967 1791 1910 1813 FG Pct. .452 .452 .402 .437 .401 .425 .402 .417 .427 .404 .425 .419 .434 .410 .416 .411 .426 .444 .432 .412 3-Pt. Pct. .409 .373 .296 .368 .696 .668 .619 .705 .570 .590 .570 .482 .531 .524 .558 .683 .680 .621 .628 .582 .566 .467 .413 .417 .568 .528 <th< th=""><th>Tot. Pts.</th><th>2613</th><th>2403</th><th>2569</th><th>3115</th><th>2442</th><th>2281</th><th>2389</th><th>2443</th><th>2372</th><th>2132</th><th>2108</th><th>1863</th><th>1921</th><th>1885</th><th>2076</th><th>2311</th><th>2392</th><th>2213</th><th>2366</th><th>2060</th></th<>	Tot. Pts.	2613	2403	2569	3115	2442	2281	2389	2443	2372	2132	2108	1863	1921	1885	2076	2311	2392	2213	2366	2060
FGA 2124 1856 2234 2503 2074 1886 2010 2056 1873 1763 1591 1475 1529 1591 1806 2009 1967 1791 1910 1813 FG Pct. .452 .452 .402 .437 .401 .425 .420 .417 .427 .404 .425 .419 .434 .410 .416 .411 .426 .444 .432 .412 3-Pt. FG 233 190 217 312 219 194 .220 .250 .206 .180 .190 .160 .180 .162 .212 .225 .228 .244 .233 .160 3-Pt. Pct. .409 .373 .296 .364 .315 .342 .355 .355 .351 .305 .333 .332 .339 .309 .380 .329 .335 .369 .372 .315 FT .462.537 .556 .651	Avg. Pts.	76.9	77.5	75.0	70.0															2000	2003
FG Pct. .452 .452 .452 .402 .437 .401 .425 .420 .417 .427 .404 .425 .419 .434 .410 .416 .411 .426 .444 .432 .412 3-Pt. FG 233 190 217 312 219 194 220 250 206 180 190 160 180 162 212 225 228 244 233 160 3-Pt. Att. 519 510 732 858 696 568 619 705 570 590 570 482 531 524 558 683 680 661 626 508 3-Pt. Att. .409 .373 .296 .364 .315 .342 .355 .355 .361 .305 .333 .339 .309 .380 .329 .355 .363 .367 .483 .417 .468 .528 .566 .467 .413 .417 <th>FG</th> <th></th> <th>,,,,</th> <th>/5.6</th> <th>79.9</th> <th>74.0</th> <th>71.3</th> <th>72.4</th> <th>/1.9</th> <th>69.8</th> <th>68.8</th> <th>72.7</th> <th>66.5</th> <th>68.6</th> <th>62.8</th> <th>64.9</th> <th>66.0</th> <th>68.3</th> <th></th> <th></th> <th></th>	FG		,,,,	/5.6	79.9	74.0	71.3	72.4	/1.9	69.8	68.8	72.7	66.5	68.6	62.8	64.9	66.0	68.3			
3-Pt. FG 233 190 217 312 219 194 220 250 206 180 190 160 180 162 212 225 228 244 233 160 3-Pt. Att. 519 510 732 858 696 568 619 705 570 590 570 482 531 524 558 683 680 661 626 508 3-Pt. Pct. 409 373 296 364 315 342 355 355 361 305 333 332 339 309 380 329 335 369 372 315 FT 462 537 556 615 559 485 481 477 568 528 566 467 413 417 360 434 488 377 483 415 FTA 707 843 817 914 838 742 736 721 834 794 810 686 622 630 543 620 700 568 668 571 FT Pct653 .637 .681 .673 .667 .654 .654 .662 .681 .665 .699 .681 .664 .662 .663 .700 .697 .664 .723 .727 Rebounds 1196 1270 1377 1582 1362 1279 1325 1370 1374 1278 1182 911 1028 995 1111 1148 1127 1079 1187 1153 Reb. Avg. 35.2 41.0 40.5 40.6 41.3 40.0 40.2 40.3 40.4 41.2 40.8 32.5 36.7 33.2 34.7 32.8 32.2 36.0 37.1 37.2 Assists 550 482 481 631 490 449 459 493 449 371 384 323 384 354 380 434 443 479 415 369 Steals 207 185 236 276 275 208 218 197 214 190 168 209 162 199 209 269 234 187 212 184 Blocks 119 86 101 128 109 78 112 111 97 106 91 109 93 81 120 117 138 150 148 145 Turnovers 645 680 725 785 650 663 749 618 720 666 571 372 463 508 536 487 517 455 469 446		959																	73.8	73.9	66.7
3-Pt. Att. 519 510 732 858 696 568 619 705 570 590 570 482 531 524 558 683 680 661 626 508 3-Pt. Pct. .409 .373 .296 .364 .315 .342 .355 .355 .361 .305 .333 .332 .339 .309 .380 .329 .335 .369 .372 .315 FT .462 537 .556 .615 .559 .485 .481 .477 .568 .528 .566 .467 .413 .417 .360 .434 .488 .377 .483 .415 FTA .707 .843 .817 .914 .838 .742 .736 .721 .834 .794 .810 .686 .622 .630 .653 .637 .681 .654 .652 .681 .665 .669 .681 .664 .662 .663 <t< th=""><th>FGA</th><th></th><th>838</th><th>898</th><th>1094</th><th>832</th><th>801</th><th>844</th><th>858</th><th>799</th><th>712</th><th>676</th><th>618</th><th>664</th><th>653</th><th>752</th><th>826</th><th>838</th><th>73.8 796</th><th>73.9 825</th><th>66.7 747</th></t<>	FGA		838	898	1094	832	801	844	858	799	712	676	618	664	653	752	826	838	73.8 796	73.9 825	66.7 747
3-Pt. Pet. .409 .373 .296 .364 .315 .342 .355 .355 .361 .305 .333 .332 .339 .309 .380 .329 .335 .369 .372 .315 FT 462 537 556 615 559 485 481 477 568 528 566 467 413 417 360 434 488 377 483 415 FTA 707 843 817 914 838 742 736 721 834 794 810 686 622 630 543 620 700 568 668 571 FT Pct. .653 .637 .681 .667 .654 .662 .681 .665 .669 .681 .664 .662 .663 .700 .664 .723 .727 Rebounds 1196 1270 1377 1582 1362 1279 1325 1370 <		2124	838 1856	898 2234	1094 2503	832 2074	801 1886	844 2010	858 2056	799 1873	712 1763	676 1591	618 1475	664 1529	653 1591	752 1806	826 2009	838 1967	73.8 796 1791	73.9 825 1910	66.7 747 1813
FT 462 537 556 615 559 485 481 477 568 528 566 467 413 417 360 434 488 377 483 415 FTA 707 843 817 914 838 742 736 721 834 794 810 686 622 630 543 620 700 568 668 571 FT Pct653 .637 .681 .673 .667 .654 .654 .662 .681 .665 .699 .681 .664 .662 .663 .700 .697 .664 .723 .727 Rebounds 1196 1270 1377 1582 1362 1279 1325 1370 1374 1278 1182 911 1028 995 1111 1148 1127 1079 1187 1153 Reb. Avg. 35.2 41.0 40.5 40.6 41.3 40.0 40.2 40.3 40.4 41.2 40.8 32.5 36.7 33.2 34.7 32.8 32.2 36.0 37.1 37.2 Assists 550 482 481 631 490 449 459 493 449 371 384 323 384 354 380 434 443 479 415 369 Steals 207 185 236 276 275 208 218 197 214 190 168 209 162 199 209 269 234 187 212 184 Blocks 119 86 101 128 109 78 112 111 97 106 91 109 93 81 120 117 138 150 148 145 Turnovers 645 680 725 785 650 663 749 618 720 666 571 372 463 508 536 487 517 455 469 446	FG Pct.	2124	838 1856 .452	898 2234 .402	1094 2503 .437	832 2074 .401	801 1886 .425	844 2010 .420	858 2056 .417	799 1873 .427	712 1763 .404	676 1591 .425	618 1475 .419	664 1529 .434	653 1591 .410	752 1806 .416	826 2009 .411	838 1967 .426	73.8 796 1791 .444	73.9 825 1910 .432	747 1813 .412
FTA 707 843 817 914 838 742 736 721 834 794 810 686 622 630 543 620 700 568 668 571 FT Pct. .653 .637 .681 .673 .667 .654 .654 .662 .681 .665 .699 .681 .664 .662 .663 .700 .697 .664 .723 .727 Rebounds 1196 1270 1377 1582 1362 1279 1325 1370 1374 1278 1182 911 1028 995 1111 1148 1127 1079 1187 1153 Reb. Avg. 35.2 41.0 40.5 40.6 41.3 40.0 40.2 40.3 40.4 41.2 40.8 32.5 36.7 33.2 34.7 32.8 32.2 36.0 37.1 37.2 Assists 550 482 481 631 4	FG Pct. 3-Pt. FG	2124 .452 233	838 1856 .452 190	898 2234 .402 217	1094 2503 .437 312	832 2074 .401 219	801 1886 .425 194	844 2010 .420 220	858 2056 .417 250	799 1873 .427 206	712 1763 .404 180	676 1591 .425 190	618 1475 .419 160	664 1529 .434 180	653 1591 .410 162	752 1806 .416 212	826 2009 .411 225	838 1967 .426 228	73.8 796 1791 .444 244	73.9 825 1910 .432 233	66.7 747 1813 .412 160
FT Pct. .653 .637 .681 .673 .667 .654 .662 .681 .665 .699 .681 .664 .662 .663 .700 .697 .664 .723 .727 Rebounds 1196 1270 1377 1582 1362 1279 1325 1370 1374 1278 1182 911 1028 995 1111 1148 1127 1079 1187 1153 Reb. Avg. 35.2 41.0 40.5 40.6 41.3 40.0 40.2 40.3 40.4 41.2 40.8 32.5 36.7 33.2 34.7 32.8 32.2 36.0 37.1 37.2 Assists 550 482 481 631 490 449 459 493 449 371 384 323 384 354 380 434 443 479 415 369 Steals 207 185 236 276 275 <td< th=""><th>FG Pct. 3-Pt. FG 3-Pt. Att.</th><th>2124 .452 233 519</th><th>838 1856 .452 190 510</th><th>898 2234 .402 217 732</th><th>1094 2503 .437 312 858</th><th>832 2074 .401 219 696</th><th>801 1886 .425 194 568</th><th>844 2010 .420 220 619</th><th>858 2056 .417 250 705</th><th>799 1873 .427 206 570</th><th>712 1763 .404 180 590</th><th>676 1591 .425 190 570</th><th>618 1475 .419 160 482</th><th>664 1529 .434 180 531</th><th>653 1591 .410 162 524</th><th>752 1806 .416 212 558</th><th>826 2009 .411 225 683</th><th>838 1967 .426 228 680</th><th>73.8 796 1791 .444 244 661</th><th>73.9 825 1910 .432 233 626</th><th>66.7 747 1813 .412 160 508</th></td<>	FG Pct. 3-Pt. FG 3-Pt. Att.	2124 .452 233 519	838 1856 .452 190 510	898 2234 .402 217 732	1094 2503 .437 312 858	832 2074 .401 219 696	801 1886 .425 194 568	844 2010 .420 220 619	858 2056 .417 250 705	799 1873 .427 206 570	712 1763 .404 180 590	676 1591 .425 190 570	618 1475 .419 160 482	664 1529 .434 180 531	653 1591 .410 162 524	752 1806 .416 212 558	826 2009 .411 225 683	838 1967 .426 228 680	73.8 796 1791 .444 244 661	73.9 825 1910 .432 233 626	66.7 747 1813 .412 160 508
Rebounds 1196 1270 1377 1582 1362 1279 1325 1370 1374 1278 1182 911 1028 995 1111 1148 1127 1079 1187 1153 Reb. Avg. 35.2 41.0 40.5 40.6 41.3 40.0 40.2 40.3 40.4 41.2 40.8 32.5 36.7 33.2 34.7 32.8 32.2 36.0 37.1 37.2 Assists 550 482 481 631 490 449 459 493 449 371 384 323 384 354 380 434 443 479 415 369 Steals 207 185 236 276 275 208 218 197 214 190 168 209 162 199 209 269 234 187 212 184 Blocks 119 86 101 128 109 <td< th=""><th>FG Pct. 3-Pt. FG 3-Pt. Att. 3-Pt. Pct.</th><th>2124 .452 233 519 .409</th><th>838 1856 .452 190 510 .373</th><th>898 2234 .402 217 732 .296</th><th>1094 2503 .437 312 858 .364</th><th>832 2074 .401 219 696 .315</th><th>801 1886 .425 194 568 .342</th><th>844 2010 .420 220 619 .355</th><th>858 2056 .417 250 705 .355</th><th>799 1873 .427 206 570 .361</th><th>712 1763 .404 180 590 .305</th><th>676 1591 .425 190 570 .333</th><th>618 1475 .419 160 482 .332</th><th>664 1529 .434 180 531 .339</th><th>653 1591 .410 162 524 .309</th><th>752 1806 .416 212 558 .380</th><th>826 2009 .411 225 683 .329</th><th>838 1967 .426 228 680 .335</th><th>73.8 796 1791 .444 244 661 .369</th><th>73.9 825 1910 .432 233 626 .372</th><th>747 1813 .412 160 508 .315</th></td<>	FG Pct. 3-Pt. FG 3-Pt. Att. 3-Pt. Pct.	2124 .452 233 519 .409	838 1856 .452 190 510 .373	898 2234 .402 217 732 .296	1094 2503 .437 312 858 .364	832 2074 .401 219 696 .315	801 1886 .425 194 568 .342	844 2010 .420 220 619 .355	858 2056 .417 250 705 .355	799 1873 .427 206 570 .361	712 1763 .404 180 590 .305	676 1591 .425 190 570 .333	618 1475 .419 160 482 .332	664 1529 .434 180 531 .339	653 1591 .410 162 524 .309	752 1806 .416 212 558 .380	826 2009 .411 225 683 .329	838 1967 .426 228 680 .335	73.8 796 1791 .444 244 661 .369	73.9 825 1910 .432 233 626 .372	747 1813 .412 160 508 .315
Reb. Avg. 35.2 41.0 40.5 40.6 41.3 40.0 40.2 40.3 40.4 41.2 40.8 32.5 36.7 33.2 34.7 32.8 32.2 36.0 37.1 37.2 Assists 550 482 481 631 490 449 459 493 449 371 384 323 384 354 380 434 443 479 415 369 Steals 207 185 236 276 275 208 218 197 214 190 168 209 162 199 209 269 234 187 212 184 Blocks 119 86 101 128 109 78 112 111 97 106 91 109 93 81 120 117 138 150 148 145 Turnovers 645 680 725 785 650 663	FG Pct. 3-Pt. FG 3-Pt. Att. 3-Pt. Pct. FT	2124 .452 233 519 .409 462	838 1856 .452 190 510 .373	898 2234 .402 217 732 .296	1094 2503 .437 312 858 .364 615	832 2074 .401 219 696 .315	801 1886 .425 194 568 .342 485	844 2010 .420 220 619 .355 481	858 2056 .417 250 705 .355 477	799 1873 .427 206 570 .361 568	712 1763 .404 180 590 .305	676 1591 .425 190 570 .333	618 1475 .419 160 482 .332	664 1529 .434 180 531 .339 413	653 1591 .410 162 524 .309	752 1806 .416 212 558 .380 360	826 2009 .411 225 683 .329 434	838 1967 .426 228 680 .335 488	73.8 796 1791 .444 244 661 .369	73.9 825 1910 .432 233 626 .372	747 1813 .412 160 508 .315 415
Assists 550 482 481 631 490 449 459 493 449 371 384 323 384 354 380 434 443 479 415 369 Steals 207 185 236 276 275 208 218 197 214 190 168 209 162 199 209 269 234 187 212 184 Blocks 119 86 101 128 109 78 112 111 97 106 91 109 93 81 120 117 138 150 148 145 Turnovers 645 680 725 785 650 663 749 618 720 666 571 372 463 508 536 487 517 455 469 446	FG Pct. 3-Pt. FG 3-Pt. Att. 3-Pt. Pct. FT	2124 .452 233 519 .409 462 707	838 1856 .452 190 510 .373 537 843	898 2234 .402 217 732 .296 556 817	1094 2503 .437 312 858 .364 615 914	832 2074 .401 219 696 .315 559 838	801 1886 .425 194 568 .342 485 742	844 2010 .420 220 619 .355 481 736	858 2056 .417 250 705 .355 477 721	799 1873 .427 206 570 .361 568 834	712 1763 .404 180 590 .305 528 794	676 1591 .425 190 570 .333 566 810	618 1475 .419 160 482 .332 467 686	664 1529 .434 180 531 .339 413 622	653 1591 .410 162 524 .309 417 630	752 1806 .416 212 558 .380 360 543	826 2009 .411 225 683 .329 434 620	838 1967 .426 228 680 .335 488 700	73.8 796 1791 .444 244 661 .369 377 568	73.9 825 1910 .432 233 626 .372 483 668	66.7 747 1813 .412 160 508 .315 415
Steals 207 185 236 276 275 208 218 197 214 190 168 209 162 199 209 269 234 187 212 184 Blocks 119 86 101 128 109 78 112 111 97 106 91 109 93 81 120 117 138 150 148 145 Turnovers 645 680 725 785 650 663 749 618 720 666 571 372 463 508 536 487 517 455 469 446	FG Pct. 3-Pt. FG 3-Pt. Att. 3-Pt. Pct. FT FTA FT Pct.	2124 .452 233 519 .409 462 707 .653	838 1856 .452 190 510 .373 537 843 .637	898 2234 .402 217 732 .296 556 817 .681	1094 2503 .437 312 858 .364 615 914 .673	832 2074 .401 219 696 .315 559 838 .667	801 1886 .425 194 568 .342 485 742 .654	844 2010 .420 220 619 .355 481 736 .654	858 2056 .417 250 705 .355 477 721 .662	799 1873 .427 206 570 .361 568 834 .681	712 1763 .404 180 590 .305 528 794 .665	676 1591 .425 190 570 .333 566 810	618 1475 .419 160 482 .332 467 686 .681	664 1529 .434 180 531 .339 413 622 .664	653 1591 .410 162 524 .309 417 630 .662	752 1806 .416 212 558 .380 360 543 .663	826 2009 .411 225 683 .329 434 620 .700	838 1967 .426 228 680 .335 488 700	73.8 796 1791 .444 244 661 .369 377 568 .664	73.9 825 1910 .432 233 626 .372 483 668 .723	66.7 747 1813 .412 160 508 .315 415 571 .727
Blocks 119 86 101 128 109 78 112 111 97 106 91 109 93 81 120 117 138 150 148 145 Turnovers 645 680 725 785 650 663 749 618 720 666 571 372 463 508 536 487 517 455 469 446	FG Pct. 3-Pt. FG 3-Pt. Att. 3-Pt. Pct. FT FTA FT Pct. Rebounds	2124 .452 233 519 .409 462 707 .653	838 1856 .452 190 510 .373 537 843 .637	898 2234 .402 217 732 .296 556 817 .681	1094 2503 .437 312 858 .364 615 914 .673	832 2074 .401 219 696 .315 559 838 .667	801 1886 .425 194 568 .342 485 742 .654	844 2010 .420 220 619 .355 481 736 .654	858 2056 .417 250 705 .355 477 721 .662	799 1873 .427 206 570 .361 568 834 .681	712 1763 .404 180 590 .305 528 794 .665	676 1591 .425 190 570 .333 566 810 .699	618 1475 .419 160 482 .332 467 686 .681	664 1529 .434 180 531 .339 413 622 .664	653 1591 .410 162 524 .309 417 630 .662	752 1806 .416 212 558 .380 360 543 .663	826 2009 .411 225 683 .329 434 620 .700	838 1967 .426 228 680 .335 488 700 .697	73.8 796 1791 .444 244 661 .369 377 568 .664	73.9 825 1910 .432 233 626 .372 483 668 .723	66.7 747 1813 .412 160 508 .315 415 571 .727
Turnovers 645 680 725 785 650 663 749 618 720 666 571 372 463 508 536 487 517 455 469 446	FG Pct. 3-Pt. FG 3-Pt. Att. 3-Pt. Pct. FT FTA FT Pct. Rebounds Reb. Avg.	2124 .452 233 519 .409 462 707 .653 1196 35.2	838 1856 .452 190 510 .373 537 843 .637 1270 41.0	898 2234 .402 217 732 .296 556 817 .681 1377 40.5	1094 2503 .437 312 858 .364 615 914 .673 1582 40.6	832 2074 .401 219 696 .315 559 838 .667 1362 41.3	801 1886 .425 194 568 .342 485 742 .654 1279 40.0	844 2010 .420 220 619 .355 481 736 .654 1325 40.2	858 2056 .417 250 705 .355 477 721 .662 1370 40.3	799 1873 .427 206 570 .361 568 834 .681 1374 40.4	712 1763 .404 180 590 .305 528 794 .665 1278 41.2	676 1591 .425 190 570 .333 566 810 .699 1182 40.8	618 1475 .419 160 482 .332 467 686 .681 911 32.5	664 1529 .434 180 531 .339 413 622 .664 1028 36.7	653 1591 .410 162 524 .309 417 630 .662 995 33.2	752 1806 .416 212 558 .380 360 543 .663 1111 34.7	826 2009 .411 225 683 .329 434 620 .700 1148 32.8	838 1967 .426 228 680 .335 488 700 .697 1127 32.2	73.8 796 1791 .444 244 661 .369 377 568 .664 1079 36.0	73.9 825 1910 .432 233 626 .372 483 668 .723 1187 37.1	66.7 747 1813 .412 160 508 .315 415 571 .727 1153 37.2
	FG Pct. 3-Pt. FG 3-Pt. Att. 3-Pt. Pct. FT FTA FT Pct. Rebounds Reb. Avg. Assists	2124 .452 233 519 .409 462 707 .653 1196 35.2	838 1856 .452 190 510 .373 537 843 .637 1270 41.0	898 2234 .402 217 732 .296 556 817 .681 1377 40.5	1094 2503 .437 312 858 .364 615 914 .673 1582 40.6	832 2074 .401 219 696 .315 559 838 .667 1362 41.3	801 1886 .425 194 568 .342 485 742 .654 1279 40.0	844 2010 .420 220 619 .355 481 736 .654 1325 40.2	858 2056 .417 250 705 .355 477 721 .662 1370 40.3	799 1873 .427 206 570 .361 568 834 .681 1374 40.4	712 1763 .404 180 590 .305 528 794 .665 1278 41.2	676 1591 .425 190 570 .333 566 810 .699 1182 40.8	618 1475 .419 160 482 .332 467 686 .681 911 32.5	664 1529 .434 180 531 .339 413 622 .664 1028 36.7	653 1591 .410 162 524 .309 417 630 .662 995 33.2	752 1806 .416 212 558 .380 360 543 .663 1111 34.7	826 2009 .411 225 683 .329 434 620 .700 1148 32.8 434	838 1967 .426 228 680 .335 488 700 .697 1127 32.2	73.8 796 1791 .444 244 661 .369 377 568 .664 1079 36.0	73.9 825 1910 .432 233 626 .372 483 668 .723 1187 37.1	66.7 747 1813 .412 160 508 .315 415 571 .727 1153 37.2 369
Fouls 659 639 685 790 673 581 668 617 623 596 552 509 531 537 617 645 669 575 654 579	FG Pct. 3-Pt. FG 3-Pt. Att. 3-Pt. Pct. FT FTA FT Pct. Rebounds Reb. Avg. Assists Steals	2124 .452 233 519 .409 462 707 .653 1196 35.2 550 207	838 1856 .452 190 510 .373 537 843 .637 1270 41.0 482 185	898 2234 .402 217 732 .296 556 817 .681 1377 40.5 481	1094 2503 .437 312 858 .364 615 914 .673 1582 40.6 631 276	832 2074 .401 219 696 .315 559 838 .667 1362 41.3 490 275	801 1886 .425 194 568 .342 485 742 .654 1279 40.0 449	844 2010 .420 220 619 .355 481 736 .654 1325 40.2 459 218	858 2056 .417 250 705 .355 477 721 .662 1370 40.3 493	799 1873 .427 206 570 .361 568 834 .681 1374 40.4 449 214	712 1763 .404 180 590 .305 528 794 .665 1278 41.2 371	676 1591 .425 190 570 .333 566 810 .699 1182 40.8 384 168	618 1475 .419 160 482 .332 467 686 .681 911 32.5 323 209	664 1529 .434 180 531 .339 413 622 .664 1028 36.7 384 162	653 1591 .410 162 524 .309 417 630 .662 995 33.2 354 199	752 1806 .416 212 558 .380 360 543 .663 1111 34.7 380 209	826 2009 .411 225 683 .329 434 620 .700 1148 32.8 434 269	838 1967 .426 228 680 .335 488 700 .697 1127 32.2 443 234	73.8 796 1791 .444 244 661 .369 377 568 .664 1079 36.0 479	73.9 825 1910 .432 233 626 .372 483 668 .723 1187 37.1 415	66.7 747 1813 .412 160 508 .315 415 571 .727 1153 37.2 369 184
	FG Pct. 3-Pt. FG 3-Pt. Att. 3-Pt. Pct. FT FTA FT Pct. Rebounds Reb. Avg. Assists Steals Blocks	2124 .452 233 519 .409 462 707 .653 1196 35.2 550 207	838 1856 .452 190 510 .373 537 843 .637 1270 41.0 482 185 86	898 2234 .402 217 732 .296 556 817 .681 1377 40.5 481 236	1094 2503 .437 312 858 .364 615 914 .673 1582 40.6 631 276 128	832 2074 .401 219 696 .315 559 838 .667 1362 41.3 490 275	801 1886 .425 194 568 .342 485 742 .654 1279 40.0 449 208 78	844 2010 .420 220 619 .355 481 736 .654 1325 40.2 459 218	858 2056 .417 250 705 .355 477 721 .662 1370 40.3 493 197 111	799 1873 .427 206 570 .361 568 834 .681 1374 40.4 449 214 97	712 1763 .404 180 590 .305 528 794 .665 1278 41.2 371 190 106	676 1591 .425 190 570 .333 566 810 .699 1182 40.8 384 168 91	618 1475 .419 160 482 .332 467 686 .681 911 32.5 323 209	664 1529 .434 180 531 .339 413 622 .664 1028 36.7 384 162 93	653 1591 .410 162 524 .309 417 630 .662 995 33.2 354 199 81	752 1806 .416 212 558 .380 360 543 .663 1111 34.7 380 209	826 2009 .411 225 683 .329 434 620 .700 1148 32.8 434 269 117	838 1967 .426 228 680 .335 488 700 .697 1127 32.2 443 234	73.8 796 1791 .444 244 661 .369 377 568 .664 1079 36.0 479 187	73.9 825 1910 .432 233 626 .372 483 668 .723 1187 37.1 415 212 148	66.7 747 1813 .412 160 508 .315 415 571 .727 1153 37.2 369 184 145

^{*} Led NCAA || ** All-Time NCAA Record

CENTURY EFFORTS

(Record: 123-5)

(1100014: 120 0	,		
Opponent	Result	Score	Year
U.S. International	W	166-101	12/9/89
Troy State	Ŵ	137-70	12/10/96
Montevallo	Ŵ	131-63	2/5/94
Baylor	Ŵ	131-109	2/29/72
Alcorn St.	w	130-68	11/13/09
Texas Southern	w	129-63	12/28/93
Bethune-Cookman	w	128-46	12/4/91
Jackson State	w	126-88	12/29/89
Jackson State	w	124-74	11/22/96
Delaware State	w	123-66	12/11/93
Quincy College	w	123-60	1/2/91
Jackson State	w	123-76	12/21/92
Montevallo	w	122-64	2/25/95
Grambling	w	121-66	12/30/00
Centenary	w	121-94	12/30/00
Missouri	w	120-68	12/2/93
Texas	w	120-89	3/10/91
Loyola-Marymount	w	120-03	3/16/89
Providence	w	118-79	1/23/99
Tulsa	W	118-69	2/25/89
Auburn	W	117-105	1/15/94
Georgia State	W	117-103	3/15/91
Delaware State	w	117-75	12/26/89
Alcorn State	W	116-75	12/20/05
Northwestern (La.) State	W	115-47	12/20/00
Baylor	W	115-47	3/10/90
Mississippi State	w	115-58	2/20/93
Northeastern Illinois	w	114-56	11/16/97
Ole Miss	w	114-93	1/18/92
Louisiana Tech	w	114-97	12/15/90
Northeast Louisiana	w	114-92	12/31/90
Texas A&M	w	114-100	2/21/90
Texas Tech	w	113-86	1/12/91
Texas A&M	W	113-88	1/23/91
Rice	W	113-00	3/4/72
Kansas State	W	112-88	12/1/90
Rice	W	112-87	2/27/88
Northwestern (La.) State	W	111-07	12/4/93
Texas A&M	W	111-70	2/23/91
Rice	W	111-72	2/23/91
Auburn	W	110-92	1/4/91
Oklahoma	W	110-92	11/16/90
UNIGIUIIId	VV	110-00	11/10/30

Opponent	Result	Score	Year
Baylor	L	110-111	3/2/71
Hardin Simmons	W	110-101	1/7/71
Florida State	W	109-92	1/21/91
Rice	W	109-80	3/9/91
Texas	W	109-100	1/25/90
Alabama-Birmingham	W	109-95	1/27/90
Southern Utah	W	109-76	1/24/89
TCU	W	109-99	2/19/74
Bethune-Cookman	W	108-42	12/2/97
LSU	W	108-105 (OT)	3/2/94
Texas A&M	W	108-61	3/8/91
Rice	W	108-72	3/10/89
Alabama State	W	108-65	12/15/82
TCU	W	108-65	2/10/79
TCU	W	108-77	3/5/64
Portland State	W	107-69	11/18/05
Jackson State	W	107-78	11/22/00
Auburn	W	107-83	2/21/98
Vanderbilt	W	107-70	11/14/90
Houston	W	107-79	3/5/89
Pittsburg (Kan.) State	W	107-82	12/10/70
LSU	W	106-92	3/3/92
Baylor	W	106-74	2/26/91
Morgan State	W	106-57	12/13/86
Baylor	W	106-71	3/2/85
Rice	W	106-81	2/9/74
LSU	W	105-81	1/31/95
Kentucky	W	105-88	1/25/92
UNLV	L.	105-112	2/10/91
South Alabama	W	105-90	11/29/89
Texas	W	105-82	2/8/89
Florida State	L	105-112 (OT)	1/18/89
Rice	W	105-79	3/3/73
Auburn	W	104-88	2/24/99
Missouri	W	104-93	12/5/95
Alabama-Birmingham	W	104-72	1/30/91
Rice	W	104-80	3/3/90
Missouri-St. Louis	W	104-78	1/6/73
TCU	W	104-94	3/5/63
Rice	W	104-84	1/30/62
Ole Miss	W	104-72	1953
Alabama State	W	103-48	12/31/97
North Carolina A&T	W	103-49	11/30/95

Opponent	Result	Score	Yea
Jackson State	W	103-87	11/30/94
Tulsa	W	103-84	3/25/94
Texas	W	103-96 (OT)	2/4/90
South Alabama	W	103-71	1/2/89
Kansas	W	103-86	12/6/86
SMU	W	103-96	2/24/73
Rice	W	103-95	2/5/72
Prairie View A&M	W	102-50	12/18/04
Alcorn State	W	102-59	12/28/99
Texas-Arlington	W	102-95	11/22/99
Tennessee	W	102-96	3/6/98
Alabama	W	102-81	2/16/94
Oregon	W	102-75	11/26/89
Eastern New Mexico	W	102-55	12/30/75
Rockhurst	W	102-72	12/9/71
Mississippi State	W	102-71	1953
Northern Arizona	W	101-75	3/12/96
lowa	W	101-92	12/30/94
Tulsa	W	101-87	12/23/92
Kentucky	W	101-94	2/10/93
South Alabama	W	101-82	12/30/91
LSU	W	101-90	1/11/92
South Alabama	W	101-91	12/11/90
Texas	W	101-89	1/10/91
Alcorn State	W	101-55	12/15/87
Sedalia (Mo.) AAB	W	101-73	1940
Maryland-Eastern Shore	W	100-40	1/2/0
Texas A&M	W	100-84	1/20/90
Houston	W	100-89	1/22/90
Texas Tech	W	100-77	2/7/90
North Texas	W	100-77	12/30/98
Louisville	W	100-83	12/9/97
Ole Miss	W	100-87	2/5/98
Ole Miss	W	100-83	3/7/92
Rice	W	100-87	2/2/91
Texas	W	100-76	3/12/89
TCU	W	100-60	2/11/89
Texas A&M	W	100-97 (20T)	2/24/87
TCU	W	100-65	1/17/76
MacMurray (III.)	W	100-66	1/4/75
Western Kentucky	L	100-102	12/3/7
Texas A&M	W	100-89	1/22/72
Oklahoma	L	100-115	1/5/71

LARGEST WINNING MARGINS

ı	LARGEST	SEC	WINNING	MARGINS

Score

115-58

95-59

87-52

Year

2/20/93

1/22/05

2/10/10

Marg	jin	Opponent	Score	Year
1.	82	Bethune-Cookman	128-46	12/4/91
2.	74	at Ozark Athletic Club	81-7	1925-26
3.	68	Northwestern (La.) St.	115-47	12/20/00
	68	Montevallo	131-63	2/5/94
5.	67	Troy State	137-70	12/10/96
6.	66	Bethune-Cookman	108-42	12/2/97
	66	Texas Southern	129-63	12/28/93
	66	Baylor	94-28	1944-45
9.	65	U.S. International	166-101	12/9/89
10.	64	Sedalia AAB	101-37	1945-46
11.	63	Quincy College (PB)	123-60	1/2/92
12.	62	Alcorn St.	130-68	11/13/68
13.	61	Fort Smith High School Facu	lty 69-8	1923-24
14.	60	Maryland-Eastern Shore	100-40	1/2/01
	60	Baylor	90-30	1944-45
16.	59	Texas A&M	80-21	1944-45
17.	58	Northeastern Illinois	114-56	11/16/97
	58	Fort Smith National Guard	64-6	1925-26
LA	RG	EST LOSING MA	RGINS	

110 17	12/20/00	٥.	00	200	0, 02	2/10/10
131-63	2/5/94	4.	34	Mississippi State	98-64	1/21/97
137-70	12/10/96	5.	33	Auburn	75-42	2/11/97
108-42	12/2/97	6.	29	Alabama	87-58	1/20/01
129-63	12/28/93	7.	27	Alabama	88-61	1/6/07
94-28	1944-45	8.	26	LSU	87-61	2/20/08
166-101	12/9/89		26	South Carolina	79-53	1/22/94
101-37	1945-46		26	Ole Miss	87-61	1/5/94
123-60	1/2/92	11.	25	LSU	82-57	1/11/97
130-68	11/13/68	12.	24	Auburn	107-83	2/21/98
ılty 69-8	1923-24		24	LSU	105-81	1/31/95
100-40	1/2/01	14.	23	Ole Miss	69-46	1/5/05
90-30	1944-45		23	Tennessee	77-54	2/5/97
80-21	1944-45	16.	22	Georgia	89-67	3/1/09
114-56	11/16/97		22	Auburn	74-52	2/4/04
64-6	1925-26		22	LSU	86-64	1/27/99
			22	at Ole Miss	85-63	2/27/93
RGINS		20.	21	Alabama	102-81	2/16/94
•	.,		21	at Ole Miss	114-93	1/18/92
Score	Year		21	Mississippi State	99-78	1/15/92
117-66	12/10/73	23.	20	Mississippi State	78-58	1/30/08
79-39	1951-52		20	LSU	72-52	1/20/07
66-28	1938-39		20	Auburn	84-64	2/11/06
76-39	1948-49		20	at Georgia	74-54	1/12/00
92-57	1/18/97		20	Mississippi State	82-62	2/13/99
97-62	1957-58		20	Alabama	73-53	2/26/97
110-76	1/24/70		20	Vanderbilt	91-71	2/12/92
79-46	1/4/11					

Opponent

Auburn

LSU

Mississippi State

Margin

1. 57

2. 36

3. 35

LARGEST SEC LOSING MARGINS

Mar	gın	Opponent	Score	Year
1.	32	at Florida	75-43	1/22/11
2.	31	at Kentucky	101-70	1/23/10
3.	30	at Mississippi St.	84-54	2/8/03
4.	29	vs. LSU (New Orleans, La.)	85-56	3/13/03
5.	25	at Mississippi St.	80-55	1/15/05
	25	at Auburn	101-76	1/6/96
7.	24	at Mississippi St.	84-60	2/14/07
8.	22	vs. Auburn	73-51	1/24/09
	22	at Tennessee	93-71	2/13/08
10.	21	at Alabama	88-67	2/25/09
	21	at Georgia	71-50	1/31/04
	21	at LSU	96-75	1/26/00
	21	at Mississippi State	83-62	2/4/95



Jemal Farmer scored 28 points and added 12 rebounds in Arkansas' 130-68 win over Alcorn St., the Razorbacks' last 100-point game.

75-43

114-82

101-70

108-77

51-20

1/22/11

12/29/86

1/23/10

3/23/08

1929-30

11. 31

Margin

1. 51 2. 40

3. 38 4. 37

7. 34

8. 33

35

35

32

31

31

Opponent at Ole Miss

at Kentucky

at Cincinnati

Cincinnati

at Baylor

at Texas

at Florida


at Kentucky

at Pittsburg State

Pittsburgh (Honolulu, Hawaii)

North Carolina (Raleigh, N.C.)

at Mississippi State Parks Clothiers AAU



Marcus Britt had four steals and two assists in Arkansas' 2009 win over No. 7 Texas, which gave the Razorbacks 21 all-time victories over teams ranked in the top 10.

INDIVIDUAL

Consecutive Games Started

96, Lee Mayberry (11/27/88; 2/23/91)

Most Games Played in a Career 139, Lee Mayberry (89-92)

Consecutive Free Throws Made

48, Rickey Medlock (12/21/74; 3/4/75, 20 games) Consecutive Games with a 3-Point Field Goal 60, Pat Bradley (1997-98) (Also an SEC record)

Most Points in Consecutive Games

82, Martin Terry (35 at TCU, 2/20/73; 47 vs. SMU, 2/24/73)

Double-Doubles in a Career

42, Dean Tolson, 1972-74; 36, Joe Kleine, 1983-85; 34, Derek Hood, 1996-99

Double-Doubles in a Season

18, Derek Hood, 1999; 16, Dean Tolson, 1974; 15, Joe Kleine, 1984; 15, Dean Tolson, 1973

Consecutive Double-Doubles:

9, Dean Tolson, Feb. 2-March 2, 1974; 6, Derek Hood, Feb. 20-March 7, 1999

Triple-Doubles

Alvin Robertson, 23 points, 11 rebounds, 10 assists at Texas, 1/19/84 (W 70-66); Courtney Fortson, 20 points, 10 rebounds, 11 assists vs. North Carolina Central, 12/10/08 (W 98-70)

TEAM

All-Time Record

1,519-853 (.640), 88 seasons

All-Time Conference Record 751-485 (.608)

All-Time SEC Record

165-155 (.516), 20 seasons

All-Time SWC Record 586-330 (.640), 68 seasons

All-Time Conference Tournament Record 43-29 (.597)

All-Time SEC Tournament Record 20-19 (.513)

All-Time SWC Tournament Record 23-10 (.697)

All-Time NCAA Tournament Record 40-29 (.578) All-Time Record as a Ranked Team

378-101 (.789): 169-12 at home (.934); 103-48 away (.682); 106-41 at neutral sites (.721)

All-Time Record as a Top 10 Ranked Team 190-43 (.815): 80-4 at home (.952); 47-21

away (.691); 63-18 at neutral sites (.778) All-Time Record as a Top Five Team

113-24 (.825): 52-1 at home (.981); 28-15 away (.651); 33-8 at neutral sites (.805)

All-Time Record as the No. 1-Ranked Team

16-4 (.800): 8-0 at home (1.000); 6-2 away (.750); 2-2 at neutral sites (.500)

All-Time Record vs. Ranked Teams

82-112 (.423): 40-22 at home (.645); 11-46 away (.193); 31-44 at neutral sites (.413)

All-Time Record vs. Top 10 Teams

21-43 (.328): 14-5 at home (.737); 2-18 away (.182); 5-20 at neutral sites (.200) All-Time Record vs. Top Five Teams

14-31 (.311): 7-4 at home (.636); 1-12

away (.077); 6-15 at neutral sites (.286) All-Time Record vs. No. 1-Ranked Teams

1-7 (.125): 0-1 at home (.000); 0-2 away (.000); 1-4 at neutral sites (.200)

All-Time Record in Top 25 Match-ups (both teams ranked)

38-39 (.494): 13-4 at home (.765); 3-13 away (.188); 22-22 at neutral sites (.500)

Barnhill Arena

313-103 (.752)

Bud Walton Arena

237-62 (.793)

All-Time Record at Little Rock/North Little Rock, Ark.

81-24 (.771)

All-Time Record at Pine Bluff, Ark. 28-2 (.933)

Consecutive Winning Seasons 26 (1924-49)

Consecutive Non-Losing Seasons 28 (1924-51)

Consecutive Season-Opening Wins 25 (1924-48)

Longest Winning Streak

31 Games (1927-29) Consecutive Conference Wins 21 (1926-29) **Consecutive Conference Losses**

9 (1970-71)

Fewest Wins

5 (69-70, 70-71)

Fewest Losses

1 (27-28, 28-29)

Fewest Points 519 (16 games 1926-27)

643 (20 games or more 1929-30)

Greatest Scoring Margin

19.2 (90-91)

Lowest Scoring Average

28.0 (29-30, 643 in 23 games)

Worst Winning Percentage .192 (5 wins 21 losses, 1970-71)

Most Points Allowed

3115 (1994-95; 39 games)

Fewest Points Allowed

374 (16 games; 1926-27) 448 (20 games or more 1925-26)

Longest Losing Streak

10 games (1970-71)

Fewest Personal Fouls 434 (1965-66)

Fewest Rebounds

862 (1981-82)

Smallest Victory Margin

66 one-point games (Last game 77-76 (OT) vs. No. 22 Kentucky, 2/23/11)

Smallest Defeat Margin

62 one-point games (Last game 60-59 vs. Georgia, 2/2/11)

Most Points in a Loss

110 vs. Baylor 111 OT. 3/2/71

All-Time Overtime Record

41-32, .562 (5-2 in 2 OT; 0-1 in 3OT)

Last OT Game

Arkansas 77, No. 22 Kentucky 76, 2/23/11

Last 2 OT Game

Arkansas 100, Texas A&M 97, 2/24/87

Last 3 OT Game

Houston 90, Arkansas 84, 2/9/80

Most OT Games in a Season

5 in 1985-86 (3 wins, 2 losses)

Most Points on Opponent Floor

117 (Arkansas 117, Auburn 105, 1/15/94)

Most Points Neutral Floor

120 (Arkansas 120, Texas 89, 3/10/91; Arkansas 120, Loyola-Marymount 101, 3/16/89)

Most Points 1st Half

78 vs. US International, 12/9/89

Most Points 2nd Half

88 vs. US International, 12/9/89

Most Points in OT

19 vs. LSU, 3/3/92; Arkansas 106, LSU 92

Fewest Points, Both Teams

28 (SMU 17, Arkansas 11 in 1923)

Fewest Points Allowed

6 (Arkansas 64, Fort Smith National Guard 6 in 1925)

Modern Record for Fewest Points Allowed (since 1935)

14 (Arkansas 39, Baylor 14 in 1936)

Fewest Turnovers

4 vs. South Carolina, 3/8/07; at Miss. State, 1/7/06; vs. Texas, 2/2/80

Arkansas in the Post-Season

NCAA Tournament Results (40-29, .580) 1991 SOUTHEAST REGIONAL

(30 NCAA Tournament bids [29 appearances] - ties for ninth-most in the nation)*

2008 EAST REGIONAL

1st rnd: Arkansas 86, Indiana 72 2nd rnd: North Carolina 108, Arkansas 77

2007 EAST REGIONAL

1st rnd: Southern California 77, Arkansas 60

2006 OAKLAND REGIONAL

1st rnd: Bucknell 59, Arkansas 55

2001 WEST REGIONAL

1st rnd: Georgetown 63, Arkansas 61

2000 SOUTH REGIONAL

1st rnd: Miami (Fla.) 75, Arkansas 71

1999 WEST REGIONAL

1st rnd: Arkansas 94, Siena 80 2nd rnd: Iowa 82, Arkansas 72

1998 WEST REGIONAL

1st rnd: Arkansas 74. Nebraska 65 2nd rnd: Utah 69, Arkansas 65

1996 EAST REGIONAL

1st rnd: Arkansas 86, Penn State 80 2nd rnd: Arkansas 65, Marquette 56 Regional semifinal (Sweet 16) Massachusetts 79, Arkansas 63

1995 MIDWEST REGIONAL

1st rnd: Arkansas 79, Texas Southern 78 2nd rnd: Arkansas 96, Syracuse 94 (OT) Regional semifinal (Sweet 16) Arkansas 96, Memphis 91 (OT) Regional Final (Elite Eight) Arkansas 68, Virginia 61

FINAL FOUR

Semifinal

Arkansas 75, North Carolina 68 Championship game UCLA 89. Arkansas 78 National Runner-Up

1994 MIDWEST REGIONAL

1st rnd: Arkansas 94, North Carolina A&T 79 2nd rnd: Arkansas 85, Georgetown 73 Regional semifinal (Sweet 16) Arkansas 103, Tulsa 84 Regional final (Elite Eight) Arkansas 76, Michigan 68

FINAL FOUR

Semifinal

Arkansas 91, Arizona 82 Championship game Arkansas 76, Duke 72 **National Champion**

1993 EAST REGIONAL

1st rnd: Arkansas 94, Holy Cross 64 2nd rnd: Arkansas 80, St. John's 74 Regional semifinal (Sweet 16) North Carolina 80, Arkansas 74

1992 MIDWEST REGIONAL

1st rnd: Arkansas 80, Murray State 60 2nd rnd: Memphis State 82, Arkansas 80

1st rnd: Arkansas 117, Georgia State 76 2nd rnd: Arkansas 97, Arizona State 90 Regional semifinal (Sweet 16) Arkansas 93, Alabama 70 Regional final (Elite Eight) Kansas 93, Arkansas 81

1990 MIDWEST REGIONAL

1st rnd: Arkansas 68, Princeton 64 2nd rnd: Arkansas 86, Dayton 84 Regional semifinal (Sweet 16) Arkansas 96, North Carolina 73 Regional final (Elite Eight) Arkansas 88, Texas 85

FINAL FOUR

Semifinal

Duke 97, Arkansas 83

1989 MIDWEST REGIONAL

1st rnd: Arkansas 120, Loyola-Marymount 101 2nd rnd: Louisville 93, Arkansas 74

1988 SOUTHEAST REGIONAL

1st rnd: Villanova 82, Arkansas 74

1985 WEST REGIONAL

1st rnd: Arkansas 63, Iowa 54 2nd rnd: St. John's 68, Arkansas 65

1984 EAST REGIONAL

2nd rnd: Virginia 53, Arkansas 51 (OT)

1983 MIDEAST REGIONAL

2nd rnd: Arkansas 78, Purdue 68 Regional semifinal (Sweet 16) Louisville 65, Arkansas 63

1982 MIDWEST REGIONAL

2nd rnd: Kansas State 65, Arkansas 64

1981 MIDWEST REGIONAL

1st rnd: Arkansas 73, Mercer 67 2nd rnd: Arkansas 74, Louisville 73 Regional semifinal (Sweet 16) LSU 72, Arkansas 56

1980 MIDWEST REGIONAL

1st rnd: Kansas State 71, Arkansas 53

1979 MIDWEST REGIONAL

2nd rnd: Arkansas 74, Weber State 63 Regional semifinal (Sweet 16) Arkansas 73, Louisville 62 Regional final (Elite Eight) Indiana State 73, Arkansas 71

1978 FAR WEST REGIONAL

1st rnd: Arkansas 73, Weber State 52 Regional semifinal (Sweet 16) Arkansas 74, UCLA 70 Regional final (Elite Eight) Arkansas 61, California St.-Fullerton 58

FINAL FOUR

Semifinal

Kentucky 64, Arkansas 59 Third-place game Arkansas 71, Notre Dame 69

1977 MIDWEST REGIONAL

1st rnd: Wake Forest 86, Arkansas 80

1958 WEST REGIONAL

Regional final (Elite Eight) Oklahoma State 65, Arkansas 40 Regional consolation Cincinnati 97, Arkansas 62

1949 WESTERN REGIONAL

Regional final (Elite Eight) Oregon State 56, Arkansas 38 Regional consolation Arkansas 64, Wyoming 40

1945 WESTERN REGIONAL

Regional final (Elite Eight) Arkansas 79, Oregon 76 FINAL FOUR

Oklahoma A&M 68, Arkansas 41

1941 WESTERN REGIONAL

Regional final (Elite Eight) Arkansas 52, Wyoming 40

FINAL FOUR

Semifinal

Washington State 64, Arkansas 53

* Arkansas received a bid in 1944 but was unable to participate due to an automobile accident prior to the tournament.

National Invitation Tournament Results (4-3, .571)

at Arkansas 101, Northern Arizona 75 at Arkansas 76, Pittsburgh 71 (2nd round) at Arkansas 86, Nevada-Las Vegas 73 (quarterfinals) FINAL FOUR (New York, N.Y.) Michigan 77, Arkansas 62 (semifinals) Connecticut 74, Arkansas 64 (3rd place)

at Arkansas 67, Arkansas St. 64 (OT) at Nebraska 78, Arkansas 71 (2nd round)

Preseason NIT Results (4-2, .667)

at Arkansas 64. Maine 47 2002 Wake Forest 76, at Arkansas 71

at Arkansas 107, Vanderbilt 70 at Arkansas 110, Oklahoma 88 FINAL FOUR (New York, N.Y.) Arkansas 98, Duke 88 (semifinals) Arizona 89, Arkansas 77 (finals)



The 1994 NCAA National Championship team led by head coach Nolan Richardson

ARKANSAS NCAA TOURNAMENT RECORDS

INDIVIDUAL RECORDS

Most Points

(single game) 34, Mario Credit vs. Lovola-

Marymount, March 16, 1989

291, Corliss Williamson (1993-95) (career)

(15 games)

Field Goals Made

(single game) 14, Mario Credit vs. Loyola-Marymount, March 16, 1989 (21 attempts)

14, Todd Day vs. Alabama, March 21, 1991 (24 attempts)

(career) 123, Corliss Williamson (1993-95)

(207 attempts; 15 games)

Field Goals Attempted

(single game) 24, Todd Day vs. Alabama,

March 21, 1989 (14 made) 24, Corliss Williamson vs. Duke, April 4, 1994 (10 made)

207, Corliss Williamson (1993-95) (career) (123 made; 15 games)

Field Goal Percentage (min 8 attempts)

(single game) 1.000, Steve Schall vs. Weber State. March 11, 1979 (9-9)

Free Throws Attempted

(single game) 14, Sidney Moncrief vs. Louisville,

March 15, 1979 (13 made) 14, Darrell Walker vs. Purdue,

March 19, 1983 (7 made) 82, Corliss Williamson (1993-95) (career)

(57 made; 15 games)

Free Throws Made

(single game) 13, Sidney Moncrief vs. Louisville,

March 15, 1979 (14 attempts)

57, Corliss Williamson (1993-95) (career)

(82 attempts; 15 games)

Free Throw Percentage (min 8 attempts)

(single game) 1.000, Scott Hastings (8-8) vs. Louisville,

March 14, 1981

.901. Darrell Hawkins, 20-22 (career)

(1989-90, '91-92) (9 games)

Assists

(single game) 12, Keith Wilson vs. Loyola-Marymount,

March 16, 1989

69, Lee Mayberry (1989-92) (career)

(13 games)

Steals

(single game) 8, Alvin Robertson vs. Purdue,

March 19, 1983

8, Alvin Robertson vs. Virginia,

March 18, 1984

31, Lee Mayberry (1989-92) (career)

(13 games)

Blocks

(single game) 5, Corliss Williamson vs. Tulsa,

March 25, 1994

23, Oliver Miller (1989-92) (13 games) (career)

Turnovers

(single game) 10, Jim Counce vs. Wake Forest, March 12, 1977



Steve Schall was a school-record 9-of-9 shooting from the floor against Weber State in 1979.

Minutes Played

(single game) 45, Joe Kleine and Alvin Robertson vs.

Virginia, March 18, 1984 483, Corliss Williamson (1993-95) (career)

(15 games)

TEAM RECORDS

Points

120, vs. Loyola-Marymount, (most) March 16, 1989

(least) 38, vs. Oregon State, 1949

Field Goals Attempted

98, vs. Louisville, March 18, 1989 (most) (35 made)

42, vs. Virginia, March 18, 1984 (least) (20 made)

Field Goals Made

47, vs. Loyola-Marymount, (most) March 16, 1989 (81 attempts) (least) 13, vs. Oregon State,

March 18, 1949 (63 attempts)

Field Goal Percentage

.680, vs. Wake Forest, March 12, 1977 (high)

(low) .206, vs. Oregon State, March 18, 1949 (13-63)

Free Throws Made

31, vs. Georgia State, March 15, 1991 (most) (42 attempts)

(least) 3, vs. Cal State-Fullerton, March 18, 1978 (6 attempts)

Free Throws Attempted

(most) 42, vs. Georgia State, March 15, 1991 (31 made)

6, vs. Cal State-Fullerton, March 18, 1978 (least) (3 made)

Free Throw Percentage (min 10 attempts)

.905, vs. Nebraska, March 12, 1998 (high) (19-21)(low) .425, vs. Mercer, March 12, 1981 (19-40)

Assists			
(most)	32, vs. Georgia State, March 15, 1991		
(least)	3, vs. Villanova, March 18, 1988		
Steals			
(most)	18, vs. Holy Cross, March 18, 1993		
(least)	0, vs. Indiana State, March 17, 1979		
Blocks			
(most)	8, vs. Georgia State, March 15, 1991		
(least)	0, twice		
Turnovers			
(most)	25, vs. Massachusetts, March 21, 1996		
(least)	7, vs. St. John's, March 20, 1993		

OPPONENT SINGLE-GAME TEAM RECORDS

Points	
(most)	108, vs. N. Carolina, March 23, 2008
(least)	40, vs. Wyoming, 1941

Field Goals Attempted

98, vs. Loyola-Marymount, (most) March 16, 1989 (35 made) (least) 39, vs. St. John's, March 16, 1985 (23 made)

Field Goals Made

44, vs. N. Carolina, March 23, 2008 (most) (65 attempts) (least) 15, vs. Marquette, March 21, 1996

(56 attempts)

Field Goal Percentage

(high) .677, vs. N. Carolina, March 23, 2008 (low) .268, vs. Marquette, March 16, 1996

Free Throws Made

(most) 2, vs. UCLA, March 16, 1978 (least) (8 attempts)

(15-56)

Free Throws Attempted

39, vs. Duke, March 31, 1990 (most) (28 made) 5, vs. Virginia, March 18, 1984 (least) (3 made)

Free Throw Percentage

.920, vs. Southern California, (high) March 16, 2007 (23-25) .250, vs. UCLA, March 16, 1978 (2-8) (low)

Assists (most)

28, vs. Louisville, March 18, 1989; North Carolina, March 23, 2008 7, vs. Utah, March 14, 1998 (least)

Steals (most)

16, vs. North Carolina A&T, March 18, 1994 (least) 0, several times

Blocks

8, vs. Louisville, March 14, 1981 (most) (least) 0. several times

Turnovers

32, vs. Georgia St., March 15, 1991 (most) (least) 7, vs. Indiana State, March 17, 1979; North Carolina, March 23, 2008

ALL-TIME SERIES
STANDINGS

Alabama 28-24 Alabama 28-24 Alabama Stare 7-0 Alaska-Anchorage 1-0 Alcorn State 4-0 Albright (Pa.) 0-1 American University (PR) 0-1 Appalachian St. 1-1 Arizona 6-2 Arizona State 1-0 Arkansas State 5-0 Arkansas Tech 1-0 Auburn 26-16 Austin Peay 2-0 Baylor 94-47 Baylor 94-47 Baylor 94-47 Bethune-Cookman 3-0 Biscayne 1-0 Biscayne 1-0 Brigham Young 0-1 Butler 0-1 California Cookman 1-0 Biscayne 1-0 California Hayward 1-0 California Hayward 1-0 California Hayward 1-0 Central Florida 1-0 Central Michigan 1-0	STANDINGS	
Alabama-Birmingham 2.2 Alabama State 7.0 Alaska-Anchorage 1.0 Alcorn State 4.0 Albright (Pa.) 0.1 American University (PR) 0.1 American University (PR) 0.1 Arzona 6.2 Arizona State 1.0 Arkansas State 5.0 Arkansas Tech 1.0 Auburn 26.16 Austin Peay 2.0 Baylor 94.47 Bethuer 1.0 Baylor 94.47 Bethuer 1.0 Biscayne 1.0 Biscayne 1.0 Biscayne 1.0 Biscayne 1.0 Biscayne 1.0 Birjam Young 0.1 Butter 0.1 California Hayward 1.0 California Hayward 1.0 California Hayward 1.0 Canistius (M.Y.) 0.1 Central Michigan 1.0	Air Force	1-1
Alaska-Anchorage 1-0 Alaska-Anchorage 1-0 Alcorn State 4-0 Albright (Pa.) 0-1 American University (PR) 0-1 Appalachian St. 1-1 Arizona 6-2 Arizona State 1-0 Arkansas Tech 1-0 Auburn 26-16 Austin Peay 2-0 Baylor 94-47 Bethune-Cookman 3-0 Biscayne 1-0 Bucknell 0-1 Bucknell 0-1 Butler 0-1 California Davis 1-0 California Haryword 1-0 California Govic 1-0 California Govic 1-0 <		
Alaska-Anchorage 1.0 Alcorn State 4.0 Albright (Pa.) 0-1 American University (PR) 0-1 American University (PR) 0-1 American University (PR) 0-1 Appalachian St. 1-1 Arizona 6-2 Arkansas State 1-0 Arkansas Tech 1-0 Auburn 26-16 Auburn 26-16 Austin Peay 2-0 Baptist College 1-0 Barylor 94-47 Bethune-Cookman 3-0 Bissayne 1-0 Boise State 1-0 Brigham Young 0-1 Butler 0-1 California 1-0 California 1-0 California Davis 1-0 California Hayward 1-0 Canistius (N.Y.) 0-1 Central Arkansas 4-0 Central Missouri State 3-0 Central Missouri State 3-0 Ce		
Albright (Pa.) 0-1 American University (PR) 0-1 American University (PR) 0-1 Arziona State 1-0 Arkansas State 5-0 Arkansas Tech 1-0 Aubturn 26-16 Austin Peay 2-0 Baptist College 1-0 Baylor 94-47 Bethune-Cookman 3-0 Biscayne 1-0 Biscayne 1-0 Bucknell 0-1 Buther 0-1 California-Davis 1-0 Buther 0-1 California-Davis 1-0 California-Bayward 1-0 California Hayward 1-0 California Hayward 1-0 California Hayward 1-0 Canisius (N.Y.) 0-1 Central Michigan 1-0 Central Missouri College 1-0 Central Missouri State 2-0 Charianta 1-0 Chicago State 1-0		
American University (PR) 0-1 Appalachian St. 1-1 Arizona 6-2 Arizona State 1-0 Arkansas State 1-0 Arkansas State 1-0 Arkansas State 1-0 Arkansas Tech 1-0 Auburn 26-16 Austin Peay 2-0 Baptist College 1-0 Baylor 94-47 Beylor 94-47 Bethune-Cookman 3-0 Biscayne 1-0 Boise State 1-0 Brigham Young 0-1 Bucknell 0-1 Butler 0-1 Galifornia 1-0 California 1-0 California Hayward 1-0 California Hayward 1-0 Canisius (N.Y.) 0-1 Central Miscouri College 1-0 Central Miscouri Sollege 1-0 Central Miscouri Sollege 1-0 Central Miscouri Sollege 1-0 Central Miscouri Sollege 1-0 Central Miscouri State 1-0 Cinciano 1-0 Central Miscouri Sollege 1-		
Appalachian St. 1-1 Arizona 6-2 Arizona State 1-0 Arkansas State 5-0 Arkansas Tech 1-0 Auburn 26-16 Austin Peay 2-0 Baptist College 1-0 Baylor 94-47 Bethune-Cookman 3-0 Biscayne 1-0 Boise State 1-0 Brigham Young 0-1 Bucknell 0-1 Butler 0-1 California 1-0 California Bucknell 1-0 California Coult 1-0 California Hayward 1-0 Canisius (N.Y.) 0-1 Central Michigan 1-0 Central Michigan 1-0 Central Missouri College 1-0 Central Missouri State 2-0 Central Oklahoma State 2-0 Central Oklahoma State 2-0 Cincinati 1-3 City College, N.Y 2-0 Celemson	•	
Arizona State 1-0 Arkansas Tech 1-0 Auburn 26-16 Austin Peay 2-0 Baptist College 1-0 Baylor 94-47 Bethune-Cookman 3-0 Biscayne 1-0 Brigham Young 0-1 Bucknell 0-1 Butter 0-1 California-Davis 1-0 California-Davis 1-0 California-Hayward 1-0 California-Hayward 1-0 California Hayward 1-0 California 1-0		
Arkansas State 5-0 Arkansas Tech 1-0 Auburn 26-16 Auburn 20 Baptist College 1-0 Baylor 94-47 Besthune-Cookman 3-0 Biscayne 1-0 Boise State 1-0 Butler 0-1 California 1-0 California-Davis 1-0 California-Davis 1-0 California-Hayward 1-0 Canistus (N.Y.) 0-1 Central Arkansas 4-0 Central Miscouri College 1-0 Central Missouri College 1-0 Central Missouri State 2-0 Central Missouri State 2-0 Central Oklahoma State 2-0 Central Oklahoma State 2-0 College of State 1-0 Cincinanti 1-3 Ciry College, N.Y 2-0 Celemson 1-0 College of Charleston 1-0 College of Charleston 1-0 </td <td></td> <td></td>		
Arkansas Tech 1.0 Aubturn 26-16 Austir Peay 2.0 Baptist College 1.0 Baylor 94.47 Bethune-Cookman 3.0 Biscayne 1.0 Brigham Young 0.1 Bucknell 0.1 Buther 0.1 California 1.0 California-Davis 1.0 California Hayward 1.0 Canisius (N.Y.) 0.1 Central Arkansas 4.0 Central Michigan 1.0 Central Missouri College 1.0 Central Missouri State 2.0 Central Missouri State 2.0 Central Missouri State 2.0 Cincinati 1.3 City College, N.Y 2.0 Cincinati 1.3 City College, N.Y 2.0 Cellege of Charleston 1.0 College of Charleston 1.0 College of Charleston 1.0 College of Charleston 1.0 <td></td> <td></td>		
Austin Peay 2.0 Baptist College 1.0 Baylor 94.47 Bethune-Cookman 3-0 Biscayne 1-0 Brigham Young 0-1 Butkenell 0-1 Butker 0-1 Butker 0-1 Butter 0-1 Butter 0-1 California 1-0 California Davis 1-0 California-Davis 1-0 California Hayward 1-0 Canisius (N.Y.) 0-1 Central Arkansas 4-0 Central Missouri College 1-0 Central Missouri College 1-0 Central Missouri State 2-0 Chicago State 1-0 Chicago State 1-0 Chicago State 1-0 Chicago State 1-0		
Baylor 94.47 Baylor 94.47 Bethune-Cookman 3-0 Biscayne 1-0 Boise State 1-0 Brigham Young 0-1 Butler 0-1 California 1-0 California Davis 1-0 California Davis 1-0 Cal State-Fullerton 1-0 California Hayward 1-0 Canisius (N.Y.) 0-1 Central Misaward 1-0 Central Michigan 1-0 Central Michigan 1-0 Central Missouri College 1-0 Central Missouri State 2-0 Central Oklahoma State 2-0 Cincinati 1-3 City College, N.Y 2-0 Clemson 1-0 Cicastal Carolina 2-0 College of Charleston 1-0 College of Charleston 1-0 College of Charleston 1-0 College of Charleston 1-0 Culwer-Stockton (Mo.) 1-0 </td <td></td> <td></td>		
Bethune-Cookman 3-0 Biscayne 1-0 Biscayne 1-0 Brigham Young 0-1 Brigham Young 0-1 Bucknell 0-1 Butler 0-1 California 1-0 California Davis 1-0 California-Davis 1-0 California Hayward 1-0 Canisius (N.Y.) 0-1 Central Missouri College 1-0 Central Missouri College 1-0 Central Missouri State 3-0 Central Missouri State 3-0 Central Missouri State 3-0 Central Oklahoma State 2-0 Chaminade 1-0 Chicago State 1-0 Cincinnati 1-3 City College, N.Y 2-0 Clemson 1-0 College of Charleston 1-0 College of Ozarks 3-0 Connecticut 0-2 Cornell 0-1 Creighton 1-1		
Biscayne 1-0 Boise State 1-0 Brigham Young 0-1 Butler 0-1 California 1-0 California Davis 1-0 California Hayward 1-0 Calriornia Hayward 1-0 Canisius (N.Y.) 0-1 Central Arkansas 4-0 Central Plorida 1-0 Central Missouri College 1-0 Central Missouri State 3-0 Central Missouri State 2-0 Central Missouri State 2-0 Chaminade 1-0 Chicago State 1-0 Cincinanti 1-3 City College, N.Y 2-0 Clemson 1-0 College of Charleston 1-0 College of Charleston 1-0 College of Charleston 1-0 College of Charleston 1-0 Culver-Stockton (Mo.) 1-0 Deyron 1-0 Depard 0-1 Currell 0-1	•	-
Boise State 1.0 Brigham Young 0.1 Burknell 0.1 Butter 0.1 California 1.0 California-Davis 1.0 Cal State-Fullerton 1.0 California Hayward 1.0 Canisius (N.Y.) 0.1 Central Arkansas 4.0 Central Michigan 1.0 Central Missouri College 1.0 Central Missouri State 2.0 Central Missouri State 2.0 Chaminade 1.0 Chicago State 1.0 Cincinnati 1.3 City College, N.Y 2.0 Cellege of Charleston 1.0 College of Darks 3.0 Connecticut 0.2 Cornell 0.1 Creighton 1.1 Creighton 1.0 Connecticut 0.2 Cornell 0.1 Creighton 1.0 Delaware State 4.0 Derwer University <td></td> <td></td>		
Bucknell Butler	· ·	
Butler 0-1 California 1-0 California Davis 1-0 Cal State-Fullerton 1-0 Cal State-Fullerton 1-0 California Hayward 1-0 Central Arkansas 4-0 Central Michigan 1-0 Central Michigan 1-0 Central Missouri College 1-0 Central Missouri State 2-0 Central Okiahoma State 2-0 Chaminade 1-0 Cincinati 1-3 City College, N.Y 2-0 Clemson 1-0 Constal Carolina 2-0 College of Charleston 1-0 College of Carks 3-0 Connecticut 0-2 Cornell 0-1 Creighton 1-1 Culver-Stockton (Mo.) 1-0 Devare University 1-0 Devare University 1-0 Devar University 1-0 Devar University 1-0 Druxy College 10-1	• •	
California-Davis 1.0 Cal State-Fullerton 1.0 California Hayward 1.0 Canisius (N.Y.) 0.1 Central Canisius (N.Y.) 0.1 Central Arkansas 4.0 Central Michigan 1.0 Central Missouri College 1.0 Central Missouri State 3.0 Central Oklahoma State 2.0 Chaminade 1.0 Chicago State 1.0 Cincianati 1.3 City College, N.Y 2.0 Clemson 1.0 College of Charleston 1.0 College of Charleston 1.0 College of Charleston 1.0 College of Charleston 1.0 Culver-Stockton (Mo.) 1.0 Dayton 1.0 Derorell 0.1 Creighton 1.1 Culver-Stockton (Mo.) 1.0 Denver University 1.0 Denver University 1.0 Derawal 0.1 Druy College		
Cal State-Fullerton 1-0 California Hayward 1-0 Calristius (N.Y.) 0-1 Central Arkansas 4-0 Central Arkansas 4-0 Central Missouri College 1-0 Central Missouri State 2-0 Central Missouri State 2-0 Central Oklahoma State 2-0 Chaminade 1-0 Chicago State 1-0 Cincinanati 1-3 Ciry College, N.Y 2-0 Clemson 1-0 Coastal Carolina 2-0 College of Charleston 1-0 College of Charleston 1-0 College of Cozarks 3-0 Connecticut 0-2 Cornell 0-1 Creighton 1-1 Culver-Stockton (Mo.) 1-0 Deyon 1-0 Denver University 1-0 Derwer University 1-0 Derwer University 1-0 Derwer University 1-0 Derwer University		
California Hayward 1.0 Canisius (N,Y.) 0.1 Centeral Arkansas 4.0 Central Florida 1.0 Central Michigan 1.0 Central Missouri College 1.0 Central Missouri State 3.0 Central Oklahoma State 2.0 Chaminade 1.0 Chicago State 1.0 Cincinati 1.3 City College, N.Y 2.0 Cellemson 1.0 College of Charleston 1.0 College of Ozarks 3.0 College of Ozarks 3.0 Connecticut 0.2 Cornell 0.1 Creighton 1.1 Creighton 1.0 Creighton 1.0 Culver-Stockton (Mo.) 1.0 Denver University 1.0 Denver University 1.0 Derver University 1.0 Derver University 1.0 Derver University 1.0 Derver University 1.0		
Centenary 21.4 Central Arkansas 4-0 Central Plorida 1-0 Central Missouri College 1-0 Central Missouri State 2-0 Central Missouri State 2-0 Central Oklahoma State 2-0 Chaminade 1-0 Chicago State 1-0 Cincinanati 1-3 City College, N.Y 2-0 Clemson 1-0 College of Charleston 1-0 College of Darks 3-0 Connecticut 0-2 Cornell 0-1 Cromell 0-1 Cromell 0-1 Cury Cornell 0-1 De Jack Cornell	California Hayward	1-0
Central Arkansas 4-0 Central Michigan 1-0 Central Missouri College 1-0 Central Missouri State 3-0 Central Missouri State 2-0 Central Oklahoma State 1-0 Chicago State 1-0 Cincinnati 1-3 City College, N.Y 2-0 Clemson 1-0 Coastal Carolina 2-0 College of Charleston 1-0 College of Carks 3-0 Connecticut 0-2 Cornell 0-1 Creighton 1-1 Culver-Stockton (Mo.) 1-0 Dayton 1-0 Delaware State 4-0 Denver University 1-0 Deraul 0-1 Druke 2-1 East Central Oklahoma 3-0 Easter Michigan 1-0 Easter Michigan 1-0 East New Mexico 1-0 East New Mexico 1-0 East New Mexico 1-0 <t< td=""><td></td><td></td></t<>		
Central Florida 1.0 Central Michigan 1.0 Central Missouri State 3-0 Central Oklahoma State 2.0 Chaminade 1.0 Cincianati 1.3 City College, N.Y 2.0 Clemson 1.0 College of Clarisston 1.0 College of Carks 3.0 College of Carks 3.0 College of Carks 3.0 Connecticut 0.2 Cornell 0-1 Creighton 1.1 Culver-Stockton (Mo.) 1.0 Delayron 1.0 Denver University 1.0 Deraware State 4.0 Derru College 10-1 Druke 2.1 East Central Oklahoma 3.0 Eastern Kentucky 1.0 Eastern Michigan 1.0 East Tennessee State 1.1 Florida 10-14 Florida State 1.1 Florida State 1.1 <t< td=""><td>•</td><td></td></t<>	•	
Central Missouri College 1-0 Central Missouri State 2-0 Central Oklahoma State 1-0 Chaminade 1-0 Chicago State 1-0 Cincinnati 1-3 City College, N.Y 2-0 Clemson 1-0 Coastal Carolina 2-0 College of Charleston 1-0 College of Charleston 1-0 College of Charleston 1-0 Comnecticut 0-2 Cornell 0-1 Currell 0-1 Currell 0-1 Dayton 1-0 Delaware State 4-0 Denver University 1-0 Delaware State 1-0 Drake 1-0 Drury College 10-1 Druke 2-1 East Central Oklahoma 3-0 Eastern Kentucky 1-0 Eastern Kentucky 1-0 East New Mexico 1-0 East New Mexico 1-0 East N	Central Florida	1-0
Central Missouri State 3-0 Central Oklahoma State 2-0 Chaminade 1-0 Chicago State 1-0 Cincinnati 1-3 City College, N.Y 2-0 Clelemson 1-0 Coastal Carolina 2-0 College of Charleston 1-0 College of Ozarks 3-0 Connecticut 0-2 Cornell 0-1 Creighton 1-1 Creighton 1-0 Dayton 1-0 Delaware State 4-0 Denver University 1-0 Denver University 1-0 Denver University 1-0 Druy College 10-1 Druy College 10-1 Druy College 10-1 Duke 2-1 Easter Mentucky 1-0 Easter Michigan 1-0 Easter Michigan 1-0 Easter Michigan 1-0 Elorida 10-14 Florida State	•	
Chaminade 1-0 Chicago State 1-0 Chicago State 1-0 Cincinanati 1-3 City College, N.Y 2-0 Clemson 1-0 Coastal Carolina 2-0 College of Charleston 1-0 College of Ozarks 3-0 Cornell 0-1 Cromell 0-1 Cromell 0-1 Curey Stockton (Mo.) 1-0 Dayton 1-0 Dayton 1-0 Denver University 1-0 Denver University 1-0 Deraul 0-1 Drake 1-0 Druke 2-1 Duke 2-1 East Central Oklahoma 3-0 Eastern Kentucky 1-0 East New Mexico 1-0 East New Mexico 1-0 East New Mexico 1-0 East New Mexico 1-0 East Tennessee State 1-1 Florida Suff Coast 1-0 </td <td></td> <td></td>		
Chicago State 1.0 Cincinnati 1.3 City College, N.Y 2.0 Clemson 1.0 Coastal Carolina 2.0 College of Charleston 1.0 College of Carkes 3-0 Connecticut 0.2 Cornell 0-1 Creighton 1-1 Culver-Stockton (Mo.) 1-0 Dayton 1-0 Delaware State 4-0 Benever University 1-0 DePaul 0-1 Druke 1-0 Druy College 10-1 Duke 2-1 Easter Mentucky 1-0 Easter Mentucky 1-0 Easter Mentucky 1-0 Easter Mentucky 1-0 Easter Michigan 1-0 East New Mexico 1-0 East New Mexico 1-0 East Porida Gulf Coast 1-1 Florida Sulf Coast 1-1 Florida State 1-1 Fordham 1		
Cincinnati 1.3 City College, N.Y 2.0 Clemson 1-0 Coastal Carolina 2.0 College of Charleston 1-0 College of Ozarks 3-0 Connecticut 0-2 Cornell 0-1 Creighton 1-1 Creighton 1-0 Dayton 1-0 Denver University 1-0 Denver University 1-0 Dernate 1-0 Druy College 10-1 Druke 2-1 Easter Mentucky 1-0 Easter Michigan 1-0 Easter Michigan 1-0 East Tennessee State 1-1 Florida 10-14 Florida Gulf Coast 1-0 Florida Gulf Coast 1-0 Florida State 1-1 Fordham 1-1 Feorgia State 2-0 Georgia State 2-0 Georgia State 2-0 Georgia State 2-0		
Clemson 1.0 Coastal Carolina 2.0 Coallege of Charleston 1-0 College of Charleston 3-0 Connecticut 0-2 Cornell 0-1 Creighton 1-1 Culver-Stockton (Mo.) 1-0 Dayton 1-0 Delaware State 4-0 Denver University 1-0 DePaul 0-1 Drake 1-0 Drury College 10-1 Duke 2-1 East Central Oklahoma 3-0 Eastern Michigan 1-0 Eastern Michigan 1-0 East New Mexico 1-0 East Tennessee State 1-1 Florida 10-14 Florida State 1-0 Florida State 1-0 Florida State 1-1 Fordham 1-1 Fresso State 1-0 Georgia State 2-0 Georgia State 2-0 Georgia Tech 1-3		
Coastal Carolina 2.0 College of Charleston 1.0 College of Charleston 3.0 College of Cyarks 3.0 Connecticut 0.2 Cornell 0.1 Creighton 1.1 Culver-Stockton (Mo.) 1.0 Dayton 1.0 Denver University 1.0 Denver University 1.0 Denver University 1.0 Druke 1.0 Drury College 10.1 Duke 2.1 Easter Mentucky 1.0 Eastern Michigan 1.0 Eastern Michigan 1.0 East Tennessee State 1.1 Florida 10.14 Florida Sulf Coast 1.0 Florida Sulf Coast 1.0 Florida State 1.1 Ferosham 1.1 Fresson State 1.0 Georgia State 2.0 Georgia State 2.0 Georgia State 2.0 Georgia Sta		
College of Charleston 1.0 College of Ozarks 3.0 Connecticut 0.2 Cornell 0.1 Creighton 1.1 Culver-Stockton (Mo.) 1.0 Dayton 1.0 Delayer State 4.0 Denver University 1.0 Derbaul 0-1 Drake 1.0 Drury College 10-1 Druy College 10-1 Duke 2.1 East Central Oklahoma 3.0 Eastern Michigan 1.0 East Tennessee State 1.1 Elon 1.0 Horida 10-14 Florida A&M 3.0 Florida Gulf Coast 1.0 Florida State 1.0 Fordham 1.1 Ferseno State 1.0 Georgia State 2.0 Georgia Southern 1.0 Georgia State 2.0 Georgia State 2.0 Georgia State 2.0 <td></td> <td></td>		
Connecticut 0.2 Cornell 0.1 Creighton 1.1 Culver-Stockton (Mo.) 1.0 Dayton 1.0 Delaware State 4.0 Denver University 1.0 DePaul 0.1 Drake 1.0 Drury College 10-1 Duke 2.1 Easter Kentucky 1.0 Eastern Kentucky 1.0 Eastern Mentucky 1.0 Eastern Mentucky 1.0 Eastern Michigan 1.0 East New Mexico 1.0 East New Mexico 1.0 East Tennessee State 1.1 Elon 1.0 Florida Sulf Coast 1.0 Florida Sulf Coast 1.1 Florida State 1.1 Frosh Sate 1.1 Georgia Sutte 2.2 Georgia Sutte 2.0 Georgia Southern 1.0 Georgia Southern 1.0 Georgia Southern 2		
Cornell 0-1 Creighton 1-1 Culver-Stockton (Mo.) 1-0 Dayton 1-0 Delaware State 4-0 Denver University 1-0 DePaul 0-1 Drake 1-0 Drury College 10-1 Drury College 10-1 Duke 2-1 East Central Oklahoma 3-0 Eastern Michigan 1-0 East Tennessee State 1-1 Elon 1-0 East Tennessee State 1-1 Florida 10-14 Florida A&M 3-0 Florida Gulf Coast 1-0 Florida State 1-1 Fordham 1-1 Fresno State 1-0 Georgia Sute 2-0 Georgia State 2-0	•	
Culver-Stockton (Mo.) 1-0 Dayton 1-0 Delaware State 4-0 Denver University 1-0 DePaul 0-1 Drake 1-0 Drury College 10-1 Duke 2-1 East Central Oklahoma 3-0 Eastern Kentucky 1-0 Eastern Michigan 1-0 East New Mexico 1-0 East Tennessee State 1-1 Florida 10-14 Florida A&M 3-0 Florida Gulf Coast 1-0 Florida State 1-1 Fordham 1-1 Fresno State 1-0 Georgia Gulfer Goast 1-0 Georgia State 2-2 Georgia State 2-0 Georgia State 2-0 Georgia State 2-0 Georgia Tech 1-3 Grambling 4-0 Hendrix 8-0 Hendrix 8-0 Holy Cross 1-0		
Dayton 1-0 Delaware State 4-0 Denver University 1-0 DePaul 0-1 Drake 1-0 Drucke 2-1 Easter Mentucky 1-0 Easter Kentucky 1-0 Easter Mw Mexico 1-0 East Tennessee State 1-1 Elon 1-0 Florida A&M 3-0 Florida Gulf Coast 1-0 Florida State 1-1 Florida State 1-1 Fordham 1-1 Ferson State 1-0 Gedragia Souther 1-0 Georgia State 2-0 Georgia Southern 1-0 Hardin-Simmons 3-1 Hartford 1-0 Hendrix 8-0 Hendrix 8-0 Holy Cross 1-0	=	
Delaware State 4-0 Denver University 1-0 DePaul 0-1 Drake 1-0 Drury College 10-1 Duke 2-1 East Central Oklahoma 3-0 Eastern Kentucky 1-0 East New Mexico 1-0 East Tennessee State 1-1 Elon 1-0 Florida A&M 3-0 Florida Gulf Coast 1-0 Florida State 1-1 Fordham 1-1 Ferson State 1-0 Georgia Southern 1-0 Georgia Southern 1-0 Georgia Southern 1-0 Georgia Southern 1-0 Georgia Tech 1-3 Grambling 4-0 Hardin-Simmons 3-1 Hardirix 8-0 Holy Cross 1-0 Hofstra 2-0 Hofstra 0-2 Illinois 0-5 Illinois State 0-1		
DePaul 0-1 Drake 1-0 Drury College 10-1 Duke 2-1 East Central Oklahoma 3-0 Eastern Kentucky 1-0 Eastern Michigan 1-0 East New Mexico 1-0 East Tennessee State 1-1 Elon 1-0 Florida 10-14 Florida A&M 3-0 Florida Gulf Coast 1-0 Florida State 1-1 Fresno State 1-0 Gardner-Webb 1-0 Georgia Guthern 1-0 Georgia Southern 1-0 Georgia State 2-0 Georgia Tech 1-3 Grambling 4-0 Hardin-Simmons 3-1 Hartford 1-0 Hendrix 8-0 Houston 2-1 Idaho State 0-2 Illinois 0-5 Illinois State 0-1 Indiana 1-1 Indi	•	
Drake 1.0 Drury College 10.1 Druke 2.1 East Central Oklahoma 3.0 Eastern Kentucky 1.0 East Tennessee State 1.0 East Tennessee State 1.1 Elon 1.0 Florida A&M 3.0 Florida Gulf Coast 1.0 Florida State 1.1 Florida State 1.0 Gardner-Webb 1.0 Georgia State 2.2 Georgia Southern 1.0 Georgia Southern 1.0 Georgia State 2.0 Georgia Southern 1.0 Hardin-Simmons 3.1 Hardin-Simmons 3.1 Hardinis-Simmons 3.1 Hendrix 8.0 Hofstra 2.0 Hofstra 2.0 Hofstra 2.0 Hofstra 0.5 Illinois 0.5 Illinois State 0.1 Indiana 1.1		
Duke 2-1 East Central Oklahoma 3-0 Eastern Kentucky 1-0 Eastern Michigan 1-0 East New Mexico 1-0 East Tennessee State 1-1 Elon 1-0 Florida 10-14 Florida A&M 3-0 Florida Gat 1-0 Florida State 1-1 Frosno State 1-0 Gardner-Webb 1-0 Georgia State 2-0 Georgia State 2-0 Georgia State 2-0 Georgia Tech 1-3 Grambling 4-0 Hardin-Simmons 3-1 Hartford 1-0 Hendrix 8-0 Houston 2-1 Houston 2-1 Illinois 0-5 Illinois State 0-2 Illinois State 0-1 Indiana 1-1 Indiana State 2-2 Iowa 2-3 Jackson State<		
East Central Oklahoma 3-0 Eastern Kentucky 1-0 Eastern Mentucky 1-0 Eastern Michigan 1-0 East Tennessee State 1-1 Elon 1-0 Florida 10-14 Florida A&M 3-0 Florida Gulf Coast 1-0 Florida State 1-1 Fordham 1-1 Fresno State 1-0 Gardner-Webb 1-0 Georgia Guthern 1-0 Georgia Southern 1-0 Georgia State 2-0 Georgia State 2-0 Georgia Tech 1-3 Grambling 4-0 Hardin-Simmons 3-1 Hardin-Simmons 3-1 Hendrix 8-0 Hendrix 8-0 Hofstra 2-0 Hofstra 2-0 Hofstra 2-0 Hofstra 2-0 Hofstra 2-0 Hofstra 2-0 Hofs		
Eastern Kentucky 1-0 Eastern Michigan 1-0 East Temmessee State 1-1 Elon 10-1 Horida 10-14 Florida A&M 3-0 Florida Gulf Coast 1-0 Florida State 1-1 Fordham 1-1 Ferson State 1-0 Gardner-Webb 1-0 George Georgetown 2-2 Georgia Southern 1-0 Georgia State 2-0 Georgia Tech 1-3 Grambling 4-0 Hardin-Simmons 3-1 Hartford 1-0 Hendrix 8-0 Hofstra 2-0 Hofstra 2-0 Hofstra 0-2 Illinois 0-5 Illinois State 0-1 Indiana 1-1 Indiana State 0-2 Iowa 2-3 Iowa State 1-3 Jacksonville State 1-0 Jacksonville		
East New Mexico 1.0 East Tennessee State 1.1 Elon 1.0 Florida 10-14 Florida A&M 3-0 Florida Gulf Coast 1.1 Fordham 1.1 Fresno State 1.1 Fordham 1.1 Fresno State 1.0 Gardner-Webb 1.0 Georgia Southern 1.0 Georgia Southern 1.0 Georgia Southern 1.0 Georgia Fech 1.3 Grambling 4-0 Hardin-Simmons 3-1 Hartford 1.0 Hawaii 2.0 Hendrix 8.0 Hendrix 8.0 Hendrix 9.0 Heldrix 0.1 Houston 2.1-16 Idaho State 0.2 Illinois State 0.3 Illinois State 0.3 Illinois State 0.1 Indiana 1.1 Indiana 1.1 Indiana 5tate 0.2 Illindiana 1.3 Illin		
East Tennessee State 1.1 Elon 1.0 Horida 10.14 Florida A&M 3-0 Florida Gulf Coast 1-0 Florida State 1-1 Fordham 1-1 Ferson State 1-0 Gardner-Webb 1-0 Georgetown 2-2 Georgia Southern 1-0 Georgia State 2-0 Georgia Tech 1-3 Grambling 4-0 Hardin-Simmons 3-1 Hartford 1-0 Hewaii 2-0 Hofstra 2-0 Hofstra 2-0 Hofstra 2-0 Houston 2-1-16 Idaho State 0-5 Illinois 0-5 Illinois State 0-1 Indiana 1-1 Indiana State 2-2 Iowa 2-3 Iowa State 1-3 Jacksonville State 1-0 Jacksonville Univ.	_	
Elon 1.0 Florida A&M 3.0 Florida Gulf Coast 1.0 Florida State 1.1 Fordham 1.1 Fresno State 1.0 Gardner-Webb 1.0 Georgetown 2.2 Georgia 16-12 Georgia State 2.0 Georgia Tech 1.3 Grambling 4.0 Hardin-Simmons 3.1 Hartford 1.0 Hawaii 2.0 Hoby Cross 1.0 Houston 21-16 Idlaho State 0.2 Illinois 0.5 Illinois State 0.1 Indiana 1.1 Indiana State 2.2 Iowa 2.3 Iowa State 1.3 Jacksonville State 1.0 Jacksonville Univ. 1.0	Edot How Monioo	
Florida A&M 3-0 Florida Gulf Coast 1-0 Florida Gulf Coast 1-1 Florida State 1-1 Fersno State 1-0 Gardner-Webb 1-0 Georgia State 2-2 Georgia Southern 1-0 Georgia State 2-0 Georgia State 2-0 Georgia State 3-1 Hardin-Simmons 3-1 Hardin-Simmons 3-1 Hardin-Simmons 3-1 Hardin 2-0 Hendrix 8-0 Hendrix 8-0 Holy Cross 1-0 Houston 21-16 Idaho State 0-2 Illinois State 0-1 Indiana 1-1 Indiana State 2-2 Iowa 2-3 Iowa State 1-3 Jackson State 1-0 Jacksonville Univ. 1-0	Elon	1-0
Florida Gulf Coast 1.0 Florida State 1.1 Flordham 1.1 Fresno State 1.0 Gardner-Webb 1.0 Georgetown 2.2 Georgia 16-12 Georgia Southern 1.0 Georgia State 2.0 Georgia Tech 1.3 Grambling 4.0 Hardin-Simmons 3.1 Hartford 1.0 Hendrix 8.0 Hofstra 2.0 Houston 2.1-16 Idaho State 0.2 Illinois 0.5 Illinois State 0.1 Indiana 1.1 Indiana State 2.2 Iowa 2.3 Iowa State 1.3 Jackson State 1.0 Jacksonville Univ. 1.0		
Fordham 1-1 Fresno State 1-0 Gardner-Webb 1-0 Georgetown 2-2 Georgia 16-12 Georgia State 2-0 Georgia Tech 1-3 Grambling 4-0 Hardin-Simmons 3-1 Hardin-Simmons 3-1 Hardin's 8-0 Hendrix 8-0 Hofstra 2-0 Hoty Cross 1-0 Houston 21-16 Idaho State 0-5 Illinois 0-5 Illinois State 0-1 Indiana 1-1 Indiana State 2-2 Iowa 2-3 Jackson State 1-3 Jacksonville State 1-0 Jacksonville Univ. 1-0		
Fresno State 1.0 Gardner-Webb 1.0 Gardner-Webb 1.0 Georgetown 2.2 Georgia 16-12 Georgia Southern 1-0 Georgia State 2.0 Georgia Tech 1.3 Grambling 4-0 Hardin-Simmons 3-1 Hartford 1-0 Hewaii 2.0 Hendrix 8-0 Hofstra 2.0 Holy Cross 1.0 Houston 21-16 Idaho State 0.2 Illinois 0.5 Illinois State 0.1 Indiana 1.1 Indiana State 2.2 Iowa 2.3 Iowa State 1.3 Jackson State 1.0 Jacksonville State 1.0 Jacksonville Univ. 1.0		
Gardner-Webb 1.0 Georgetown 2.2 Georgia 16.12 Georgia Southern 1.0 Georgia State 2.0 Georgia Tech 1.3 Grambling 4.0 Hardin-Simmons 3.1 Hartford 1.0 Hawaii 2.0 Holostra 2.0 Holy Cross 1.0 Houston 21-16 Illinois 0.5 Illinois State 0.1 Indiana 1.1 Indiana State 2.2 Iowa 2.3 Iowa State 1.3 Jackson State 1.0 Jacksonville State 1.0 Jacksonville State 1.0 Jacksonville Univ. 1.0		
Georgia 16-12 Georgia Suthern 1-0 Georgia State 2-0 Georgia Tech 1-3 Grambling 4-0 Hardin-Simmons 3-1 Hartford 1-0 Hewaii 2-0 Hendrix 8-0 Hofstra 2-0 Holy Cross 1-0 Houston 21-16 Idaho State 0-5 Illinois State 0-1 Indiana 1-1 Indiana State 2-2 Iowa 2-3 Jowa State 1-3 Jackson State 1-0 Jacksonville State 1-0 Jacksonville Univ. 1-0		
Georgia Southern 1.0 Georgia State 2.0 Georgia Tech 1.3 Gerambling 4-0 Hardin-Simmons 3-1 Hartford 1-0 Hawaii 2-0 Hondrix 8-0 Holy Stors 1-0 Houston 21-16 Idaho State 0-2 Illinois 0-5 Illinois State 0-1 Indiana 1-1 Indiana State 2-2 Iowa 2-3 Iowa State 1-3 Jacksonville State 1-0 Jacksonville State 1-0 Jacksonville Univ. 1-0		
Georgia State 2.0 Georgia Tech 1.3 Grambling 4.0 Hardin-Simmons 3.1 Hartford 1.0 Hawaii 2.0 Holstra 2.0 Holy Cross 1.0 Houston 21-16 Illinois 0.5 Illinois State 0.1 Indiana 1.1 Indiana State 2.2 Iowa 2.3 Iowa State 1.3 Jackson State 1.2 Jacksonville State 1.0 Jacksonville Univ. 1.0	•	
Grambling 4-0 Hardin-Simmons 3-1 Hardin-Simmons 1-0 Hardirof 1-0 Hewaii 2-0 Hendrix 8-0 Hofstra 2-0 Holy Cross 1-0 Houston 21-16 Idaho State 0-2 Illinois State 0-1 Indiana 1-1 Indiana State 2-2 Iowa 2-3 Iowa State 1-3 Jackson State 1-0 Jacksonville State 1-0 Jacksonville Univ. 1-0	Georgia State	
Hardin-Simmons 3-1 Hartford 1-0 Hawaii 2-0 Hondrix 8-0 Hofstra 2-0 Holy Cross 1-0 Houston 21-16 Idaho State 0-2 Illinois State 0-1 Indiana 1-1 Indiana State 2-2 Iowa 2-3 Iowa State 1-3 Jacksonville State 1-0 Jacksonville State 1-0 Jacksonville Univ. 1-0		
Hawaii 2.0 Hendrix 8-0 Hendrix 8-0 Hofstra 2-0 Holy Cross 1-0 Houston 21-16 Idaho State 0-5 Illinois 0-5 Illinois State 0-1 Indiana 1-1 Indiana State 2-2 Iowa 2-3 Iowa State 1-3 Jackson State 1-0 Jacksonville State 1-0 Jacksonville Univ. 1-0	•	
Hendrix 8-0 Hofstra 2-0 Holy Cross 1-0 Houston 21-16 Idaho State 0-2 Illinois 0-5 Illinois State 0-1 Indiana 1-1 Indiana State 2-2 Iowa 2-3 Iowa State 1-3 Jackson State 12-0 Jacksonville State 1-0 Jacksonville Univ. 1-0		
Hofstra 2.0 Holy Cross 1-0 Houston 21-16 Idaho State 0-2 Illinois 0.5 Illinois State 0-1 Indiana 1-1 Indiana State 2-2 Iowa 2-3 Iowa State 1-3 Jacksonville State 1-0 Jacksonville Univ. 1-0		
Houston 21-16 Idaho State 0-2 Illinois 0-5 Illinois State 0-1 Indiana 1-1 Indiana State 2-2 Iowa 2-3 Iowa State 1-3 Jackson State 12-0 Jacksonville State 1-0 Jacksonville Univ. 1-0	Hofstra	2-0
Idaho State 0.2 Illinois 0.5 Illinois State 0.1 Indiana 1.1 Indiana State 2.2 Iowa 2.3 Iowa State 1.3 Jackson State 12.0 Jacksonville State 1.0 Jacksonville Univ. 1.0	-	
Illinois 0.5 Illinois State 0.1 Indiana 1.1 Indiana State 2.2 Iowa 2.3 Iowa State 1.3 Jacksonville State 1.9 Jacksonville Univ. 1.0		
Indiana 1.1 Indiana State 2.2 Iowa 2.3 Iowa State 1.3 Jackson State 12-0 Jacksonville State 1.0 Jacksonville Univ. 1.0	Illinois	0-5
Indiana State 2-2 Iowa 2-3 Iowa State 1-3 Jackson State 12-0 Jacksonville State 1-0 Jacksonville Univ. 1-0		
lowa State 1.3 Jackson State 12.0 Jacksonville State 1.0 Jacksonville Univ. 1.0		
Jackson State 12-0 Jacksonville State 1-0 Jacksonville Univ. 1-0		
Jacksonville State 1-0 Jacksonville Univ. 1-0		
	Jacksonville State	1-0

פתחו	
Kansas State	3-7
Kent State	1-0
Kentucky	8-24
Kentucky Wesleyan	0-1
Lamar Tech LaSalle	1-0 0-1
Lipscomb	1.0
Long Island	0-1
Louisiana-Lafayette	1-1
Louisiana-Monroe	8-1
Louisiana State	30-22
Louisiana Tech	5-0
Louisville	3-4
Loyola (Calif.)	3-0
Loyola (Chicago) Loyola (New Orleans)	0-1 1-0
MacMurray (III.)	1.0
Maine	1.0
Marist	1.0
Maryland	1-2
Maryland-Eastern Shore	1-0
Marquette	1-0
Massachusetts	0-2
McNeese State	1.0
Memphis	11-10
Mercer Mexico University	4-0 1-0
Miami, Florida	0-1
Michigan	2-3
Michigan State	0.2
Minnesota	2-1
Mississippi (Ole Miss)	41-27
Mississippi College	1.0
Mississippi State	27-24
Mississippi Valley	4-0 19-18
Missouri Missouri State	19-18 18-6
Missouri-Kansas City	1.0
Missouri-St. Louis	4-1
Missouri Western	1.0
Montevallo	3-0
Morgan State	1-1
Murray State	4-2
Nebraska	6-2
Nevada-Las Vegas	1.2
New Mexico State New York University	2·0 0·3
Nicholls St.	1.0
North Carolina	3.4
North Carolina A&T	3.0
North Carolina Central	1-0
North Carolina-Greensboro	1-0
North Carolina State	0-1
Northern Arizona	1.0
North Texas Northeastern Illinois	13-0
NE Oklahoma State	1-0 24-0
NW Oklahoma State	1.0
Northwestern (La.) State	7-1
Notre Dame	1-0
Oakland	1-0
Ohio State	2-1
Oklahoma	14-11
Oklahoma State	14-36
Oklahoma City Oral Roberts	8-4 9-2
Oregon	3.0
Oregon State	0-1
Ouachita Baptist	1.0
Penn State	1-0
Pepperdine	1.0
Pittsburg (Kan.) State	15-8
Pittsburgh Portland State	2-2
Portland State Prairie View A&M	1.0 1.0
Princeton	1.0
Providence	1.2
Purdue	1-1
Quincy College	1.0
Radford	1.0
Rice	101-40
Rider College	1.0
Rockhurst St. John's	4-0 1.1
St. John's	1.1
St. John's St. Peter's	1-1 2-0
St. John's	1-1 2-0 3-7
St. John's St. Peter's Saint Louis	1-1 2-0
St. John's St. Peter's Saint Louis Samford	1-1 2-0 3-7 2-0
St. John's St. Peter's Saint Louis Samford Sam Houston State San Diego State San Francisco	1-1 2-0 3-7 2-0 2-0 2-0 2-0
St. John's St. Peter's Saint Louis Samford Sam Houston State San Diego State San Francisco San Francisco San Francisco	1-1 2-0 3-7 2-0 2-0 2-0 2-0
St. John's St. Peter's Saint Louis Samford Sam Houston State San Diego State San Francisco San Francisco State Santa Clara	1-1 2-0 3-7 2-0 2-0 2-0 2-0 0-1 1-0
St. John's St. Peter's Saint Louis Samford Sam Houston State San Diego State San Francisco San Francisco State Santa Clara Seton Hall	1.1 2.0 3.7 2.0 2.0 2.0 2.0 0.1 1.0
St. John's St. Peter's Saint Louis Samford Sam Houston State San Diego State San Francisco San Francisco State Santa Clara	1-1 2-0 3-7 2-0 2-0 2-0 2-0 0-1 1-0

South Carolina	13-10
South Dakota	1-0
Southeast Missouri State	6-
Southeastern Louisiana	3-1
Southeastern Oklahoma State	9-:
Southern Colorado	1-0
Southern California	0-3
Southern Illinois	3-2
Southern Methodist	94-5
Southern Mississippi	5-1-1
Southern (La.) University Southern Utah	2-1
SW Kansas State	0-
Southwestern (Tenn.)	1-1
Stanford Stanford	0-
Stephen F. Austin	4-(
St. Joseph's (Pa.)	1-0
Syracuse	1-0
Tennessee	13-10
Tennessee-Chattanooga	1-0
Tennessee Martin	2-1
Tennessee State	3-0
Texas	85-6
Texas St.	3-0
Texas-Arlington	6-1
Texas-Pan American	2-0
Texas-San Antonio	4-0
Texas A&M	96-5
Texas Christian	104-3
Texas Southern	5-0
Texas Tech	38-39
Texas Wesleyan Toledo	1-0
Troy	3-
Tulane	5-1
Tulsa	36-2
U.C. Santa Barbara	0.
UCLA	1-3
U.S. International	1-0
Utah	0-
Utah State	0-
Vanderbilt	16-9
Villanova	0-3
Virginia	3-4
Virginia Commonwealth	1-0
Virginia Military	2-
Wabash	1-0
Wake Forest	2-4
Washburn	0-
Washington (Mo.)	2-I 0-
Washington State Weber State	2-1
West Virginia	1.1
Western Carolina	1-
Western Illinois	3.0
Westminster (Pa.)	0-
West Texas State	2-
Western Kentucky	4.:
Wichita State	1-1
Winthrop	1-0
Wisconsin-Parkside	1-0
Wofford	1-0
Wyoming	2-

ALL-TIME SERIES RESULTS

Air Force		
Tied 1-1		
Away: 0.1		
Neutral: 1	-0	
1975-76	L 59-58	Α
1976-77	W 72-54	N (LR)

Arkansas	leads 28-24	
Since Ark.	Joined the S	EC in '91-92: Tied 21:
Home: 15-	5	
Away: 5.1	7	
Neutral: 8	-2	
1947-48	W 42-35	N (Memphis)
1949-50	W 41-33	N (Okla. City)
1950-51	W 46-34	N (Okla. City)
1954-55	L 84-67	N (Houston)
1960-61	W 83-76	N (LR)
1967-68	L 82-65	Α
1968-69	W 52-48	N (LR)
1986-87	L 87-76	Α
1987-88	W 80-55	N (LR)
1990-91	W 93-70	N (Charlotte)
1991-92	L 65-63	Α
	W 90-87	Н
	L 90-89	N (Birmingham)
1992-93	W 74-66	Н
	L 93-82	Α

1997-98



Marshawn Powell was one of four unanimous selections for the 2010 SEC All-Freshman team.

1998-99 W 73-43

1993-94 L 66-64

	W 102-81	H	2009-10 W
1994-95	L 88-70	H	2000 10
100100	W 86-80	Α	Alaska-Ancho
	W 69-58	N (Atlanta)	Arkansas lead
1995-96	W 71-63	A	Neutral: 1-0
1000 00	L 98-89	H	1980-81 W
1996-97	W 72-68	A	
	W 73-53	H	Alcorn St.
1997-98	W 77-70	Н	Arkansas lead
	L 65-63	A	Home: 4-0
1998-99	L 67-60	Н	1987-88 W
	L 84-79	A	1995-96 W
1999-00	L 73-64	Α	1999-00 W
	W 81-66	Н	2009-10 W
2000-01	W 87-58	Н	
	W 66-63	A	Albright (Pa.)
2001-02	L 109-94	A	Albright leads
	W 67-59	Н	Away: 0·1
2002-03	L 61-51	A	1943-44 L
	W 81-70	Н	
2003-04	L 81-65	A	American Uni
	L 72-68 (OT)	H	American lead
2004-05	L 64-61	Н	Away: 0-1
0005.00	L 72-63	A	1997-98 L
2005-06	L 78-75 (OT)	A	
0000 07	W 65-63	H	Appalachian S
2006-07	W 88-61	Н	Tied 1-1
2007-08	W 63-57 W 71-67 (OT)	A	Home: 1-0 Neutral: 0-1
2007-00	W 71-67 (01) L 59-56	П A	2007-08 L
2008-09	W 89-80	H	2007-06 L 2009-10 W
2000-03	L 88-67	A	2003·10 W
2009-10	W 71-59	Ĥ	Arizona
2000 10	L 73-68	Α	Arkansas lead
2010-11	W 70-65	H	Home: 2-1
201011	L 69-56	Α	Away: 1-0
			Neutral: 3-1
Alabama-I	Birmingham		1948-49 W
Arkansas	leads 2-2		1952-53 W
Home: 1-2			1966-67 W
Away: 1-0	l		1990-91 L
1989-90	W 109-95	A	1991-92 W
1990-91	W 104-72	Н	1992-93 W
2009-10	L 73-72	Н	1993-94 W
2010-11	L 70-65 (OT)	H (NLR)	1995-96 L
Alabama S			Arizona St.
Arkansas			Arkansas lead
Home: 5.0			Neutral: 1-0
Neutral: 2			1990-91 W
1982-83	W 108-65	H	
1983-84	W 86-80	H N /I D\	
1985-86		N (LR)	
1991-92	W 96-80	N (PB)	

1 1330.33	W / 3·43	П
2009-10	W 76-51	Н
Alaska-An	chorage	
Arkansas I		
Neutral: 1-	0	
1980-81	W 92-58	N (PB)
Alcorn St.		
Arkansas I Home: 4:0	eads 4-U	
	W 101 FF	Н
1007-00	W 101-55 W 116-75	Н
1999-90	W 110-75 W 102-59	Н
2000 10	W 102-59 W 130-68	Н
2009-10	W 130-00	"
Albright (P	'a.)	
Albright le	ads 1-0	
Away: 0-1		
1943-44	L 47-40	A
American	University (PR)	
American I	eads 1-0	
Away: 0-1		
1997-98	L 64-59	A
Appalachia	an St.	
Tied 1-1		
Home: 1-0		
Neutral: 0-	1	
2007-08		N (NLR)
2009-10	W 81-72 (OT)	Н
Arizona		
Arkansas I	eads 6-2	
Home: 2-1		
Away: 1-0		
Neutral: 3-	1	
1948-49		Н
1952-53	W 68-51	N (Dallas)
1966-67	W 65-61	N (Los Angeles)
1990-91	L 89-77	N (New York)
1991-92	W 65-59	Н
1992-93	W 86-80	A
	W 91-82	N (Charlotte)
1995-96	L 83-73	Н
Arizona St		
Arkansas I	eads 1-0	
Neutral: 1-	0	
1990-91	W 97-90	N
l		

ZORBACKS

Series Records

Arkansas			1932-33	W 34-19	Н
Arkansas			1000.04	W 39-30	H
Home: 3-0 Away: 1-0			1933-34	W 31-29 L 31-20	A A
Neutral: 1			1934-35	W 37-27	Н
1924-25	W 31-9	Н	100100	W 48-30	H
1925-26	W 32-14	Н	1935-36	W 44-26	A
1926-27	W 42-12	Н		W 39-14	Α
1947-48	W 76-59	A	1936-37	L 25-22	Н
1986-87	W 67-64	N		W 42-24	H
Arkonoo	Took		1937-38	L 54-47	A
Arkansas Arkansas			1938-39	W 54-45 W 46-38	A H
Home: 1-0			1000-00	W 40-36	Н
1950-51	W 50-45	Н	1939-40	L 40-24	A
				L 47-39	Α
Auburn			1940-41	W 62-48	Н
	leads 26-16	104 00 4 1 1 1 00 15		W 36-31	H
		n '91-92 : Ark. leads 26-15	1941-42	W 53-43	A
Home: 17- Away: 8-1			1942-43	W 50-45 W 68-25	A H
Neutral: 1			1012 10	W 40-38	Н.
1967-68	L 65-58	N (Okla. City)	1943-44	W 45-28	Α
1991-92	W 110-92	Н		W 36-34	Α
	W 82-74	A	1944-45	W 94-28	Н
1992-93	L 100-89	H		W 90-30	H
1002.04	L 81-80 W 117 10E	A	1945-46	W 49-37	A
1993-94	W 117-105 W 91-81	A H	1946-47	L 40-28 W 55-50	A H
1994-95	L 104-90	A	10704/	W 68-57	Н
,	W 68-66	H	1947-48	L 42-38	A
1995-96	L 101-76	A		L 55-47	A
	W 87-77	Н	1948-49	L 41-37	Н
1996-97	W 56-55	A	10.00	W 52-46	A N (I D)
1007 00	W 75-42	H A	1949-50	L 60-49	N (LR)
1997-98	W 79-65 W 107-83	A H	1950-51	L 52-42 W 69-55	A H
1998-99	L 83-66	A	1000-01	W 55-44	A
	W 104-88	H	1951-52	W 58-44	N (Dallas)
1999-00	L 73-55	A		W 54-38	Α
	W 64-55	Н		L 44-39	Н
	W 75-67	N (Atlanta)	1952-53	W 49-47	H
2000-01	W 82-72 L 71-63	H A	105254	L 74-68 L 63-59	A A
2001-02	W 83-77	A	1953-54	W 73-51	H
2001 02	W 62-60	H	1954-55	W 73-63	Н.
2002-03	L 52-37	Н		W 75-72	Α
	L 69-54	A	1955-56	L 63-67	N (Houston)
2003-04	L 70-63	Α		W 85-64	A
2004.05	W 74-52	H H	1056 57	W 36-31	H H
2004-05	W 95-59 L 77-64	A	1956-57	L 52-51 L 67-61	A
2005-06	W 68-52	Ä	1957-58	W 68-53	A
	W 84-64	Н		W 79-55	Н
2006-07	W 65-57	Н	1958-59	W 60-57	N (Houston)
	L 67-59	A		L 64-58	A
2007-08	W 76-70	A H	1050 60	W 59-53	H N (Houston)
2008-09	W 77-64 L 73-51	n H	1959-60	W 71-66 W 90-83 (20T)	N (Houston) A
2000 00	L 75-62	Α		W 83-74	H
2009-10	W 82-79 (OT)	Н	1960-61	W 74-58	Α
	L 92-83	A		W 70-48	Н
2010-11	W 73-64	H	1961-62	L 76-60	A
	W 57-55	A	1002.02	W 76-75 W 75-65	Н
Austin Pe	av		1962-63	W /5-65 W 67-61	H A
Arkansas			1963-64	L 95-74	A
Home: 2-0				W 73-61	H
1983-84	W 68-63	H	1964-65	L 84-75	Α
2008-09	W 89-80	Н	1005.00	W 78-73	H
Dantiat 0	nllana		1965-66	W 78-59	H
Baptist Co Arkansas			1966-67	L 82-71 L 65-53	A A
Home: 1-0				L 68-55	Ĥ
1984-85	W 74-55	Н	1967-68	L 80-69	A
				L 71-64	Н
Baylor			1968-69	L 74-72	H
	leads 94-47		1000 70	L 66-54	A
Home: 53- Away: 36-			1969-70	L 110-76 W 76-75	A H
Neutral: 5			1970-71	L 92-91	A
1923-24	L 33-29	A		L 110-111 (OT)	
	W 28-14	A	1971-72	L 93-84	A
1924-25	W 39-14	H		W 131-109	H
1025 20	W 23-14	H A	1972-73	L 76-70	H
1925-26	W 22-9 W 19-14	A A	1973-74	W 76-74 L 94-68	A A
1927-28	W 19-14 W 59-21	A	13/3-/4	W 92-62	H
.52, 20	W 34-21	A	1974-75	L 73-69	A
1928-29	W 59-24	Н	'	W 83-64	H
	W 71-23	Н	1975-76	L 84-81	Α
1929-30	W 30-23	A	1070	W 86-64	H
1930-31	W 27-21 L 29-27	A H	1976-77	W 68-59 W 77-73	A H
1990-91	L 29-27 W 29-25	H H	1977-78	W 77-73 W 56-55 (OT)	н A
1931-32	L 34-28	A	.57, 70	W 82-56	H
	W 42-31	A	1978-79	L 70-67	Н

					_
	W 71-62	A	Brigham Y	oung 'oung	
1979-80	W 71-57	Н	Brigham Y	oung leads 1-0	
	W 70-51	A	Neutral: 0	-1	
1980-81	L 67-58	A	1947-48	L 68-58	N (Los Angeles)
	W 67-50	H			
1981-82	W 70-58	Н	Bucknell		
	L 56-55 (OT)	A	Bucknell I	eads 1-0	
1982-83	W 65-60	Н	Neutral: 1	-0	
	W 81-66	A	2005-06	L 59-55	N (Dallas)
1983-84	W 57-50	A			
	W 63-44	Н	Butler		
1984-85	W 64-57 (OT)	A	Butler lea	ds 1-0	
	W 106-71	Н	Away: 0-1		
1985-86	W 81-76(OT)	Н	1930-31	L 31-21	A
	L 65-64	A			
1986-87	L 83-82	A	California		
	W 71-67	Н	Arkansas		
1987-88	W 70-62	Н	Neutral: 1		
	L 58-57	A	1986-87	W 74-58	N (Honolulu)
1988-89	W 88-58	Α			
	W 89-54	H	California		
1989-90	W 99-84	H	Arkansas		
	L 82-77	Α	Home: 1-0		
	W 115-75	N (Dallas)	2008-09	W 68-59	Н
1990-91	W 73-68	Α			
00.700	W 106-74	H .	Cal State-		
2007-08	W 85-78	N (Dallas)	Arkansas		
2009-10	L 70-47	N (NLR)	Neutral: 1 1977-78	-	N (Albumanana N M)
D-4b 0			19/7-78	W 61-58	N (Albuquerque, N.M.)
Bethune-C Arkansas			California	Unmond	
Home: 3-0			Arkansas		
1989-90	W 91-61	н	Home: 1.0		
1991-92	W 128-46	" H	1976-77	W 89-59	Н
1997-98	W 120-40 W 108-42	" H	1970-77	W 03-33	
1007-00	W 100-42	"	Canisius (N V)	
Biscavne			Canisius (
Arkansas	leads 1-0		Away: 0-1		
Neutral: 1			1948-49	L 60-51	Α
1981-82	W 91-61	N (LR)	1010 10	20001	n
		,	Centenary	,	
Boise Stat	e			leads 21-4	
Arkansas			Home: 12-		
Home: 1-0			Away: 6-1		
1975-76	W 72-56	Н	Neutral: 3		
			1925-26	W 69-21	Н
				W 43-9	H
			1959-60	W 75-55	Н




In the second game of his collegiate career, Michael Sanchez had a double-double of 12 points and 12 rebounds against California-Davis.

	1960-61	W 71-61	Н
	1965-66	W 90-61	A
	1966-67	L 81-80	Н
	1967-68	W 85-65	A
		W 90-82	N (LR)
	1968-69	W 64-61	A
		W 79-50	Н
		W 56-48	N (LR)
	1970-71	W 71-61	Α
	1972-73	L 80-72	Ĥ
	1973-74	L 98-96	 H
	1974-75	L 74-72	Α
	1978-79	W 77-57	Ĥ
		W 77-57 W 65-53	H
	1979-80		
	4000.04	W 70-62	Α
	1980-81	W 78-64	H
	1981-82	W 87-60	Н
	1982-83	W 79-51	A
	1997-98	W 61-48	Н
	1999-00	W 73.55	N (NLR)
	2000-01	W 88-57	Н
	2002-03	W 75-51	Н
	Central Ar	kansas	
	Arkansas	leads 4-0	
	Home: 1-0		
	Away: 3-0		
	1933-34	W 54-30	A
	1935-36	W 54-30 W 42-38	A
		W 66-27	A
	1946-47	W 59-39	H
	.57077	55 66	
	Central Flo	nrida	
	Arkansas		
	Neutral: 1		N (DD)
	1984-83	W 59-45	N (PB)
	Central Mi		
	Arkansas		
	Home: 1-0		
	2006-07	W 75.59	Н
		issouri College	
	Arkansas	leads 1-0	
	Home: 1-0		
	1951-52	W 52-42	Н
	Central Mi	ssouri St.	
	Arkansas	leads 3-0	
_	Home: 3-0		
			Н
	1939-40	W 43-36 W 60-46	H
ı	1941-42	W 44-36	н
	1041 42	11 44 00	"
ı	Control Ok	lahoma St.	
ı	Arkansas		
	Home: 2-0		
		W 43-23	Н
	1041-42	W 42-25	 H
		W 42-20	п
	Chaminado		
Н	Arkansas		
1	Neutral: 1		
î		W 99-84	N (Maui)
П	1991-92	W 33-04	N (Maul)
į	OL: C		
	Chicago S		
	Arkansas		
	Neutral: 1-		N (DD)
1	1987-88	W 78-68	N (PB)
1	Cincinnati		
ı			
ı	Cincinnati	leads 3-1	
	Home: 0-1		
н	Away: 0-1		
1	Neutral: 1		N.O. IV.
	1957-58		N (Lawrence, Kan.)
7	1994-95	W 84-75	N (Honolulu)
	1995-96	L 82-67	Н
	1996-97	L 92-57	A
7	City Colle		
9	Arkansas		
1	Away: 2-0		
П	1943-44	W 39-37	A
	1944-45	W 59-47	A
1			
1	Clemson		
	Arkansas	leads 1-0	
	Neutral: 1-	0	
8		W 62-60	N (Greenville, S.C.)
			•
1	Coastal Ca	ırolina	
ii	Arkansas		
	Neutral: 2	0	
		W 81-59	N (LR)
		W 93-74	N (LR)

	OLD	ies Ki
College of (Charleston	
Arkansas le		
Neutral: 1-0 2007-08		N (San Juan, Puerto
College of t	uh. 0l	
Arkansas le		
Away: 3-0		
1924-25 1927-28	W 27-18 W 53-27	A A
	W 59-20	A
Connecticu		
Connecticu	t leads 2-0	
Neutral: 0-2		N (New York)
1996-97 2005-06	L 77-68	N (Maui)
Cornell lead	ds 1-0	
Neutral: 0-1		
1972-73	L /8-//	N (LR)
Creighton		
Tied 1-1 Away: 0-1		
Neutral: 1-0		
1932-33 1962-63	L 29-28	Α
1962-63	W /3-61	N (Okla. City)
Culver-Stoo		
Arkansas le Home: 1-0	eads 1-0	
1947-48	W 68-36	Н
D4		
Dayton Arkansas le	eads 1-0	
Neutral: 1-0)	
1989-90	W 86-84	N (Austin)
Delaware S	St.	
Arkansas le	eads 4-0	
Home: 3-0 Neutral: 1-0	1	
1989-90	W 117-75	N (LR)
1993-94	W 117-75 W 123-66 W 89-67	H
2007-08	W 71-53	H H
	_	
Denver Uni Arkansas le		
Neutral: 1-0		
1944-45	W 5U-36	N (Okla. City)
DePaul		
DePaul lead Neutral: 0-1		
1943-44	L 59-30	N (New York)
Drake		
Arkansas le	eads 1-0	
Home: 1-0 1936-37	W 31-22	Н
1000 07	11 01 22	"
Drury Colle Arkansas le		
Home: 7-0	saus IV-I	
Away: 3-1	W 00 00	
1927-28 1928-29	W 39-20 W 52-25	A H
	W 42-22	Н
1929-30 1931-32	L 28-25 W 45-26	A A
1931-32	W 45-26 W 35-14	H
1938-39	W 44-21	Н
1940-41	W 27-19 W 62-17	H H
1340-41	W 46-20	H
1942-43	W 42-29	A
Duke		
Arkansas le		
Neutral: 2-1 1989-90		N (Denver)
1990-91	W 98-88	N (New York)
1993-94	W 76-72	N (Charlotte)
	al Oklahoma	
Arkansas le	eads 3-0	
Home: 2-0 Away: 1-0		
1934-35	W 50-21	A
	W 54-28 W 50-35	H H
10-12-10	., 00.00	

stern Ke	ntucky		Florida A&	M	
rkansas I	eads 1-0		Arkansas	eads 3-0	
eutral: 1-	0		Home: 3-0		
80-81	W 80-74	N (LR)	1994-95	W 97-57	Н
			2008-09	W 86-61	Н
istern Mi			2010-11	W 94-55	Н
rkansas I	eads 1-0				
eutral: 1-	0		Florida Gu	If Coast	
04-05	W 82-64	N (St. Thomas, U.S.	Arkansas	eads 1-0	
		Virgin Islands)	Home: 1-0		
			2010-11	W 90-47	Н
	w Mexico				
rkansas I	eads 1-0		Florida St.		
ome: 1-0			Tied 1-1		
975-76	W 102-55	Н	Away: 1-0		
			Neutral: 0-	1	
st Tenne	ssee St.		1988-89	L 112-105 (OT)	N (LR)
ed 1-1			1990-91	W 109-92	Α
ome: 1-1					
983-84	W 79-50	Н			
009-10	L 94-85	Н			



Dontell Jefferson had 13 points, five assists, four steals and two blocked shots in the 2006 victory over Kansas.

		_			
Elon			Fordham		
Arkansas I	eads 1-0		Tied 1-1	_	
Home: 1-0			Neutral: 1-	•	
2001-02	W 96-52	Н	1967-68	L 80-73	N (Okla. City)
			1983-84	W 62-61	N (Anchorage)
Florida					
Florida lea			Fresno St.		
	Joined the SEC	in '91-92: Same	Arkansas I		
Home: 7-3			Neutral: 1-	-	
Away: 2-8			1997-98	W 70-69	N (Phoenix)
Neutral: 1-					
1991-92	W 75-62	Н	Gardner-W		
1992-93	W 74-66	A	Arkansas l	eads 1-0	
1993-94	W 99-87	Н	Home: 1-0		
1994-95	W 94-85	A	2004-05	W 79-63	Н
1995-96	W 75-60	Н			
1996-97	L 75-62	A	Georgetow	/n	
1997-98	W 89-84	Н	Tied 2-2		
1998-99	L 74-61	A	Away: 0-1		
	W 75-74	N (Atlanta)	Neutral: 2-		
1999-00	L 80-71	Н	1984-85	L 56-39	A
2000-01	L 73-63	A		W 85-73	N (Okla. City)
2001-02	W 94-92 (OT)	Н	1994-95	W 97-79	N (Memphis)
2002-03	L 77-66	A	2000-01	L 63-61	N (Boise, Idaho)
2003-04	L 73-68	Н			
2004-05	L 82-74	A	Georgia		
2005-06	W 85-81 (OT)	Н	Arkansas l	eads 16-12	
	L 74-71	N (Nashville)		Joined the SEC	in '91-92: Same
2006-07	L 79-72	A	Home: 7-3		
	L 77-56	N (Atlanta)	Away: 4-6		
2007-08	W 80-61	Н	Neutral: 5-3	3	
2008-09	L 80-65	A	1991-92	L 87-78	Α
	L 73-58	N (Tampa)		W 73-60	N (Birmingham)
2009-10	L 71-66	Н	1992-93	W 97-79	Н
2010-11	L 75-43	A		W 65-60	N (Lexington)
			1993-94	W 74-65	Α
				W 95-83	N (Memphis)
			1994-95	W 84-82	Н
			1995-96	L 71-59	A
			1996-97	W 79-74	Н
		-			

	1 05 00	N/Manualita I	Houston		
1997-98	L 65-63 L 86-70	N (Memphis) A		eads 21-16	
			Home: 13-3		
1998-99	W 82-79	H			
1999-00	W 74-54	A	Away: 6-1		
	W 71-64	N (Atlanta)	Neutral: 2		_
2000-01	W 82-67	Н	1975-76	L 72-71	A
2001-02	L 81-67	A		W 92-47	Н
2002-03	L 81-64	Н	1976-77	W 81-70	Н
2003-04	L 71-50	A		W 82-80	A
2004-05	W 62-47	Н		W 80-74	A
2005-06	W 74-57	A	1977-78	W 84-65	Н
2000 00	W 80-67	N (Nashville)		L 84-75	A
2006-07	L 67-64	H (Nasilville)		L 70-69	A
			1978-79	W 62-61	Ä
2007-08	L 82-69	Α	13/0-/3		
	L 66-57	N (Atlanta)	4070.00	W 78-58	H
2008-09	W 89-67	Н	1979-80	W 60-57	H
2009-10	W 72-68	A		L 90-84 (OT)	A
	L 77-64	N (Nashville)	1980-81	L 57-54	A
2010-11	L 60-59	Н		W 70-55	Н
			1981-82	W 67-66	Н
Georgia So	uthern			L 55-53	A
Arkansas I				W 84-69	N (Dallas)
Home: 1:0	caus 1-0		1982-83	L 75-60	Α
			1002-00		Ĥ
1971-72	W 93-91	Н		L 74-66	
			1983-84	L 64-61	A
Georgia St				W 73-68	Н
Arkansas I	eads 2-0			L 57-56	N (Dallas)
Home: 1-0			1984-85	L 78-73	A
Veutral: 1-	D			W 73-59	Н
1972-73	W 70-39	Н	1985-86	L 87-85 (OT)	H
1990-91	W 117-76	N (Atlanta)		L 93-83	Α
10.00.01	· 11/-/U	· (Atlanta)	1986-87	L 60-55	Ä
·			1000-07	L 57-54	Н
Georgia Te			1007.00		
Georgia Te	ch leads 3-1		1987-88	W 71-62	H
Away: 0-2				L 82-77	A
Veutral: 1-	1		1988-89	W 88-87	A
1961-62	W 72-42	N (Greenville, S.C.)		W 107-79	Н
1964-65	L 93-83	A	1989-90	W 82-78	A
1965-66	L 88-75	A		W 100-89	Н
1984-85	L 72-52	N (Honolulu)		W 96-84	N (Dallas)
1004-00	L 72-32	N (Honolulu)	1990-91	W 95.79	Н
^L!:	04		100001	W 81-74	Α
Grambling 				W 01-74	м
Arkansas I	eads 4-U				
Home: 3-0			Idaho St.		
Veutral: 1-	D		Idaho St. I	eads 2·0	
1986-87	W 84-65	N (PB)	Neutral: 0	2	
2000-01	W 121-66	Н	1967-68	L 77-75	N (Okla. City)
2003-04	W 64-46	Н	1971-72	L 88-73	N (Logan, Utah)
2010-11	W 75-52	 H			
2010 11	11 70 02	"	Illinois		
II: C:			Illinois lea	de E O	
Hardin-Sim				us 3-0	
Arkansas I	eads 3-1		Away: 0-1	_	
Home: 3-0			Neutral: 0		
Away: 0-1			1949-50	L 65-53	A
1964-65	W 68-63	Н	2001-02	L 94-91	N (Chicago)
1970-71	L 112-96	A	2002-03	L 62-58	N (NLR)
	W 110-101	H	2003-04	L 84-61	N (Chicago)
1977-78	W 86-55	 H	2004-05	L 72-60	N (NLR)
13/1-/0	W 00-33	!!	200.00	27200	()
			Illinois St.		
Hartford					
Arkansas I	eads 1-U		Illinois St.	ieaus i-u	
Home: 1.0			Home: 0-1		
2004-05	W 87-55	Н	1972-73	L 81-67	Н
Hawaii			Indiana		
Arkansas I	eads 2-0		Tied 1-1		
Away: 2-0			Away: 0-1		
1977-78	W 79-60	Α	Neutral: 1-	n	
1077 70	W 78-53	Ä	1949-50		Α
	/0-00	^		W 86-72	N (Raleigh, N.C.)
Jande!			2001.00	., 00 , 2	(Halolgii, N.O.)
Hendrix			Indiana St		
Arkansas I	6402 Q-A				
Home: 8-0			Tied 2-2		
1923-24	W 28-18	Н	Home: 2-0		
	W 39-21	Н	Away: 0-1		
1924-25	W 40-16	Н	Neutral: 0		
	W 34-25	Н	1972-73	W 80-75	Н
1925-26	W 43-25	 H	1973-74		Α
	W 39-21	 H	1975-76		H
1027 20			1978-79		N (Cincinnati)
1927-28	W 69-30	H	19/0-/9	r 10-11	M (GIIICIIIIIA(I)
	W 50-24	Н			
			lowa		
Hofstra			lowa leads		
Arkansas I	eads 2-0		Neutral: 2		
Home: 1-0			1965-66	L 77-75	N (El Paso)
Veutral: 1-	0		1984-85		N (Honolulu)
1974-75		Н		W 63-54	N (Salt Lake City)
1977-78		N (PB)	1994-95	W 101-92	N (Honolulu)
10/1-/0	55-70	ום זו זו	1998-99		N (Denver)
Jaly O			1000-00	- 02.12	(DOITE)
Holy Cross					
Arkansas I					
Veutral: 1-					
1992-93	W 94-64	N (Winston Salem, N.C.)			

			161	Water N	
Iowa St.			I 1997-98	L 80-77 (OT)	A
Iowa St. Io	eads 3-1		1337-30	L 99-74	N (Atlanta)
Away: 0-1	_		1998-99	W 74-70	Н
Neutral: 1 1970-71				L 76-63	N (Atlanta)
1970-71	L 86-77 L 96-93	A N (LR)	1999-00	L 60-55 W 86-72	A N (Atlanta)
1984-85	W 84-79 (OT)	N (Honolulu)	2000-01	W 82-78	N (Atlalita)
1999-00	L 77-71	N (Hilo, Hawaii)	2000 01	L 87-78	N (Nashville)
			2001-02	L 71-58	A
Jackson S			2002-03	L 66-50	H
Arkansas Home: 9-0	leads 12-0		2003-04 2004-05		A H
Neutral: 3	0		2004-05		A
1990-91	W 126-88	N (LR)	2006-07		H
1991-92	W 89-66	N (LR)	2007-08		A
	W 123-76 W 96-80	N (PB) H	2008-09		H
	W 103-87	Н	2009-10	L 101-70 W 77-76 (OT)	A H
1995-96		 H	2010-11	W 77-70 (U1)	"
	W 124-74	Н	Kentucky \	Wesleyan	
	W 97-71	H		Wesleyan leads 1	-0
1998-99 1999-00	W 83-72	H H	Neutral: 0-		N.O. C
	W 107-78	H	1969-70	L 76-75	N (Lafayette, La.)
2002-03	W 81-44	H	Lamar Tec	h	
			Arkansas I	eads 1-0	
Jacksonvi			Home: 1-0		
Arkansas Home: 1:0			1963-64	W 86-80	Н
	W 73-67	Н	LaSalle		
			LaSalle lea	nds 1:0	
	lle University		Away: 0-1		
Arkansas			1947-48	L 69-58	A
Neutral: 1- 2003-04		N (LR)	Lincoomh		
2000 04	11 00 00	ie (Eii)	Lipscomb Arkansas I	eads 1.0	
Kansas			Home: 1-0		
Kansas lea	ads 8-5		2004-05	W 83-54	Н
Home: 2-2			1		
Away: 1-4 Neutral: 2	.2		Long Island		
1946-47		N (Kansas City)	Away: 0.1	n icans 1.0	
1961-62	L 85-74	A	1948-49	L 56-42	A
	W 64-62 (OT)	H			
	L 73-60 L 65-60	A H	Louisiana-	Lafayette	
	L 81-52	A	Tied 1-1 Home: 1-0		
1966-67	L 73-57	Н	Away: 0-1		
1976-77	W 67-63	A	1963-64	W 71-65	Н
1977-78	W 78-72	N (LR)	1969-70	L 94-85	A
1985-86 1986-87	L 89-78 W 103-86	A H	Louisiana-		
1990-91	L 93-81	N (Charlotte)	Arkansas I		
2005-06	W 65-64	N (Maui)	Home: 6-0		
			Neutral: 2-	1	
Kansas St Kansas St			1979-80	W 74-51	N (PB)
Home: 2.0	. Icaus 7-3		1982-83 1990-91	W 89-76 W 114-92	H N (PB)
Away: 1-2			1992-93		N (LR)
Neutral: 0			1995-96		
1946-47	L 56-41	N (Kansas City)	.000.00	W 75-67	Н
1956-57			1998-99	W 92-70	Н
1974.75	L 70-56	A	1998-99 2000-01	W 92-70 W 99-59	H H
	L 70-56 L 72-71 (20T) W 80-65		1998-99 2000-01 2004-05	W 92-70 W 99-59 W 85-43	Н Н Н
1974-75 1976-77 1979-80	L 72-71 (20T)	A A	1998-99 2000-01	W 92-70 W 99-59	H H
1976-77 1979-80	L 72-71 (20T) W 80-65 L 66-57 L 71-53	A A H N (PB) N (Lincoln, Neb.)	1998-99 2000-01 2004-05 2007-08	W 92-70 W 99-59 W 85-43 W 85-60	Н Н Н
1976-77 1979-80 1980-81	L 72-71 (20T) W 80-65 L 66-57 L 71-53 L 47-46 (0T)	A A H N (PB) N (Lincoln, Neb.) N (Kansas City)	1998-99 2000-01 2004-05 2007-08 Louisiana S	W 92-70 W 99-59 W 85-43 W 85-60 St.	H H H
1976-77 1979-80 1980-81 1981-82	L 72-71 (20T) W 80-65 L 66-57 L 71-53 L 47-46 (0T) L 65-64	A A H N (PB) N (Lincoln, Neb.) N (Kansas City) N (Dallas)	1998-99 2000-01 2004-05 2007-08 Louisiana : Arkansas I Since Ark.	W 92-70 W 99-59 W 85-43 W 85-60 St.	Н Н Н
1976-77 1979-80 1980-81	L 72-71 (20T) W 80-65 L 66-57 L 71-53 L 47-46 (0T)	A A H N (PB) N (Lincoln, Neb.) N (Kansas City)	1998-99 2000-01 2004-05 2007-08 Louisiana S Arkansas I Since Ark. 26-17	W 92-70 W 99-59 W 85-43 W 85-60 St. leads 30-22 Joined the SEC i	H H H
1976-77 1979-80 1980-81 1981-82 1990-91 1991-92	L 72-71 (20T) W 80-65 L 66-57 L 71-53 L 47-46 (0T) L 65-64 W 112-88	A A H N (PB) N (Lincoln, Neb.) N (Kansas City) N (Dallas) H	1998-99 2000-01 2004-05 2007-08 Louisiana : Arkansas I Since Ark.	W 92-70 W 99-59 W 85-43 W 85-60 St. leads 30-22 Joined the SEC i	H H H
1976-77 1979-80 1980-81 1981-82 1990-91 1991-92 Kent St.	L 72-71 (20T) W 80-65 L 66-57 L 71-53 L 47-46 (0T) L 65-64 W 112-88 W 70-59	A A H N (PB) N (Lincoln, Neb.) N (Kansas City) N (Dallas) H	1998-99 2000-01 2004-05 2007-08 Louisiana : Arkansas I Since Ark. 26-17 Home: 15-5 Away: 10- Neutral: 5-	W 92-70 W 99-59 W 85-43 W 85-60 St. leads 30-22 Joined the SEC i	H H H H in ' 91-92 : Ark. lead
1976-77 1979-80 1980-81 1981-82 1990-91 1991-92 Kent St. Arkansas	L 72-71 (20T) W 80-65 L 66-57 L 71-53 L 47-46 (0T) L 65-64 W 112-88 W 70-59	A A H N (PB) N (Lincoln, Neb.) N (Kansas City) N (Dallas) H	1998-99 2000-01 2004-05 2007-08 Louisiana : Arkansas I Since Ark. 26-17 Home: 15-5 Away: 10-1 Neutral: 5-1949-50	W 92-70 W 99-59 W 85-43 W 85-60 St. leads 30-22 Joined the SEC i	H H H H n '91-92: Ark. lead
1976-77 1979-80 1980-81 1981-82 1990-91 1991-92 Kent St. Arkansas Neutral: 1	L 72-71 (20T) W 80-65 L 66-57 L 71-53 L 47-46 (0T) L 65-64 W 112-88 W 70-59	A A H N (PB) N (Lincoln, Neb.) N (Kansas City) N (Dallas) H A	1998-99 2000-01 2004-05 2007-08 Louisiana : Arkansas I Since Ark. 26-17 Home: 15-5 Away: 10- Neutral: 5- 1949-50 1950-51	W 92-70 W 99-59 W 85-43 W 85-60 St. eads 30-22 Joined the SEC i 5 12 5 L 62-46 W 64-50	H H H n '91-92: Ark. lead A N (LR)
1976-77 1979-80 1980-81 1981-82 1990-91 1991-92 Kent St. Arkansas	L 72-71 (20T) W 80-65 L 66-57 L 71-53 L 47-46 (0T) L 65-64 W 112-88 W 70-59	A A H N (PB) N (Lincoln, Neb.) N (Kansas City) N (Dallas) H	1998-99 2000-01 2004-05 2007-08 Louisiana : Arkansas I Since Ark. 26-17 Home: 15-5 Away: 10-1 Neutral: 5-1 1949-5-1 1958-59	W 92-70 W 99-59 W 95-43 W 85-43 W 85-60 St. leads 30-22 Joined the SEC i 5 12 5 L 62-46 W 64-50 L 67-58	H H H n '91-92: Ark. lead A N (LR) N (Shreveport)
1976-77 1979-80 1980-81 1981-82 1990-91 1991-92 Kent St. Arkansas Neutral: 1 1981-82	L 72-71 (20T) W 80-85 L 66-57 L 71-53 L 47-46 (0T) L 65-64 W 112-88 W 70-59	A A H N (PB) N (Lincoln, Neb.) N (Kansas City) N (Dallas) H A	1998-99 2000-01 2004-05 2007-08 Louisiana : Arkansas I Since Ark. 26-17 Home: 15-5 Away: 10- Neutral: 5- 1949-50 1950-51	W 92-70 W 99-59 W 85-43 W 85-60 St. eads 30-22 Joined the SEC i 5 12 5 L 62-46 W 64-50	H H H n '91-92: Ark. lead A N (LR)
1976-77 1979-80 1980-81 1981-82 1990-91 1991-92 Kent St. Arkansas Neutral: 1- 1981-82 Kentucky	L 72-71 (20T) W 80-85 L 66-57 L 71-53 L 47-46 (0T) L 65-64 W 112-88 W 70-59 leads 1-0 U 91-49	A A H H N (PB) N (Lincoln, Neb.) N (Kansas City) N (Dallas) H H A N (LR)	1998-99 2000-01 2004-05 2007-08 Louisiana: Arkansas I Since Ark. 26-17 Home: 15-1 Away: 10-1 Neutral: 5- 1949-50 1950-51 1958-59 1961-62 1962-63 1977-78	W 92-70 W 99-59 W 95-43 W 85-43 W 85-60 St. leads 30-22 Joined the SEC i 5 12 5 L 62-46 W 64-50 L 67-58 W 84-81 (OT) L 72-70 W 67-62	H H H H N O'91-92: Ark. lead A N (LR) N (Shreveport) N (Shreveport) N (A
1976-77 1979-80 1980-81 1981-82 1990-91 1991-92 Kent St. Arkansas Noutral: 1- 1981-82 Kentucky Kentucky Since Ark.	L 72-71 (20T) W 80-85 L 66-57 L 71-53 L 47-46 (0T) L 65-64 W 112-88 W 70-59	A A H H N (PB) N (Lincoln, Neb.) N (Kansas City) N (Dallas) H H A N (LR)	1998-99 2000-01 2004-05 2007-08 Louisiana: Since Ark. 26-17 Hone: 15- 1949-50 1950-51 1958-59 1961-62 1962-63 1977-78 1979-80	W 92-70 W 99-59 W 85-43 W 85-60 St. leads 30-22 Joined the SEC i 5 12 5 L 62-46 W 64-50 L 67-58 W 84-81 (OT) L 72-70 W 67-62 L 56-55	H H H H N '91-92: Ark. lead A N (LR) N (Shreveport) N (Shreveport) N (LR) N (LR)
1976-77 1979-80 1980-81 1981-82 1990-91 1991-92 Kent St. Arkansas Noutral: 1- 1981-82 Kentucky Kentucky Since Ark. Home: 5-5	L 72-71 (20T) W 80-65 L 66-57 L 71-53 L 47-46 (0T) L 65-64 W 112-88 W 70-59 leads 1-0 -0 W 91-49 leads 24-8 Joined the SEC	A A H H N (PB) N (Lincoln, Neb.) N (Kansas City) N (Dallas) H H A N (LR)	1998-99 2000-01 2004-05 2007-08 Louisiana: Arkansas I Since Ark. 26-17 Home: 15-1 Away: 10-1 Neutral: 5- 1949-50 1950-51 1958-59 1961-62 1962-63 1977-78	W 92-70 W 99-59 W 85-43 W 85-60 St. leads 30-22 Joined the SEC i 5-12 5-12 5-12 6-7-58 W 84-81 (OT) L 72-70 W 67-62 L 56-55 W 86-76	H H H H H N N ST-92: Ark. lead
1976-77 1979-80 1980-81 1981-82 1990-91 1991-92 Kent St. Arkansas Noutral: 1- 1981-82 Kentucky Kentucky Since Ark.	L 72-71 (20T) W 80-85 L 66-57 L 71-53 L 47-46 (0T) L 65-64 W 112-88 W 70-59 Leads 1-0 0 W 91-49 Leads 24-8 Joined the SEC	A A H H N (PB) N (Lincoln, Neb.) N (Kansas City) N (Dallas) H H A N (LR)	1998-99 2000-01 2004-05 2007-08 Louisiana: Since Ark. 26-17 Hone: 15- 1949-50 1950-51 1958-59 1961-62 1962-63 1977-78 1979-80	W 92-70 W 99-59 W 85-43 W 85-60 St. leads 30-22 Joined the SEC i 5 12 5 L 62-46 W 64-50 L 67-58 W 84-81 (OT) L 72-70 W 67-62 L 56-55	H H H H N '91-92: Ark. lead A N (LR) N (Shreveport) N (Shreveport) N (LR) N (LR)
1976-77 1979-80 1980-81 1981-82 1990-91 1991-92 Kent St. Arkansas Neutral: 1 1981-82 Kentucky Kentucky Since Ark. Home: 5-5 Away: 2-1 Neutral: 1 1945-46	L 72-71 (20T) W 80-65 L 66-57 L 71-53 L 47-46 (0T) L 65-64 W 112-88 W 70-59 leads 1-0 -0 W 91-49 leads 24-8 Joined the SEC 1 8 L 62-46	A A H N (PB) N (Lincoln, Neb.) N (Kansas City) N (Dallas) H A N (LR)	1998-99 2000-01 2004-05 2007-08 Louisiana: Arkansas I Since Ark. 26-17 Hone: 15-4 Away: 10- Neutral: 5- 1949-50 1950-63 1952-63 1957-78 1977-78 1979-80 1990-81	W 92-70 W 99-59 W 98-543 W 85-43 W 85-60 St. leads 30-22 Joined the SEC i 5 12 5 L 62-46 W 64-50 L 67-58 W 84-81 (0T) L 72-70 W 67-62 L 56-55 W 86-76 L 72-56 W 101-90 W 106-92 (0T)	H H H H H N '91-92: Ark. lead A N (LR) N (Shreveport) N (Shreveport) N (LR) N (LR) N N (LR) N N (New Orleans) A H
1976-77 1979-80 1980-81 1981-82 1990-91 1991-92 Kent St. Arkansas Neutral: 1 1981-82 Kentucky Kentucky Since Ark. Home: 5-5 Away: 2-1 Neutral: 1 1945-46 1948-49	L 72-71 (20T) W 80-85 L 66-57 L 71-53 L 47-46 (0T) L 65-64 W 112-88 W 70-59 leads 1-0 -0 W 91-49 leads 24-8 Joined the SEC 1 8 L 62-46 L 76-39	A A H H N (PB) N (Lincoln, Neb.) N (Kansas City) N (Gallas) H H A N (LR)	1998-99 2000-01 2004-05 2007-08 Louisiana : Arkansas I Since Ark. 26-17 Home: 15-1 Away: 10- Neutral: 5- 1948-50 1950-51 1958-59 1961-62 1962-63 1977-78 1979-80 1980-81	W 92-70 W 99-59 W 95-43 W 85-43 W 85-60 St. eads 30-22 Joined the SEC i 5 12 5 162-46 W 64-50 L 67-58 W 84-81 (0T) L 72-70 W 67-62 L 56-55 W 98-76 L 72-56 W 101-90 W 106-92 (0T) W 91-79	H H H H H N '91-92: Ark. lead A N (LR) N (Shreveport) N (LR) A N (LR) N (LR) N (New Orleans) A H A
1976-77 1979-80 1980-81 1981-82 1990-91 1991-92 Kent St. Arkansas Neutral: 1- 1981-82 Kentucky Kentucky Since Ark. Home: 5-5 Away: 2-1 Neutral: 1- 1945-46 1948-49 1949-50	L 72-71 (20T) W 80-85 L 66-57 L 66-57 L 71-53 L 47-46 (0T) L 65-64 W 70-59 leads 1-0 0 W 91-49 leads 24-8 Joined the SEC 1 8 L 62-46 L 76-39 L 57-53	A A H N (PB) N (Lincoln, Neb.) N (Kansas City) N (Dallas) H A N (LR)	1998-99 2000-01 2004-05 2007-08 Louisiana: Arkansas I Since Ark. 26-17 Home: 15-1 1949-50 1950-51 1958-59 1961-62 1962-63 1977-78 1979-80 1980-81 1991-92	W 92-70 W 99-59 W 99-59 W 85-43 W 85-60 St. leads 30-22 Joined the SEC i 5 12 5 L 62-46 W 64-50 L 67-58 W 84-81 (OT) L 72-70 W 67-62 L 56-55 W 86-76 L 72-56 W 101-90 W 106-92 (OT) W 91-79 W 88-75	H H H H N '91-92: Ark. lead A N (LR) N (Shreveport) N (Shreveport) N (LR) A N (LR) N (New Orleans) A H A H
1976-77 1979-80 1980-81 1981-82 1990-91 1991-92 Kent St. Arkansas Neutral: 1- 1981-82 Kentucky Kentucky Since Ark. Home: 5-5 Away: 2-1 Neutral: 1- 1945-46 1948-49 1949-50	L 72-71 (20T) W 80-85 L 66-57 L 71-53 L 47-46 (0T) L 65-64 W 112-88 W 70-59 leads 1-0 -0 W 91-49 leads 24-8 Joined the SEC 1 8 L 62-46 L 76-39	A A H H N (PB) N (Lincoln, Neb.) N (Kansas City) N (Gallas) H H A N (LR)	1998-99 2000-01 2004-05 2007-08 Louisiana: Arkansas I Since Ark. 26-17 Hone: 15-4 Away: 10- Neutral: 5- 1949-50 1950-63 1952-63 1957-78 1977-78 1979-80 1990-81	W 92-70 W 99-59 W 98-53 W 85-60 St. leads 30-22 Joined the SEC i 5 12 5 L 62-46 W 64-50 L 67-58 W 84-81 (0T) L 72-70 W 67-62 L 56-55 W 88-76 L 72-56 W 101-90 W 106-92 (0T) W 91-79 W 88-75 W 88-75 W 88-83	H H H H H N '91-92: Ark. lead A N (LR) N (Shreveport) N (Shreveport) N (LR) N (LR) N (New Orleans) A H A H H
1976-77 1979-80 1980-81 1981-82 1990-91 1991-92 Kent St. Arkansas Neutral: 1 1981-82 Kentucky Kentucky Since Ark Home: 5-5 Away: 2-1 Neutral: 1 1945-46 1948-49 1949-50 1977-78	L 72-71 (20T) W 80-65 L 66-57 L 71-53 L 47-46 (0T) L 65-64 W 112-88 W 70-59 leads 1-0 -0 W 91-49 leads 24-8 Joined the SEC 1 8 L 62-46 L 76-39 L 57-53 L 64-59	A A H H N (PB) N (Lincoln, Neb.) N (Kansas City) N (Dallas) H A N (LR) UK leads 19-8 A A N (LR) N (LR) N (St. Louis)	1998-99 2000-01 2004-05 2007-08 Louisiana: Arkansas I Since Ark. 26-17 Home: 15-1 1949-50 1950-51 1958-59 1961-62 1962-63 1977-78 1979-80 1980-81 1991-92	W 92-70 W 99-59 W 99-59 W 85-43 W 85-60 St. leads 30-22 Joined the SEC i 5 12 5 L 62-46 W 64-50 L 67-58 W 84-81 (OT) L 72-70 W 67-62 L 56-55 W 86-76 L 72-56 W 101-90 W 106-92 (OT) W 91-79 W 88-75	H H H H H N '91-92: Ark. lead A N (LR) N (Shreveport) N (Shreveport) N (LR) N (LR) N (New Orleans) A H A H H
1976-77 1979-80 1980-81 1981-82 1990-91 1991-92 Kent St. Arkansas Neutral: 1- 1981-82 Kentucky Kentucky Since Ark Home: 5-5 Away: 2-1 Neutral: 1- 1945-46 1948-49 1948-50 1977-78 1991-92	L 72-71 (20T) W 80-65 L 66-57 L 71-53 L 47-46 (0T) L 65-64 W 112-88 W 70-59 Leads 1-0	A A H H N (PB) N (Lincoln, Neb.) N (Lincoln, Neb.) N (Kansas City) N (Dallas) H A N (LR) UK leads 19-8 A A N (LR) N (St. Louis) A H A	1998-99 2000-01 2004-05 2007-08 Louisiana: Arkansas I Since Ark. 26-17 Home: 15-1 Away: 10- Neutral: 5- 1958-59 1951-62 1952-63 1977-78 1979-80 1990-81	W 92-70 W 99-59 W 95-43 W 85-43 W 85-60 St. leads 30-22 Joined the SEC i 5- 12 5- 12 5- 12 5- 12 6- 12 5- 12 12 12 12 12 12 12 12 12 14 17 17 17 17 17 17 17 17 17 17 17 17 17	H H H H H N '91-92: Ark. lead A (LR) N (Shreveport) N (Shreveport) N (LR) A (LR) N (New Orleans) A H A H A A
1976-77 1979-80 1980-81 1981-82 1990-91 1991-92 Kent St. Arkansas Neutral: 1 1981-82 Kentucky Kentucky Since Ark. Home: 5-5 Away: 2-1 Neutral: 1 1945-46 1948-49 1949-50 1977-78 1991-92	L 72-71 (20T) W 80-65 L 66-57 L 71-53 L 47-46 (0T) L 65-64 W 112-88 W 70-59 leads 1-0 -0 W 91-49 leads 24-8 Joined the SEC 1 8 L 62-46 L 76-39 L 57-53 L 64-59 W 105-88 W 101-94 L 92-81 W 90-82	A A H N (PB) N (Lincoln, Neb.) N (Kansas City) N (Dallas) H A N (LR) UK leads 19-8 A A N (LR) N (St. Louis) A H A A	1998-99 2000-01 2004-05 2007-08 Louisiana: Arkansas I Since Ark. 26-17 Home: 15-1 Away: 10- Neutral: 5- 1958-59 1951-62 1952-63 1977-78 1979-80 1990-81	W 92-70 W 99-59 W 98-53 W 85-60 St. leads 30-22 Joined the SEC i 5 12 5 L 62-46 W 64-50 L 67-58 W 84-81 (0T) L 72-70 W 67-62 L 56-55 W 86-76 L 72-56 U 70-79 W 101-90 W 106-92 (0T) W 91-79 W 88-75 W 88-75 W 88-83 W 108-105 (0T) W 105-81 W 92-90 W 76-68	H H H H H n '91-92: Ark. lead A N (LR) N (Shreveport) N (Shreveport) N (LR) N N (LR) N N (New Orleans) A H A H H H A H H H H H H H H H H H H
1976-77 1979-80 1980-81 1981-82 1990-92 Kent St. Arkansas Neutral: 1- 1981-82 Kentucky Kentucky Since Ark. Home: 5-5 Away: 2-1 Neutral: 1- 1945-46 1948-49 1949-50 1977-82 1992-93	L 72-71 (20T) W 80-85 L 66-57 L 71-53 L 47-46 (0T) L 65-64 W 112-88 W 70-59 leads 1-0 -0 W 91-49 leads 24-8 Joined the SEC 1 8 L 62-46 L 76-39 L 57-53 L 64-59 W 101-94 L 92-81 W 90-82 L 90-78	A A A H N (PB) N (Lincoln, Neb.) N (Kansas City) N (Dallas) H A A A N (LR) N (St. Louis) A A N (Memphis)	1998-99 2000-01 2004-05 2007-08 Louisiana : Arkansas I Since Ark. 26-17 Home: 15-1 Away: 10- Neutral: 5- 1948-50 1950-51 1958-59 1961-62 1977-78 1979-80 1980-81 1991-92 1992-93 1993-94 1994-95	W 92-70 W 99-59 W 99-59 W 95-53 W 85-60 St. eads 30-22 Joined the SEC i 5 12 5 L 62-46 W 64-50 L 67-58 W 84-81 (0T) L 72-70 W 67-62 L 72-56 W 98-76 L 72-56 W 101-90 W 106-92 (0T) W 91-79 W 88-75 W 84-83 W 108-105 (0T) W 105-81 W 92-90 W 76-68 W 94-79	H H H H H
1976-77 1979-80 1980-81 1981-82 1990-91 1991-92 Kent St. Arkansas Neutral: 1- 1981-82 Kentucky Kentucky Since Ark Home: 5-5 Away: 2-1 Neutral: 1- 1945-46 1948-49 1948-50 1977-78 1991-92	L 72-71 (20T) W 80-65 L 66-57 L 71-53 L 47-46 (0T) L 65-64 W 112-88 W 70-59 leads 1-0 -0 W 91-49 leads 24-8 Joined the SEC 1 8 L 62-46 L 76-39 L 57-53 L 64-59 W 105-88 W 101-94 L 92-81 W 90-82	A A H N (PB) N (Lincoln, Neb.) N (Kansas City) N (Dallas) H A N (LR) UK leads 19-8 A A N (LR) N (St. Louis) A H A A	1998-99 2000-01 2004-05 2007-08 Louisiana: Arkansas I Since Ark. 26-17 Home: 15-1 1995-51 1958-59 1961-62 1962-63 1977-78 1979-80 1990-81 1991-92 1992-93	W 92-70 W 99-59 W 98-53 W 85-60 St. leads 30-22 Joined the SEC i 5 12 5 L 62-46 W 64-50 L 67-58 W 84-81 (OT) L 72-70 W 67-62 L 56-55 W 86-76 L 72-56 W 101-90 W 106-92 (OT) W 91-79 W 88-75 W 84-83 W 108-105 (OT) W 105-81 W 92-90 W 76-68 W 94-79 W 92-57	H H H H H N '91-92: Ark. lead A (LR) N (Shreveport) N (Shreveport) N (AR) A (LR) N (New Orleans) A H H A A H A A H A A H A A H
1976-77 1979-80 1980-81 1981-82 1990-92 Kent St. Arkansas Neutral: 1- 1981-82 Kentucky Kentucky Since Ark. Home: 5-5 Away: 2-1 Neutral: 1- 1945-46 1948-49 1949-50 1977-82 1992-93	L 72-71 (20T) W 80-85 L 66-57 L 71-53 L 47-46 (0T) L 65-64 W 112-88 W 70-59 leads 1-0 -0 W 91-49 leads 24-8 Joined the SEC 1 8 L 62-46 L 76-39 L 57-53 L 64-59 W 105-88 W 101-94 L 92-81 W 90-82 L 90-78 W 99-82 L 90-78 W 99-82 L 95-93 (0T) L 88-73	A A H N (PB) N (Lincoln, Neb.) N (Kansas City) N (Kansas City) H A N (LR) UK leads 19-8 A A A N (LR) N (St. Louis) A H A A N (Memphis) H A A N (Memphis) H A A N (Atlanta) A	1998-99 2000-01 2004-05 2007-08 Louisiana : Arkansas I Since Ark. 26-17 Home: 15-1 Away: 10- Neutral: 5- 1948-50 1950-51 1958-59 1961-62 1977-78 1979-80 1980-81 1991-92 1992-93 1993-94 1994-95	W 92-70 W 99-59 W 95-59 W 95-53 W 85-60 St. eads 30-22 Joined the SEC i 5 12 5 L 62-46 W 64-50 L 67-58 W 84-81 (0T) L 72-70 W 67-62 L 72-56 W 98-76 L 72-56 W 101-90 W 106-92 (0T) W 91-79 W 88-75 W 84-83 W 108-105 (0T) W 105-81 W 92-90 W 76-68 W 94-79	H H H H H
1976-77 1979-80 1980-81 1981-82 1990-91 1991-92 Kent St. Arkansas Neutral: 1 1981-82 Kentucky Kentucky Since Ark Home: 5-5 Away: 2-1 Neutral: 1 1945-46 1948-49 1949-50 1977-78 1991-92 1992-93	L 72-71 (20T) W 80-65 L 66-57 L 71-53 L 47-46 (0T) L 65-67 W 9112-88 W 70-59 leads 1-0 -0 W 91-49 leads 24-8 Joined the SEC 1 8 L 62-46 L 76-39 L 57-53 L 64-59 W 105-88 W 101-94 L 92-81 W 90-82 L 90-78 W 94-92 L 95-93 (0T)	A A H H N (PB) N (Lincoln, Neb.) N (Kansas City) N (Dallas) H A N (LR) C Louis) A A A N (LR) N (St. Louis) A A A N (Memphis) H N (Atlanta)	1998-99 2000-01 2004-05 2007-08 Louisiana: Arkansas I Since Ark. 26-17 Home: 15-1 Howe:	W 92-70 W 99-543 W 85-43 W 85-60 St. leads 30-22 Joined the SEC id 5 12 5 L 62-46 W 64-50 L 67-58 W 84-81 (0T) L 72-70 W 67-62 L 56-55 W 88-76 L 72-56 W 101-90 W 106-92 (0T) W 91-79 W 88-75 W 84-83 W 108-105 (0T) W 105-81 W 92-90 W 76-68 W 94-79 W 82-57 L 66-64	H H H H H H n '91-92: Ark. lead A (LR) N (Shreveport) N (Shreveport) N (LR) A (LR) N (New Orleans) A H H A A H A A H A A H A A H A A H A A H A A H A A

1999-00	L 96-75	A
	L 78-67	Н
	W 69-67	N (Atlanta)
2000-01	W 59-52	A
	W 87-70	Н
	W 77-72	N (Nashville)
2001-02	L 75-69	A
	L 67-63	Н
2002-03	W 73-65	Н
	L 75-56	A
	L 85-56	N (New Orleans)
2003-04	L 66-55	Н
	L 65-52	A
2004-05	L 66-63 (OT)	Α
	W 65-62	Н
2005-06	L 63-58	Н
	L 78-77	Α
2006-07	W 72-52	Н
	L 71-67	A
2007-08	W 68-52	A
	W 87-61	Н
2008-09	L 79-69	Α
	L 72-69	Н
2009-10	W 87-52	Н
	L 65-54	A
2010-11	L 56-53	A
	W 80-61	Н
Louisiana	Tech	
Arkansas	leads 5-0	
Home: 3-0		
Neutral: 2	·0	
1986-87	W 90-64	N (LR)
1990-91	W 114-97	N (LR)
2002-03	W 72-60	Н
2003-04	W 68-56	H
2006-07	W 80-50	H
Louisville		
Louisville	leads 4-3	
Home: 0-1		
Away: 1-0		
Neutral: 2		N (O' ' ')
1978-79	W 73-62	N (Cincinnati)
1980-81	W 74-73	N (Austin, Texas)
1982-83	L 65-63	N (Knoxville, Tenn.)
1988-89	L 93-84	N (Indianapolis)
1996-97	L 91-88 (OT)	H
1997-98	W 100-83	A N.O. I
2009-10	L 96-66	N (St. Louis)
A Company	WAN	

Loyola-Nev Arkansas I Neutral: 1- 1965-66	eads 1-0	N (El Paso)
MacMurra Arkansas I Home: 1-0		
	W 100-66	Н
Maine Arkansas I Home: 1:0	eads 1-0	
2001-02	W 64-47	Н
Marist Arkansas I Neutral: 0-		
2006-07	W 73-64	N (Orlando, Fla.)
Maryland Maryland I Home: 1-0 Away: 0-1 Neutral: 0-		
1987-88		A
1988-89	W 73-68	Н
2005-06	L 75-62	N (Maui)
Arkansas I Home: 1-0	Eastern Shore eads 1-0 W 100-40	Н
Marquette Arkansas I Neutral: 1- 1995-96	eads 1-0 O	N (Providence, R.I.)
Massachus Massachus Neutral: 0-	setts setts leads 2-0 2	N (Howarice, II.I.)
1994-95	L 104-80	N (Springfield, Mass.)
1995-96	L 79-63	N (Atlanta)
McNeese S Arkansas I Home: 1:0	eads 1-0	
1996-97	W 95-68	Н
200	100	70.00



With the 1994 national championship team in attendance, Stef Welsh had 14 points and four assists in the win over Georgia.

Loyola-Marymount					
Arkansas	leads 3-0				
Home: 1.0					
Neutral: 2	-0				
1947-48	W 60-47	N (San Francisco)			
1979-80	W 76-66	Н			
1988-89	W 120-101	N (Indianapolis)			
Loyola-Ch	icago				
Loyola-Chicago leads 1-0					
Home: 0-1					
1962-63	L 81-62	A			

Memphis	Memphis			
Arkansas	leads 11-10			
Home: 5-1				
Away: 4-5				
Neutral: 2	-4			
1966-67	L 43-36	Α		
1971-72	L 92-77	Α		
1972-73	L 87-86	N (LR)		
1976-77	L 69-62	N (LR)		
1977-78	W 95-70	Α		
1978-79	W 82-69	N (LR)		
1979-80	L 74-67	Α		

IIE5	UFF	JHUS 🤻
1991-92	L 92-88	A
	L 82-80	N (Milwaukee)
1992-93	W 81-76	Н
1993-94	W 96-78	A
1994-95	W 88-87	Н
	W 96-91 (OT)	N (Kansas City)
1995-96	L 94-72	A
1996-97	W 79-63	Н
1997-98	W 75-72	A
1998-99	W 99-74	Н
1999-00	L 76-71	A
2000-01	W 74-68	Н
2001-02	W 90-73	A
2002-03	L 72-67	H
Mercer		
Arkansas Home: 2-0		
Neutral: 2		
	W 73-67	N (Austin, Texas)
	W 82-62	N (PB)
1999-00	W 71-54	N (Hilo, Hawaii)
1000 00	W 85-60	Н
Mexico U	niversity	
Arkansas		
Home: 1-0		
1946-47	W 55-37	Н
Miami (Fla	a.)	
Miami lea		
Neutral: 0	-1	
1999-00	L 75-71	N (Nashville)
Michigan		
Michigan	leads 3-2	
Home: 1-0		
Away: 0-1		
Neutral: 1		
1966-67		N (Los Angeles)
1980-81	L 78-65	A
1981-82	W 83-72	Н
1993-94	W 76-68	N (Dallas)
1996-97	L 77-62	N (New York City)
Michigan		
	St. leads 2·0	
Neutral: 0		
	L 86-71	N (Maui, Hawaii)
1995-96	L 75-72	N (Auburn Hills, Mich.)
Minnesota	8	

1001-02	L 00-7 I	iv (ividui, i idvvdii)	
1995-96	L 75-72	N (Auburn Hills, Mi	ch.
Minnesot	a		
Arkansas	leads 2-1		
Away: 0-1			
Neutral: 2	·0		
1984-85	W 56-46	N (PB)	
1005.00	1.71.04		

1984-85	W 56-46	N (PB)			
1985-86	L 71-64	Α			
1991-92	W 92-83	N (Maui, Hawaii)			
Mississippi (Ole Miss) Arkansas leads 41-27 Since Ark. Joined the SEC in '91-92: Ole Miss					

leads 20-20 **Home:** 12-9

Away: 6-1	6	
Neutral: 2	3-2	
1937-38	W 47-43	N (Memphis)
	W 48-46	N (LR)
1950-51	W 45-35	N (Memphis)
	L 45-41	N (LR)
1951-52	W 66-58	N (LR)
	W 68-66	N (Memphis)
1952-53	W 104-72	N (LR)
1953-54	W 89-76	N (Memphis)
1954-55	W 74-64	N (LR)
1955-56	W 85-69	N (Memphis)
1957-58	W 61-58	N (LR)
1958-59	W 83-81(OT)	N (Memphis)
1959-60	L 78-63	N (LR)
1960-61	W 77-71	N (Blytheville, Ark
1961-62	W 59-54	N (LR)
1962-63	W 90-60	N (Blytheville, Ark
1963-64	W 76-68	N (Shreveport)
1964-65	W 82-48	N (Shreveport)
1967-68	W 64-62	N (LR)
1968-69	L 65-61 (OT)	A
1973-74	L 117-66	A

1974-75

1978-79

1979-80 1986-87

1987-88

1988-89

1989-90

1991-92

L 84-73

W 67-66

W 67-59 W 70-56 W 79-40

W 74-68

W 90-76 W 114-93 W 100-83 N (Memphis) N (LR) N (Memphis) N (PB)

N (Memphis) N (PB)



Courtney Fortson recorded the second triple-double in school history with 20 points, 10 rebounds and 11 assists against North Carolina Central on Dec. 10, 2008.

1992-93	W 90-78	H	1971-72	L 79-75	A
	W 85-63	A	1974-75	W 75-72	A
1993-94	W 87-61	Н	1977-78	W 94-61	N (LR)
	W 90-73	A	1991-92	W 99-78	Н
1994-95	L 76-71	A		W 84-76	A
	W 85-70	Н	1992-93	L 80-76 (OT)	A
1995-96	W 63-62	A		W 115-58	Н
	W 79-73	Н	1993-94	L 72-71	A
1996-97	L 91-74	Н		W 80-62	Н
	L 71-52	A	1994-95	W 79-74	Н
1997-98	W 100-87	Н		L 83-62	A
	L 81-65	A	1995-96	W 80-68	Н
1998-99	L 76-65	Н		L 78-63	A
	L 89-81	A	1996-97	W 98-64	H
1999-00	W 71-64	H		L 93-77	A
	L 87-82	A	1997-98	W 83-70	Н
2000-01	L 53-48	H		W 76-73	A
	L 84-73	Α	1998-99	W 61-59	A
2001-02	L 70-64	 H	1000 00	W 82-62	H
200.02	L 79-67	 A		W 84-79 (OT)	N (Atlanta)
2002-03	L 73-54	A	1999-00	W 83-73	Н
2002 00	L 64-54	H H	1000 00	W 87-81	A
2003-04	W 86-78	H I	2000-01	L 87-73	A
2000 04	L 55-45	 A	2000 01	W 83-72	Н
2004-05	W 69-46	Ĥ	2001-02	W 75-64	H
2004 00	W 66-65	 A	2001 02	L 89-83	Α
2005-06	W 71-58	Ĥ	2002-03	L 84-54	A
2003-00	L 73-70	A	2002-03	W 53-51	Н
2006-07	L 74-72	Ä	2003-04	L 80-62	A
2000-07	W 83-66	ĥ	2003-04	L 77-70	Н
2007-08	W 75-69	" H	2004-05	L 80-55	A
2007-00	L 81-72	A	2004-00	L 57-55	H
2008-09	L 74-65	Ä	2005-06	L 69-67	A
2000-03	L 98-91 (OT)	ĥ	2003-00	W 80-70	H
2009-10	W 80-73	 A	2006-07	L 84-60	A
2009-10	L 68-66	ĥ	2000-07	W 67-58	Н
2010-11	L 69-60	" H		W 81-72	N (Atlanta)
2010-11	L 84-74	A	2007-08	W 78-58	H (Atlalita)
	L 04-74	Α	2007-00	L 80-74	A
Mississippi	Callaga		2008-09	L 70-56	H
Arkansas l			2000-03	L 86-77	A
Neutral: 1-0			2009-10	L 82-80	A
1990-91	W 96-57	N (PB)	2003-10	W 67-62	Н
1890-91	W 90-37	IN (FD)	2010-11	L 67-56	Α
Mississippi			2010-11	L 87-36 L 88-78	H
Arkansas l				L 88-78	п
		ı ' 91-92 : Ark. leads 21-21	Missississ	: V-II C4	
Home: 17-5		1 31-32. AIK. IEAUS 21-21	Mississipp Arkansas I		
				eaus 4-u	
Away: 5-18			Home: 4-0	W 00 70	ш
Neutral: 5-1 1951-52	L 79-39	A	1986-87 1987-88	W 98-79 W 91-71	H
1952-53	L 79-39 W 102-71	H H	2009-10		Н
		**	2009-10	W 91-54	H H
1964-65	W 84-69	N (Jackson, Miss.)	2010-11	W 87-64	п
1965-66	W 69-61	N (LR)			
1969-70	L 76-74	N (Memphis)			

П	Missouri		
		leads 19-18 o	
П	Home: 10-1 Away: 8-1		
П	Neutral: 1	-N	
П	1950-51	L 54-32 W 49-43 W 65-64 W 64-63	A
П	1951-52	W 49-43	H A
П	1952-53	W 64-63	A H
П	1954-55	L 77-58	Α
П	1955-56	L 77-58 L 51-50 L 72-52 W 55-45	Н
П	1956-57	L 72-52	A
П			H A
П	1959-60	L 75-71	Н
П	1960-61	L 75-71 W 84-75 W 72-68 W 70-61	Α
П	1961-62	W 72-68	H
	1962-63	W /U-61 I 76.74	A H
	1964-65	L 76-74 L 81-71 W 75-62 L 73-66	A
	1965-66	W 75-62	Н
	1966-67	L 73-66	A
П	1967-68 1968-69 1969-70 1970-71 1971-72	L 74-52 I 60-59	H H
П	1969-70	L 58-51	Α
	1970-71	L 80-78	Н
П	1971-72	L 74-73	A N (Analysis and Alaska
	1988-89	W 81-73 I 83-78	N (Anchorage, Alaska A
	1989-90	L 89-88	H
П	1990-91	W 81-73 L 83-78 L 89-88 W 95-82	A
П	1991-92	L 87-76	H
П	1992-93	W 120-68	A H
1	1994-95	W 94-71	A
	1995-96	L 87-76 W 73-68 W 120-68 W 94-71 W 104-93	Н
	1996-97	W 80-76	A H
	2004-05	W 62-52	A
	2005-06	W 75-46 W 62-52 W 66-63	Н
	2006-07	L 86-64	Α
	2007-08	W 94-91	Н
	Missouri-l	Cansas City	
	Arkansas		
	Home: 1.0 2006-07	W 71-61	Н
	2000-07	W / 1-01	"
	Missouri-S	St. Louis	
	Arkansas	leads 4-1	
	Home: 4.0 Away: 0.1		
	1970-71	W 91-84 L 85-79	Н
		L 85-79	A
	1972-73	W 104-78	H H
	1977-76	W 87-65 W 79-50	H
	Missouri S Arkansas		
	Home: 11-		
	Away: 5.5		
	Neutral: 2		
	1923-24	L 38-31 W 22-21	H H
	1927-28	L 45-31	A
	1929-30	L 40-21	A
	1931-32	W 41-38 W 37-19	A A
	1933-34	W 37-19 L 16-13	A
		W 22-15	Н
	1942-43	W 47-31	A
	1946-47 1975-76	W 62-55 W 83-57	N (Joplin, Mo.) H
	1976-77	W 72-71	A
	1977-78	W 65-47	Н
	1980-81	W 98-65	Н
	1982-83 1983-84	W 87-66 W 56-41	N (LR) A
	1984-85	W 70-56	Ĥ
	1985-86	W 68-67	Н
	1986-87	L 56-49	A
	1987-88 2005-06	W 53-47 W 79-75	H H
	2007-08	W 70-51	H
	2008-09	L 62-57	A
	2009-10	W 66-62 (OT)	Н
	Missouri V	Western	
	Arkansas	leads 1-0	
	Home: 1.0 1972-73		Н
	1012-13	11 03-01	

Monteval Arkansas	leads 3-0		North Car N.C. St. le	ads 1-0	
Home: 2-0 Neutral: 1			Neutral: 0 1983-84	-1 L 65-60	N (Anabaraga Alask
1991-92	·u W 91-70	N (LR)	1803-04	r 00-00	N (Anchorage, Alask
1993-94	W 131-63	Н	North Tex	as	
1994-95	W 122-64	Н		leads 13-0	
Ι			Home: 7-0		
Morgan S Tied 1-1	ī.		Away: 1.0 Neutral: 5		
Home: 1-1			1932-33	W 34-20	Н
1986-87	W 106-57	Н		W 36-26	Н
2009-10	L 97-94	Н	1937-38	W 32-21	N (Okla. City)
Museum C			1947-48 1960-61	W 62-49	N (LR)
Murray S			1961-62	W 94-80 W 68-61	H A
Home: 2-0			1978-79	W 96-71	N (LR)
Away: 1-1			1983-84	W 93-64	N (PB)
Neutral: 1			1986-87	W 99-96(OT)	N (LR)
1937-38 1940-41	L 43-40 W 52-30	A A	1998-99 2000-01	W 100-77 W 97-77	H H
1991-92	W 80-69	N (Milwaukee)	2003-01	W 96-71	н
1993-94	W 93-67	Н	2008-09	W 86-75	Н
1994-95	W 94-69	Н			
1997-98	L 94-83	N (San Juan, P.R.)		Oklahoma St.	
Nebraska			Home: 21-	leads 24-0 ∩	
Arkansas	leads 6-2		Away: 3-0		
Home: 0-1			1923-24	W 19-13	A
Away: 2-1				W 33-12	A
Neutral: 4				W 43-22	H
1932-33 1946-47	W 41-24 W 57-46	A N (Kansas City)	1926-27	W 42-14 W 27-13	H H
1980-81	W 64-52	N (LR)	1320-27	W 27-13 W 25-19	H
1981-82	W 51-50	Α	1927-28	W 59-29	H
1982-83	W 64-58	N (LR)		W 61-24	Н
1983-84	L 67-54	A	1928-29	W 54-28	H
1986-87 1997-98	L 78-71 W 74-65	H N (Boise, Idaho)	1929-30	W 54-34 W 57-26	H H
1337-30	W 74-03	N (Duise, Idalia)	1323-30	W 37-20 W 37-17	H
Nevada-La	as Vegas		1930-31	W 36-29	Н
UNLV lead				W 39-21	Н
Home: 1-1			1931-32	W 46-28	H
Away: 0-1 1989-90	L 101-93	A	1932-33	W 43-31 W 31-16	H A
1990-91	L 112-105	H	1002-00	W 33-10	Ĥ
1996-97	W 86-73	Н	1933-34	W 30-19	Н
				W 27-23	Н
New Mex			1934-35	W 38-21	H
Arkansas Home: 1:0			1935-36	W 53-14 W 47-19	H H
Neutral: 1			1939-30	W 47-13 W 50-19	H
1957-58	W 59-50	Н			
1998-99	W 66-60	N (Fairbanks, Alaska)		ern Illinois	
N V	Haimania.		Arkansas Home: 1:0		
NYU leads	University 3.0		1997-98	W 114-56	Н
Away: 0-3			1007 00	11 11 1 00	
1945-46	L 63-62	A	Northern	Arizona	
1946-47	L 67-46	A	Arkansas	leads 1-0	
1947-48	L 85-62	A	Home: 1-0	W 101-75	Н
Nicholls S	it .		1996-97	W 101-75	п
Arkansas			Northwes	tern (La.) St.	
Home: 1-0	l		Arkansas		
2003-04	W 89-60	Н	Home: 5-1	_	
North Car	alina		Neutral: 2		
	olina leads 4:3			W 71-62 L 74-68	H H
Neutral: 3				W 81-74	N (LR)
	L 63-57	N (Greensboro, N.C.)		W 77-55	N (LR)
	L 64-58	N (Anchorage, Alaska)		W 111-76	H
	W 65-64 W 76-73	N (PB) N (Dallas)		W 115-47 W 90-59	H H
	L 80-74	N (E. Rutherford, N.J.)		W 95-56	Н
	W 75-67	N (Seattle)	2000 00	11 00 00	
2007-08	L 108-77	N (Raleigh, N.C.)		tern Oklahoma :	St.
٠			Arkansas		
Arkansas	olina A&T Jaade 3.0		Neutral: 1	·U W 45·44	N (Okla City)
Home: 2-0			1007-00	11 73 77	iv (Okia. Oity)
Neutral: 1			Notre Dan	ne	
	W 94-79	N (Okla. City)	Arkansas		
	W 103-49	Н	Neutral: 1		M (St. Louis)
2010-11	W 87-59	Н	1977-78	W 71-69	N (St. LOUIS)
North Car	olina Central		Oakland		
Arkansas	leads 1-0		Arkansas		
Home: 1-0			Home: 1-0		
2008-09	W 98-70	Н	2006-07	W 91-57	Н
North Car	olina-Greensbord		I		
Arkansas					
Home: 1-0					

1970-71 L 69-67

Ohio St.			Oklahoma City	
Arkansas			Arkansas leads 8-4	
Away: 0-1 Neutral: 2			Home: 5-1	
1984-85	L 85-84	A	Away: 2-3 1948-49 W 31-29	Н
1985-86	W 79-70 (OT)	N (PB)	1954-55 W 81-76	A
1986-87	W 97-94	N (Honolulu)	W 55-52	H
			1967-68 L 92-90	A
Oklahoma	1		1968-69 L 84-73	Н
	leads 14-11		1969-70 L 73-70	A
Home: 7-5			1974-75 L 79-77	A
Away: 3-6 Neutral: 4			1975-76 W 84-63 1976-77 W 71-60	A H
1938-39	W 39-31	A	1979-80 W 86-65	'' H
	W 36-30	A	1980-81 W 76-70	н
1939-40	L 49-36	Н		
	W 40-38	Н	Oral Roberts	
1944-45	W 54-51	N (Okla. City)	Arkansas leads 9-2	
1955-56	L 69-59	H	Home: 6-0	
1956-57 1957-58	W 59-55 L 64-52	H A	Away: 1-2	
1958-59	W 61-52	H	Neutral: 2-0 1984-85 W 64-57	N (LR)
1969-70	L 85-69	A	1985-86 W 54-51	A A
1970-71	L 115-100	H	1986-87 W 95-75	N (LR)
1975-76	W 64-56	N (LR)	1995-96 W 66-65	Н
1977-78	W 64-53	A	1996-97 L 86-81	A
1978-79	W 80-74	Н	1997-98 W 81-75	H
1983-84	W 84-78	N (Anchorage, Alaska)	2001-02 W 71-57	Н
1990-91 1994-95	W 110-88 W 86-84	H N (Honolulu)	2002-03 L 76-64 2003-04 W 77-71	A H
1998-99	L 87-57	A	2006-07 W 68-56	'' H
1999-00	L 66-52	 H	2007-08 W 62-51	H H
2000-01	L 88-79 (OT)	A		
2001-02	L 69-54	Н	Oregon	
2007-08	L 83-72	A	Arkansas leads 3-0	
2008-09	W 96-88	H	Away: 1-0	
2009-10	L 67-47	A H	Neutral: 2-0	N /// 0'- 1
2010-11	W 84-74	п	1944-45 W 79-76 1989-90 W 102-75	N (Kansas City) N (LR)
Oklahoma	a St.		1990-91 W 71-68	A
	St. leads 36-14		1,000 01 11,71 00	
Home: 9-9	9		Oregon St.	
Away: 4-1			Oregon St. leads 1-0	
Neutral: 1			Neutral: 0-1	N. // 6'. 1
1924-25	W 21-17 L 25-23	H H	1948-49 L 56-38	N (Kansas City)
1929-30	W 30-20	A	Ouachita Baptist	
1020-00	W 30-20	Ä	Arkansas leads 1.0	
1930-31	W 37-22	H	Neutral: 1-0	
	W 29-22	Н	1942-43 W 44-29	N (Fort Smith, Ark.)
1933-34	W 46-22	Н		
	W 28-23	H	Penn St.	
1935-36	L 33-21 W 24-15	A A	Arkansas leads 1-0 Neutral: 1-0	
1939-40	L 32-26	N (Okla. City)	1995-96 W 86-80	N (Providence, R.I.)
1943-44	L 66-41	A	100000 110000	is (i rovidolico, ii.i.)
	L 17-15	N (Okla. City)	Pepperdine	
1944-45	L 43-34	N (Okla. City)	Arkansas leads 1.0	
	W 41-38	N (LR)	Neutral: 1-0	
	L 49-40	N (El Dorado, Ark.)	1947-48 W 70-44	N (Los Angeles)
10/15 //6	L 68-41	N (Kansas Lity)	Pittsburg (Kan.) St.	
1945-46	L 53-29 L 46-31	A N (Okla. City)	Arkansas leads 15-8	
1946-47	L 42-38	N (LR)	Home: 12-3	
	L 49-44 (OT)	N (Okla. City)	Away: 2.5	
1948-49	L 53-28	A	Neural: 1-0	
	L 50-45	Н	1929-30 L 36-23	A
1949-50	L 43-41	A N (I D)	L 51-20	A
	L 44-36	N (LR)	1930-31 L 40-31	H H
1950-51	L 57-33 L 55-53	N (Okla. City) A	L 28-26 1931-32 L 36-20	A
1000 01	L 44-33	H	W 32-21	H
	L 54-41	N (Okla. City)	1939-40 L 62-50	H
1955-56	L 70-66 (OT)	A	W 49-42	Н
1956-57	L 59-50	Н	W 44-33	N (Okla. City)
1957-58	L 65-40	N (Lawrence, Kan.)	1940-41 W 48-45	A
1959-60	W 54-50	H	W 71-45	H
1960-61	L 59-50 (OT)	A	1942-43 W 57-46	H
1961-62 1962-63	W 63-54 L 46-45 (OT)	H A	W 43-38 1943-44 W 42-37	H H
1963-64	L 74-65	H	L 50-42	A
1964-65	L 66-52	H	1944-45 W 45-3	Ä
1965-66	W 55-52	Н	W 76-45	Н
1966-67	W 51-46	A	1946-47 L 53-52	A
	L 50-43	N (Memphis)	1947-48 W 75-42	Н
1967-68	L 61-52	H	1948-49 W 79-53	H
1968-69	L 73-68	A H	1949-50 W 59-41	H H
1969-70 1970-71	L 80-67 L 67-65	H A	1952-53 W 79-63 1970-71 W 107-82	H H
1971-72	W 90-76	H	107071 11107-02	
2000-01	L 74-73	N (Tulsa)		
2001-02	L 85-76	N (NLR)		
2002-03	L 71-45	A		
2003-04	L 73-58	Н		
			I	

Pittsburgl	h		1926-27		Н
Tied 2-2				W 34-18	Н
Home: 1-0			1927-28	W 20-11	Α
Neutral: 1	-2			W 28-23	Α
1949-50	W 41-36	N (LR)	1928-29	W 51-18	Н
1973-74	L 91-83	N (LR)		W 44-13	Н
1986-87	L 114-82	N (Honolulu)	1929-30	W 30-26	Α
1996-97	W 76-71	Н		L 37-16	Α
			1930-31	W 36-32	Н
Portland S	St.			W 31-25	Н
Arkansas	leads 1-0		1931-32	W 25-23	Α
Home: 1-0				W 34-19	Α
2005-06	W 107-69	Н	1932-33	W 36-32	Н
				W 33-23	Н
Prairie Vi	ew A&M		1933-34	W 31-29	Α
Arkansas	leads 1-0			W 22-20	Α
Home: 1-0			1934-35	W 31-30	Н
2004-05	W 102-50	Н		W 37-19	Н
			1935-36	W 33-26	Α
Princeton				L 35-29	Α
Arkansas	leads 1-0		1936-37	W 52-29	Н
Home: 1-0				W 52-34	Н
1989-90	W 68-64	Н	1937-38	W 38-31	Н
			ı	W 59-37	Н



Alvin Robertson had 26 points and eight steals in the 1983 NCAA Tournament victory over Purdue.

Providenc	-		1938-39	W 50-45	Α
Providenc	e leads 2-1			W 40-35	Α
Home: 1-0			1939-40	L 60-43	A
Away: 0-1				L 42-28	Α
Neutral: 0	-1		1940-41	W 66-41	Н
1998-99	W 118-79	Н		W 48-43	Н
1999-00	L 87-81	A	1941-42	L 51-38	A
2007-08	L 67-51	N (San Juan, Puerto	1942-43	W 52-35	Н
Rico)				L 41-37	Н
			1943-44	W 42-41	Α
Purdue				L 67-41	Α
Tied 1-1			1944-45	L 57-46	Α
Neutral: 1	-1			L 69-56	Α
1938-39	L 57-51	N (New Orleans)	1945-46	W 62-45	Н
1982-83	W 78-68	N (Tampa)		W 68-25	Н
			1946-47	W 52-51	Н
Quincy Co	llege			W 66-53	Н
Arkansas	leads 1-0		1947-48	L 61-49	Α
Neutral: 1	-0			W 66-65 (OT)	Α
1991-92	W 123-60	N (PB)	1948-49	L 49-48	Н
				L 54-48	A
Radford				W 50-34	Н
Arkansas	leads 1-0		1949-50	W 60-56	Α
Home: 1-0				W 61-38	Н
2005-06	W 75-55	Н	1950-51	W 50-42	Α
				W 57-43	N (LR)
Rice			1951-52	L 48-46	Н
Arkansas	leads 101-40			L 59-55	A
Home: 55-	11		1952-53	W 87-68	Н
Away: 40-	28			L 70-45	A
Neutral: 6	-1		1953-54	L 80-55	Н
1923-24	L 22-19	A		L 76-62	Α
	W 29-22	A	1954-55	W 73-66	N (Houston)
1924-25	W 37-19	Н		W 83-61	Α
	W 29-9	Н		W 86-75	Н
1925-26	W 54-15	A	1955-56	W 84-70	Н
	W 25-17	A		L 86-65	A


IILU	TITLL	החוזו
1956-57		N (Houston)
	L 78-68 L 82-69	A H
1957-58	L 50-49	N (Houston)
	L 63-59 L 61-59	H A
1958-59	W 72-61	H
1959-60	L 68-62 W 74-63	A H
	W 94-74	A
1960-61	W 80-55 W 84-72	H A
1961-62	W 104-84	Н
1962-63	L 63-55 L 85-70	A A
1302-03	L 69-65	Ĥ
1963-64	L 76-63 L 77-69	H A
1964-65	W 79-61	H
1965-66	W 77-64 W 76-71	A A
1303-00	W 73-67	H
1966-67	L 60-56 W 66-63	A H
1967-68	w 66-63 L 73-61	A
1000.00	W 78-65	H A
1968-69	W 67-62 L 74-67	H
1969-70	L 76-69	H
1970-71	L 85-78 L 85-82	A H
	L 97-93	Α
1971-72	W 103-95 W 113-108	H A
1972-73	W 90-69	Н
1973-74	W 105-79 L 77-69	A A
	W 106-81	Н
1974-75	W 74-67 W 86-51	A H
1975-76	W 80-62	Α
1976-77	W 111-68 W 72-45	H A
	W 78-51	N (LR)
1977-78	W 69-60 W 69-48	A H
1978-79	W 79-66	H
1979-80	W 68-50 W 73-64	A H
1373-00	W 77-73	A
1980-81	W 57-52 W 75-59	A H
1981-82	W 60-54	H
1982-83	W 72-65 (OT) W 70-43	A H
	W 82-55	A
1983-84	L 65-62 W 79-54	A H
1984-85	W 67-56	H
1985-86	L 71-68 W 58-50	A A
	W 60-59	H
1986-87	W 62-54 W 88-68	H A
1987-88	W 80-61	Α
1988-89	W 112-87 W 81-77	H H
1900.09	W 81-77 W 83-70	A
1989-90	W 70-66 W 104-80	A H
1990-91	W 104-80 W 86-62	H A
	W 100-87	H N (Dallas)
2005-06	W 109-80 W 80-61	N (Dallas) N (NLR)
Rider Coll	ono	
Arkansas	leads 1-0	
Home: 1-0	W 96-89	Н
1300.09	M 20.02	11
Rockhurst		
Arkansas Home: 3-0		
Away: 1-0	W 102-72	Н
1971-72 1972-73	w 102-72 W 87-76	H A
1974-75	W 87-76 W 78-61 W 99-63	Н
18/7-/8	w 99-63	Н
St. John's		
Tied 1-1 Neutral: 1		
1984-85	L 68-65 W 80-74	N (Salt Lake City) N (Winston-Salem
1992-93	w ŏ∪-/4	iv (winston-salem

N (Salt Lake City) N (Winston-Salem, N.C.)

	OPI	HED TIPE	כתווט	J				
St. Peter's	s		1999-00	L 76-65	Н	1929-30	W 28-27	Н
Arkansas	leads 2-0		2000-01	W 69-67	A		W 44-29	Н
Away: 1-0			2001-02	L 62-60	Н	1930-31	W 32-27	A
Neutral: 1			2002-03	L 72-65	Α	1	L 40-27	A
1982-83	W 52-48	A N (IB)	2003-04	W 82-66	H	1931-32	W 46-20	H
1983-84	W 82-49	N (LR)	2004.05	L 91-81 L 64-52	N (Atlanta) A	1000.00	W 29-20	H
Saint Loui	ie		2004-05 2005-06	W 73-59	H	1932-33	W 40-23 W 26-25	A A
	is leads 7-3		2006-07	L 66-60	Α	1933-34	W 39-35	H
Home: 2-1				W 82-52	N (Atlanta)		L 44-37	H
Away: 0-6	3		2007-08	L 70-66	Н	1934-35	L 30-22	Α
Neutral: 1	1-0		2008-09	L 82-78 (OT)	A		L 41-27	A
1925-26	L 40-30	A	2009-10	W 92-79	Н	1935-36	W 34-23	Н
1929-30	L 32-13	A	2010-11	L 81-74 (OT)	A	1000.07	W 40-28	H
1930-31	L 24-18 W 33-30	A H	South Dak	roto		1936-37	L 29·25 W 37·28	A A
1931-32	L 25-23	A	Arkansas			1937-38	W 37-28 W 32-23	Н
	W 33-19	H	Home: 1-0				W 34-26	H
1942-43	L 43-37	A	1932-33	W 33-27	Н	1938-39	L 47-31	A
1954-55	L 99-72	A					L 32-19	A
1955-56	L 68-66	H DD)		Missouri St.		1939-40	W 75-40	H
1997-98	W 78-70	N (San Juan, P.R.)	Arkansas Home: 6-1	leads /-1		1040 41	W 36-26	H
Samford			Neutral: 1	.n		1940-41	W 40-23 W 40-32	A A
Arkansas	leads 2-0		1924-25	L 28-21	Н	1941-42	W 52-22	N (Okla. City)
Home: 1-0)		1978-79	W 90-51	Н		W 35-33	Н
Neutral: 1	1-0		1982-83	W 74-57	Н		W 36-34	Н
1985-86	W 72-51	H	1983-84	W 98-69	H	1942-43	W 39-35	A
1989-90	W 97-67	N (PB)	1992-93	W 96-72	N (PB) H	1040 44	W 36-29	A
Sam Hous	eton St		2003-04 2006-07	W 78-68 W 92-52	H	1943-44	W 68-58 W 74-49	H H
Arkansas			2010-11	W 66-56	н	1944-45	W 59-52	A
Home: 1-0)						W 65-49	A
Neutral: 1	1-0		Southeast	ern Louisiana		1945-46	W 81-53	Н
1988-89	W 97-79	N (LR)	Arkansas				W 74-46	H
2002-03	W 78-67	Н	Home: 3-0			1946-47	L 64-62	A
San Diego			1984-85 1998-99	W 65-62 W 95-57	H	1947-48	L 47-44 W 47-40	A H
Arkansas			2008-09	W 91-87 (OT)	H	1947-40	W 58-57	п Н
Neutral: 2			2000 00	0. 0. (0.)		1948-49	W 54-45	Α
1981-82	W 85-68	N (PB)	Southeast	ern Oklahoma S	t.		W 47-39	Н
1985-86	W 76-64	N (LR)	Arkansas			1949-50	W 63-55	H
			Home: 9-2			1	L 57-48	A
San Franc			1929-30	W 32-29	H	1950-51	L 60-45	A
Arkansas Home: 1-0			1936-37	W 24-22 W 33-19	Н	1951-52	W 50-48 L 54-40	H N (Dallas)
Away: 1.0			1330-37	W 39-28	н	1331-32	L 54-50	H
1947-48	W 74-58	A	1938-39	W 51-33	Н		L 57-48	A
1996-97	W 77-63	Н		W 36-21	Н	1952-53	L 65-62	N (Dallas)
			1939-40	W 32-20	Н		W 71-66	A
San Franc			1041 40	L 26-25	H	1050 54	L 79-74	H
Neutral: 0	cisco St. leads 1 1.1	1-0	1941-42	W 30-19 W 38-36	H H	1953-54	L 70-66 W 61-58	N (Houston) H
1971-72	L 84-81	N (LR)	1955-56	L 65-64	H		L 92-68	A
						1954-55	W 85-74	H
Santa Cla	ra		Southern	Colorado			L 83-69	A
Arkansas			Arkansas	leads 1:0		1955-56	L 67-62	N (Houston)
Neutral: 1		N /1/2 11 25	Home: 1-0				L 58-53	H
1999-00	W 79-60	N (Hilo, Hawaii)	1976-77	W 91-43	Н	1956-57	W 72-80 L 64-60	A N (Houston)
Seton Hal	ı		Southern	California		1800-07	L 69-55	N (Houston) A
Arkansas				Cal leads 3-0			L 87-59	H
Neutral: 1	1-0		Away: 0-1			1957-58	L 49-46	A
2010-11	W 71-62	N (Louisville, Ky.)	Neutral: 0				W 65-63	H
			1966-67	L 70-67	Α	1	W 61-55	N (Shreveport)
Siena Arkansas	loade 1 ft		1985-86 2006-07	L 88-74 L 77-60	H N (Spokane, Wash.)	1958-59	L 65-64 L 59-50	N (Houston) H
Neutral: 1			2000-07	L //-00	iv (opukalie, wasii.)		L 56-51	П A
1998-99	W 94-80	N (Denver)	Southern	Illinois		1959-60	L 67-56	N (Houston)
			Arkansas	leads 3-2			L 72-70	Н
South Ala			Home: 0-1				L 93-82	A
Arkansas			Away: 0-1			1960-61	W 76-74	H
Home: 1-1 Away: 3-0			Neutral: 3			1001.00	W 88-82 (OT)	A
Neutral: 1			1970-71 1971-72	L 99-78 L 93-92	A H	1961-62	L 77-70 L 84-81	H A
1988-89	W 103-71	N (PB)	1972-73	W 97-96	N (LR)	1962-63	W 73-71	A
1989-90	W 105-90	Α	1985-86	W 86-72	N (LR)	1 .002 00	W 82-79	H
1990-91	W 101-91	Н	2006-07	W 61-53 (OT)	N (Orlando, Fla.)	1963-64	W 82-71	Н
1991-92	W 101-82	A					L 86-71	A
2008-09	W 79-77	Α	Southern			1964-65	L 84-76	Н
2009-10	L 74-61	Н	Arkansas Home: 54	leads 94-58		1005.00	L 88-75	A
South Car	rolina		Away: 36-			1965-66	L 75-74 L 67-66	H A
	leads 13-10		Neutral: 4			1966-67	L 69-59	H
		e SEC in '91-92: Same	1923-24	L 17-11	Н		L 69-66	A
Home: 7-3	3			W 21-15	Н	1967-68	W 70-68	Α
Away: 4-6			1924-25	W 29-25	A	,	L 95-87	H
Neutral: 2		ш	1005.00	W 39-20	A	1968-69	L 84-69	A N /I D\
1991-92 1992-93	W 89-73 W 86-76	H A	1925-26	W 29-27 W 28-8	H H	1969-70	L 76-68 L 76-75	N (LR) A
1993-94	W 79-53	H	1926-27	W 32-30	A	1303-70	W 88-72	H
1994-95	W 88-73	A		W 32-31	Ä	1970-71	L 90-88	A
1995-96	W 81-69	Н	1927-28	W 48-26	Н		L 112-99	Н
4000	W 80-58	N (New Orleans)		W 34-22	H	1971-72	L 85-71	A
1996-97	L 78-65	A	1928-29	W 32-26	A	1070 70	W 88-74	H
1997-98 1998-99	W 96-88 W 72-66	H A		W 39-17	A	1972-73	L 110-94 W 103-96	A H
1000.99	, 2-00	n				1	11 109-90	11

1973-74	W 89-88	Н	Southern
	L 95-87	A	Arkansa
1974-75	W 73-69	A	Neutral:
	W 72-50	Н	1985-86
1975-76	L 82-81	Н	
	L 82-76	A	Souther
	W 74-70	Н	Arkansa
1976-77	W 77-59	A	Home: 1-
	W 81-58	Н	Neutral:
1977-78	W 72-65	Н	1988-89
	W 86-75	A	1996-97
1978-79	W 79-67	A	
	W 71-55	Н	Southwe
1979-80	W 84-69	Н	SW Kans
	L 62-58	A	Neutral:
1980-81	W 92-50	A	1937-38
	W 47-33	Н	
1981-82	W 68-48	Н	Southwe
	W 54-53	A	Arkansa
1982-83	W 63-56	Α	Home: 1-
	W 71-61	Н	1940-41
1983-84	W 70-69	Н	
	W 80-71	Α	Stanford
1984-85	L 63-60 (OT)	A	Stanford
	W 69-66	Н	Away: 0
	W 68-55	N (Dallas)	1947-48
1985-86	L 71-66	Н	
	L 90-80	Α	Stephen
1986-87	W 76-63	Н	Arkansa
	L 93-76	Α	Home: 3-
1987-88	W 85-83 (OT)	Α	Neutral:
	L 73-63	Н	1935-36
1988-89	W 93-73	Н	2006-07
	W 81-68	A	2008-09
1989-90	W 80-61	Α	2009-10
	W 77-46	Н	
	W 84-51	N (Dallas)	St. Jose
1990-91	W 98-70	Н	Arkansa
	W 79-70	A	Away: 1
1992-93	W 72-53	Α	1946-47
1993-94	W 96-70	Н	
1994-95	W 78-66	A	Syracus
1995-96	W 73-46	Н	Arkansa
			Neutral:
Southern	Miss		1994-95
Arkansas	leads 5-1		- 1
Home: 1-1			Tenness
Neutral: 4			Tenness
1978-79	W 93-79	N (PB)	Since Ar
1980-81	W 76-68	N (PB)	Home: 6-
1981-82	W 63-54	N (PB)	Away: 2
1982-83	W 64-62	N (PB)	Neutral:
2000-01	L 63-54	Н	1936-37
2005-06	W 77-35	Н	1948-49
			1960-61
			1063.64

Southern	(La.) University	
Arkansas	leads 1-0	
Neutral: 1	-0	
1985-86	W 76-75	N (PB)
		(. =/
Southern	lltah	
Arkansas		
Home: 1-0		
Neutral: 1		
		N (DD)
1988-89	W 109-76	N (PB)
1996-97	W 92-52	Н
	t Kansas St.	
	is leads 1-0	
Neutral: 0	ŀ1	
1937-38	L 36-33	N (Okla. City)
Southwes	tern (Tenn.)	
Arkansas	leads 1-0	
Home: 1-0		
1940-41	W 58-35	Н
Stanford		
Stanford	Inade 1.0	
Away: 0-1		
	L 60-53	A
1947-40	r 00-33	А
C4 F	A	
Stephen F		
Arkansas		
Home: 3-0		
Neutral: 1	-0	
1935-36	W 53-24	N (Houston)
2006-07	W 70-59	Н
2008-09	W 67-51	Н
2009-10	W 72-69	Н
St. Joseph	h's (Pa.)	
Arkansas	leads 1-0	
Away: 1-0		
1946-47	W 46-36	A
Syracuse		
Arkansas	leads 1-0	
Neutral: 1		
		N (Austin, Texas)
1004-00	11 30 34 (01)	N (Mustill, 16xas)
Tennesse	_	
	e leads 16-13	
		in '91-92: UT leads 15-10
		IN 91-92: UT leads 10-10
Home: 6-4		
Away: 2-8		
Neutral: 5		
1936-37	W 42-34	N (New Orleans)
1948-49	W 58-55	N (Memphis)
1960-61	W 89-76	N (LR)
1963-64	L 77-57	N (New Orleans)
1991-92	L 83-81	A



Joe Johnson had a double-double of 20 points and 14 rebounds in the 82-77 overtime win over No. 8 Tennnessee in 2001

Series Records

1992-93	L 101-91	Н
1993-94	W 65-64	Α
1994-95	W 97-79	Н
1995-96	L 66-59	Α
1996-97	W 77-54	Н
1997-98	L 74-71	Α
	W 102-96	N (Atlanta)
1998-99	W 69-52	Н
1999-00	L 73-66	Α
2000-01	W 82-77 (OT)	Н
2001-02	L 64-53	Α
	L 68-61	N (Atlanta)
2002-03	L 70-62	Н
2003-04	L 69-65	Α
2004-05	W 70-68	Н
	L 65-46	N (Atlanta)
2005-06	W 73-69	Α
2006-07	L 83-72	Н
2007-08	L 93-71	Α
	W 92-91	N (Atlanta)
2008-09	L 74-72	Н
2009-10	L 80-73	Α
2010-11	W 68-65	Н
	L 74-68	N
Tennesse	e-Chattanooga	

Tennessee-Chattanooga Arkansas leads 1-0 Home: 1-0 2001-02 W 98-84


Tennessee St. Arkansas leads 3-0 Home: 3-0 1995-96 W 86-67 2000-01 W 90-68 2004-05 W 96-68

Texas Arkansas leads 85-67 Home: 46-21 Away: 27-43 Neutral: 12-3 1923-24 L 30-26 L 32-21 L 20-18 1924-25 L 21-12 1925-26 W 27-7 1926-27 L 32-29 L 28-24 1927-28 W 59-29 1928-29 W 48-32 L 36-25 1929-30 W 22-19

	L 29-27	Н
1930-31	W 29-21	Α
	L 27-25	Α
1931-32	W 24-21	Н
	L 27-25	Α
1932-33	L 36-28	Α
	L 31-28	Α
1933-34	L 28-26	Н
	W 32-29	Н
1934-35	W 47-30	Α
	L 33-25	Α
1935-36	W 38-37	Н
	W 43-31	Н
	W 27-16	N (Houston)
1936-37	L 39-28	Α
	L 43-31	Α
1937-38	W 74-38	Н
	W 42-37	Н
1938-39	L 41-37	Α
	W 65-41	Α
1939-40	L 52-33	Н
	W 54-44	Н
1940-41	W 50-38	Α
	W 44-34	Α
1941-42	W 42-34	Н
	L 58-37	Н
1942-43	W 66-44	N (Okla. City)
	L 45-31	Α
	L 48-35	Α
1943-44	W 59-48	Н
	W 54-46	Н

L 49-40 W 74-38 W 55-47

1946-47	L 49-44	Α	1974-7	'5 W 56-52	Н
	L 66-46	Α		W 68-56	Α
1947-48	W 54-40	Н	1975-7	6 L 59-57	Α
	L 54-43	Н		W 75-68	N (LR)
1948-49	W 60-54	Α	1976-7	7 W 86-58	Α
	W 54-50	Н		W 73-61	Н
1949-50	W 60-51	Н	1977-7	8 L 75-69	Α
	W 51-37	Α		W 75-71	Н
1950-51	L 50-42	Н	1978-7	9 L 66-63	Н
	W 40-38	Α		W 68-58	Α
1951-52	L 62-51	Α		W 39-38	N (Houston)
	W 45-44	Н	1979-8	0 W 55-50	Α
1952-53	L 70-65	Н		W 60-59	Н
	L 62-57	Α		W 64-62	N (San Antonio)
1953-54	L 66-65	N (Houston)	1980-8	1 L 62-60	Н
	L 64-61	Α		W 54-48	Α
	L 67-57	Н		L 76-73	N (LR)
1954-55	L 75-74	Α	1981-8	2 L 87-73	Α
	W 79-74	Н		W 62-55 (OT)	Н
1955-56	W 70-67	Α	1982-8	3 W 83-64	Н
	W 79-69	Н		W 84-67	Α




Lee Mayberry scored 20 points in the 120-89 victory over Texas in the finals of the 1991 Southwest Conference Tournament.

1956-57	W 89-76	N (Houston)	1983-84	W 70-66	Α
	W 67-66	Н		W 59-41	Н
	W 70-54	A	1984-85	W 64-58	Н
1957-58	W 83-67	N (Houston)		W 60-51	Α
	W 57-55	A		W 66-46	N (Dallas)
	W 74-60	Н	1985-86	L 59-55	Α
1958-59	W 77-74	A		L 61-57	Н
	W 63-56	Н	1986-87	W 79-62	Н
1959-60	W 68-58	N (Houston)		L 78-73	Α
	L 72-66	A	1987-88	W 91-62	Н
	L 71-57	Н		L 79-72	Α
1960-61	L 68-58	A	1988-89	W 99-92	Α
	W 74-59	Н		W 105-82	Н
1961-62	L 73-59	A		W 100-76	N (Dallas)
	L 61-60	Н	1989-90	W 109-100	Н
1962-63	L 69-63	Н		W 103-96 (OT)	Α
	L 99-86	A	1990-91	W 101-89	Н
1963-64	W 58-53	Н		L 99-86	Α
	L 80-67	A		W 120-89	N (Dallas)
1964-65	L 81-65	A	2006-07	L 80-76	Α
	L 74-72	N (LR)	2008-09	W 67-61	Н
1965-66	W 93-82	Н		L 96-85	Н
	L 74-70	A	2010-11	L 79-46	Α
1966-67	L 71-62	A			
	L 67-61	Н	Texas-Arli		
1967-68	W 85-80	N (LR)	Arkansas I	eads 6-0	
	W 74-73	A	Home: 4-0		
1968-69	L 67-59	A	Away: 1.0		
	W 69-65	Н	Neutral: 1-	0	
1969-70	L 75-69	A	1965-66	W 78-64	Н
	W 78-61	Н	1968-69	W 80-69	Н
1970-71	L 88-79	Н		W 87-78	N (LR)
	W 88-87 (OT)	A		W 85-73	Α
1971-72	L 117-93	A		W 102-95 (OT)	Н
	L 92-86	Н	2010-11	W 87-74	Н
1972-73	W 76-72	A			
	W 86-74	Н			
1973-74	L 96-81	Н			
	L 99-82	A			

Tovan Da.	n American		1 1959-60	L 77-68	Н
Arkansas			1333-00	L 82-61	A
Home: 2-0			1960-61	L 81-62 L 70-68	A H
1999-00 2005-06	W 70-56 W 66-38	H H	1961-62	W 64-59	H
			1002.02	L 89-79	A H
Texas-Sai Arkansas			1962-63	W 66-55 L 80-78	A
Home: 2-0			1963-64	L 72-64	A
Away: 1-0 Neutral: 1			1964-65	L 60-57 L 82-79	H H
1981-82	W 71-42	A	1005.00	L 91-77	A
1982-83 1984-85	W 78-59 W 74-67	H N (LR)	1965-66	L 75-72 W 94-71	A H
2007-08	W 67-42	Н	1966-67	W 47-46	N (LR)
Texas A&	м		1967-68	L 60-53 W 75-70	A H
Arkansas	leads 96-51			L 71-67	A
Home: 52- Away: 37-			1968-69	L 73-68 L 79-66	H A
Neutral: 7			1969-70	L 64-59	Н
1923-24	L 35-27 L 32-17	A A	1970-71	L 72-60 L 87-83	A H
1924-25	W 54-18	Ĥ		L 92-89	A
1025.20	W 38-17 W 37-27	H A	1971-72	W 100-89 L 86-85	H A
1925-26	W 37-27 W 35-27	A	1972-73	W 84-73	H
1926-27	W 37-34	H	1973-74	L 108-82	A A
1927-28	W 25-16 W 42-18	H A	1873-74	L 86-80 (OT) W 97-86	Н
	W 46-31	A	1974-75	W 95-89 (20T)	H
1928-29	W 49-32 W 38-29	H H	1975-76	L 62-60 W 93-91 (20T)	A H
1929-30	W 28-24	A		L 70-69	A
1930-31	W 25-23 W 30-19	A H	1976-77	W 72-58 W 63-62	H A
1930-31	L 37-34	H	1977-78	W 84-68	H
1931-32	L 28-23	A	1978-79	W 80-79 L 74-69 (OT)	A A
1932-33	W 33-27 L 25-21	A H	1370-73	W 60-56	H
1000.04	L 25-23	H	1979-80	L 45-39 W 45-44	A H
1933-34	W 23-22 L 35-23	A A		L 52-50	N (San Antonio)
1934-35	W 45-41	Н	1980-81	W 52-47	H
1935-36	W 51-31 W 22-18	H A	1981-82	W 65-61 W 64-63	A A
	W 34-27	A	1,,,,,	W 92-75	H
1936-37	W 45-19 W 36-32	H H	1982-83	W 66-64 W 62-55	A H
1937-38	W 45-32	A	1983-84	W 77-54	Н
1938-39	W 33-22 W 61-42	A H		W 59-58 W 49-47	A N (Dallas)
1000 00	W 66-38	 Н	1984-85	W 70-67	A
1939-40	W 37-25 L 41-38	A A	1985-86	W 58-53 L 81-67	H A
1940-41	W 66-38	H	100000	L 93-76	Н
1941-42	W 58-36 W 47-45	H A	1986-87	L 67-51 W 87-69	N (Dallas) H
1941-42	W 40-31	A	1300-07	W 100-97 (20T)	
1942-43	W 79-49	H	1987-88	L 74-67 W 79-58	A H
1943-44	L 67-52 W 70-35	H A		W 76-64	N (Dallas)
	W 60-38	A	1988-89	W 75-60	H
1944-45	W 80-21 W 87-36	H H		L 82-71 W 94-84	A N (Dallas)
1945-46	L 56-55	A	1989-90	W 100-84	A
1946-47	W 53-43 W 62-56	A H	1990-91	W 114-100 W 113-88	H
1070/47	W 71-58	Н		W 111-72	A
1947-48	W 62-47 W 57-46	A A	2010-11	W 108-61 L 71-62 (OT)	N (Dallas) N (Dallas)
1948-49	W 62-47	H			(Dallas)
1040 50	W 61-46	A	Texas Chi	ristian leads 104-38	
1949-50	L 43-35 W 52-46	A H	Home: 54		
1950-51	L 34-33	A	Away: 46		
1951-52	W 45-38 L 49-46	H N (Dallas)	Neutral: 4 1923-24	l-2 L 31-30	Н
	L 47-42	Н		L 23-21	Н
1952-53	W 49-40 L 56-48	A A	1924-25	L 28-26 W 21-20	A A
	W 45-38	Н	1925-26	W 24-23	Н
1953-54	W 80-55 W 67-54	H A	1926-27	L 30-15 W 24-16	H A
1954-55	W 67-54 W 74-70	N (Houston)		W 23-22	A
	L 62-59	A	1927-28	W 23-18 W 28-24	H H
1955-56	W 73-63 W 80-49	H N (Houston)	1928-29	W 28-24 W 41-24	A
	W 98-66	Н	1020.00	W 66-26	A
1956-57	W 61-52 W 73-65	A A	1929-30	W 32-21 W 22-18	H H
	W 63-46	Н	1930-31	L 35-26	A
1957-58	W 67-51 L 66-57	H A	1931-32	W 30-29 L 31-27	A H
1958-59	L 63-62	Н		W 37-24	Н
	W 72-71	A	1932-33	L 29-19 L 30-26	A A
ı			1	- 00 20	

				,	
1933-34	W 31-15	Н	1979-80	W 70-58	A
.000 0 .	L 28-21	H H	1070 00	W 74-47	Ĥ
1934-35	W 41-20	 A	1980-81	W 85-51	н
.00.00	W 42-24	A	100001	W 63-48	Α
1935-36	W 47-15	H	1981-82	W 62-59	Ä
1000 00	W 40-29	H H	100102	W 79-69	H
1936-37	W 38-35	A		W 80-70	N (Dallas)
1000 07	W 43-21	Ä	1982-83	W 69-55	H
1937-38	W 53-21	Ĥ	1302-03	W 64-56	A
1937-30	W 57-38	H			N (Dallas)
1020 20		A	1002 04	L 61-59	N (Dallas) A
1938-39	W 44-32		1983-84	W 70-62	
1000 40	W 51-38	A H	1004.05	W 55-48	H
1939-40	W 59-45		1984-85	W 67-59	H
1040 44	W 52-36	H	1005.00	L 72-66 (OT)	A
1940-41	W 67-42	A	1985-86	L 71-62	Α
	W 66-43	Α	4000.07	L 73-71 (20T)	H
1941-42	W 41-33	H	1986-87	L 80-77	H
	W 63-37	H	4007.00	L 73-66	Α
1942-43	L 37-25	N (Okla. City)	1987-88	W 96-53	H
	W 33-23	A		W 63-61	A
	W 54-39	Α	1988-89	L 51-45	Α
1943-44	W 71-50	H 		W 100-60	H
	W 60-29	H	1989-90	W 93-79	H
1944-45	W 37-33	A		L 81-79	A
4045 40	W 60-35	Α	1990-91	W 93-73	Α
1945-46	L 53-50	H		W 97-61	Н
	W 58-36	H			
1946-47	W 54-39	A	Texas Sou		
	W 63-53	Α	Arkansas	leads 5-0	
1947-48	W 37-30	H 	Home: 3-0	_	
	W 47-38	Н	Neutral: 2		
1948-49	W 41-36	A	1988-89	W 97-79	N (LR)
	W 67-52	Н	1993-94	W 129-63	Н
1949-50	W 52-43	Н	1994-95	W 79-78	N (Austin, Texas)
	W 45-39	A	2008-09	W 80-61	Н
1950-51	L 42-31	A	2010-11	W 67-59	Н
	L 52-42	Н			
1951-52	W 56-45	N (LR)	Texas St.		
	L 68-56	A	Arkansas	leads 3-0	
1952-53	L 49-46	Н	Home: 3-0		
	L 65-63	A	2001-02	W 90-68	Н
1953-54	W 60-50	N (Houston)	2002-03	W 70-60	Н
	W 66-59	A	2005-06	W 73-67	Н
	W 70-55	Н			
1954-55	L 67-62	Н	Texas Tec	h	
	W 110-89	A	TTU leads	39-38	
1955-56	W 74-72	A	Home: 23-	11	
.000 00	W 90-71	Н	Away: 11-		
1956-57	W 90-71 W 62-58	H H		23	
			Away: 11-	23	N (Okla. City)
	W 62-58	Н	Away: 11- Neutral: 4	23 ·5	
1956-57	W 62-58 L 64-57	H A	Away: 11- Neutral: 4- 1942-43	23 ·5 W 43-38 W 71-67	N (Okla. City) N (Houston) H
1956-57 1957-58	W 62-58 L 64-57 W 65-49	H A H	Away: 11- Neutral: 4- 1942-43	23 -5 W 43-38 W 71-67 W 58-55	N (Houston) H
1956-57	W 62-58 L 64-57 W 65-49 W 56-46	H A H A	Away: 11- Neutral: 4 1942-43 1957-58	23 -5 W 43-38 W 71-67 W 58-55 L 69-48	N (Houston) H A
1956-57 1957-58 1958-59	W 62-58 L 64-57 W 65-49 W 56-46 L 52-45 L 76-71	H A H A A	Away: 11- Neutral: 4- 1942-43	23 5 W 43-38 W 71-67 W 58-55 L 69-48 L 72-62	N (Houston) H A N (Houston)
1956-57 1957-58	W 62-58 L 64-57 W 65-49 W 56-46 L 52-45	H A H A A H	Away: 11- Neutral: 4 1942-43 1957-58	23 5 W 43-38 W 71-67 W 58-55 L 69-48 L 72-62 W 61-57	N (Houston) H A N (Houston) H
1956-57 1957-58 1958-59	W 62-58 L 64-57 W 65-49 W 56-46 L 52-45 L 76-71 W 74-60	H A H A A	Away: 11- Neutral: 4 1942-43 1957-58 1958-59	23 5 W 43-38 W 71-67 W 58-55 L 69-48 L 72-62 W 61-57 W 80-69	N (Houston) H A N (Houston)
1956-57 1957-58 1958-59 1959-60	W 62-58 L 64-57 W 65-49 W 56-46 L 52-45 L 76-71 W 74-60 W 66-61 W 88-75	H A A A H H A	Away: 11- Neutral: 4 1942-43 1957-58	23 5 W 43-38 W 71-67 W 58-55 L 69-48 L 72-62 W 61-57 W 80-69 L 82-79	N (Houston) H A N (Houston) H A
1956-57 1957-58 1958-59 1959-60 1960-61	W 62-58 L 64-57 W 65-49 W 56-46 L 52-45 L 76-71 W 74-60 W 66-61 W 88-75 W 96-76	H A H A H H A A	Away: 11- Neutral: 4 1942-43 1957-58 1958-59	23 5 W 43-38 W 71-67 W 58-55 L 69-48 L 72-62 W 61-57 W 80-69 L 82-79 W 78-55	N (Houston) H A N (Houston) H A H
1956-57 1957-58 1958-59 1959-60	W 62-58 L 64-57 W 65-49 W 56-46 L 52-45 L 76-71 W 74-60 W 66-61 W 88-75 W 96-76 W 64-61	H A A A H H A A A	Away: 11- Neutral: 4 1942-43 1957-58 1958-59	23 -5 W 43-38 W 71-67 W 56-55 L 69-48 L 72-62 W 61-57 W 80-69 L 82-79 W 78-55 L 72-66	N (Houston) H A N (Houston) H A H H
1956-57 1957-58 1958-59 1959-60 1960-61 1961-62	W 62-58 L 64-57 W 65-49 W 56-46 L 52-45 L 76-71 W 74-60 W 66-61 W 88-75 W 96-76 W 64-61 W 90-80	H A A A H A A H A A H	Away: 11- Neutral: 4 1942-43 1957-58 1958-59 1959-60 1960-61	23 5 W 43.38 W 71.67 W 58.55 L 69.48 L 72.62 W 61.57 W 80.69 L 82.79 W 78.55 L 72.66 L 87.81	N (Houston) H A N (Houston) H A A H A
1956-57 1957-58 1958-59 1959-60 1960-61	W 62-58 L 64-57 W 65-49 W 56-46 L 52-45 L 76-71 W 74-60 W 66-61 W 88-75 W 96-76 W 64-61 W 90-80 W 81-59	H A A A H H A A H A A H A A	Away: 11- Neutral: 4 1942-43 1957-58 1958-59	23 5 W 43-38 W 71-67 W 58-55 L 69-48 L 72-62 W 61-57 W 80-69 L 82-79 W 78-55 L 72-66 L 87-81 L 66-64	N (Houston) H A N (Houston) H A A H A H H A
1956-57 1957-58 1958-59 1959-60 1960-61 1961-62 1962-63	W 62-58 L 64-57 W 65-49 W 56-46 L 52-45 L 76-71 W 74-60 W 66-61 W 88-75 W 96-76 W 64-61 W 99-80 W 81-59 W 104-94	H A A A H H A A A H A A H A A A H H A A A H H A A A H	Away: 11- Neutral: 4 1942-43 1957-58 1958-59 1959-60 1960-61 1961-62	23 5 W 43-38 W 71-67 W 58-55 L 69-48 L 72-62 W 61-57 W 80-69 L 82-79 W 78-55 L 72-66 L 87-81 L 66-64 L 76-64	N (Houston) H A N (Houston) H A A H H A H A
1956-57 1957-58 1958-59 1959-60 1960-61 1961-62	W 62-58 L 64-57 W 65-49 W 56-46 L 52-45 L 76-71 W 74-60 W 66-61 W 98-75 W 96-76 W 64-61 W 90-80 W 81-59 W 104-94 W 66-60	H A A A H A A H A A A H A A A H A A H A H A H A H A A H A A H A A H A H A H A H A A H A H A H A H A H A H A H A A H A A A A A A A A H A A A A A H A A A A A A A A A A A A H A A A A A H A	Away: 11- Neutral: 4 1942-43 1957-58 1958-59 1959-60 1960-61	23 5 W 43-38 W 71-67 W 58-55 L 69-48 L 72-62 W 61-57 W 80-69 L 82-79 W 78-55 L 72-66 L 87-81 L 66-64 L 76-64 L 80-75	N (Houston) H A N (Houston) H A A H H A A H H A A A A A
1956-57 1957-58 1958-59 1959-60 1960-61 1961-62 1962-63 1963-64	W 62-58 L 64-57 W 65-49 W 56-46 L 52-45 L 76-71 W 74-60 W 66-61 W 88-75 W 96-76 W 64-61 W 90-80 W 81-59 W 104-94 W 66-60 W 108-77	H A A A H A A H A A H A A H A A H A A H A A H A A H A A H A A A H A H A A H H A H A H A H H A H H A H A H A H A H A H A H A H A H A H A H A H A H A H A H A H A H A H H A H H A H A H A H H A H A H H A H H A H H A H H A H H H H H A H	Away: 11- Neutral: 4 1942-43 1957-58 1958-59 1959-60 1960-61 1961-62 1962-63	23 5 W 43-38 W 71-67 W 58-55 L 69-48 L 72-62 W 61-57 W 80-69 L 82-79 W 72-66 L 87-81 L 66-64 L 76-64 L 80-75 W 83-78	N (Houston) H A N (Houston) H A A H H A H A H A H A H A H A H A H
1956-57 1957-58 1958-59 1959-60 1960-61 1961-62 1962-63	W 62-58 L 64-57 W 65-49 W 56-46 L 52-45 L 76-71 W 74-60 W 66-61 W 88-75 W 96-76 W 90-80 W 91-90 W 81-59 W 104-94 W 66-60 W 108-77 W 88-70	H A A H A A H A A H A A H A A H A A H A A H A A H A A H A A H A A H A A A H A A A H A A A H A A A H A A A H A A A H A A A H A A H A A A H A A A A H A A A H A	Away: 11- Neutral: 4 1942-43 1957-58 1958-59 1959-60 1960-61 1961-62	23 5 W 43-38 W 71-67 W 58-55 L 69-48 L 72-62 W 61-57 W 80-69 L 82-79 W 78-55 L 72-66 L 87-81 L 66-64 L 76-64 L 80-75 W 83-78 L 93-84	N (Houston) H A N (Houston) H A A H H A A H H A A H A A A H A
1956-57 1957-58 1958-59 1959-60 1960-61 1961-62 1962-63 1963-64	W 62-58 L 64-57 W 65-49 W 55-46 L 52-45 L 76-71 W 74-60 W 66-61 W 88-75 W 96-76 W 96-76 W 90-80 W 104-94 W 66-60 W 108-77 W 88-70 W 96-72	H A A H A A H A A H A A H A H A H A H A	Away: 11- Neutral: 4 1942-43 1957-58 1958-59 1959-60 1960-61 1961-62 1962-63 1963-64	23 5 W 43-38 W 71-67 W 58-55 L 69-48 L 72-62 W 61-57 W 80-69 L 82-79 W 78-55 L 72-66 L 87-81 L 66-64 L 80-75 W 80-75 W 83-78 L 93-84 L 87-86	N (Houston) H A N (Houston) H A A H H A A H H A A H A A H H A A H H A A H
1956-57 1957-58 1958-59 1959-60 1960-61 1961-62 1962-63 1963-64	W 62-58 L 64-57 W 65-49 W 56-46 L 52-45 L 76-71 W 74-60 W 66-61 W 88-75 W 96-76 W 64-61 W 90-80 W 81-59 W 104-94 W 66-60 W 108-77 W 88-70 W 96-72 L 88-85	H A A A H A A H A A H A A H A A H A A H A A H A A H A A H A A A H A A A H A A A H A	Away: 11- Neutral: 4 1942-43 1957-58 1958-59 1959-60 1960-61 1961-62 1962-63	23 5 W 43-38 W 71-67 W 58-55 L 69-48 L 72-62 W 61-57 W 80-69 L 82-79 W 61-57 U 80-69 L 82-79 W 80-75 W 83-78 L 93-84 L 87-86 L 87-86 L 87-86 L 87-78	N (Houston) H A N (Houston) H A A H H A A H A H A A H A A H A A H A A A H A
1956-57 1957-58 1958-59 1959-60 1960-61 1961-62 1962-63 1963-64	W 62-58 L 64-57 W 65-49 W 56-46 L 52-45 L 76-71 W 74-60 W 66-61 W 88-75 W 96-76 W 64-61 W 90-80 W 81-59 W 104-94 W 66-60 W 108-77 W 88-70 W 88-72 L 88-85 W 91-73	H A A H A A H A A H A A H A H A H A H A	Away: 11- Neutral: 4 1942-43 1957-58 1958-59 1959-60 1960-61 1961-62 1962-63 1963-64 1964-65	23 5 W 43-38 W 71-67 W 56-55 L 69-48 L 72-62 W 61-57 W 80-69 L 82-79 W 78-55 L 72-66 L 82-79 W 78-55 L 72-66 L 87-81 L 66-64 L 76-64 L 80-75 W 83-78 L 93-86 L 93-78 L 87-86 L 93-78 L 87-86 L 93-78 L 87-86	N (Houston) H A N (Houston) H A A H A H A A H A A H A A H A A H A A H A H A A H A H A H A A H A H A A H A A H A A H A A H A A H A A H A A H A A H A A H A A H A A H A A H A A H A A H A A H A A B A B
1956-57 1957-58 1958-59 1959-60 1960-61 1961-62 1962-63 1963-64 1964-65 1965-66	W 62-58 L 64-57 W 65-49 W 56-46 L 52-45 L 76-71 W 74-60 W 66-61 W 88-75 W 96-76 W 81-59 W 104-94 W 66-60 W 108-77 W 88-70 W 96-72 L 88-85 W 91-73 L 78-61	H A A A H A A A A H A A H A H A H A H A	Away: 11- Neutral: 4 1942-43 1957-58 1958-59 1959-60 1960-61 1961-62 1962-63 1963-64	23 5 W 43-38 W 71-67 W 58-55 L 69-48 L 72-62 W 61-57 W 80-69 L 82-79 W 78-55 L 72-66 L 87-81 L 66-64 L 76-64 L 80-75 W 83-78 L 93-84 L 93-84 L 93-78 L 94-85	N (Houston) H A N (Houston) H A A H H A A H H A A H H A A H H A H H A H H A H H A H H A H H A H H A H H A H H A H H A H H A H H A H H A H
1956-57 1957-58 1958-59 1959-60 1960-61 1961-62 1962-63 1963-64 1964-65 1965-66	W 62-58 L 64-57 W 65-49 W 55-46 L 52-45 L 76-71 W 74-60 W 66-61 W 88-75 W 96-76 W 64-61 W 90-80 W 104-94 W 66-60 W 108-77 W 88-70 W 96-72 L 88-85 W 91-73 L 78-61 W 83-78	H A A H A A H A H A H A H A H A H A H A	Away: 11- Neutral: 4 1942-43 1957-58 1958-59 1959-60 1960-61 1961-62 1962-63 1963-64 1964-65 1965-66	23 5 W 43-38 W 71-67 W 58-55 L 69-48 L 72-62 W 61-57 W 80-69 L 82-79 W 78-55 L 72-66 L 87-81 L 66-64 L 76-64 L 80-75 W 83-78 W 83-78 U 93-78 U 74-65 U 79-74	N (Houston) H A N (Houston) H A A H H A A H H A A H A H A H A H A
1956-57 1957-58 1958-59 1959-60 1960-61 1961-62 1962-63 1963-64 1964-65 1965-66	W 62-58 L 64-57 W 65-49 W 56-46 L 52-45 L 76-71 W 74-60 W 66-61 W 88-75 W 96-76 W 64-61 W 90-80 W 81-59 W 108-77 W 88-70 W 108-77 W 88-70 W 96-72 L 88-85 W 91-73 L 78-61 W 83-78 W 68-67	H A A A H A A H A A H A A H A H A H	Away: 11- Neutral: 4 1942-43 1957-58 1958-59 1959-60 1960-61 1961-62 1962-63 1963-64 1964-65	23 5 W 43-38 W 71-67 W 58-55 L 69-48 L 72-62 W 61-57 W 80-69 L 82-79 W 78-55 L 72-66 L 87-81 L 66-64 L 76-64 L 80-75 W 83-78 L 93-84 L 87-80 W 74-65 L 79-74 W 70-65	N (Houston) H A N (Houston) H A A H H A A H H A A H A H A A H A H
1956-57 1957-58 1958-59 1959-60 1960-61 1961-62 1962-63 1963-64 1964-65 1965-66 1966-67	W 62-58 L 64-57 W 65-49 W 56-46 L 52-45 L 76-71 W 74-60 W 66-61 W 88-75 W 96-76 W 64-61 W 91-99 W 104-94 W 66-60 W 108-77 W 88-70 W 96-72 L 88-85 W 91-73 L 78-61 W 93-78 W 68-67 L 77-75	H A A H H A A H A A H A H A H A H A H A	Away: 11- Neutral: 4 1942-43 1957-58 1958-59 1959-60 1960-61 1961-62 1962-63 1963-64 1964-65 1965-66 1966-67	23 5 W 43-38 W 71-67 W 58-55 L 69-48 L 72-62 W 61-57 W 80-69 L 82-79 W 78-55 L 72-66 L 87-81 L 66-64 L 76-64 L 80-75 W 83-78 L 93-84 L 87-86 L 93-78 L 93-	N (Houston) H A N (Houston) H A A H H A A H H A A H A H A H A H A
1956-57 1957-58 1958-59 1959-60 1960-61 1961-62 1962-63 1963-64 1964-65 1965-66	W 62-58 L 64-57 W 65-49 W 55-46 L 52-45 L 76-71 W 74-60 W 66-61 W 88-75 W 96-76 W 64-61 W 90-80 W 104-94 W 66-60 W 108-77 W 88-70 W 96-72 L 88-85 W 91-73 L 78-61 W 83-78 W 68-67 L 77-75 L 85-79	H A A H H A A H A H A H A H A H A H A A H A H A A H A H A A H A H A H A H A H A H A H A H A H A	Away: 11- Neutral: 4 1942-43 1957-58 1958-59 1959-60 1960-61 1961-62 1962-63 1963-64 1964-65 1965-66	23 5 W 43-38 W 71-67 W 58-55 L 69-48 L 72-62 W 61-57 W 80-69 L 82-79 W 78-55 L 72-66 L 87-81 L 66-64 L 76-64 L 80-75 W 83-78 L 93-84 L 87-86 L 93-78 L 87-86 L 93-78 L 87-86 L 93-78 L 79-74 W 70-65 L 73-59 W 61-56	N (Houston) H A N (Houston) H A A H H A A H H A A H H A A H A H A
1956-57 1957-58 1958-59 1959-60 1960-61 1961-62 1962-63 1963-64 1964-65 1965-66 1966-67 1967-68	W 62-58 L 64-57 W 65-49 W 56-46 L 52-45 L 76-71 W 74-60 W 66-61 W 88-76 W 64-61 W 90-80 W 104-94 W 108-77 W 88-70 W 96-72 L 88-85 W 91-73 L 78-61 W 83-78 W 68-67 L 77-75 L 85-79 W 63-47	H A A H H A A H A H A H A H A H A H A H	Neutral: 4 1942-43 1957-58 1958-59 1959-60 1960-61 1961-62 1962-63 1963-64 1964-65 1966-67	23 5 W 43-38 W 71-67 W 58-55 L 69-48 L 72-62 W 61-57 W 80-69 L 82-79 W 78-55 L 72-66 L 87-81 L 66-64 L 76-64 L 80-75 W 83-78 L 93-84 L 87-86 L 93-78 L 87-86 L 73-78 L 87-86 L 73-78 L 87-85 L 73-78 L 87-85 L 73-78 L 87-85 L 73-78 L 87-85 L 73-78 L 73-79 W 70-85 L 73-59 W 61-56 L 74-72	N (Houston) H A N (Houston) H A A H H A H H A H A H A H A H A H A
1956-57 1957-58 1958-59 1959-60 1960-61 1961-62 1962-63 1963-64 1964-65 1965-66 1966-67	W 62-58 L 64-57 W 65-49 W 56-46 L 52-45 L 76-71 W 74-60 W 66-61 W 88-75 W 96-76 W 64-61 W 90-80 W 81-59 W 104-94 W 66-60 W 108-77 W 88-70 W 96-72 L 88-85 W 91-73 L 78-61 W 83-78 W 68-67 L 77-75 L 85-79 W 63-47 L 82-68	H A A A H A A H A A H H A A A H H A A H H A A H H H A A A H H H H A A A H H H H A A A H H H H A A A H H H H H A A A H H H H H A A A A H H H H H A A A A H H H H H A A A A A H H H H H A	Away: 11- Neutral: 4 1942-43 1957-58 1958-59 1959-60 1960-61 1961-62 1962-63 1963-64 1964-65 1965-66 1966-67	23 5 W 43-38 W 71-67 W 58-55 L 69-48 L 72-62 W 61-57 W 80-69 L 82-79 W 78-55 L 72-66 L 87-81 L 68-64 L 76-64 L 80-75 W 83-78 L 93-84 L 87-80 W 74-65 L 79-74 W 74-65 L 73-59 W 61-56 L 73-59 W 61-56 L 74-72 W 64-53	N (Houston) H A N (Houston) H A A H A A H A A H A A H A A H A H A
1956-57 1957-58 1958-59 1959-60 1960-61 1961-62 1962-63 1963-64 1964-65 1965-66 1966-67 1967-68 1968-69	W 62-58 L 64-57 W 65-49 W 56-46 L 52-45 L 76-71 W 74-60 W 66-61 W 88-75 W 96-76 W 64-61 W 90-80 W 104-94 W 66-60 W 108-77 W 88-70 W 96-72 L 88-85 W 91-73 L 78-61 W 91-73 L 78-61 E 85-79 W 63-47 L 82-68 L 97-95	H A A H H A A H A A H A A H H A A A H H A A H H A A A H A A A H A A A H A A A H A A A H A A A A H A	Away: 11- Neutral: 4 1942-43 1957-58 1958-59 1959-60 1960-61 1961-62 1962-63 1963-64 1964-65 1966-67 1967-68 1968-69	23 5 W 43-38 W 71-67 W 58-55 L 69-48 L 72-62 W 61-57 W 80-69 L 82-79 W 78-55 L 72-66 L 87-81 L 66-64 L 80-75 W 83-78 L 93-84 L 87-86 L 93-78 L 93-78 L 93-78 L 79-74 W 74-65 L 79-74 W 74-65 L 79-74 W 74-65 L 79-74 U 70-65 L 79-74 U 70-65 L 73-59 W 61-56 L 74-72 W 64-53 L 59-57	N (Houston) H A N (Houston) H A A H H A A H H A A H A H A H A H A
1956-57 1957-58 1958-59 1959-60 1960-61 1961-62 1962-63 1963-64 1964-65 1965-66 1966-67 1967-68	W 62-58 L 64-57 W 65-49 W 55-46 L 52-45 L 76-71 W 74-60 W 66-61 W 88-75 W 96-76 W 64-61 W 90-80 W 104-94 W 66-60 W 108-77 W 88-70 W 96-72 L 88-85 W 91-73 L 78-61 W 83-78 W 68-67 L 77-55 U 83-47 L 82-68 L 97-95 L 89-87	H A A H H A A H A H A H A H A H H A A H H A H A H H A H A H H H A H H H A H H H A H H H A H H H A H H H A H H H A H H H A H H H A H H H A	Neutral: 4 1942-43 1957-58 1958-59 1959-60 1960-61 1961-62 1962-63 1963-64 1964-65 1966-67	23 5 W 43-38 W 71-67 W 58-55 L 69-48 L 72-62 W 61-57 W 80-69 L 82-79 W 78-55 L 72-66 L 87-81 L 66-64 L 80-75 W 83-78 L 93-84 L 87-86 L 93-78 L 93-84 L 93-78 L 93-78 L 73-59 W 74-65 L 73-59 W 61-56 L 74-72 W 64-53 L 59-57 L 59-57 L 59-57 L 59-48	N (Houston) H A N (Houston) H A A H H A H H A H A H A H A H A H A
1956-57 1957-58 1958-59 1959-60 1960-61 1961-62 1962-63 1963-64 1964-65 1965-66 1966-67 1967-68 1968-69 1969-70	W 62-58 L 64-57 W 65-49 W 56-46 L 52-45 L 76-71 W 74-60 W 66-61 W 88-76 W 64-61 W 90-80 W 81-59 W 104-94 W 66-60 W 108-77 W 88-70 W 96-72 L 88-85 W 91-73 L 78-61 W 83-78 W 68-67 L 77-75 L 85-79 W 63-47 L 82-68 L 97-95 L 89-87 L 92-86	H A A H H A A H A H A H A H H A A H H A A H H A A H H A A H H A A H H A A H H A A H H A A H H A A H H A A H H A A H H A A H H A A H H A A H A A H H A A H A A H A A H A A H A A H A A H A A H H A A H A A H H A A H A A H H A A H A A H A A H A A H A A H H A A A H H A A A H H A A A H H A A A H H A A A H H A A A H A A A H A A A H A A A H A A A A H A	1958-59 1958-59 1958-60 1960-61 1961-62 1962-63 1964-65 1965-66 1966-67 1967-68 1968-69	23 5 W 43-38 W 71-67 W 58-55 L 69-48 L 72-62 W 61-57 W 80-69 L 82-79 W 78-55 L 72-66 L 87-81 L 66-64 L 76-64 L 76-64 L 80-75 W 83-78 L 93-84 L 87-80 W 74-65 L 73-74 W 70-65 L 73-74 W 70-65 L 73-75 W 64-53 L 59-57 L 50-48 L 50-48 L 76-71	N (Houston) H A N (Houston) H A H H A H H A H A H A H A H A H A H
1956-57 1957-58 1958-59 1959-60 1960-61 1961-62 1962-63 1963-64 1964-65 1965-66 1966-67 1967-68 1968-69	W 62-58 L 64-57 W 65-49 W 56-46 L 52-45 L 76-71 W 74-60 W 66-61 W 98-75 W 96-76 W 64-61 W 90-80 W 81-59 W 104-94 W 66-60 W 108-77 W 98-72 L 88-85 W 91-73 L 78-61 W 93-78 W 95-79 L 85-79 W 63-47 L 82-68 L 97-95 L 89-87 L 92-86 L 99-87 L 92-86 L 99-87	H A A H H A A H A A H A A H A A H A A H A A H A A H A A H A A H A A H A A H A A H A A H A A H A A H A	Away: 11- Neutral: 4 1942-43 1957-58 1958-59 1959-60 1960-61 1961-62 1962-63 1963-64 1964-65 1966-67 1967-68 1968-69	23 5 W 43-38 W 71-67 W 58-55 L 69-48 L 72-62 W 61-57 W 80-69 L 82-79 W 78-55 L 72-66 L 87-81 L 66-64 L 76-64 L 80-75 W 83-78 L 93-84 L 87-86 L 93-78 U 74-65 L 79-74 W 70-65 L 73-59 W 61-56 L 74-72 W 64-53 L 59-57 L 50-48 L 76-64	N (Houston) H A N (Houston) H A A H H A A H A H A A H A A H A
1956-57 1957-58 1958-59 1959-60 1960-61 1961-62 1962-63 1963-64 1964-65 1965-66 1966-67 1967-68 1968-69 1969-70 1970-71	W 62-58 L 64-57 W 65-49 W 55-46 L 52-45 L 76-71 W 74-60 W 66-61 W 88-75 W 96-76 W 64-61 W 90-80 W 104-94 W 66-60 W 108-77 W 88-70 W 96-72 L 88-85 W 91-73 L 78-61 W 83-78 W 63-47 L 82-68 L 97-95 L 89-87 L 92-86 L 92-86 L 92-86 L 92-86 L 93-95 L 93-90	H A A H H A A H A H A H A H A H A H A H	1958-59 1958-59 1958-60 1960-61 1961-62 1962-63 1963-64 1964-65 1965-66 1966-67 1967-68 1968-69 1969-70	23 5 W 43-38 W 71-67 W 58-55 L 69-48 L 72-62 W 61-57 W 80-69 L 82-79 W 78-55 L 72-66 L 87-81 L 66-64 L 76-64 L 80-75 W 83-78 L 93-84 L 87-86 L 93-78 L 93-78 L 93-78 L 93-78 L 74-72 W 70-65 L 74-72 W 61-56 L 74-72 W 61-56 L 74-72 L 75-67 L 76-61 L 76-61 L 98-68 L 76-67 L 98-68 L 76-61 L 78-67 L 98-68 L 76-67 L 98-68 L 78-71 L 98-68 L 98-68	N (Houston) H A N (Houston) H A A H H A A H H A A H A H A A A H A
1956-57 1957-58 1958-59 1959-60 1960-61 1961-62 1962-63 1963-64 1964-65 1965-66 1966-67 1967-68 1968-69 1969-70	W 62-58 L 64-57 W 65-49 W 55-46 L 52-45 L 76-71 W 74-60 W 66-61 W 89-76 W 64-61 W 90-80 W 104-94 W 66-60 W 108-77 W 88-70 W 96-72 L 88-85 W 91-73 L 78-61 W 83-78 W 68-67 L 77-75 L 85-79 W 63-47 L 82-68 L 97-95 L 89-87 L 92-86 L 92-86 L 95-77 L 98-90 W 90-75	H A A H H A A H A H A H A H A A H H A A A H H A A A H H A A A H H A A A H H A A A H H A A A H H A A A H H A A A H H A A A H H A A A H H A A A H H A A A H H A A A H H A A A H H A A A H H A A A A A H H A A A A A H H A A A A A H H A A A A A H H A A A A H H A	1958-59 1958-59 1958-60 1960-61 1961-62 1962-63 1964-65 1965-66 1966-67 1967-68 1968-69	23 5 W 43-38 W 71-67 W 58-55 L 69-48 L 72-62 W 61-57 W 80-69 L 82-79 W 78-55 L 72-66 L 87-81 L 66-64 L 76-64 L 80-75 W 83-78 L 87-80 W 74-65 L 73-78 L 87-80 U 74-65 L 73-79 U 64-53 L 59-57 L 50-48 L 76-71 L 98-68 L 89-87 L 76-73	N (Houston) H A N (Houston) H A A H H A A H A H A A H A H A N C C C C C C C C C C C C C C C C C C
1956-57 1957-58 1958-59 1959-60 1960-61 1961-62 1962-63 1963-64 1964-65 1965-66 1966-67 1967-68 1968-69 1969-70 1970-71 1971-72	W 62-58 L 64-57 W 65-49 W 56-46 L 52-45 L 76-71 W 74-60 W 66-61 W 98-76 W 96-76 W 64-61 W 91-95 W 104-94 W 66-60 W 108-77 W 98-72 L 88-85 W 91-73 L 78-61 W 93-78 W 68-67 L 77-75 L 82-68 L 97-95 L 82-68 L 97-95 L 82-68 L 97-95 L 82-68 L 95-77 L 98-90 W 90-75 W 96-95	H A A H H A A H A A H A A H A A H H A A A H H A A H A A H H A A A H A A A H A A A H A A A H A A A H A A A A H A A A A A A A A A A A A A A A A A A A	1958-59 1958-59 1958-60 1960-61 1961-62 1962-63 1963-64 1964-65 1966-67 1967-68 1968-69 1969-70 1971-72	23 5 W 43-38 W 71-67 W 58-55 L 69-48 L 72-62 W 61-57 W 80-69 L 82-79 W 78-55 L 72-66 L 87-81 L 66-64 L 76-64 L 80-75 W 83-78 L 93-84 L 93-78 L 93-84 L 93-78 L 93-78 L 93-78 L 93-84 L 97-74 W 70-65 L 73-59 W 61-56 L 73-59 W 61-56 L 79-74 L 98-68 L 89-87 L 50-48 L 89-87 L 50-48 L 89-87 L 76-71 L 98-68 L 89-87 L 76-73 L 86-85	N (Houston) H A N (Houston) H A A H H A A A N C(IR) A H A H A H A H A H A H A H A H A H A
1956-57 1957-58 1958-59 1959-60 1960-61 1961-62 1962-63 1963-64 1964-65 1965-66 1966-67 1967-68 1968-69 1969-70 1970-71	W 62-58 L 64-57 W 65-49 W 56-46 L 52-45 L 76-71 W 74-60 W 66-61 W 96-76 W 96-76 W 96-76 W 104-94 W 66-60 W 108-77 W 88-70 W 96-72 L 88-85 W 91-73 L 78-61 W 91-73 L 78-61 W 91-75 L 85-79 W 63-47 L 82-68 L 97-95 L 89-87 L 98-90 W 90-75 U 90-75 U 96-74	H A H A A H H A A H A H A H A H A H H A A A H H A A H H A A H H A A A H H A A A H H A A A H H A A A H H A A A H H A A A H H A A A H H A A A H H A A A H H A A A H H A A A H H A A A H H A A A H H A A A H H A A A H H A A A H H A A A H H A A A H A A H A A A H A A A H A A A H A A A H A A A H A A A H A A A A H A	1958-59 1958-59 1958-60 1960-61 1961-62 1962-63 1963-64 1964-65 1965-66 1966-67 1967-68 1968-69 1969-70	23 5 W 43-38 W 71-67 W 58-55 L 69-48 L 72-62 W 61-57 W 80-69 L 82-79 W 78-55 L 72-66 L 87-81 L 66-64 L 76-64 L 80-75 W 83-78 L 93-84 L 93-78 L 93-84 L 93-78 L 79-74 W 70-65 L 73-59 W 61-56 L 74-72 W 64-53 L 59-57 L 50-48 L 76-71 L 98-68 L 89-87 L 76-73 L 86-85 L 73-64	N (Houston) H A N (Houston) H A A H H A A H A H A A H A H A H A H
1956-57 1957-58 1958-59 1958-60 1960-61 1961-62 1962-63 1963-64 1964-65 1965-66 1966-67 1967-68 1968-69 1969-70 1970-71 1971-72 1972-73	W 62-58 L 64-57 W 65-49 W 55-46 L 52-45 L 76-71 W 74-60 W 66-61 W 88-76 W 96-76 W 64-61 W 90-80 W 104-94 W 66-60 W 108-77 W 88-70 W 88-72 L 88-85 W 91-73 L 78-61 W 83-78 W 68-67 L 77-75 L 82-68 L 97-95 L 89-87 L 92-86 L 95-77 L 98-90 W 90-75 W 96-74 W 90-75 W 96-74 W 90-75 W 96-74 W 90-99	H A H H A A H A H A H A H A H A H H A A H H A A H H A A H H A A H H A A H H A A H H A A H H A A H H A A H H A A H H A A H H A A H	1958-59 1958-59 1958-59 1959-60 1960-61 1961-62 1962-63 1963-64 1964-65 1965-66 1966-67 1967-68 1968-69 1969-70 1970-71 1971-72	23 5 W 43-38 W 71-67 W 58-55 L 69-48 L 72-62 W 61-57 W 80-69 L 82-79 W 78-55 L 72-66 L 87-81 L 66-64 L 76-64 L 80-75 W 83-78 L 93-84 L 87-86 L 73-78 L 87-86 L 73-79 L 73-59 W 61-56 L 74-72 W 64-53 L 75-74 L 59-57 L 76-71 L 98-68 L 89-87 L 76-73 L 88-85 L 73-64 L 64-63	N (Houston) H A N (Houston) H A A H H A H H A H A H A H A H A H A
1956-57 1957-58 1958-59 1959-60 1960-61 1961-62 1962-63 1963-64 1964-65 1965-66 1966-67 1967-68 1968-69 1969-70 1970-71 1971-72	W 62-58 L 64-57 W 65-49 W 56-46 L 52-45 L 76-71 W 74-60 W 66-61 W 98-76 W 64-61 W 90-76 W 81-59 W 104-94 W 66-60 W 108-77 W 88-70 W 96-72 L 88-85 W 91-73 L 78-61 W 83-78 W 68-67 L 77-75 L 85-79 W 68-67 L 77-75 L 82-68 L 97-95 L 89-87 L 92-86 L 92-86 L 95-77 L 98-90 W 90-75 W 96-74 W 90-75 W 96-74 W 90-95 W 90-95 W 86-74 W 90-99 W 70-61	H A A H H A A H A H A H A H A A H H A A A H H A A H H A A H H A A A A H H A A A H H A A A H H A A A H H A A A H A A A H A A A H A A A A H A A A A H A	1958-59 1958-59 1958-60 1960-61 1961-62 1962-63 1963-64 1964-65 1966-67 1967-68 1968-69 1969-70 1971-72	23 5 W 43-38 W 71-67 W 58-55 L 69-48 L 72-62 W 61-57 W 80-69 L 82-79 W 78-55 L 72-66 L 87-81 L 66-64 L 76-64 L 76-64 L 80-75 W 83-78 L 93-84 L 87-86 L 93-78 L 93-78 L 93-84 L 87-86 L 79-74 W 70-65 L 73-59 W 61-56 L 74-72 W 64-53 L 59-57 L 50-48 L 76-71 L 98-68 L 89-87 L 76-73 L 86-85 L 73-64 L 64-63 L 80-77	N (Houston) H A N (Houston) H A H H A H H A H A H A H A H A H A H
1956-57 1957-58 1958-59 1959-60 1960-61 1961-62 1962-63 1963-64 1964-65 1965-66 1966-67 1967-68 1969-70 1970-71 1971-72 1972-73 1973-74	W 62-58 L 64-57 W 65-49 W 56-46 L 52-45 L 76-71 W 74-60 W 66-61 W 88-75 W 96-76 W 64-61 W 90-80 W 81-59 W 104-94 W 66-60 W 108-77 W 88-70 W 96-72 L 88-85 W 91-73 L 78-61 W 83-78 W 91-73 L 78-61 W 83-78 W 91-75 L 82-68 L 97-95 L 89-87 L 92-86 L 92-86 L 95-77 L 98-90 W 90-95 W 90-95 W 70-61 W 91-57	H A H A A H A H A H A H A H A H H A A H H A A H H A A H H A A H H A A H H A A H H A A H H A A H H A A H H A A H H A A H H A A H A A H A H A H A A A H A A A A H A	1958-59 1958-59 1958-60 1960-61 1961-62 1962-63 1963-64 1964-65 1965-66 1966-67 1967-68 1968-69 1969-70 1970-71 1971-72 1972-73	23 5 W 43-38 W 71-67 W 58-55 L 69-48 L 72-62 W 61-57 W 80-69 L 82-79 W 78-55 L 72-66 L 87-81 L 66-64 L 76-64 L 80-75 W 83-78 L 93-84 L 93-78 L 93-84 L 93-78 L 93-85 L 79-74 W 70-65 L 73-59 W 61-56 L 74-72 W 64-53 L 59-57 L 50-48 L 98-68 L 89-87 L 76-73 L 86-85 L 79-74 L 88-85 L 79-74 L 89-83	N (Houston) H A N (Houston) H A A H H A A H A H A A H A H A H A H
1956-57 1957-58 1958-59 1958-60 1960-61 1961-62 1962-63 1963-64 1964-65 1965-66 1966-67 1967-68 1968-69 1969-70 1970-71 1971-72 1972-73	W 62-58 L 64-57 W 65-49 W 55-46 L 52-45 L 76-71 W 74-60 W 66-61 W 88-75 W 96-76 W 96-76 W 104-94 W 66-60 W 108-77 W 88-70 W 96-72 L 88-85 W 91-73 L 78-61 W 83-78 W 66-60 W 108-77 W 96-72 L 88-85 U 91-73 L 78-61 U 77-75 L 85-79 W 63-47 L 82-68 L 97-95 L 89-87 L 92-86 L 99-95 W 96-74 W 90-75 W 96-74 W 90-75 W 96-95 W 88-74 W 109-99 W 70-65	H A H H A A H A H A H A H A H A H H A A H H A A H H A A H H H A A H H H A A H H H A A H H H A A H H H A A H H H A A H H H A A H H H A A H H H A A H H H A A H H H A A H H H A A H H H A A H H H A A H H A A H H H A A H H A A H A H H A A H A H H A A H H A A H H A A H A H A H A H H A A H A H A H A H A H A H H A A H A H A A H A H A A H A H A A H A H A A H A H A A H A H A A H A H A A H H A A A H A A A H A A A H A A A H A A A H A A A H A A A H A A A H A A A A H A	1958-59 1958-59 1958-59 1959-60 1960-61 1961-62 1962-63 1963-64 1964-65 1965-66 1966-67 1967-68 1968-69 1969-70 1970-71 1971-72	23 5 W 43-38 W 43-38 W 71-67 W 58-55 L 69-48 L 72-62 W 61-57 W 80-69 L 82-79 W 78-55 L 72-66 L 87-81 L 66-64 L 87-81 L 66-64 L 80-75 W 83-78 L 93-84 L 87-86 L 93-78 L 73-78 W 74-65 L 73-79 W 61-56 L 74-72 W 64-53 L 59-57 L 50-48 L 76-71 L 98-68 L 89-87 L 76-73 L 86-85 L 73-64 L 64-63 L 80-87 L 73-64 L 64-63 L 80-87 L 86-85 L 73-64 L 64-63 L 80-87 L 80-88 W 65-62	N (Houston) H A N (Houston) H A A H H A H A H A H A H A H A H A H
1956-57 1957-58 1958-59 1959-60 1960-61 1961-62 1962-63 1963-64 1964-65 1965-66 1966-67 1967-68 1969-70 1970-71 1971-72 1972-73 1973-74	W 62-58 L 64-57 W 65-49 W 55-46 L 52-45 L 76-71 W 74-60 W 66-61 W 89-76 W 96-76 W 90-80 W 104-94 W 66-60 W 108-77 W 88-70 W 96-72 L 88-85 W 91-73 L 78-61 L W 83-78 W 66-67 L 77-75 L 85-68 L 97-95 L 89-87 L 92-86 L 95-77 L 92-86 L 95-77 L 98-90 W 90-75 W 90-75 W 90-75 W 90-75 W 90-75 W 90-99 W 70-61 W 81-65 W 83-66	H A H A A H H A A H A H A H A H A A H A H A A H H A A H A A H	1958-59 1958-59 1958-59 1958-60 1960-61 1961-62 1962-63 1963-64 1964-65 1965-66 1966-67 1967-68 1968-69 1969-70 1970-71 1971-72 1972-73 1973-74	23 5 W 43-38 W 71-67 W 58-55 L 69-48 L 72-62 W 61-57 W 80-69 L 82-79 W 78-55 L 72-66 L 87-81 L 66-64 L 76-64 L 76-64 L 80-75 W 83-78 L 93-84 L 87-80 W 74-65 L 73-59 W 61-56 L 73-74 W 70-65 L 73-59 W 61-56 L 73-79 L 89-87 L 79-74 L 89-87 L 76-71 L 89-88 L 89-87 L 76-73 L 89-87 L 76-74 L 89-87 L 76-75 L 89-87 L	N (Houston) H A N (Houston) H A H H A H H A H A H A H A H A H A H
1956-57 1957-58 1958-59 1959-60 1960-61 1961-62 1962-63 1963-64 1964-65 1965-66 1966-67 1967-68 1969-70 1970-71 1971-72 1972-73 1973-74 1974-75	W 62-58 L 64-57 W 65-49 W 56-46 L 52-45 L 76-71 W 74-60 W 66-61 W 98-75 W 96-76 W 64-61 W 90-80 W 81-59 W 104-94 W 66-60 W 108-77 W 88-70 W 96-72 L 88-85 W 91-73 L 78-61 W 93-78 W 93-78 W 93-78 W 93-78 U 93-78 W 93-78 U 93	H A A H H A A H A H A H A H A H H A A A H H A A H H A A A H A A A H A A A H A A A H A A A A H A	1958-59 1958-59 1958-60 1960-61 1961-62 1962-63 1963-64 1964-65 1965-66 1966-67 1967-68 1968-69 1969-70 1970-71 1971-72 1972-73	23 5 W 43-38 W 71-67 W 58-55 L 69-48 L 72-62 W 61-57 W 80-69 L 82-79 W 78-55 L 72-66 L 87-81 L 66-64 L 76-64 L 80-75 W 83-78 L 93-84 L 93-78 L 93-78 L 93-78 L 93-78 L 93-74 W 70-65 L 73-59 W 61-56 L 73-59 W 61-56 L 74-72 W 64-53 L 59-57 L 50-48 L 76-71 L 98-68 L 89-87 L 76-64 L 80-77 L 50-48 L 76-71 L 98-68 L 89-87 L 76-63 L 80-87 L 73-64 L 63-65 L 73-65 L 63-55 W 92-86 (201)	N (Houston) H A N (Houston) H A H H A H H A H A H A H A H A H A H
1956-57 1957-58 1958-59 1959-60 1960-61 1961-62 1962-63 1963-64 1964-65 1965-66 1966-67 1967-68 1969-70 1970-71 1971-72 1972-73 1973-74	W 62-58 L 64-57 W 65-49 W 55-46 L 52-45 L 76-71 W 74-60 W 66-61 W 96-76 W 96-76 W 96-76 W 104-94 W 66-60 W 108-77 W 88-70 W 96-72 L 88-85 W 96-72 L 88-85 L 89-87 L 85-79 W 63-47 L 82-68 L 97-95 L 89-87 L 92-86 L 97-95 L 98-90 W 90-75 W 96-95 W 96-95 W 96-74 U 99-99 W 70-61 W 91-95 W 81-57 W 91-96 W 91	H A H A A H A H A H A H A H A H H A A H H A A H H A A H H H A A H H H A A H H H A A H H H A A H H H A A H H H A A H H H A A H H H A A H H H A A H H H A A H H H A A H H H A A H H H A A H H A A H H A A H H A A H H A A H H A A H H A A H H A A H H A A H H A A H H A A H H A A H A H A A H A H A A H A H A A H H A A A H H A A A H H A A H H A A A H H A A A H H A A A H H A A A H A A H A A H A A H A A H A A H A A H A A H A A H A A H A A H A A H A A H A A H A A H A A H A A H A A H A A A H A A H A A H A A H A A A H A A A H A A A H A A A H A A A H A A A H A A A H A A A H A A A H A A A H A A A H A A A A H A	1958-59 1958-59 1958-59 1958-60 1960-61 1961-62 1962-63 1963-64 1964-65 1965-66 1966-67 1967-68 1968-69 1969-70 1970-71 1971-72 1972-73 1973-74	23 5 W 43-38 W 71-67 W 58-55 L 69-48 L 72-62 W 61-57 W 80-69 L 82-79 W 78-55 L 72-66 L 87-81 L 66-64 L 76-64 L 80-75 W 83-78 L 93-84 L 87-86 L 93-78 L 93-78 L 93-78 L 93-84 L 97-74 W 70-65 L 73-79 W 61-56 L 74-72 W 64-63 L 74-72 W 64-63 L 73-64 L 73-64 L 73-64 L 98-68 L 89-87 L 73-64 L 66-62 L 63-65 L 73-64 L 73-64 L 66-63 L 73-64 L 73-64 L 73-64 L 73-64 L 73-64 L 80-77 L 89-83 W 65-62 L 63-55 W 92-86 (20T) L 86-78	N (Houston) H A N (Houston) H A A H H A A H A H A H A H A H A H A
1956-57 1957-58 1958-59 1958-60 1960-61 1961-62 1962-63 1963-64 1964-65 1965-66 1966-67 1967-68 1968-69 1969-70 1970-71 1971-72 1972-73 1973-74 1974-75 1975-76	W 62-58 L 64-57 W 65-49 W 55-46 L 52-45 L 76-71 W 74-60 W 66-61 W 88-76 W 64-61 W 90-80 W 104-94 W 66-60 W 108-77 W 88-70 W 88-70 W 88-72 L 88-85 W 91-73 L 78-61 L 85-79 W 63-47 L 82-68 L 97-95 L 89-87 L 92-86 L 95-77 L 92-86 L 95-77 L 92-86 U 90-75 W 81-57 W 90-75 W 90-75 W 90-74 W 90-75 W 90-75 W 90-75 W 90-75 W 90-75 W 90-76 W 91-65 W 81-65 W 81-65	H A H A A H A H A H A H A H A H A H H A A H H A A H H A A H H H A A H A H A A H A H A A H A H A A H A H A A H A H A A H A A H A H A A A H A A H A A A H A A H A A H A A H A A H A A H A A H A A A H A A H A A A H A A A H A A A H A A A H A A A H A A A H A A A A H A A A H A A	1958-59 1958-59 1958-59 1958-60 1960-61 1961-62 1962-63 1963-64 1964-65 1965-66 1966-67 1967-68 1968-69 1969-70 1970-71 1971-72 1972-73 1973-74 1974-75	23 5 W 43-38 W 71-67 W 58-55 L 69-48 L 72-62 W 61-57 W 80-69 L 82-79 W 78-55 L 72-66 L 87-81 L 66-64 L 76-64 L 76-64 L 80-75 W 83-78 L 93-84 L 87-80 W 74-65 L 73-75 U 79-74 U 70-65 L 73-75 U 79-74 U 70-65 L 73-76 L 73-76 L 73-76 L 73-76 L 73-76 L 73-76 L 74-72 U 64-53 L 59-57 L 76-73 L 88-87 L 76-73 L 88-87 L 76-73 L 88-87 L 73-64 L 64-63 L 80-77 L 89-83 U 80-77 L 89-83 U 80-52 L 63-55 U 92-86 (20T) L 86-78 L 86-76 L 86-78 L 86-76 L 8	N (Houston) H A N (Houston) H A A H A H A H A H A H A H A H A H A
1956-57 1957-58 1958-59 1959-60 1960-61 1961-62 1962-63 1963-64 1964-65 1965-66 1966-67 1967-68 1969-70 1970-71 1971-72 1972-73 1973-74 1974-75	W 62-58 L 64-57 W 65-49 W 56-46 L 52-45 L 76-71 W 74-60 W 66-61 W 98-75 W 96-76 W 64-61 W 90-80 W 81-59 W 104-94 W 66-60 W 108-77 W 88-70 W 96-72 L 88-85 W 91-73 L 78-61 W 93-78 W 96-72 L 88-86 L 97-95 L 89-87 L 97-95 L 89-87 L 98-95 W 90-75 W 90-75 W 90-75 W 90-95 W 90-95 W 90-95 W 90-95 W 81-65 W 81	H A H A A H A H A H A H A H A H A A H H A A H H A A H H A A H H A A H H A A H H A A H H A A H H A A H H A A H H A A H H A A H H A A N N	1958-59 1958-59 1958-59 1958-60 1960-61 1961-62 1962-63 1963-64 1964-65 1965-66 1966-67 1967-68 1968-69 1969-70 1970-71 1971-72 1972-73 1973-74	23 5 W 43-38 W 71-67 W 58-55 L 69-48 L 72-62 W 61-57 W 80-69 L 82-79 W 78-55 L 72-66 L 87-81 L 66-64 L 76-64 L 80-75 W 83-78 L 93-88 L 93-78 L 79-74 W 70-65 L 79-74 W 70-65 L 79-74 W 10-65 L 79-74 U 70-65 L 79-74 U 80-88 L 89-87 L 70-63 L 80-77 L 89-83 U 92-86 (20T) L 86-78 L 70-63 U 41-38 U 41-38	N (Houston) H A N (Houston) H A H H A H H A H A H A H A H A H A H
1956-57 1957-58 1958-59 1958-60 1960-61 1961-62 1962-63 1963-64 1964-65 1965-66 1966-67 1967-68 1968-69 1969-70 1970-71 1971-72 1972-73 1973-74 1974-75 1975-76	W 62-58 L 64-57 W 65-49 W 56-46 L 52-45 L 76-71 W 74-60 W 66-61 W 98-76 W 96-76 W 96-76 W 96-76 W 104-94 W 66-60 W 108-77 W 88-70 W 96-72 L 88-85 W 91-73 L 78-61 W 91-73 L 78-61 W 91-73 L 78-61 W 91-75 L 89-87 L 92-86 L 93-87 L 93-87 L 93-86 W 90-95 W 90-95 W 90-95 W 90-95 W 90-95 W 91-75 W 91	Н А Н А А Н А Н А Н А Н А Н А Н Н А А Н Н А А Н Н А А Н Н А Н Н А Н Н А Н Н А Н Н А Н Н А N (R)	1958-59 1958-59 1958-59 1958-60 1960-61 1961-62 1962-63 1963-64 1964-65 1965-66 1966-67 1967-68 1968-69 1969-70 1970-71 1971-72 1972-73 1973-74 1974-75 1975-76	23 5 W 43-38 W 71-67 W 58-55 L 69-48 L 72-62 W 61-57 W 80-69 L 82-79 W 78-55 L 72-66 L 87-81 L 66-64 L 76-64 L 80-75 W 83-78 L 93-84 L 93-78 L 93-84 L 93-78 L 93-85 L 79-74 W 70-65 L 73-59 W 61-56 L 74-72 W 64-53 L 59-57 L 50-48 L 76-71 L 98-68 L 89-87 L 76-73 L 86-85 L 73-64 L 64-63 L 89-87 L 76-73 L 80-85 L 73-64 L 64-63 L 89-87 L 76-73 L 80-85 L 73-64 L 64-63 L 89-87 L 76-73 L 80-85 L 73-64 L 64-63 L 89-87 L 76-73 L 89-83 W 60-62 L 63-55 L 73-64 L 64-63 L 89-87 L 76-70 L 89-83 W 60-63 W 92-86 L 63-55 U 92-86 L 63-55	N (Houston) H A N (Houston) H A A H H A A H A H A H A H A H A H A
1956-57 1957-58 1958-59 1958-60 1960-61 1961-62 1962-63 1963-64 1964-65 1965-66 1966-67 1967-68 1968-69 1969-70 1970-71 1971-72 1972-73 1973-74 1974-75 1975-76	W 62-58 L 64-57 W 65-49 W 55-46 L 52-45 L 76-71 W 74-60 W 66-61 W 88-75 W 96-76 W 64-61 W 90-80 W 104-94 W 66-60 W 108-77 W 88-70 W 96-72 L 88-85 W 91-73 L 78-61 W 83-78 W 66-60 W 108-77 W 96-72 L 88-85 W 91-73 L 78-61 U 78-61 U 83-78 U 83-87 U 93-87 U 93-87 U 93-87 U 93-87 U 93-87 U 93-86 U 93-99 U 90-75 U 93-86 U 9	H A H A A H A H A H A H A H A H A A H H A A H H A A H H A A H H A A H H A A H H A A H H A A H H A A H H A A H H A A H H A A H H A A N N	1958-59 1958-59 1958-59 1958-60 1960-61 1961-62 1962-63 1963-64 1964-65 1965-66 1966-67 1967-68 1968-69 1969-70 1970-71 1971-72 1972-73 1973-74 1974-75	23 5 W 43-38 W 71-67 W 58-55 L 69-48 L 72-62 W 61-57 W 80-69 L 82-79 W 78-55 L 72-66 L 87-81 L 66-64 L 76-64 L 80-75 W 83-78 L 93-88 L 93-78 L 79-74 W 70-65 L 79-74 W 70-65 L 79-74 W 10-65 L 79-74 U 70-65 L 79-74 U 80-88 L 89-87 L 70-63 L 80-77 L 89-83 U 92-86 (20T) L 86-78 L 70-63 U 41-38 U 41-38	N (Houston) H A N (Houston) H A H H A H H A H A H A H A H A H A H
1956-57 1957-58 1958-59 1958-60 1960-61 1961-62 1962-63 1963-64 1964-65 1965-66 1966-67 1967-68 1968-69 1969-70 1970-71 1971-72 1972-73 1973-74 1974-75 1975-76	W 62-58 L 64-57 W 65-49 W 56-46 L 52-45 L 76-71 W 74-60 W 66-61 W 98-76 W 96-76 W 96-76 W 96-76 W 104-94 W 66-60 W 108-77 W 88-70 W 96-72 L 88-85 W 91-73 L 78-61 W 91-73 L 78-61 W 91-73 L 78-61 W 91-75 L 89-87 L 92-86 L 93-87 L 93-87 L 93-86 W 90-95 W 90-95 W 90-95 W 90-95 W 90-95 W 91-75 W 91	Н А Н А А Н А Н А Н А Н А Н А Н Н А А Н Н А А Н Н А А Н Н А Н Н А Н Н А Н Н А Н Н А Н Н А N (R)	1958-59 1958-59 1958-59 1958-60 1960-61 1961-62 1962-63 1963-64 1964-65 1965-66 1966-67 1967-68 1968-69 1969-70 1970-71 1971-72 1972-73 1973-74 1974-75 1975-76	23 5 W 43-38 W 71-67 W 58-55 L 69-48 L 72-62 W 61-57 W 80-69 L 82-79 W 78-55 L 72-66 L 87-81 L 66-64 L 76-64 L 80-75 W 83-78 L 93-84 L 93-78 L 93-84 L 93-78 L 93-85 L 79-74 W 70-65 L 73-59 W 61-56 L 74-72 W 64-53 L 59-57 L 50-48 L 76-71 L 98-68 L 89-87 L 76-73 L 86-85 L 73-64 L 64-63 L 89-87 L 76-73 L 80-85 L 73-64 L 64-63 L 89-87 L 76-73 L 80-85 L 73-64 L 64-63 L 89-87 L 76-73 L 80-85 L 73-64 L 64-63 L 89-87 L 76-73 L 89-83 W 60-62 L 63-55 L 73-64 L 64-63 L 89-87 L 76-70 L 89-83 W 60-63 W 92-86 L 63-55 U 92-86 L 63-55	N (Houston) H A N (Houston) H A A H H A A H A H A H A H A H A H A
1956-57 1957-58 1958-59 1958-60 1960-61 1961-62 1962-63 1963-64 1964-65 1965-66 1966-67 1967-68 1968-69 1969-70 1970-71 1971-72 1972-73 1973-74 1974-75 1975-76	W 62-58 L 64-57 W 65-49 W 55-46 L 52-45 L 76-71 W 74-60 W 66-61 W 88-75 W 96-76 W 64-61 W 90-80 W 104-94 W 66-60 W 108-77 W 88-70 W 96-72 L 88-85 W 91-73 L 78-61 W 83-78 W 66-60 W 108-77 W 96-72 L 88-85 W 91-73 L 78-61 U 78-61 U 83-78 U 83-87 U 93-87 U 93-87 U 93-87 U 93-87 U 93-87 U 93-86 U 93-99 U 90-75 U 93-86 U 9	H A H H A A H A H A H A H A H A H A A H H A A	1958-59 1958-59 1958-59 1958-60 1960-61 1961-62 1962-63 1963-64 1964-65 1965-66 1966-67 1967-68 1968-69 1969-70 1970-71 1971-72 1972-73 1973-74 1974-75 1975-76	23 5 W 43-38 W 71-67 W 58-55 L 69-48 L 72-62 W 61-57 W 80-69 L 82-79 W 78-55 L 72-66 L 87-81 L 66-64 L 76-64 L 80-75 W 83-78 L 93-84 L 93-78 L 87-80 W 74-65 L 73-74 W 70-65 L 73-75 U 59-57 L 76-71 L 98-68 L 73-64 L 64-63 L 89-87 L 76-73 L 89-83 L 89-87 L 76-64 L 73-64 L 64-63 L 89-87 L 76-63 L 89-86 L 73-64 L 64-63 L 89-87 L 76-63 L 89-86 L 73-64 L 64-63 L 89-87 L 76-63 L 89-86 L 73-64 L 64-63 L 89-87 L 76-63 L 89-86 L 73-64 L 64-63 L 89-87 L 76-63 L 89-83 W 65-62 L 63-55 W 92-86 (20T) L 88-78 L 70-63 W 41-38 W 60-53 W 60-53 W 60-53 W 60-53	N (Houston) H A N (Houston) H A A H H A H H A H A H H A H A H A H

1978-79	W 63-57	Н	Tulane			
	W 66-65	A	Arkansas	Arkansas leads 5-0		
	W 93-77	N (Houston)	Home: 1-0			
1979-80	W 71-69 (OT)	A	Away: 3-0	l		
	W 84-60	Н	Neutral: 1	-0		
1980-81	W 60-55	Н	1949-50	W 42-41	Α	
	W 64-61	A	1972-73	W 87-83	Α	
1981-82	L 79·74	A	1973-74	W 89-73	Н	
	W 67-61	Н	1975-76	W 67-55	N (LR)	
1982-83	W 62-59	A	1976-77	W 76-73	Α	
	W 77-63	Н				
1983-84	W 67-57	Н	Tulsa			
	W 55-49	A		leads 36-23		
1984-85	L 64-48	A	Home: 24	-		
	L 52-50	Н	Away: 9-1			
	L 67-64	N (Dallas)	Neutral: 3	-1		
1985-86	L 48-46	Н	1931-32	W 33-28	Н	
	W 79-72 (OT)	A		W 37-29	Н	
1986-87	L 95·73	A	1932-33	W 35-25	Α	
	W 93-75	Н		W 28-19	Н	
	L 73-59	N (Dallas)	1933-34	W 18-13	Н	
1987-88	W 69-48	Н		L 25-24	Α	
	W 75-65	A	1934-35	L 25-21	Α	
1988-89	W 69-62	Н		W 33-14	Н	
	L 84-73	A	1935-36	W 47-30	Α	
1989-90	W 92-75	A		W 42-28	Н	
	W 100-77	Н	1941-42	W 59-30	Н	
1990-91	W 113-86	A		W 69-27	Н	
	W 87-69	Н	1946-47	W 56-21	Н	
2005-06	W 78-65	N (Dallas)	1950-51	W 59-46	Н	
2006-07	L 71-56	N (NLR)		L 48-46	Α	
				W 53-44	N (Okla. City)	
Texas Wes	•		1951-52	L 48-44	Α	
Arkansas				L 66-48	Н	
Neutral: 1			1952-53	L 69-50	Α	
1942-43	W 52-46	N (Okla. City)		L 61-50	Н	
			1953-54	L 51-50	Α	
Toledo				W 55-49	Н	
Arkansas			1954-55	L 63-47	Α	
Neutral: 1				W 68-60	Н	
1962-63	W 58-55	N (Okla. City)	1955-56	L 53-45	Н	
_			1	L 55-51	A	
Troy			1956-57	W 77-70	A	
Arkansas	leads 3-1		1	W 52-43	H	
Home: 2-1	_		1957-58	W 79-61	A	
Neutral: 1			4050 5-	W 50-43	Н	
1996-97		H	1958-59	L 54-52	H	
	L 74-66	H	4050 5-	L 61-54	Α	
2002-03	W 89-54	N (St. Thomas, U.S.	1959-60	W 65-51	Н	
2004-05						
2004-05 Virgin Islan	ds)		1000.01	L 78-65	A	
2004-05		Н	1960-61	L 78-65 L 64-59 W 66-58	A A H	



Joe Kleine had 19 points and 15 rebounds in the 1985 victory over Tulsa.

1961-62	W 87-59	Н
	W 99-77	A
1962-63	L 76-68	Н
	L 68-66	A
1963-64	L 95-86	A
1964-65	W 65-64	Н
1969-70	L 74-66	N (Memphis)
1972-73	L 85-81	Н
1974-75	L 64-60	Н
1976-77	W 81-66	A
1984-85	W 70-66	N (LR)
1987-88	L 68-47	A
1988-89	W 118-69	Н
1991-92	W 74-64	A
1992-93	W 101-87	Н
1993-94	W 93-91 (OT)	A
	W 103-84	N (Dallas)
1994-95	W 82-63	Н
2001-02	W 79-75	A
2002-03	L 61-60	Н
2003-04	W 81-74	A
2004-05	W 85-73	Н
2006-07	W 68-59	Н
U.C. Santa	a Barbara	
U.C. Santa	Barbara leads	1-0
Away: 0-1		
1973-74	L 109-80	A
UCLA		
UCLA lead	ls 2-1	
Away: 0-1		
Neutral: 1		
1973-74	L 101-79	A
1977-78	W 74-70	N (Albuquerque, N.M.)
1994-95	L 89-78	N (Seattle)
U.S. Interi	national	
Arkansas	leads 1-0	
Home: 1-0		
1989-90	W 166-101	Н
Utah		
Utah leads	s 1-0	
Neutral: 0	-1	
1997-98	L 75-69	N (Boise, Idaho)
Utah St.		
Arkansas	leads 1-0	
Away: 0-1		
1971-72		A
Vanderbilt		

Since Ark. joined the SEC in '91-92: Ark. leads 14-8 Home: 9-2 Away: 4-7 Neutral: 3-0 1963-64 L 101-77 1990-91 W 107-70 W 91-71 1992-93 L 102-89 1993-94 W 89-76 1994-95 W 97-94 (OT) W 73-72 N (Atlanta) 1995-96 L 80-73 1996-97 1997-98 L 87-83 (OT) W 93-83 1999-00 W 78-63 2000-01 L 81-64 2001-02 W 81-67 2002-03 W 60-50 2003-04 W 70-62 2004-05 2005-06 L 79-65 W 78-66 2006-07 W 82-67 W 72-71 N (Atlanta) 2007-08 W 78-73 W 81-75 N (Atlanta) 2008-09 L 75-58 2009-10 L 89-72 2010-11 W 89-78 Villanova Villanova leads 3-0 Away: 0-1 Neutral: 0-2 1983-84 L 58-54

N (Cincinnati) N (Fairbanks, Alaska)


Arkansas leads 16-9

1987-88 L 82-74

Series Records

	1 9 7 7 7	التالية
Virginia		
Virginia le	ads 4-3	
Home: 1-0		
Away: 0-2 Neutral: 2-	2	
1983-84	L 53-51 (OT)	N (E. Rutherford, N.J.)
1984-85	L 54-52	A
1986-87 1987-88	L 78-66 W 66-52	N (PB) H
1988-89	L 75-65	A
1994-95	W 68-61	N (Seattle)
1998-99	W 85-83	N (Fairbanks, Alaska)
Virginia Co	ommonwealth	
Arkansas		
Neutral: 1		N/O 1 D /
2007-08 Rico)	W 70-60	N (San Juan, Puerto
Virginia M Arkansas	•	
Neutral: 2		
	L 72-70 W 96-86	N (Los Angeles)
1973-74 1989-90	W 96-86	N (LR)
1989-90	W 92-61	N (LR)
Wabash		
Arkansas	leads 1-0	
Home: 1-0 1973-74	W 83-77	Н
1070 74	11 00 77	
Wake Fore		
Wake Fore Home: 0-2	st leads 4-2	
Away: 1.0		
Neutral: 1		
1976-77		N (Norman, Okla.)
1981-82 1982-83	L 49-48 W 68-65	N (LR) N (Greensboro, N.C.)
1998-99	W 75-59	A
1999-00 2001-02	L 70-64	Н
2001-02	L 76-71	Н
Washburn		
Washburn	leads 1-0	
Home: 0-1		
1970-71	L 8U-/5	Н
Washingto	n (Mo.)	
Arkansas	leads 2-0	
Away: 1.0 Neutral: 1.	n	
1953-54	W 69-55	A
	W 68-50	N (LR)
Washingto	ın St	
	n St. leads 1-0	
Neutral: 0		
1940-41	L 64-53	N (Kansas City)
Weber St.		
Arkansas		
Neutral: 2-		N (Europa Oro.)
1977-78 1978-79	W 73-52 W 74-63	N (Eugene, Ore.) N (Lawrence, Kan.)
West Texa Arkansas		
Home: 1-1	leads 2-1	
Neutral: 1	0	
1939-40	W 48-43	N (Okla. City)
1941-42 1978-79	L 54-41 W 84-54	H H
1070 70	11 04 04	
West Virgi		
Arkansas Neutral: 1-		
	W 71-64	N (Orlando, Fla.)
Western C Tied 1-1	arolina	
Home: 1-1		
	W 90-54 L 62-59 (OT)	Н
2003-04	L 62-59 (OT)	Н
Western II	linois	
Arkansas		
Home: 2-0		
Away: 1.0 1974.75	W 88.51	Н
		A
1975-76 2005-06	W 83-54	Н

Westminis		
	ster leads 1-0	
Away: 0-1		_
1944-45	L 71-61	A
Western H		
Arkansas	leads 4-2	
Home: 0-1		
Away: 0-1	_	
Neutral: 4		N (I D)
1935-36	W 43-36	N (LR)
104E 40	W 39-30	N (LR)
1945-46	W 66-46	N (LR)
1070 74	W 67-38	N (LR)
1973-74 1974-75	L 102-100	H
1974-75	L /4-63	Α
Wichita S	t.	
Tied 1-1		
Home: 1-0		
Away: 0-1		
1956-57	L 64-47	Α
	W 80-67	Н
Winthrop		
Arkansas	leads 1-0	
Neutral: 1	-0	
2004-05	W 72-49	N (St. Thomas, U.S Virgin Islands)
Wisconsin	.Parkeide	
Arkansas		
Home: 1-0		
	W 84-59	Н
Wofford Arkansas	ld- 1 0	
Home: 1.0		
2007-08	W 67-45	н
2007-08	W 67-43	п
Wyoming		
Arkansas	leads 2-1	
Neutral: 2	-1	
1940-41	W 52-40	N (Kansas City)
1948-49	W 61-48	N (Kansas City)
1950-51	L 40-26	N (Okla. City)
(LR) – Littl	le Rock, Ark.	
	rth Little Rock, A	irk.
	Bluff, Ark.	
	•	



Year-by-Year Records

	a num Di		MII ALDO	OILD	0
Season	Coach	Record	Conference	Finish	Postseason
1923-24	Francis Schmidt	17-11	3-9	7th	
1924-25	Francis Schmidt	21-5	10-4	3rd	
1925-26	Francis Schmidt	23-2	11-1	1st	
1926-27	Francis Schmidt	14-2	8-2	1st	
1927-28	Francis Schmidt	19-1	12-0	1st	
1928-29	Francis Schmidt	19-1	11-1	1st	••
1929-30	Charles Bassett	16-7	10-2	1st	
1930-31	Charles Bassett Charles Bassett	14-9	7-5	T-3rd	
1931-32 1932-33	Charles Bassett	18-6 14-7	8-4 6-6	3rd 4th	
1932-33	Glen Rose	1 4 -7 16-8	6-6	T-3rd	
1934-35	Glen Rose	14-5	9-3	T-1st	-
1935-36	Glen Rose	24-3	11·1	1st	
1936-37	Glen Rose	12-6	8-4	2nd	
1937-38	Glen Rose	19-3	11-1	1st	
1938-39	Glen Rose	18-5	9-3	2nd	
1939-40	Glen Rose	12-10	6-6	4th	
1940-41	Glen Rose	20-3	12-0	1st	NCAA Final Four
1941-42	Glen Rose	19-4	10-2	T-1st	-
1942-43	Eugene Lambert	19-7	8-4	3rd	
1943-44	Eugene Lambert	16-8	11-1	T-1st	NCAA Selection*
1944-45	Eugene Lambert	17-9	9-3	2nd	NCAA Final Four
1945-46	Eugene Lambert	16-7	9-3	2nd	
1946-47	Eugene Lambert	14-10	8-4	T-2nd	
1947-48	Eugene Lambert	16-8	8-4	3rd	
1948-49	Eugene Lambert	15-11	9-3	T-1st	NCAA Regional
1949-50	Presley Askew	12-12	8-4	T-1st	
1950-51	Presley Askew	13-11	7-5	4th	
1951-52 1952-53	Presley Askew Glen Rose	10-14 10-11	4-8 4-8	T-6th T-5th	
1952-53	Glen Rose	13-11	4-8 6-6	T-3rd	
1954-55	Glen Rose	14-9	8-4	T-2nd	
1955-56	Glen Rose	11-12	9-3	2nd	
1956-57	Glen Rose	11-12	5-7	5th	
1957-58	Glen Rose	17-10	9-5	T-1st	NCAA Regional
1958-59	Glen Rose	9-14	6-8	T-5th	
1959-60	Glen Rose	12-11	7-7	T-4th	
1960-61	Glen Rose	16-7	9-5	3rd	
1961-62	Glen Rose	14-10	5-9	6th	
1962-63	Glen Rose	13-11	8-6	4th	
1963-64	Glen Rose	9-14	6-8	6th	
1964-65	Glen Rose	9-14	5-9	5th	
1965-66	Glen Rose	13-10	7-7	T-4th	
1966-67	Duddy Waller	6-17	4-10	T-7th	
1967-68	Duddy Waller	10-14	7-7 4-10	5th	
1968-69	Duddy Waller	10-14	4-10 3-11	8th	
1969-70 1970-71	Duddy Waller Lanny Van Eman	5-19 5-21	1-13	8th 8th	
1971-72	Lanny Van Eman	8-18	5-9	6th	
1972-73	Lanny Van Eman	16-10	9-5	T-2nd	
1973-74	Lanny Van Eman	10-16	6-8	5th	
1974-75	Eddie Sutton	17-9	11-3	2nd	
1975-76	Eddie Sutton	19-9	9-7	4th	
1976-77	Eddie Sutton	26-2	16-0	1st	NCAA First Round
1977-78	Eddie Sutton	32-4	14-2	T-1st	NCAA Final Four
1978-79	Eddie Sutton	25-5	13-3	T-1st	NCAA Regional Final
1979-80	Eddie Sutton	21-8	13-3	2nd	NCAA First Round
1980-81	Eddie Sutton	24-8	13-3	1st	NCAA Regional Semifinal
1981-82	Eddie Sutton	23-6	12-4		NCAA Second Round
1982-83	Eddie Sutton	26-4	14-2		NCAA Regional Semifinal
1983-84	Eddie Sutton	25-7	14-2	2nd	NCAA First Round
1984-85	Eddie Sutton	22-13	10-6	2nd	NCAA Second Round

Season	Coach	Record	Conference	Finish	Postseason
1985-86	Nolan Richardson	12-16	4-12	7th	
1986-87	Nolan Richardson	19-14	8-8	5th	NIT Second Round
1987-88	Nolan Richardson	21-9	11-5	T-2nd	NCAA First Round
1988-89	Nolan Richardson	25-7	13-3	1st I	NCAA Second Round
1989-90	Nolan Richardson	30-5	14-2	1st	NCAA Final Four
1990-91	Nolan Richardson	34-4	15-1	1st I	NCAA Regional Final
	Arkansas	joins the S	Southeastern	Conferenc	e •
1991-92	Nolan Richardson	26-8	13-3	1st Overa	II NCAA Second Round
1992-93	Nolan Richardson	22-9	10-6	1st Wes	t NCAA Regional Semifinal
1993-94	Nolan Richardson	31-3	14-2	1st Overa	II NCAA Champion
1994-95	Nolan Richardson	32-7	12-4	T-1st Wes	st NCAA Runner-up
1995-96	Nolan Richardson	20-13	9-7	T-2nd Wes	st NCAA Regional Semifinal
1996-97	Nolan Richardson	18-14	8-8	2nd West	NIT Final Four
1997-98	Nolan Richardson	24-9	11-5	2nd West	NCAA Second Round
1998-99	Nolan Richardson	23-11	9-7	2nd West	NCAA Second Round
1999-00	Nolan Richardson	19-15	7-9	3rd West	NCAA First Round
2000-01	Nolan Richardson	20-11	10-6	2nd West	NCAA First Round
2001-02	Nolan Richardson*	* 14-15	6-10	T-4th Wes	st
2002-03	Stan Heath	9-19	4-12	T-5th Wes	st
2003-04	Stan Heath	12-16	4-12	6th West	
2004-05	Stan Heath	18-12	6-10	4th West	
2005-06	Stan Heath	22-10	10-6	T-2nd Wes	st NCAA First Round
2006-07	Stan Heath	21-14	7-9	3rd West	NCAA First Round
2007-08	John Pelphrey	23-12	9-7	2nd West	NCAA Second Round
2008-09	John Pelphrey	14-16	2-14	6th West	
2009-10	John Pelphrey	14-18	7-9	T-3rd Wes	st
2010-11	John Pelphrey	18-13	7-9	T-3rd Wes	st
Totals	88 years 1	,519-853			
		(.640)	(.608)		

^{*} Southwest Conference champion Arkansas prevented from participating in NCAA Tournament due to an automobile accident.

^{**} Mike Anderson was 1-1 as interim head coach.



Nolan Richardson, with former President Bill Clinton, won 389 games and guided Arkansas to the Final Four three times from 1986-2002.

Head Coaching Records

Years	Coach	Years	W	L	Pct.
1924-29	Francis Schmidt	6	113	22	.837
1930-33	Charles Bassett	4	62	29	.681
1934-42	Glen Rose	9	154	47	.766
1943-49	Eugene Lambert	7	113	60	.653
1950-52	Presley Askew	3	35	37	.486
1953-66	Glen Rose	14	171	154	.526
1967-70	Duddy Waller	4	31	64	.326
1971-74	Lanny Van Eman	4	39	65	.375
1975-85	Eddie Sutton	11	260	75	.776
1986-02	Nolan Richardson	17	390	170	.696
2003-07	Stan Heath	5	82	71	.536
2008-11	John Pelphrey	4	69	59	.539
2012-pres.	Mike Anderson	-	-	-	-
Totals		88	1,519	853	.640



Mike Anderson



Presley Askew



Charles Bassett



Stan Heath



Eugene Lambert



John Pelphrey



Nolan Richardson



Glen Rose



Francis Schmidt



Eddie Sutton



Larry Van Eman



Duddy Waller

Year - by - Year Results

1923-24 17-11, 3-9 (7th) Coach: Francis Schmidt

Opponent	Site	W/L	Score
@NE Oklahoma St.	Α	W	19-13
@NE Oklahoma St.	Α	W	33-12
Boynton Boys School	Н	W	46-18
Jonesboro YMCA	Н	L	38-25
Gay Oil Company	Н	W	34-19
North Little Rock High	Н	W	35-28
Fort Smith Faculty	Н	W	69-8
Ozark Athletic Club	Н	W	61-36
NE Oklahoma St.	Н	W	43-22
NE Oklahoma St.	Н	W	42-14
Arkansas Normal	Н	W	62-27
Arkansas Normal	Н	W	34-14
Southwest Missouri St.	Н	L	38-31
Southwest Missouri St.	Н	W	22-21
SMU*	Н	L	17-11
SMU*	Н	W	21-15
TCU*	Н	L	31-30
TCU*	Н	L	23-21
Hendrix College	Н	W	28-18
Hendrix College	Н	W	39-21
@Baylor*	Α	L	33-29
@Baylor*	Α	W	28-14
@Texas A&M*	Α	L	35-27
@Texas A&M*	Α	L	32-17
@Rice*	Α	L	22-19
@Rice*	Α	W	29-22
Texas*	Н	L	30-26
Texas*	Н	L	32-21

^{*} Southwest Conference games

1924-25 21-5, 9-3 (3rd) Coach: Francis Schmidt

Opponent	Site	W/L	Score
@College of the Ozarks	Α	W	27-18
Gay Oil Company @ LR	N	W	31-13
England National Bank @ LR	N	W	31-22
Stuttgart Athletic Club	Н	W	34-18
Jonesboro YMCA	Н	W	28-24
Southeast Missouri St.	Н	L	28-21
@Cairo (III.) Aces	Α	W	35-7
@Bemis (Tenn.) YMCA	Α	W	31-24
@Arkansas St.	Α	W	31-9
@England Athletic Club	Α	W	78-22
Hendrix College	Н	W	40-16
Hendrix College	Н	W	34-25
@SMU*	Α	W	29-25
@SMU*	Α	W	39-20
@TCU*	Α	L	28-26
@TCU*	Α	W	21-20
Baylor*	Н	W	39-14
Baylor*	Н	W	23-14
Rice*	Н	W	37-19
Rice*	Н	W	29-9
Texas A&M*	Н	W	54-18
Texas A&M*	Н	W	38-17
@Texas*	Α	L	20-18
@Texas*	Α	L	21-12
Oklahoma St.	Н	W	21-17
Oklahoma St.	Н	L	25-23
* Southwest Conference games			

1925-26 23-2, 11-1 (1st) SWC champion Coach: Francis Schmidt

Opponent	Site	W/L	Score
@Ozark Athletic Club	Α	W	81-7
@Fort Smith National Guard	Α	W	64-6
Union Trust Company @ LR	N	W	35-22
England Athletic Club	Н	W	64-18
@Jonesboro YMCA	Α	W	29-22
@Arkansas St.	Α	W	32-14
@Centralia (III.) Lions	Α	W	29-13
@New Coliseum (St. Louis) Ath. Club	Α	W	29-20
@St. Louis	Α	L	40-30
Hendrix College	Н	W	43-25
Hendrix College	Н	W	39-21
SMU*	Н	W	29-27
SMU*	Н	W	28-8
@Baylor*	Α	W	22-9
@Baylor*	Α	W	19-14
Centenary	Н	W	69-21
Centenary	Н	W	43-9
Texas*	Н	W	35-12
Texas*	Н	W	27-7
@Rice*	Α	W	54-15
@Rice*	Α	W	25-17
@Texas A&M*	Α	W	37-27
@Texas A&M*	Α	W	35-21
TCU*	Н	W	24-23
TCU*	Н	L	30-15
* Southwest Conference games			

1926-27 14-2, 8-2 (1st) SWC champion Coach: Francis Schmidt

Opponent	Site	W/L	Score
NE Oklahoma St.	Н	W	27-13
NE Oklahoma St.	Н	W	25-19
@Graham & Broening @ LR	Α	W	38-34
@Southwestern Bell @ LR	Α	W	42-26
@Jonesboro YMCA	Α	W	49-25
@Arkansas St.	Α	W	42-12
Rice*	Н	W	36-18
Rice*	Н	W	34-18
@TCU*	Α	W	24-16
@TCU*	Α	W	23-22
Texas A&M*	Н	W	37-34
Texas A&M*	Н	W	25-16
@Texas*	Α	L	32-29
@Texas*	Α	L	28-24
@SMU*	Α	W	32-30
@SMU*	Α	W	32-31
*Southwest Conference games			

1927-28 19-1, 12-0 (1st) SWC champion Coach: Francis Schmidt

Opponent	Site	W/L	Score
NE Oklahoma St.	Н	W	59-29
NE Oklahoma St.	Н	W	61-24
@Drury College	Α	W	39-20
@Southwest Missouri St.	Α	L	45-31
@College of the Ozarks	Α	W	53-27
@College of the Ozarks	Α	W	59-20
TCU*	Н	W	23-18
TCU*	Н	W	28-24



Long before Bud Walton Arena and even Barnhill Arena, Arkansas played its home games in Schmitty's Barn.

Texas*	Н	W	42-26
Texas*	Н	W	59-29
Hendrix College	Н	W	69-30
Hendrix College	Н	W	50-24
@Baylor*	Н	W	59-21
@Baylor*	Н	W	34-21
SMU*	Н	W	48-26
SMU*	Н	W	34-22
@Rice*	Α	W	20-11
@Rice*	Α	W	28-23
@Texas A&M*	Α	W	42-18
@Texas A&M*	Α	W	46-31

*Southwest Conference games

1928-29 19-1, 11-1 (1st) SWC champion Coach: Francis Schmidt

Opponent	Site	W/L	Score
NE Oklahoma St.	Н	W	54-28
NE Oklahoma St.	Н	W	54-34
Little Rock All-Stars	Н	W	32-21
@Fort Smith Collegians	Α	W	45-22
@Jonesboro YMCA	Α	W	43-30
@Earle Cardinals	Α	W	47-25
@SMU*	Α	W	32-26
@SMU*	Α	W	39-17
@TCU*	Α	W	41-24
@TCU*	Α	W	66-26
Baylor*	Н	W	59-24
Baylor*	Н	W	71-23
Drury College	Н	W	52-25
Drury College	Н	W	42-22
@Texas*	Α	W	48-32
@Texas*	Α	L	36-25
Rice*	Н	W	51-18
Rice*	Н	W	44-13
Texas A&M*	Н	W	49-32
Texas A&M*	Н	W	38-29
*Southwest Conference games			

1929-30 16-7, 10-2 (1st) SWC champion Coach: Charles Bassett

Opponent	Site W/L		Score
NE Oklahoma St.	H	W	57-26
NE Oklahoma St.	н.	w	37-17
SE Oklahoma St.	н	w	32-29
SE Oklahoma St.	н	W	24-22
@Drury College	Δ	ı	28-25
- , ,	Α	-	32-13
@St. Louis		L	
@Southwest Missouri St.	Α	L	40-21
@Pittsburg (Kan.) St.	Α	L	36-23
@Pittsburg (Kan.) St.	Α	L	51-20
TCU*	Н	W	32-21
TCU*	Н	W	22-18
Texas*	Н	W	22-19
Texas*	Н	L	29-27
@Baylor*	Α	W	30-23
@Baylor*	Α	W	27-21
@Oklahoma St.	Α	W	30-20
@Oklahoma St.	Α	W	30-23
SMU*	Н	W	28-27
SMU*	Н	W	44-29
@Texas A&M*	Α	W	28-24
@Texas A&M*	Α	W	25-23
@Rice*	Α	W	30-26
@Rice*	Α	L	37-16
*Southwest Conference games			

14-9, 7-5 (T3rd) Coach: Charles Bassett

Opponent	Site W/L	Score
NE Oklahoma St.	H W	36-29
NE Oklahoma St.	H W	39-21
Pittsburg (Kan.) St.	H L	40-31
Pittsburg (Kan.) St.	H L	28-26
Colonial Baking AAU @ LR	N W	30-27
Colonial Baking AAU @ LR	N W	30-27

@Butler	Α	L	37-21
@St. Louis	Α	L	24-18
@Texas*	Α	W	29-21
@Texas*	Α	L	27-25
Rice*	Н	W	36-32
Rice*	Н	W	31-25
Texas A&M*	Н	W	30-19
Texas A&M*	Н	L	37-34
@TCU*	Α	L	35-26
@TCU*	Α	W	30-29
St. Louis	Н	W	33-30
Baylor*	Н	L	29-27
Baylor*	Н	W	29-25
Oklahoma St.	Н	W	37-22
Oklahoma St.	Н	W	29-22
@SMU*	Α	W	32-27
@SMU*	Α	L	40-27
*Southwest Conference games			

1931-32 18-6, 8-4 (3rd) Coach: Charles Bassett

Opponent	Site	W/L	Score
NE Oklahoma St.	Н	W	36-29
NE Oklahoma St.	Н	W	39-21
Tulsa	Н	W	33-28
Tulsa	Н	W	37-29
@Southwest Missouri St.	Α	W	41-38
@Pittsburg (Kan.) St.	Α	L	36-20
@Drury College	Α	W	45-26
@St. Louis	Α	L	25-23
Texas*	Н	W	24-21
Texas*	Н	L	27-25
Drury College	Н	W	35-14
Pittsburg (Kan.) St.	Н	W	32-21
SMU*	Н	W	46-20
SMU*	Н	W	29-20
@Baylor*	Α	L	34-28
@Baylor*	Α	W	42-31
TCU*	Н	L	31-27
TCU*	Н	W	37-24
St. Louis	Н	W	33-19
Southwest Missouri St.	Н	W	37-19
@Texas A&M*	Α	L	28-23
@Rice*	Α	W	25-23
@Rice*	Α	W	34-19
@Texas A&M*	Α	W	33-27
*Southwest Conference games			

1932-33 14-7, 6-6 (4th) Coach: Charles Bassett

Opponent	Site	W/L	Score
@NE Oklahoma St.	Α	W	31-16
NE Oklahoma St.	Н	W	33-20
@Nebraska	Α	W	41-24
@Creighton	Α	L	29-28
@South Dakota	Α	W	33-27
@Tulsa	Α	W	35-25
North Texas St.	Н	W	34-20
North Texas St.	Н	W	36-26
@Texas*	Α	L	36-28
@Texas*	Α	L	31-28
Rice*	Н	W	36-32
Rice*	Н	W	33-23
@TCU*	Α	L	29-19
@TCU*	Α	L	30-26
@SMU*	Α	W	40-23
@SMU*	Α	W	26-25
Tulsa	Н	W	28-19
Texas A&M*	Н	L	25-21
Texas A&M*	Н	L	25-23
Baylor*	Н	W	34-19
Baylor*	Н	W	39-30
*Southwest Conference games			

YEAR - BY - YEAR RESULTS

1933-34
16-8, 6-6 (3rd)
Coach: Glen Rose

Opponent	Site	W/L	Score
NE Oklahoma St.	Н	W	30-19
NE Oklahoma St.	Н	W	27-23
@Southwest Missouri St.	A	L	16-13
@Diamond Oilers @ Fort Smith	Α	W	39-31
@Central Arkansas	Α	W	54-30
Colonial Baking AAU @ LR	N	W	54-37
Colonial Baking AAU @ LR	N	W	37-28
Southwest Missouri St.	Н	W	22-15
Tulsa	Н	W	18-13
TCU*	Н	W	31-15
TCU*	Н	L	28-21
Oklahoma St.	Н	W	46-22
Oklahoma St.	Н	W	28-23
@Tulsa	Α	L	25-24
@Baylor*	Α	W	31-29
@Baylor*	Α	L	31-20
Texas*	Н	L	28-26
Texas*	Н	W	32-29
@Rice*	Α	W	31-20
@Rice*	Α	L	25-22
@Texas A&M*	Α	W	23-22
@Texas A&M*	Α	L	35-23
SMU*	Н	W	39-35
SMU*	Н	L	44-37
*Southwest Conference games			

1934-35 14-5, 9-3 (T1st) SWC champion Coach: Glen Rose

Opponent	Site	W/L	Score
NE Oklahoma St.	Н	W	38-21
NE Oklahoma St.	Н	W	53-14
@Tulsa	Α	L	25-21
Diamond Oilers @ Tulsa	N	L	28-26
@East Central (Okla.) St.	Α	W	50-21
Tulsa	Н	W	33-14
Rice*	Н	W	31-30
Rice*	Н	W	37-19
@TCU*	Α	W	41-20
@TCU*	Α	W	42-24
Fort Smith Vehicle Sports	Н	W	60-32
Baylor*	Н	W	37-27
Baylor*	Н	W	48-30
@Texas*	Α	W	47-30
@Texas*	Α	L	33-23
@SMU*	Α	L	30-22
@SMU*	Α	L	41-27
Texas A&M*	Н	W	45-41
Texas A&M*	Н	W	51-31
*Southwest Conference games			

1935-36 24-3, 11-1 (1st) SWC champion U.S. Olympic finalist Coach: Glen Rose

Opponent	Site	W/L	Score
NE Oklahoma St.	Н	W	47-19
NE Oklahoma St.	Н	W	50-19
@Oklahoma St.	Α	L	33-21
@Oklahoma St.	Α	W	24-15
@Tulsa	Α	W	47-30
@Fort Smith Vehicle Sports	Α	W	52-24
@Central Arkansas	Α	W	42-38
@Central Arkansas	Α	W	66-27
Oklahoma Tire AAU	Н	W	42-39
@Texas A&M*	Α	W	22-18
@Texas A&M*	Α	W	34-27
@Rice*	Α	W	33-26
@Rice*	Α	L	35-29
Tulsa	Н	W	42-28
SMU*	Н	W	34-23
SMU*	Н	W	40-28
@Baylor*	Α	W	44-26
@Baylor*	Α	W	39-14

TCU*	Н	W	47-15
TCU*	Н	W	40-29
Texas*	Н	W	38-37
Texas*	Н	W	43-31
U.S. Olympic Playoff	s • Houstoi	ı, Texa	s
Texas	N	W	27-16
Stephen F. Austin	N	W	53-24
U.S. Olympic Playoffs	s • Little Ro	ck, Ar	k.
Western Kentucky	N	W	43-26
Western Kentucky	N	W	39-30
U.S. Olympic Playoff	s • New Yo	rk, N.Y	' .
Hollywood Universal	N	L	40-29
*Couthwest Conference games			

Southwest Conference games

1936-37 12-6, 8-4 (2nd) Coach: Glen Rose

Opponent	Site	W/L	Score
Drake	Н	W	31-22
SE Oklahoma St.	Н	W	33-19
SE Oklahoma St.	Н	W	39-28
Sugar Bowl Classic • New	Orle	ans, La.	
Tennessee	N	W	42-34
Brown Paper Mill AAU	Н	L	31-29
Baylor*	Н	L	25-22
Baylor*	Н	W	42-24
@SMU*	Α	L	29-25
@SMU*	Α	W	37-28
@Texas*	Α	L	39-28
@Texas*	Α	L	43-31
Texas A&M*	Н	W	45-19
Texas A&M*	Н	W	36-32
Rice*	Н	W	52-29
Rice*	Н	W	52-34
Phillips 66ers	Н	L	39-33
@TCU*	Α	W	38-35
@TCU*	Α	W	43-21
*Southwest Conference games			

1937-38 19-3, 11-1 (1st) SWC champion Coach: Glen Rose


Cito W/I

Opponent	Site	W/L	Score
Staf-O-Life AAU	Н	W	52-26
@Murray St.	Α	L	43-40
Ole Miss @ Memphis	N	W	47-43
Ole Miss @ LR	N	W	48-46
All College Tournament • At Ok	lahon	na City	, Okla.
NW Oklahoma St.	N	W	45-44
Central (Mo.) St.	N	W	43-36
SW Kansas St.	N	L	36-33
North Texas	N	W	32-21
@Texas A&M*	Α	W	45-32
@Texas A&M*	Α	W	33-22
Parks Clothiers AAU	Н	W	28-25
Rice*	Н	W	38-31
Rice*	Н	W	59-37
Marianne (Ark.) AAU	Н	W	57-25
TCU*	Н	W	53-26
TCU*	Н	W	57-38
Texas*	Н	W	74-38
Texas*	Н	W	42-37
@Baylor*	Α	L	54-47
@Baylor*	Α	W	54-45
SMU*	Н	W	32-23
SMU*	Н	W	34-26
*Southwest Conference games			

1938-39 18-5, 9-3 (2nd) Coach: Glen Rose

Opponent	Site W/L	Score
SE Oklahoma St.	H W	51-33
SE Oklahoma St.	H W	36-21
Phillipps 66ers	H W	32-31
Drury College	H W	44-21
Drury College	H W	27-19
@Oklahoma	A W	39-31
@Oklahoma	A W	36-30
Parks Clothiers AAU	H L	66-28

Year - by - Year Results



George Kok's 22 points against Oregon in 1945 helped send Arkansas to its second Final Four.

Sugar Bowl Classic • Ne	w Orlea	ans, La	L
Purdue	N	L	57-51
@Fort Smith Buick AAU	Α	W	61-19
@SMU*	Α	L	47-31
@SMU*	Α	L	32-19
@Texas*	Α	L	41-37
@Texas*	Α	W	65-41
Baylor*	Н	W	46-38
Baylor*	Н	W	40-36
@TCU*	Α	W	44-32
@TCU*	Α	W	51-38
Parks Clothiers AAU	Н	W	48-45
Texas A&M*	Н	W	61-42
Texas A&M*	Н	W	66-38
@Rice*	Α	W	50-45
@Rice*	Α	W	40-35
*Southwest Conference games			

1939-40
12-10, 6-6 (4th)
Coach: Glen Rose

Upponent	Site	W/L	Score
SE Oklahoma St.	Н	W	32-20
SE Oklahoma St.	Н	L	26-25
Pittsburg (Kan.) St.	Н	L	62-50
Pittsburg (Kan.) St.	Н	W	49-42
Oklahoma	Н	L	49-36
Oklahoma	Н	W	40-38
All-College Tournament • Oklahoma City, Okla.			
All-College Tournament • Oklal	noma	City,	Okla.
All-College Tournament • Oklal West Texas St.	noma N	City, W	Okla. 48-43
•		•	
West Texas St.	N	W	48-43
West Texas St. Pittsburg (Kan.) St.	N N	W	48-43 44-33
West Texas St. Pittsburg (Kan.) St. Oklahoma St.	N N N	W L	48-43 44-33 32-26

Texas*	Н	W	54-44
@Baylor*	Α	L	40-24
@Baylor*	Α	L	47-39
SMU*	Н	W	75-40
SMU*	Н	W	36-26
@Texas A&M*	Α	W	37-25
@Texas A&M*	Α	L	41-38
@Rice*	Α	L	60-43
@Rice*	Α	L	42-28
TCU*	Н	W	59-45
TCU*	Н	W	52-36
*Southwest Conference games			

1940-41 20-3, 12-0 (1st) SWC champion NCAA Final Four Coach: Glen Rose

Upponent	Site	W/L	Score
Drury College	Н	W	62-17
Drury College	Н	W	46-20
@Murray St.	Α	W	52-30
Southwestern (Tenn.)	Н	W	58-35
Phillips 66ers @ LR	N	W	38-24
@Phillips 66ers	Α	L	35-33
@Pittsburg (Kan.) St.	Α	W	48-45
@Texas*	Α	W	50-38
@Texas*	Α	W	44-34
Texas A&M*	Н	W	68-33
Texas A&M*	Н	W	58-36
Pittsburg (Kan.) St.	Н	W	71-45
Baylor*	Н	W	62-48
Baylor*	Н	W	36-31
Rice*	Н	W	66-41

NCAA Western Regional ● Kansas City, Mo.				
@SMU*	Α	W	40-32	
@SMU*	Α	W	40-23	
@TCU*	Α	W	66-43	
@TCU*	Α	W	67-42	
Phillips 66ers @ Tulsa	N	L	31-26	
Rice*	Н	W	48-43	

NCAA Western Regi	ional • Kansas	City, I	No.
Wyoming	N	W	52-40
NCAA Final Fou	r • Kansas City	, Mo.	
Washington St.	N	L	64-53

*Southwest Conference games

Opponent

1941-42 19-4, 10-2 (T1st) SWC champion Coach: Glen Rose

Site W/L

SE Oklahoma St.	Н	W	30-19
SE Oklahoma St.	Н	W	38-36
Central (Okla.) St.	Н	W	43-23
Central (Okla.) St.	Н	W	42-25
All-College Tournament • Oklah	oma	City,	Okla.
Central (Mo.) St.	N	W	44-36
West Texas St.	N	L	54-41
SMU	N	W	52-22
East Central (Okla).	N	W	54-28
@Phillips 66ers	Α	L	34-33
SMU*	Н	W	35-33
SMU*	Н	W	36-34
@Rice*	Α	L	51-38
@Rice	Α	W	55-47
Tulsa	Н	W	59-30
@Baylor*	Α	W	53-43
@Baylor*	Α	W	50-45
@Texas A&M*	Α	W	47-45
@Texas A&M*	Α	W	40-31
Texas*	Н	W	42-34
Texas*	Н	L	58-37
Tulsa	Н	W	69-27
TCU*	Н	W	41-33
TCU*	Н	W	63-37
*Southwest Conference games			

1942-43 19-7, 8-4 (3rd) Coach: Eugene Lamb

Opponent

Camp Crowder (Mo.)

East Central (Okla.)

Site W/L

H W

Score

43-31

50-35

Pittsburg (Kan.) St.	Н	W	57-46
@Camp Crowder (Mo.)	Α	W	40-29
@Drury College	Α	W	42-29
@Southwest Missouri St.	Α	W	47-31
Ouachita College @ Fort Smith	N	W	44-29
All-College Tournament • Okla	ahoma	City,	Okla.
Texas Tech	N	W	43-38
Texas Wesleyan	N	W	52-46
Texas	N	W	66-44
TCU	N	L	37-25
@Phillips 66ers	Α	L	48-27
Pittsburg (Kan.) St.	Н	W	43-38
@St. Louis	Α	L	43-37
@SMU*	Α	W	39-35
@SMU*	Α	W	36-29
Rice*	Н	W	52-35
Rice*	Н	L	41-37
Baylor*	Н	W	68-35
Baylor*	Н	W	40-38
@Texas*	Α	L	45-31
@Texas*	Α	L	48-35
Texas A&M*	Н	W	74-49
Texas A&M*	Н	L	67-52
@TCU*	Α	W	33-23
@TCU*	Α	W	54-39
*Southwest Conference games			

1943-44 16-8, 11-1 (T1st) SWC champion Coach: Eugene Lambert

Opponent	Site	W/L	Score
Conway (Ark.) AAU	Н	W	60-33
Pittsburg (Kan.) St.	Н	W	42-37
Springfield (Mo.) AAU	Н	W	65-40
@Camp Chaffee (Ark)	Α	W	58-52
@City College of New York	Α	W	39-37
@Albright College	Α	L	47-40
DePaul @ Buffalo, N.Y.	N	L	59-30
TCU*	Н	W	71-50
TCU*	Н	W	60-29
@Rice*	Α	W	42-41
@Rice*	Α	L	67-41
SMU*	Н	W	68-58
SMU*	Н	W	74-49
@Oklahoma St.	Α	L	66-41
Oklahoma St. @ Oklahoma City	N	L	17-15
@Phillips 66ers	Α	L	57-42
@Baylor*	Α	W	45-28
@Baylor*	Α	W	36-34
Texas*	Н	W	59-48
Texas*	Н	W	54-46
@Pittsburg (Kan.) St.	Α	L	50-42
@Texas A&M*	Α	W	70-35
@Texas A&M*	Α	W	60-38
Champ Chaffee (Fort Smith)	Н	L	58-42
*Southwest Conference games			

1944-45 17-9, 9-3 (2nd) NCAA Final Four Coach: Eugene Lambert

Opponent	Site	W/L	Score	
@Pittsburg (Kan.) St.	Α	W	45-3	
Blytheville AAB (Ark.)	Н	W	76-45	
@City College of New York	Α	W	59-47	
@Westminster College (Pa.)	Α	L	71-61	
All-College Tournament • Oklahoma City, Okla.				

Denver	N	W	50-36		
Oklahoma	N	W	54-51		
Oklahoma St.	N	L	43-34		
Baylor*	Н	W	94-28		
Baylor*	Н	W	90-30		
Phillips 66ers	Н	L	60-40		
Oklahoma St. @ LR	N	W	41-38		
Oklahoma St. @ El Dorado	N	L	49-40		
@Texas*	Α	L	49-40		
@Texas*	Α	W	74-38		
@Rice*	Α	L	57-46		
@Rice*	Α	L	69-56		
@TCU*	Α	W	37-33		
@TCU*	Α	W	60-35		
Pittsburg (Kan.) St.	Н	W	76-45		
@SMU*	Α	W	59-52		
@SMU*	Α	W	65-49		
Texas A&M*	Н	W	80-21		
Texas A&M*	Н	W	87-36		
Phillips 66ers	Н	L	62-34		
NCAA Wastern Pagional & Kansas City Ma					

Phillips 66ers	Н	L	62-34		
NCAA Western Regional • Kansas City, Mo.					
Oregon	N	W	79-76		
NCAA Final Four • Kansas City, Mo.					
Oklahoma St.	N	L	68-41		
*Southwest Conference games					

1945-46 16-7, 9-3 (2nd)

Opponent	Site	W/L	Score
Camp Chaffee (Ark.)	Н	W	76-35
Sedalia AAB (Mo.)	Н	W	101-37
Vestern Kentucky @ LR	N	W	66-46
Vestern Kentucky @ LR	N	W	67-38
Memphis NATTC	Н	W	52-47
New York University	Α	L	63-62
@Kentucky	Α	L	67-42
Texas*	Н	W	55-47
Texas*	Н	W	90-63

@Baylor*	Α	W	49-37
@Baylor*	Α	L	40-28
Camp Hood (Texas)	Н	W	62-53
SMU*	Н	W	81-53
SMU*	Н	W	74-56
Rice*	Н	W	62-45
Rice*	Н	W	68-25
TCU*	Н	L	53-50
TCU*	Н	W	58-36
@Oklahoma St.	Α	L	53-29
Oklahoma St. @ Oklahoma City	N	L	46-31
Camp Robinson (Ark.)	Н	W	64-53
@Texas A&M*	Α	L	56-55
@Texas A&M*	Α	W	53-43
*Southwest Conference games			

14-10, 8-4 (T-2nd) Coach: Eugene Lambert

Opponent

Opponent

Site W/L Score

Tulsa	Н	W	56-21
Southwest Missouri St. @ Joplin	N	W	62-55
Big Six Tournament • Kansa	as Ci	ity, N	Лo.
Nebraska	N	W	57-46
Kansas	N	L	53-52
Kansas St.	N	L	56-41
@New York University	Α	L	67-46
@St. Joseph's (Pa.)	Α	W	46-36
@Pittsburg (Kan.) St.	Α	L	53-52
Rice*	Н	W	52-51
Rice*	Н	W	66-53
@TCU*	Α	W	54-39
@TCU*	Α	W	63-53
University of Mexico	Н	W	55-37
Oklahoma St. @ LR	N	L	42-38
Oklahoma St. @ Oklahoma City	N	L	49-44 (OT)
Central Arkansas	Н	W	59-39
Baylor*	Н	W	55-50
Baylor*	Н	W	68-57
@SMU*	Α	L	64-62
@SMU*	Α	L	47-44
Texas A&M*	Н	W	62-56
Texas A&M*	Н	W	71-58
@Texas*	Α	L	49-44
@Texas*	Α	L	66-46
*Southwest Conference games			

16-8, 8-4 (3rd) Coach: Eugene Lambert

Н	W	68-36
		00-00
Α	L	85-62
Α	L	69-58
Н	W	62-49
Ang	eles,	, Calif.
N	L	68-58
N	W	60-47
N	W	70-44
ı Fra	nciso	co, Calif.
Α	W	74-58
Α	L	60-53
Α	W	58-51
Α	W	57-46
Н	W	47-40
Н	W	58-57
N	W	42-35
Α	W	76-59
Α	L	42-38
Α	L	55-47
Н	W	37-30
Н	W	47-38
Н	W	54-40
Н	L	54-43
Α	L	61-49
Α	W	66-63 (OT)
••		
	A A A A A A A A A A A A A A A A A A A	A L L A W W A L L A W W A L L A W W A L L A W W A L L A W L A L L A W L A L L L A L L L A L L L A L

15-11, 9-3 (T-1st) SWC champion NCAA Regional Semifinal (Sweet 16) Coach: Eugene Lambert

Opponent	Site	W/L	Score
@Phillips 66ers	Α	L	58-40
Oklahoma City	Н	W	31-29
@Oklahoma St.	Α	L	53-28
@Long Island University	Α	L	56-42
@Canisius	Α	L	60-51
@Kentucky	Α	L	76-39
Pittsburg (Kan.) St.	Н	W	79-53
Oklahoma St.	Н	L	50-45
Tennessee @ Memphis	N	W	58-55
Baylor*	Н	L	41-37
Phillips 66ers @ LR	N	L	58-32
@SMU*	Α	W	54-45
@TCU*	Α	W	41-36
Rice*	Н	L	49-48
Texas A&M*	Н	W	62-47
@Baylor*	Α	W	52-46
@Texas*	Α	W	60-54
Texas*	Н	W	54-50
SMU*	Н	W	47-39
TCU*	Н	W	67-52
@Rice*	Α	L	54-48
@Texas A&M*	Α	W	61-46
District VI Pla	yoffs		
Rice	N	W	50-34
Arizona	N	W	65-44
NCAA Western Regional -	- Kansas	City,	Mo.
Oregon St.	N	L	56-38
Wyoming	N	W	61-48
*Southwest Conference games			

12-12, 8-4 (T-1st) SWC champion Coach: Presley Askew

Opponent	Site	W/L	Score	
Pittsburg (Kan.) St.	Н	W	59-41	
@Oklahoma St.	Α	L	43-41	
@LSU	Α	L	62-46	
@Tulane	Α	W	42-41	
@Illinois	Α	L	65-53	
@Indiana	Α	L	75-50	
Oklahoma St. @ LR	N	L	44-36	
All-College Tournament • Oklahoma City, Okla.				
Alahama	M	M/	41 22	

All-College Tournament • Ol	clahoma	City,	Okla.
Alabama	N	W	41-33
Wyoming	N	L	40-26
Oklahoma St.	N	L	57-33
Kentucky @ LR	N	L	57-53
Texas*	Н	W	60-51
@Texas A&M*	Α	L	43-35
@Rice*	Α	W	60-56
SMU*	Н	W	63-55
Baylor @ LR*	N	L	60-49
@Texas*	Α	W	51-37
@Baylor*	Α	L	52-42
Pittsburg (Kan.) St. @ LR	N	W	41-36
Texas A&M*	Н	W	52-46
TCU*	Н	W	52-43
Rice*	Н	W	61-38
@SMU*	Α	L	57-48
@TCU*	Α	W	45-39
*Southwest Conference games			

1950-51 13-11, 7-5 (4th)

Opponent	Site W/L	Score
Arkansas Tech	H W	50-45
Tulsa	H W	59-46
@Oklahoma St.	A L	55-53
@Tulsa	A L	48-46
Oklahoma St.	H L	44-33
@Missouri	A L	54-32
Ole Miss @ Memphis	N W	45-35
Ole Miss @ LR	N L	45-41

Year - by - Year Results

All-College Tournament • Ok	lahoma	City,	Okla.
Tulsa	N	W	53-44
Alabama	N	W	46-34
Oklahoma St.	N	L	54-41
@TCU*	Α	L	42-31
@SMU*	Α	L	60-45
Texas*	Н	L	50-42
Baylor*	Н	W	69-55
@Texas A&M*	Α	L	34-33
@Rice*	Α	W	50-42
SMU*	Н	W	50-48
Texas A&M*	Н	W	45-38
LSU @ LR	N	W	64-50
@Baylor*	Α	W	55-44
@Texas*	Α	W	40-38
TCU*	Н	L	52-42
Rice @ LR*	N	W	57-43
*Southwest Conference games			


1951-52
10-14, 4-8 (T-6th)
Coach: Presley Askew

Opponent	Site W/L	Score
Central (Mo.) College	H W	52-42
Phillips 66ers	H L	74-39
Ole Miss @ LR	N W	66-58
Ole Miss @ Memphis	N W	68-66
@Tulsa	A L	48-44
@Mississippi St.	A L	79-39
Missouri	H W	49-43
Tulsa	H L	66-48

Texas A&M	N	L	49-46
SMU	N	L	54-40
Baylor	N	W	58-44
Texas A&M*	Н	L	47-42
@Texas*	Α	L	62-51
@Baylor*	Α	W	54-38
Rice*	Н	L	48-46
Pittsburg (Kan.) St.	Н	W	53-37
TCU @ LR*	N	W	56-54
SMU*	Н	L	54-50
@Rice*	Α	L	59-55
@Texas A&M*	Α	W	49-40
Baylor*	Н	L	44-39
@SMU*	Α	L	57-48
@TCU*	Α	L	68-56
Texas*	Н	W	45-44

1952-53
10-11, 4-8 (T-5th)
Coach: Glon Roso

Opponent	Site	W/L	Score		
@Tulsa	Α	L	69-50		
Mississippi St.	Н	W	102-71		
@Missouri	Α	W	64-63		
Ole Miss @ LR	N	W	104-72		
SWC Tournament • Dallas, Texas					
Arizona	N	W	68-51		
SMU	N	L	65-62		
Baylor	N	W	59-54		
Tules	ш		61 E0		



Fred Grim was an honorable mention All-American in 1958 when the Razorbacks won the Southwest Conference title and earned a spot in the NCAA Tournament.

YEAR-BY-YEAR RESULTS

@Texas A&M*	Α	L	56-48
@Texas*	Α	L	62-57
Rice*	Н	W	87-68
Baylor*	Н	W	49-47
Pittsburg (Kan.) St.	Н	W	79-63
TCU*	Н	L	49-46
@SMU*	Α	W	71-66
@Rice*	Α	L	70-45
Texas*	Н	L	70-65
Texas A&M*	Н	W	66-46
@Baylor*	Α	L	74-68
@TCU*	Α	L	65-63
SMU*	Н	L	79-74
*Southwest Conference games			

1953-54
13-9, 6-6 (T-3rd)
Coach: Glen Rose

Opponent	Site	W/L	Score
@Tulsa	Α	L	51-50
Northwestern (La.) St.	Н	W	71-62
@Washington (Mo.)	Α	W	69-55
Missouri	Н	W	64-63
Washington (Mo.) @ LR	N	W	68-50
SWC Tournament • Hous	ton, 1	exas	
TCU	N	W	60-50
Texas	N	L	66-65
SMU	N	L	70-66
Tulsa	Н	W	55-49
Ole Miss @ Memphis	N	W	89-76
@Texas*	A	L	64-61
@Baylor*	Α	L	63-59
SMU*	Н	W	61-58
Rice*	Н	L	80-55
Texas A&M*	Н	W	80-55
@TCU*	Α	W	66-59
@SMU*	Α	L	92-68
TCU*	Н	W	70-55
Baylor*	Н	W	73-51
@Rice*	Α	L	76-62
@Texas A&M*	Α	W	67-54
Texas*	Н	L	67-57
*Southwest Conference games			

1954-55 14-9, 8-4 (T-2nd) Coach: Glen Rose

орронени	JILE	WV/L	JUILE
Northwestern (La.) St.	Н	L	74-68
@Oklahoma City	Α	W	81-76
@Tulsa	Α	L	63-47
@Missouri	Α	L	77-58
Ole Miss @ LR	N	W	74-64
SWC Tournament • Hou	ston,	Texas	
Rice	N	W	73-66
Alabama	N	L	84-67
Texas A&M	N	W	74-70
Tulsa	Н	W	68-60
TCU*	Н	W	67-62
@Texas A&M*	Α	L	62-59
@Rice*	Α	W	83-61
Baylor*	Н	W	73-63
Oklahoma City	Н	W	55-52
SMU*	Н	W	85-74
@Texas*	Α	L	75-74
@Baylor*	Α	W	75-72
Rice*	Н	W	86-75
@Saint Louis	Α	L	99-72
Texas*	Н	W	79-74
@SMU*	Α	L	83-69
Texas A&M*	Н	L	73-63
@TCU*	Α	W	110-89
*Southwest Conference games			

1955-56 11-12, 9-3 (2nd) Coach: Glen Rose

Opponent	Site W/L	Score
SE Oklahoma St.	H L	65-64
Tulsa	H L	53-45
@Oklahoma St	A L	70-66 (OT)

@Oklahoma	Α	L	69-59			
SWC Tournament • Houston, Texas						
SMU	N	L	67-62			
Baylor	N	L	67-63			
Texas A&M	N	W	80-49			
Missouri	Н	L	51-50			
@Baylor*	Α	W	85-64			
@Texas*	Α	W	70-67			
Rice*	Н	W	84-70			
Texas A&M*	Н	W	98-66			
Ole Miss @ Memphis	N	W	85-69			
@TCU*	Α	W	74-72			
SMU*	Н	L	58-53			
Baylor*	Н	W	36-31			
@Rice*	Α	L	86-65			
@Texas A&M*	Α	W	61-52			
Texas*	Н	W	79-69			
@SMU*	Α	L	80-72			
TCU*	Н	W	90-71			
@Tulsa	Α	L	55-51			
Saint Louis	Н	L	68-66			
*Southwest Conference games						

1956-57 11-12, 5-7 (5th) Coach: Glen Rose

Opponent	Site	W/L	Score
Oklahoma	Н	W	59-55
@Wichita St.	Α	L	64-47
@Tulsa	Α	W	77-70
Oklahoma St.	Н	L	59-50
@Missouri	Α	L	72-52
Wichita St.	Н	W	80-67
SWC Tournament • Ho	uston, 1	Texas	8
Texas	N	W	89-76
Rice	N	W	81-70
SMU	N	L	64-60
@Texas A&M*	Α	W	73-65
@Rice*	Α	L	78-68
Baylor*	Н	L	52-51
Texas*	Н	W	67-66
@Kansas St.	Α	L	70-56
TCU*	Н	W	62-58
@SMU*	Α	L	69-55
Texas A&M*	Н	W	63-46
Tulsa	Н	W	52-43
@TCU*	Α	L	64-57
Rice*	Н	L	82-69
@Baylor*	Α	L	67-61
@Texas*	Α	W	70-54
SMU*	Н	L	87-59
*Southwest Conference games			

1957-58 17-10, 9-5 (T-1st) SWC champion NCAA Regional Semifinal (Sweet 16) Coach: Glen Rose

Opponent	Site	W/L	Score
@Oklahoma	Α	L	64-52
New Mexico St.	Н	W	59-50
@Tulsa	Α	W	79-61
Ole Miss @ LR	N	W	61-58
Kansas St.	Н	L	63-48
Missouri	Н	W	55-45
SWC Tournament • Hous	ton, 1	Texas	:
Texas	N	W	83-67
Rice	N	L	50-49
Texas Tech	N	W	71-67
@Texas*	Α	W	57-55
@Baylor*	Α	W	68-53
TCU*	Н	W	65-49
Texas Tech*	Н	W	58-55
Tulsa	Н	W	50-43
Texas A&M*	Н	W	67-51
@SMU*	Α	L	49-46
@TCU*	Α	W	56-46
Rice*	Н	L	63-59
SMU*	Н	W	65-63
@Texas Tech*	Α	L	69-48
@Texas A&M*	Α	L	66-57

A L

61-59

Baylor*	Н	W	79-55
Texas*	Н	W	74-60
District VI F	layoff • Shrevepo	rt, La.	
SMU	N	W	61-55
NCAA Midwest	Regional • Lawre	nce, Ka	an.
Oklahoma St.	N	L	65-40
Cincinnati	N	L	97-62

1958-59 9-14, 6-8 (T-5th) Coach: Glen Rose

Opponent @Missouri

Oklahoma

I SII @ Shrevenort

Site W/L

A L

H W

Score

74-71

61-52

67.58

LSU @ Shreveport	IV	L	67-58					
Tulsa	Н	L	54-52					
SWC Tournament • Houston, Texas								
SMU	N	L	65-64					
Baylor	N	W	60-57					
Texas Tech	N	L	72-62					
Texas Tech*	Н	W	61-57					
@TCU*	Α	L	52-45					
Rice*	Н	W	72-61					
Texas A&M*	Н	L	63-62					
@Tulsa	Α	L	61-54					
@Baylor*	Α	L	64-58					
SMU*	Н	L	59-50					
@Texas*	Α	W	77-74					
@Rice*	Α	L	68-62					
TCU*	Н	L	76-71					
Baylor*	Н	W	59-53					
@Texas A&M*	Α	W	72-71					
@SMU*	Α	L	56-51					
Texas*	Н	W	63-56					
@Texas Tech*	Α	L	80-69					

1959-60 12-11, 7-7 (T-4th) Coach: Glen Rose

UA/Opp Rank Site W/L

*Southwest Conference games

Date Opponent

12/4	Missouri		Н	L	75-71
12/5	Oklahoma St.		Н	W	54-50
12/7	Tulsa		Н	W	65-51
12/12	Ole Miss @ LR		N	L	78-63
12/21	Centenary		Н	W	75-55
	SWC Tour	nament •Houst	on, 1	Texas	
12/28	Baylor		N	W	71-66
12/29	SMU		N	L	67-56
12/30	Texas		N	W	68-58
1/5	TCU*		Н	W	74-60
1/9	@Baylor*		Α	W9	0-83 (2 OT)
1/11	@Texas*		Α	L	72-66
1/16	Rice*		Н	W	74-63
1/28	@Tulsa		Α	L	78-65
2/2	@Texas Tech*		Α	L	82-79
2/6	SMU*		Н	L	72-70
2/9	Texas A&M*	nr/12	Н	L	77-68
2/13	@TCU*		Α	W	66-61
2/16	Texas Tech*		Н	W	78-55
2/20	@Texas A&M*	nr/11	Α	L	82-61
2/22	@Rice*		Α	W	94-74
2/26	Texas*		Н	L	71-57
2/29	Baylor*		Н	W	83-74
3/2	@SMU*		Α	L	93-82
*South	west Conferenc	e games			

1960-61 16-7, 9-5 (3rd) Coach: Glen Rose

Date	Opponent	UA/Opp Rank	Site	W/L	Scor
12/3	@Missouri		Α	W	84-7
12/6	@Oklahoma St.		Α	L	59-50 (01
12/8	North Texas		Н	W	94-8
12/10	Ole Miss @ Blythe	eville	N	W	77-7
12/13	@Tulsa		Α	L	64-5
12/17	Centenary		Н	W	71-6
12/21	Alabama @ LR		N	W	83-7
12/22	Tennessee @ LR		N	W	89-7
1/4	@Texas*		Α	L	68-5

1/7	SMU*	Н	W	76-74		
1/10	@Texas A&M*	Α	L	81-62		
1/14	Rice*	Н	W	80-55		
1/26	Tulsa	Н	W	66-58		
1/31	@Baylor*	Α	W	74-58		
2/4	TCU*	Н	W	88-75		
2/7	Texas Tech*	Н	L	72-66		
2/11	@Rice*	Α	W	84-72		
2/14	Texas*	Н	W	74-59		
2/18	@Texas Tech*	Α	L	87-81		
2/22	@TCU*	Α	W	96-76		
2/24	Baylor*	Н	W	70-48		
2/27	@SMU*	Α	W	88-82 (OT)		
3/2	Texas A&M*	Н	L	70-68		
*Courthweat Conference games						

*Southwest Conference games

1961-62 14-10, 5-9 (6th) Coach: Glen Rose

D-4-	0	IIA/O DI- Cit-	W	C				
Date	Opponent	UA/Opp Rank Site		Score				
12/1	@Kansas	A	L	85-74				
12/4	Missouri	Н	W	72-68				
12/8	@North Texas	A	W	68-61				
12/12	Oklahoma St.	Н	W	63-54				
12/14	Tulsa	Н	W	87-59				
12/16	Ole Miss @ LR	N	W	59-54				
12/21	LSU @ Shrevepor	t N	W	84-81 (OT)				
Poinsetta Classic • Greenville, S.C.								
12/29	Clemson	N	W	62-60				
12/30	Georgia Tech	N	W	72-42				
1/3	Texas A&M*	Н	W	64-59				
1/6	@Texas*	Α	L	73-59				
1/9	SMU*	Н	L	77-70				
1/12	@TCU*	Α	W	64-61				
1/24	@Tulsa	Α	W	99-77				
1/30	Rice*	Н	W	104-84				
2/3	Texas Tech*	Н	L	66-64				
2/6	@Baylor*	Α	L	76-60				
2/10	TCU*	Н	W	90-80				
2/13	@Rice*	Α	L	63-55				
2/17	@Texas Tech*	Α	L	76-64				
2/20	Baylor*	Н	W	76-75				
2/23	@Texas A&M*	Α	L	89-79				
2 27	Texas*	Н	L	61-60				
3/6	@SMU*	Α	L	84-81				
*Southwest Conference games								

1962-63 13-11, 8-6 (4th) Coach: Glen Rose

Date	Opponent	UA/Opp I	Rank Site	W/L	Score			
12/3	Kansas		Н	W	64-62 (OT)			
12/8	@Missouri		Α	W	70-61			
12/11	@Oklahoma St.		Α	L	46-45 (OT)			
12/13	Tulsa		Н	L	76-68			
12/15	Ole Miss @ Blyth	eville	N	W	90-60			
12/19	LSU @ LR		N	L	72-70			
All-College Tournament • Oklahoma City, Okla.								
12/27	Loyola (Chicago)		N	L	81-62			
12/28	Toledo		N	W	58-55			
12/29	Creighton		N	W	73-61			
1/3	@SMU*		Α	W	73-71			
1/5	Texas*		Н	L	69-63			
1/8	@TCU*		Α	W	81-59			
1/12	@Rice*		Α	L	85-70			
1/31	@Tulsa		Α	L	68-66			
2/2	Texas A&M*		Н	W	66-55			
2/5	@Texas Tech*		Α	L	80-75			
2/9	Baylor*		Н	W	75-65			
2/12	Rice*		Н	L	69-65			
2/16	@Texas A&M*		Α	L	80-78			
2/19	Texas Tech*		Н	W	83-78			
2/23	@Baylor*		Α	W	67-61			
2/26	SMU*		Н	W	82-79			
3/1	@Texas*		Α	L	99-86			
3/5	TCU*		Н	W	104-94			
*Southwest Conference games								

@Rice*

RAZORBACKS

Year - by - Year Results

9-14, 6-8 (6th) Coach: Glen Rose

Date	Opponent	UA/Opp Rank Site	W/L	Score
11/30	Southwestern Lou	isiana H	W	71-65
12/2	Missouri	Н	L	76-74
12/4	@Kansas	Α	L	73-60
12/9	Oklahoma St.	Н	L	74-65
12/14	@Vanderbilt	Α	L	101-77
12/20	Lamar Tech	Н	W	86-80
	Gulf States Cl	assic • Shrevepo	rt, La	1.
12/27	Tennessee	N	L	77-57
12/28	Ole Miss	N	W	76-68
1/4	@Texas Tech*	Α	L	93-84
1/7	Texas*	Н	W	58-53
1/11	@TCU*	Α	W	66-60
1/25	@Tulsa	Α	L	95-86
1/27	@Baylor*	Α	W	74-70
2/4	Rice*	Н	L	76-63
2/8	@Texas A&M*	Α	L	72-64
2/11	SMU*	Н	W	83-71
2/15	Baylor*	Н	W	73-61
2/18	@Rice*	Α	L	77-69
2/22	Texas A&M*	Н	L	60-57
2/25	@SMU*	Α	L	86-71
2/29	Texas Tech*	Н	L	87-86
3/3	@Texas*	А	L	80-67

9-14, 5-9 (5th)

108-88

3/5 TCU*

*Southwest Conference games

_	_				_
Date	Opponent	UA/Opp Rank		W/L	Score
12/1	Kansas	nr/18	Н	L	65-60
12/5	@Missouri		Α	L	81-71
12/9	Oklahoma St.		Н	L	66-52
12/12	Hardin-Simmons		Н	W	68-63
12/15	Tulsa		Н	W	65-64
	Great South (Classic • Shre	evepo	ort, La	
12/29	Ole Miss		N	W	82-48
12/30	VMI		N	L	72-70
1/5	@TCU*		Α	W	88-70
1/9	@Texas Tech*		Α	L	93-78
1/12	Rice*		Н	W	79-61
1/16	@Baylor*		Α	L	84-75
1/28	@Mississippi St.		Α	W	84-69
1/29	@Georgia Tech		Α	L	93-83
2/3	Texas A&M*		Н	L	82-79
2/6	SMU*		Н	L	84-76
2/9	@Texas*		Α	L	81-65
2/13	TCU*		Н	W	96-72
2/16	Baylor*		Н	W	78-73
2/20	@Texas A&M*		Α	L	91-77
2/23	Texas @ LR*		N	L	74-72
2/27	@Rice*		Α	W	77-64
3/2	Texas Tech*		Н	L	87-80
3/4	@SMU*		Α	L	88-75
*Southwest Conference games					

13-10, 7-7 (4th) Coach: Glen Rose

Date Opponent

12/1 @Kansas

UA/Opp Rank Site W/L

A L

nr/8

Score

81-52

12/4	Missouri		Н	W	75-62
12/7	Oklahoma St.		Н	W	55-52
12/13	@Centenary		Α	W	90-61
12/18	Texas-Arlington		Н	W	78-64
	Sun Bowl Class	ic • El P	aso, T	exas	
12/29	lowa	nr/4	N	L	77-75
12/30	Loyola (La.)		N	W	67-57
1/4	@TCU*		Α	L	88-85
1/8	Texas Tech*		Н	W	74-65
1/11	@Texas A&M*		Α	L	75-72
1/15	Texas*		Н	W	93-82
1/27	Mississippi St. @ LR		N	W	69-61
1/28	@Georgia Tech		Α	L	88-75
2/2	SMU*		Н	L	75-74
2/5	Baylor*		Н	W	78-59

2/8	@Rice*	Α	W	76-71
2/12	@Baylor*	Α	L	82-71
2/15	Rice*	Н	W	73-67
2/19	@SMU*	Α	L	67-66
2/22	TCU*	Н	W	91-73
2/25	@Texas Tech*	Α	L	79-74
3/1	@Texas*	Α	L	74-70
3/3	Texas A&M*	Н	W	94-71
*Sout	hwaet Canfaranca gamae			

1966-67 6-17, 4-10 (T-7th) Coach: Duddy Waller

Date	Opponent	UA/Opp Rank Site	W/L	Score		
12/1	Kansas	Н	L	73-57		
12/3	@Missouri	A	L	73-66		
12/7	@Oklahoma St.	Α	W	51-46		
12/12	Centenary	Н	L	81-80		
	Memphis Tour	nament • Memphi	s, Te	nn.		
12/16	Memphis	Α	L	43-36		
12/17	Oklahoma St.	N	L	50-43		
Lo	s Angeles Holida	y Classic • Los An	gele	s, Calif.		
12/28	Southern Cal	Α	L	70-67		
12/29	Arizona	N	W	65-61		
12/30	Michigan	N	L	82-72		
1/3	@Texas*	Α	L	71-62		
1/7	Texas Tech*	Н	W	70-65		
1/10	@Baylor*	Α	L	65-53		
1/14	Texas A&M @ LF	l* N	W	47-46		
1/17	SMU*	Н	L	69-59		
1/28	@TCU*	Α	L	78-61		
1/31	@Rice*	Α	L	60-56		
2/11	Texas*	Н	L	67-61		
2/14	@Texas A&M*	Α	L	60-53		
2/18	Rice*	Н	W	66-63		
2/21	@SMU*	Α	L	69-66		
2/25	TCU*	Н	W	83-78		
2/28	@Texas Tech*	Α	L	73-59		
3/2	Baylor*	Н	L	68-55		
*South	*Southwest Conference games					

Date	Opponent	UA/Opp Rank Site	W/L	Score	
12/2	Missouri	Н	L	74-52	
12/5	Oklahoma St.	Н	L	61-52	
12/9	Ole Miss @ LR	N	W	64-62	
12/11	@Centenary	Α	W	85-65	
12/19	Centenary @ LR	N	W	90-82	
12/21	@Alabama	A	L	82-65	
All-College Tournament • Oklahoma City, Okla.					
12/28	Auburn	N	L	65-58	
12/29	Fordham	N	L	80-73	

All-College Tournament • Oklahoma City, Okla.					
12/28	Auburn	N	L	65-58	
12/29	Fordham	N	L	80-7	
12/30	Idaho St.	N	L	77-7	
1/3	Texas A&M*	Н	W	75-70	
1/6	@Rice*	Α	L	73-6	
1/9	@Baylor*	Α	L	80-6	
1/13	Texas @ LR*	Н	W	85-8	
1/25	@Oklahoma City	Α	L	92-9	
1/30	TCU*	Н	W	68-6	
2/3	@SMU*	Α	W	70-6	
2/6	Texas Tech*	Н	W	61-5	
2/10	@TCU*	Α	L	77-7	
2/13	@Texas Tech*	Α	L	74-7	
2/17	SMU*	Н	L	95-8	
2/20	@Texas A&M*	Α	L	71-6	
2/24	Rice*	Н	W	78-6	
2 27	Baylor*	Н	L	71-6	
3/2	@Texas*	Α	W	74-7	

Date	Opponent	UA/Opp Rank Site	W/L	Score
11/30	Missouri	Н	L	60-59
12/3	@Oklahoma St.	Α	L	73-68
12/7	@Ole Miss	Α	L	65-61 (OT)
12/9	@Centenary	Α	W	79-50
12/14	Texas-Arlington	Н	W	80-69
12/17	Centenary	Н	W	79-50
12/21	Alahama @ I R	N	W	52-48



Date	Opponent	UA/Opp Rank Site	W/L	Score
2/2	Missouri	Н	L	74-52
2/5	Oklahoma St.	Н	L	61-52
2/9	Ole Miss @ LR	N	W	64-62
2/11	@Centenary	Α	W	85-65
2/19	Centenary @ LR	N	W	90-82
2/21	@Alabama	A	L	82-65
A	II-College Tourna	ment • Oklahoma	City	, Okla.
2/28	Auburn	N	L	65-58
2/29	Fordham	N	L	80-73
2/30	ldaho St.	N	L	77-75
1/3	Texas A&M*	Н	W	75-70
1/6	@Rice*	Α	L	73-61
1/9	@Baylor*	Α	L	80-69
/13	Texas @ LR*	Н	W	85-80
1/25	@Oklahoma City	Α	L	92-90
/30	TCU*	Н	W	68-67
2/3	@SMU*	Α	W	70-68
2/6	Texas Tech*	Н	W	61-56
2/10	@TCU*	Α	L	77-75
2/13	@Texas Tech*	Α	L	74-72
2/17	SMU*	Н	L	95-87
2/20	@Texas A&M*	Α	L	71-67
2/24	Rice*	Н	W	78-65
2/27	Baylor*	Н	L	71-64
3/2	@Texas*	Α	W	74-73
South	west Conference	games		

10-14, 4-10 (8th) Coach: Duddy Waller

Date	Opponent	UA/Opp Rank Site	W/L	Score
11/30	Missouri	Н	L	60-59
12/3	@Oklahoma St.	Α	L	73-68
12/7	@Ole Miss	Α	L	65-61 (OT)
12/9	@Centenary	Α	W	79-50
12/14	Texas-Arlington	Н	W	80-69
12/17	Centenary	Н	W	79-50
12/21	Alahama @ LR	N	W	52-48

12/27	Texas-Arlin	naton	N	w
	Centenary	•	N	w
1/7	@Rice*		A	W
1/11	Texas A&N	и*	Н	Ĺ
1/13			Α	Ĺ
1/24	Oklahoma	City	Н	L
1/28	Baylor*	•	Н	L
2/1	@TCU*		Α	L
2/4	Texas Tecl	h*	Н	W
2/8	@SMU*		Α	L
2/11	TCU*		Н	W
2/15	SMU @ LR	*	N	L
2/18	@Texas Te	ech*	Α	L
2 22	Rice*		Н	L
2/25	@Texas A&	&M*	Α	L
3/1	@Baylor*		Α	L
3/4	@Baylor* Texas* hwest Confe	erence games	A H	W
3/4 *Sout Lineu	Texas* thwest Confe	erence games	• • • •	_
3/4 *Sout Lineu Name	Texas* thwest Confe	erence games Benton Cone	• • • •	_
3/4 *Sout Lineu Name 5-11	Texas* thwest Confe		• • • •	_
3/4 *Sout Lineu Name 5-11 6-3	Texas* thwest Confe	Benton Cone Robert McKenzie Ricky Tanneberger	• • • •	W
3/4 *Sout *Sout *Ineu Name 5-11 6-3 6-4 6-5	Texas* thwest Confe	Benton Cone Robert McKenzie Ricky Tanneberger James Eldridge	• • • •	W
3/4 *Sout *Sout *Ineu Name 5-11 6-3 6-4 6-5	Texas* chwest Confe	Benton Cone Robert McKenzie Ricky Tanneberger	• • • •	W
3/1 3/4 *Sout *Sout *Sout 5-11 6-3 6-4 6-5 6-5	Texas* thwest Confe	Benton Cone Robert McKenzie Ricky Tanneberger James Eldridge Gary Stephens	Н	W
3/4 *Sout *Sout *Ineu Name 5-11 6-3 6-4 6-5	Texas* p Sr. G Jr. G Jr. G/F Jr. F Sr. F	Benton Cone Robert McKenzie Ricky Tanneberger James Eldridge Gary Stephens	Н	W
3/4 *Sout Lineu Name 5-11 6-3 6-4 6-5 6-5	P Sr. G Jr. G/F Jr. F Sr. F	Benton Cone Robert McKenzie Ricky Tanneberger James Eldridge Gary Stephens 1969-70 5-19, 3-11 (8th Coach: Duddy Wa	H)	W
3/4 *Sout *Sout *Ineu Name 5-11 6-3 6-4 6-5	Texas* p Sr. G Jr. G Jr. G/F Jr. F Sr. F	Benton Cone Robert McKenzie Ricky Tanneberger James Eldridge Gary Stephens 1969-70 5-19, 3-11 (8th	H)	W

9, 3-11 (8th)

56-48

67-62

73-68

67-59 84-73 74-72 85-79 64-53

84-69 63-47

76-68 59-57

74-67

79-66

66-54

69-65

Pts. Rebs.

9.8 2.7

9.8 5.4

13.7 7.1

9.6 6.7

Date	Opponent Oxford na	IK OILE	AAIL	00016		
12/1	@Missouri	Α	L	58-51		
12/5	Oklahoma St.	Н	L	80-67		
Liberty Bowl Classic • Memphis, Tenn.						
12/10	Tulsa	N	L	74-66		
12/11	Mississippi St.	N	L	76-74		
12/13	@Texas-Arlington	Α	W	85-73		
	Bayou Classic • Lafa	yette, I	La.			
12/19	Kentucky Wesleyan	N	L	76-75		
12/20	@Southwestern Louisiana	Α	L	94-85		
12/22	@Oklahoma	Α	L	85-69		
1/2	Northwestern St. (La.) @ LR	N	W	81-74		
1/6	Texas A&M*	Н	L	64-59		
1/10	@Texas*	Α	L	75-69		
1/21	@Oklahoma City	Α	L	73-70		
1/24	@Baylor*	Α	L	110-76		
1/27	TCU*	Н	L	82-68		
1/31	@Texas Tech*	Α	L	50-48		
2/3	Rice*	Н	L	76-69		
2/7	@SMU*	Α	L	76-75		
2/10	Baylor*	Н	W	76-75		
2/14	SMU*	Н	W	88-72		
2/17	@Rice*	Α	L	85-78		
2/21	Texas Tech @ LR*	N	L	76-71		
2/24	@Texas A&M*	Α	L	72-60		
2/28	Texas*	Н	W	78-61		
3/3	@TCU*	Α	L	97-95		
*South	west Conference games					

Name	9			Pts.	Rebs.
6-0	So.	G	Almer Lee	17.0	3.2
6-3	Sr.	G	Robert McKenzie	15.2	7.6
6-4	Sr.	G/F	Ricky Tanneberger	8.0	3.7
6-7	Jr.	C	Bobby Vint	4.3	4.5
6-5	Sr.	F	James Eldridge	15.2	7.3

5-21, 1-13 (8th)

Date	Opponent	UA/Opp Rank Sit	e V	V/L	Score
12/1	Missouri	Н		L	80-78
12/5	@Hardin-Simmons	A		L	112-96
12/7	@Oklahoma St.	A		L	67-65
12/10	Pittsburg (Kan.) S	t. H		W	107-82
12/12	@Southern Illinois	A		L	99-78
12/14	@lowa St.	A		L	86-77
12/17	Mississippi St.	Н		L	69-67
12/19	@Centenary	A		W	71-61
12/21	Missouri-St. Louis	Н		W	91-84
1/5	Oklahoma	Н		L	115-100



Dean Tolson averaged 22.5 points and 13.2 rebounds in 1974.

Year - by - Year Results

1/7	Hardin-Simmons	Н	w	110-101	1/6	Missouri-St. Louis	н	w	104-78
			w						
1/9	Texas*	Н	L	88-79	1/9	Tulsa	Н	L	85-81
1/12	@Texas Tech*	Α	L	98-68	1/13	Texas A&M*	Н	W	84-73
1/16	Rice*	Н	L	85-82	1/20	@Texas*	Α	W	76-72
1/28	Washburn (Kan.)	Н	L	80-75	1/23	Baylor*	Н	L	76-70
1/30	@SMU*	Α	L	90-88	1/27	TCU*	Н	W	90-75
2/2	TCU*	Н	L	89-87	1/30	@SMU*	Α	L	110-94
2/6	Texas A&M*	Н	L	87-83	2/3	Rice*	Н	W	90-69
2/9	SMU*	Н	L	112-99	2/6	@Texas Tech*	Α	L	73-64
2/13	@Baylor*	Α	L	92-91	2/10	@Texas A&M*	Α	L	108-82
2/16	@TCU*	Α	L	92-86	2/13	Texas*	Н	W	86-74
2/20	@Texas*	Α	W	88-87 (OT)	2/17	@Baylor*	Α	W	76-74
2/23	Texas Tech*	Н	L	89-87	2/20	@TCU*	Α	W	96-94
2 27	@Rice*	Α	L	97-93	2/24	SMU*	Н	W	103-96
3/2	Baylor*	Н	L1	11-110 (OT)	2/27	Texas Tech*	Н	L	64-63
3/5	@Texas A&M*	Α	L	92-89	3/3	@Rice*	Α	W	105-79
*Southwest Conference games					*Sout	hwest Conference games			

Lineup Name

6-2 Sr. G

6-2 So. G

6-4 Sr. G

Line	up				
Nam	е			Pts.	Rebs.
6-2	Jr.	G	Joel Heider	3.4	2.1
6-0	Jr.	G	Almer Lee	19.2	3.0
6-7	Sr.	C	Bobby Vint	11.2	6.0
6-6	Jr.	F	Vernon Murphy	17.6	8.9
6-5	Jr.	F	Donnie Watts	14.4	5.4

1971-72
8-18, 5-9 (6th)
Coach: Lanny Van Eman

Date	Opponent	UA/Opp Rank			Score
12/1	Georgia Southern		Н	W	93-91
12/4	@Missouri		Α	L	74-73
12/6	@Missouri-St. Lou	ıis	Α	L	85-79
12/9	Rockhurst		Н	W	102-72
12/11	Southern Illinois		Н	L	93-92
12/13	Oklahoma St.		Н	W	90-76
12/22	San Francisco St.	@ LR	N	L	84-81
12/23	lowa St. @ LR		N	L	96-93
	Golden Beehive	Tournament •	Log	gan, U	tah
12/27	@Utah St.		Α	L	95-94
12/28	Idaho St.		N	L	88-73
12/31	@Memphis		Α	L	92-77
1/4	@Mississippi St.		Α	L	79-75
1/15	@TCU*		Α	L	95-77
1/22	Texas A&M*		Н	W	100-89
1/25	@SMU*		Α	L	85-71
1/29	@Texas*		Α	L	117-93
2/1	Texas Tech*		Н	L	76-73
2/5	Rice*		Н	W	103-95
2/8	@Baylor*		Α	L	93-84
2/12	TCU*		Н	L	98-90
2/15	@Texas A&M*		Α	L	86-85
2/19	SMU*		Н	W	88-74
2 22	Texas*		Н	L	92-86
2/26	@Texas Tech*		Α	L	86-85
2/29	Baylor*		Н	W	131-109
2,20					

Lineup

Nam	е			Pts.	Rebs.
6-2	Sr.	G	Joel Heider	4.7	2.3
6-4	Jr.	G	Martin Terry	24.3	5.4
6-8	So.	C	Dean Tolson	15.5	9.9
6-6	Sr.	F	Vernon Murphy	11.8	5.3
6-7	Jr.	F	Doug Campbell	6.6	5.5

1972-73 16-10, 9-5 (T-2nd) Coach: Lanny Van Eman

	Date	Opponent	UA/Opp Rank	Site	W/L	Score			
	12/2	@Rockhurst		Α	W	87-76			
	12/4	Missouri Western		Н	W	85-81			
	12/6	Illinois St.		Н	L	81-67			
	12/9	@Tulane		Α	W	87-83			
	12/11	Indiana St.		Н	W	80-75			
	12/13	Georgia St.		Н	W	70-39			
	12/23	Memphis @ LR		N	L	87-86			
Razorback Classic • Little Rock, Ark.									
	12/29	Cornell		N	L	78-77			
	12/30	Southern Illinois		N	W	97-96			
	1/4	Centenary		Н	L	80-72			

6-8 Jr. C Dean Tolson 17.6 6-7 Sr. F Doug Campbell 10.2 1973-74 10-16, 6-8 (5th)

Coach: Lanny Van Ema

Jody Bass

Rickey Medlock

Martin Terry

Rebs.

5.6 2.0

28.3 3.7

17.6 12.4

8.5 2.4

7.2

Date	Opponent	UA/Opp Ranl	k Site	W/L	Score
11/30	@UCLA	nr/1	Α	L	101-79
12/1	@CalS. Barbara		Α	L	109-80
12/3	Western Kentucky	у	Н	L	102-100
12/5	Tennessee-Martin	ı	Н	W	80-68
12/8	Wabash		Н	W	83-77
12/10	@Ole Miss		Α	L	117-66
12/22	@Tulsa		Α	L	95-72
	Razorback Cla	assic • Little	Rocl	k, Ar	k.
12/28	VMI		N	W	96-86
12/29	Pittsburgh		N	L	91-83
1/3	Centenary		Н	L	98-96
1/5	@Indiana St.		Α	L	92-82
1/8	Tulane		Н	W	89-73
1/12	Texas Tech*		Н	L	80-77
1/19	@Rice*		Α	L	77-69
1/22	SMU*		Н	W	89-88
1/26	@TCU*		Α	W	86-74
1/29	@Baylor*		Α	L	94-68
2/2	Texas*		Н	L	96-81
2/5	@Texas A&M*		Α	L	86-80 (OT)
2/9	Rice*		Н	W	106-81
2/12	@Texas Tech*		Α	L	89-83
2/16	@SMU*		Α	L	95-87
2/19	TCU*		Н	W	109-99
2/23	Baylor*		Н	W	92-62
2/26	@Texas*		Α	L	99-82
3/2	Texas A&M*		Н	W	97-86
*South	west Conference (games			

Lineup

Name	9			Pts.		
6-1	6-1 So. G		Robert Birden	7.7	2.2	
6-3	Jr.	G	Rickey Medlock	16.2	6.2	
6-8	Sr.	C	Dean Tolson	22.5	13.2	
6-7	So.	F	Jack Schulte	11.3	6.5	
6-7	Sr.	F	Dennis White	13.6	8.7	

1974-75 17-9, 11-3 (2nd) Coach: Eddie Sutton

Date	Opponent	UA/Opp Ra	nk Site	W/L	Score
11/30	Rockhurst		Н	W	78-61
12/4	@Mississippi St.		Α	W	75-72
12/7	@Western Kentuc	ky	Α	L	74-63
12/9	Ole Miss		Н	L	84-73
12/12	Hofstra		Н	W	63-58
12/21	Tulsa		Н	L	64-60
12/23	@Oklahoma City		Α	L	79-77
1/4	MacMurry (III.)		Н	W	100-66
1/11	@Centenary		Α	L	74-72
1/13	Oklahoma City		Н	W	84-75
1/15	Wastarn Illinais		н	W	88.51

	1/18	@Kansas St.	Α	L 73-71	(2 OT	
	1/21	Texas Tech*	Н	W	65-62	
	1/25	@SMU*	Α	W	73-69	
	1/28	@Rice*	Α	W	74-67	
	2/1	@Baylor*	Α	L	73-69	
	2/4	Texas*	Н	W	56-52	
	2/8	Texas A&M*	Н	W95-89	(2 OT)	
	2/11	@TCU*	Α	W	70-61	
	2/15	@Texas A&M*	Α	L	62-60	
	2/18	TCU*	Н	W	81-57	
	2/22	@Texas Tech*	Α	L	63-55	
	2/25	Rice*	Н	W	86-51	
	3/1	SMU*	Н	W	72-50	
	3/4	@Texas*	Α	W	68-56	
	3/8	Baylor*	Н	W	83-64	
*Southwest Conference games						

Line Nam	•			Pts.	Rebs.
6-1	Jr.	G	Robert Birden	10.7	1.9
6-3	Sr.	G	Rickey Medlock	12.9	2.9
6-4	Jr.	G	Charles Terry	10.6	5.6
6-5	Sr.	F	Kent Allison	15.1	8.2
6-8	Jr.	С	Daryll Saulsberry	5.8	3.7

1975-76 19-9, 9-7 (4th) Coach: Eddie Sutton

Date	Opponent	UA/Opp	Rank Site	W/L	Score			
12/3	Southwest Misso	uri St.	Н	W	83-57			
12/6	Tulane @ LR		N	W	67-55			
12/8	@Air Force		Α	L	59-58			
12/12	Boise St.		Н	W	72-56			
12/13	Oklahoma @ LR		N	W	64-56			
12/20	@Oklahoma City		Α	W	84-63			
12/30	Eastern New Mex	cico	Н	W	102-55			
1/3	Indiana St.		Н	W	91-71			
1/5	Houston*		Н	W	92-47			
1/8	SMU*		Н	L	82-81			
1/12	@Houston*		Α	L	72-71			
1/14	@Rice*		Α	W	80-62			
1/17	TCU*		Н	W	100-65			
1/20	@Texas*		Α	L	59-57			
1/24	Texas A&M*		Н	WS	93-91 (2 OT)			
1/26	@Baylor*		Α	L	84-81			
1/28	Texas Tech*		Н	WS	92-86 (2 OT)			
1/31	@SMU*		Α	L	82-76			
2/3	@Texas Tech*		Α	L	86-78			
2/7	@Western Illinois		Α	W	75-72 (OT			
2/11	Rice*		Н	W	111-68			
2/14	@TCU*		Α	W	83-66			
2/18	Texas @ LR*		N	W	75-68			
2/21	@Texas A&M*		Α	L	70-69			
2/24	Baylor*		Н	W	86-64			
	SWC Tournar	nent • Fa	ayettevill	e, Ar	k.			
2/28	TCU		Н	W	81-65			
	SWC Tournament • Dallas, Texas							

Lineup Name

3/4 SMU

3/5 Texas A&M

*Southwest Conference games

е			Pts.	Rebs.	
Sr.	G	Robert Birden	7.4	2.1	
So.	G	Ron Brewer	11.9	3.8	
Fr.	G	Sidney Moncrief	12.6	7.6	
Sr.	C	Daryll Saulsberry	14.7	5.6	
So.	F	Marvin Delph	16.3	7.0	
	Sr. So. Fr. Sr.	Sr. G So. G Fr. G Sr. C	Sr. G Robert Birden So. G Ron Brewer Fr. G Sidney Moncrief Sr. C Daryll Saulsberry	Sr. G Robert Birden 7.4 So. G Ron Brewer 11.9 Fr. G Sidney Moncrief 12.6 Sr. C Daryll Saulsberry 14.7	

H W

H L

74-70

70-63

1976-77
26-2, 16-0 (1st)
SWC champion
SWC Tournament champion
NCAA First Round
Final Ranking: No. 18 (AP)
Coach: Eddie Sutton

Date	Opponent	UA/Opp Rank Site	W/L	Score
11/27	Air Force @ LR	N	W	72-54
11/29	CalHayward	Н	W	89-59
12/1	@Southwest Mo.	St. A	W	72-71
12/4	So. Colorado	Н	W	91-43
12/11	Oklahoma City	Н	W	71-60

12/18	@Kansas	19/nr	Α	W	67-63
12/20	Kansas St.	19/nr	Н	W	80-65
12/23	@Tulsa	18/nr	Α	W	81-66
12/30	Memphis @ LR	17/nr	N	L	69-62
1/4	@Texas Tech*	18/nr	Α	W	41-38
1/8	Houston*	18/nr	Н	W	81-70
1/10	Texas Tech*	18/nr	Н	W	60-53
1/15	@Rice*	16/nr	Α	W	72-45
1/18	TCU*	17/nr	Н	W	62-45
1/22	@Texas*	17/nr	Α	W	86-58
1/24	Texas A&M*	17/nr	Н	W	72-58
1/27	@SMU*	15/nr	Α	W	77-59
1/29	@Baylor*	15/nr	Α	W	68-59
2/2	SMU*	14/nr	Н	W	81-58
2/5	@Houston*	14/nr	Α	W	82-80
2 7	@Tulane	14/nr	Α	W	76-73
2/10	Baylor*	13/nr	Н	W	77-57
2/12	Rice @ LR*	11/nr	N	W	78-51
2/15	@TCU*	11/nr	Α	W	79-64
2/19	Texas*	11/nr	Н	W	73-61
2 22	@Texas A&M*	6/nr	Α	W	63-62
	SWC Tourname	nt • Hous	ton, 1	Texas	
3/5	Houston	6/nr	Α	W	80-74

	NCAA Midwest Re	egional 4	Norma	n, (Okla.			
3/12	Wake Forest	8/nr	N	L	86-80			
*Southwest Conference games								

Lineun

Name			Pts.	Rebs.	
6-4	Jr.	G	Ron Brewer	17.0	3.1
6-4	So.	G	Sidney Moncrief	15.4	8.4
6-10	Sr.	C	Steve Stroud	4.5	4.7
6-7	Jr.	F	Jim Counce	5.1	4.4
6-4	Jr.	F	Marvin Delph	19.7	5.5

1977-78 32-4, 14-2 (T-1st) SWC champion NCAA Final Four Final Ranking: No. 5 (AP)/No. 6 (UPI) Coach: Eddie Sutton

Date		UA/Opp Ran			Score
11/26	Southwest Mo. St	. 7/nr	Н	W	65-47
11/28	Miss. St. @ LR	7/nr	N	W	94-61
12/1	@Hawaii	7/nr	Α	W	79-60
12/2	@Hawaii	7/nr	Α	W	78-53
12/8	Rockhurst	6/nr	Н	W	99-63
12/10	@Oklahoma	6/nr	Α	W	64-53
12/19	Hardin-Simmons	4/nr	Н	W	86-5
12/22	Kansas @ LR	4/nr	N	W	78-72
12/29	@LSU	3/nr	Α	W	67-62
12/31	@Memphis	3/nr	Α	W	95-70
1/4	Hofstra @ PB	3/nr	N	W	95-70
1/8	Houston*	3/nr	Н	W	84-65
1/9	Missouri-St. Louis	3/nr	Н	W	87-6
1/12	@Rice*	3/nr	Α	W	69-6
1/14	@Texas*	3/nr	Α	L	75-6
1/17	Texas A&M*	6/nr	Н	W	84-6
1/21	TCU @ LR*	6/nr	N	W	43-3
1/23	@Baylor*	6/nr	Α	W	56-55 (OT
1/25	SMU*	4/nr	Н	W	72-6
1/28	@Texas Tech*	4/nr	Α	W	54-4
2/1	Texas*	2/12	Н	W	75-7
2/4	Rice*	2/nr	Н	W	69-4
2 7	@Texas A&M*	2/nr	Α	W	80-7
2/11	@TCU*	2/nr	Α	W	77-5
2/13	Baylor*	2/nr	Н	W	82-5
2/16	@SMU*	1/nr	Α	W	86-7
2/18	@Houston*	1/nr	Α	L	84-7
2/21	Texas Tech*	4/nr	Н	W	58-4
	SWC Tournam	ent • Fayet	tevill	e, Ar	k.
2/25	TCU	4/nr	Н	W	84-4
	SWC Tournar	nent • Hous	ston, 1	Геха	s
3/2	SMU	4/nr	N	W	94-7

3/4	Houston	4/nr	Α	L	70-69					
NCAA Western Regional • Eugene, Ore.										
3/11	Weber St.	7/nr	N	W	73-52					
NCAA Western Regional • Albuquerque, N.M.										
3/16	UCLA	5/2	N	W	74-70					
3/18	CalFullerton	5/nr	N	W	61-58					
	NCAA Final Four • St. Louis, Mo.									
3/25	Kentucky	5/1	N	L	64-59					
3/27	Notre Dame	5/6	N	W	71-69					

^{*}Southwest Conference games

RAZORBACKS

Lineup						
Name			Pts.	Rebs.	Assts.	
6-4 Sr.	G	Ron Brewer	18.0	3.1		
6-4 Jr.	G	Sidney Moncrief	17.3	7.7		
6-11 Jr.	C	Steve Schall	9.7	5.4		
6-7 Sr.	F	Jim Counce	4.2	4.2	3.3	
6-4 Sr.	F	Marvin Delph	16.8	5.7		

1978-79 25-5, 13-3 (T-1st) SWC champion SWC Tournament champion NCAA Regional Final (Elite Eight) Final Ranking: No. 5 (AP)/No. 6 (UPI) Coach: Eddie Sutton

Date	Opponent	UA/Opp Rank	Site	W/L	Score
12/2	Oklahoma		Н	W	80-74
12/6	West Texas St.		Н	W	84-54
12/11	Southeast Mo. St.		Н	W	90-51
12/16	Centenary		Н	W	77-57
12/19	Ole Miss @ Memp	his	N	W	67-66
12/23	So. Miss. @ PB		N	W	93-79
12/30	Memphis @ LR	20/nr	N	W	82-69
1/4	N. Texas @ LR	14/nr	N	W	96-71
1/6	@Houston*	14/nr	Α	W	62-61
1/10	Rice*	10/nr	Н	W	79-66
1/12	Texas*	10/nr	Н	L	66-63
1/14	North Carolina+	10/3	N	L	63-57
1/17	@Texas A&M*	11/15	Α	L	74-69 (OT)
1/20	@TCU*	11/nr	Α	W	90-51
1/22	Baylor*	11/nr	Н	L	70-67
1/24	@SMU*	15/nr	Α	W	79-67
1/27	Texas Tech*	15/nr	Н	W	63-57
2/1	@Texas*	14/11	Α	W	68-58
2/3	@Rice*	14/nr	Α	W	68-50
2/6	Texas A&M*	14/nr	Н	W	60-56
2/10	TCU*	14/nr	Н	W	108-65
2/12	@Baylor*	14/nr	Α	W	71-62
2/14	SMU*	11/nr	Н	W	71-55
2/17	Houston*	11/nr	Н	W	78-58
2/20	@Texas Tech*	10/nr	Α	W	66-65

SWC Tournament • Houston, Texas								
3/2	Texas Tech	9/nr	N	W	93-77			
3/3	Texas	9/14	N	W	39-38			
NCAA Midwest Regional • Lawrence, Kan.								
3/11	Weber St.	7/nr	N	W	74-63			
	NCAA Midwest	Regional • C	incin	ıati, O	hio			
3/15	Louisville	5/13	N	W	73-62			
3/17	Indiana St.	5/1	N	L	73-71			
+ at Greensboro, N.C. *Southwest Conference games								

Lineup										
Nam	е		Pts.	Rebs.	Assts					
6-4	Sr.	G	Sidney Moncrief	22.0	9.6	2.				
6-2	So.	G	U.S. Reed	11.8	3.2					
6-11	Sr.	C	Steve Schall	10.8	5.9					
6-9	Fr.	F	Scott Hastings	8.3	4.6					
6-7	Jr.	F	Alan Zahn	6.6	4.7					

1979-80 21-8, 13-3 (2nd) NCAA First Round Coach: Eddie Sutton

Date	Opponent	UA/Opp Ran	k Site	W/L	Score
12/1	Loyola-California		Н	W	76-66
12/3	Centenary		Н	W	65-53
12/5	MoSt. Louis		Н	W	79-50
12/8	@Centenary		Α	W	70-62
12/15	Ole Miss @ LR	20/nr	N	W	67-59
12/17	Oklahoma City	20/nr	Н	W	86-68
12/20	LSU @ LR	20/nr	N	L	56-55
12/28	@Memphis	19/nr	Α	L	74-67
12/30	Kansas St. @ PB	19/nr	N	L	66-57
1/3	SMU*		Н	W	84-69
1/5	Northeast La. @ F	В	N	W	74-51
1/8	@TCU*		Α	W	70-58
1/12	@Texas*		Α	W	55-50
1/15	Baylor*		Н	W	71-57
1/19	Houston*		Н	W	60-57
1/22	@Texas A&M*		Α	L	45-39
1/26	Rice*		Н	W	73-64
1/28	@Texas Tech*		Α	W	71-69 (OT)

YEAR - BY - YEAR RESULTS

212	i exas	п	VV	60-59	
2/4	TCU*	Н	W	74-47	
2/7	@Baylor*	Α	W	70-51	
2/9	@Houston	Α	L 90-84	1 (3 OT)	
2/12	Texas A&M*	Н	W	45-44	
2/16	@Rice*	Α	W	77-73	
2/18	@SMU*	Α	L	62-58	
2/22	Texas Tech*	Н	W	84-60	
	SWC Tournament • San	Antonio	, Texas		
2/28	Texas	N	W	64-62	
2/29	Texas A&M	N	L	52-50	
	NCAA Midwest Regiona	l • Linco	In, Neb.		
3/6	Kansas St.	N	L	71-53	
*Sout	hwest Conference games				
Lineu	р				
		D.	ъ.		

Name			Pts.	Rebs.	Assts.
6-2 Jr.	G	Keith Hilliard	4.1	1.7	
6-2 Jr.	G	U.S. Reed	14.0	3.7	
6-5 So.	G/F	Brad Friess	4.9	2.1	
6-10 So.	F	Scott Hastings	16.2	6.7	
6-7 Sr.	F/C	Alan Zahn	9.6	5.7	2.6

1980-81 24-8, 13-3 (1st) SWC champion NCAA Regional Semifinal (Sweet 16) Final Ranking: No. 20 (AP) Coach: Eddie Sutton

Date	Opponent	UA/Opp Ranl	k Site	W/L	Score			
Great Alaska Shootout • Anchorage, Alaska								
11/29	Missouri	20/11	N	W	81-73			
11/30	LSU	20/12	N	W	86-76			
12/1	North Carolina	20/13	N	L	64-58			
12/3	Southwest Mo. St	. 11/nr	Н	W	98-65			
12/6	@Michigan	11/nr	Α	L	78-65			
12/13	Oklahoma City	17/nr	Н	W	76-70			
12/16	Centenary	19/nr	Н	W	78-64			
12/20	Eastern Ky. @ LR	19/nr	N	W	80-74			
12/22	So. Miss. @ PB	19/nr	N	W	76-68			
12/27	Kansas St. @ KC	17/nr	N	L	47-46 (OT)			

_			_		_
12/30	Nebraska @ LR		N	W	64-52
1/3	@SMU*		Α	W	92-50
1/7	Alaska-Anchorage	@ PB	N	W	92-58
1/10	TCU*		Н	W	85-51
1/12	Texas*		Н	L	62-60
1/17	@Baylor*		Α	L	67-58
1/19	@Houston*		Α	L	57-54
1/24	Texas A&M*		Н	W	52-47
1/26	@Rice*		Α	W	57-52
1/28	Texas Tech*		Н	W	60-35
2/3	@Texas*		Α	W	54-48
2 7	@TCU*		Α	W	63-48
2/10	Baylor*		Н	W	67-50
2/14	Houston*		Н	W	70-55
2/17	@Texas A&M*		Α	W	65-61
2/21	Rice*		Н	W	75-59
2/24	SMU*	18/nr	Н	W	47-33
2/28	@Texas Tech*	18/nr	Α	W	64-61
	SWC Tourname	nt • San An	tonic	, Texa	as
3/2	Texas	15/nr	N	L	76-73
	NCAA Midwest	Regional • <i>E</i>	lusti	n, Tex	as
3/12	Mercer	20/nr	N	W	73-67
3/14	Louisville	20/12	N	W	74-73
	NCAA Midwest Re	egional • Ne	w O	leans	, La.
3/20	LSU	20/4	N	L	72-56

Line	Lineup								
Nam	ie			Pts.	Rebs.	Assts.			
6-2	Sr.	G	U.S. Reed	13.0	4.1				
6-4	So.	G	Darrell Walker	11.3	4.5	3.3			

16.3 5.4

4.8

8.4 5.2

2.8

Scott Hastings

Tony Brown

Keith Peterson

*Southwest Conference games

6-10 Jr. C

6-6 Jr. F



Charles Ballentine and the Razorbacks were greeted by fans in Fayetteville after defeating No. 1 North Carolina.

Year - by - Year Results

23-6, 12-4 (1st) SWC champion SWC Tournament champion NCAA First Round Final Ranking: No. 12 (AP)/No. 13 (UPI) Coach: Eddie Sutton

Date	Opponent	UA/Opp Rank	Site	W/L	Score
11/28	Michigan	18/nr	Н	W	83-72
11/30	@UT-San Antonio	18/nr	Α	W	71-42
12/3	San Diego St. @ P	B 13/nr	N	W	85-68
12/10	Wisconsin-Parksid	e 11/nr	Н	W	84-59
12/12	Centenary	11/nr	Н	W	87-60
12/19	Biscayne @ LR	9/nr	N	W	91-61
12/22	So. Miss. @ PB	6/nr	N	W	63-54
12/30	Kent St. @ LR	5/nr	N	W	91-49
1/2	@Texas Tech*	5/nr	Α	L	79-74
1/6	SMU*	11/nr	Н	W	68-48
1/9	@Nebraska	11/nr	Α	W	51-50
1/13	@TCU*	9/nr	Α	W	62-59
1/16	@Texas*	9/19	Α	L	87-73
1/19	Baylor*	15/nr	Н	W	70-58
1/23	Houston*	15/19	Н	W	67-66
1/26	@Texas A&M*	12/nr	Α	W	64-63
1/29	Rice*	12/nr	Н	W	60-54
1/31	Wake Forest @ LR	12/18	N	L	49-48
2/6	Texas*	14/12	Н	W	62-55 (OT)
2/8	TCU*	14/nr	Н	W	79-69
2/11	@Baylor*	8/nr	Α	L	56-55 (OT)
2/13	@Houston*	8/nr	Α	L	55-53
2/15	Texas A&M*	8/nr	Н	W	92-75
2/10	@Rice*	17/nr	Α	W	72-65 (OT)
2/24	@SMU*	15/nr	Α	W	54-53
2 27	Texas Tech*	15/nr	Н	W	67-61
	SWC Tourna	ment • Dalla	s, T	exas	
3/5	TCU	14/nr	N	W	80-70
3/6	Houston	14/nr	N	W	84-69
	NCAA Midwest	Regional • D	allas	s, Te	xas

Lineup	
Lineup	

*Southwest Conference games

Nam	е			Pts.	Rebs.	Assts.
6-3	Jr.	G	Darrell Walker	14.8	5.2	3.5
6-10	Sr.	C	Scott Hastings	18.6	6.0	
6-6	Sr.	F	Keith Peterson	7.3	3.8	
6-6	Sr.	F	Tony Brown	10.0	3.2	
6-5	Sr.	F	Brad Friess	4.1	2.3	

3/14 Kansas St. 12/nr N L 65-64

1982-83 26-4, 14-2 (2nd) NCAA Regional Semifinal (Sweet 16) Final Ranking: No. 9 (AP & UPI)/No. 10 (ESPN/USA Today) Coach: Eddie Sutton

Date	Opponent	UA/Opp Rank	Site	W/L	Score
11/27	Southeast Mo. St.	17/nr	Н	W	74-57
12/1	Texas-San Antonio	16/nr	Н	W	78-59
12/4	@Centenary	16/nr	Α	W	79-51
12/6	SW Mo. St. @ LR	16/nr	N	W	87-66
12/15	Alabama St.	13/nr	Н	W	108-65
12/18	Northeast Louisian	na 13/nr	Н	W	89-76
12/21	So. Miss. @ PB	12/nr	N	W	64-62
12/28	@St. Peter's	11/nr	Α	W	52-48
1/3	Nebraska @ LR	11/nr	N	W	64-58
1/5	Mercer @ PB	10/nr	N	W	83-62
1/8	Baylor*	10/nr	Н	W	65-60
1/13	@Texas A&M*	7/nr	Α	W	66-64
1/15	@SMU*	7/nr	Α	W	63-56
1/19	TCU*	4/nr	Н	W	69-55
1/22	@Houston*	4/14	Α	L	75-60
1/24	Texas*	4/nr	Н	W	83-64
1/26	@Texas Tech*	12/nr	Α	W	62-59
1/30	Wake Forest+	12/19	N	W	68-65
2/2	Rice*	9/nr	Н	W	70-43
2 7	@Baylor*	9/nr	Α	W	81-66
2/12	Texas A&M*	8/nr	Н	W	62-55
2/14	SMU*	8/nr	Н	W	71-61
2/19	@TCU*	7/nr	Α	W	64-56
2/23	@Texas*	6/nr	Α	W	84-67
2/26	Texas Tech*	6/nr	Н	W	77-63
3/3	Houston*	5/nr	Н	L	74-66
3/5	@Rice*	5/nr	Α	W	82-55

	SWC Tour	nament • Dal	las, T	exas				
3/10	TCU	6/nr	N	L	61-59			
NCAA Midwest Regional ● Tampa, Fla.								
3/19	Purdue	9/nr	N	W	78-68			
	NCAA Midwest	t Regional • K	noxvi	lle, Te	nn.			
3/24	Louisville	9/2	N	L	65-63			
+at G	reensboro, N.C.	*Southwest	Confe	rence (james			

Nam	е			Pts.	Rebs.	Asst
6-3	Jr.	G	Alvin Robertson	14.2	4.9	3.
6-5	Sr.	G	John Snively	5.9	0.9	
6-4	Sr.	G	Darrell Walker	18.2	5.7	
6-11	So.	C	Joe Kleine	13.3	7.3	
6-6	Jr.	F	Leroy Sutton	6.4	3.9	

1983-84 25-7, 14-2 (2nd) NCAA First Round Final Ranking: No. 7 (UPI)/No. 8 (AP)/No. 13 (ESPN/USA Today) Coach: Eddie Sutton

IIA/Onn Bank Site W/I

Date Onnonent

Date							
	Great Alaska Shoot	out • And	horag	e, Al	aska		
11/25	Fordham	14/nr	N	W	62-61		
11/26	Oklahoma	14/20	N	W	84-68		
11/27	North Carolina St.	14/nr	N	L	65-60		
12/1	Southeast Mo. St.	14/nr	Н	W	98-69		
12/5	East Tennessee St.	14/nr	Н	W	79-50		
12/8	@SW Mo. St.	15/nr	Α	W	56-41		
12/10	@Nebraska	15/nr	Α	L	67-54		
12/17	North Texas @ PB		N	W	93-64		
12/21	Alabama St.		Н	W	86-80		
12/28	St. Peter's @ LR		N	W	82-49		
12/30	Austin Peay @ LR		N	W	68-63		
1/4	@Baylor*		Α	W	57-50		
1/7	Texas A&M*		Н	W	77-54		
1/12	SMU*		Н	W	70-69		
1/14	@TCU*		Α	W	70-62		
1/19	@Texas*		Α	W	70-66		
1/21	Texas Tech*		Н	W	67-57		
1/27	@Rice*	16/nr	Α	L	65-62		
1/29	@Villanova	16/nr	Α	L	58-54		
2/4	Baylor*		Н	W	63-44		
2/8	@Texas A&M*		Α	W	59-58		
2/11	@SMU*		Α	W	80-71		
2/12	No. Carolina @ PB	nr/1	N	W	65-64		
2/15	TCU*	14/nr	Н	W	55-48		
2/18	Texas*	14/nr	Н	W	59-41		
2/23	@Texas Tech*	11/nr	Α	W	55-49		
2/25	@Houston*	11/3	Α	L	64-61		
2/29	Rice*	12/nr	Н	W	79-54		
3/4	Houston*	12/2	Н	W	73-68		
	SWC Tourname	ent • Hous	ston, 1	exas	S		
3/10	Texas A&M	8/nr	N	W	49-47		
3/11	Houston	8/5	N	L	57-56		

	NCAA East Regional	• East Ru	ther	ord,	, N.J.
3/18	Virginia	8/nr	N	L	53-51 (OT)
South	nwest Conference game	es			

Line	up					
Nam	е			Pts.	Rebs.	Assts.
6-2	Sr.	G	Ricky Norton	8.6	1.5	
6-3	Sr.	G	Alvin Robertson	15.5	5.5	6.0
6-11	Jr.	C	Joe Kleine	18.2	9.2	
6-6	Jr.	F	Charles Balentine	7.7	4.2	
6-6	Sr.	F	Leroy Sutton		8.4	4.3

1984-85 22-13, 10-6 (2nd) NCAA Second Round Final Ranking: No. 25 (ESPN/USA Today) Coach: Eddie Sutton

Date	Opponent	UA/Opp Ran	k Site	W/L	Score
11/24	Southeastern La.	16/nr	Н	W	65-62
11/27	Central Fla. @ PB	17/nr	N	W	59-45
12/1	@Ohio St.	17/nr	Α	L	85-84
12/8	Southwest Mo. S	t.	Н	W	70-56
12/14	Baptist College		Н	W	74-55
12/15	Tulsa @ LR		Α	W	70-66
12/18	UT-San Antonio @) LR	N	W	74-67
12/20	Minnesota @ PB		N	W	56-46
12/22	Oral Roberts @ LF	₹	N	W	64-57

Rainbow Classic • Honolulu, Hawaii 12/26 Georgia Tech 12/27 Iowa St. N W 84-79 (OT) 71-52 12/28 lowa N L 1/2 @Texas A&M* A W 70-67 1/5 @SMU* nr/4 A L 63-60 (OT) 1/9 TCU* H W 67-59 1/12 Texas* H W 64-58 1/16 @Texas Tech* A L 64-48 1/19 @Houston* A L 78-73 1/23 Rice* H W 67-56 1/27 @Virginia A L 54-52 1/30 @Baylor* A W 64-57 (OT) 2/1 Texas A&M* H W 58-53 @Georgetown A L 56-39 2/3 nr/2 2/6 SMU* nr/4 H W 69-66 @TCU* A L 72-66 (OT) 219 2/14 @Texas* A W 60-51 2/16 Texas Tech*

2/20	Houston*		Н	W	/3-59			
2/24	@Rice*		Α	L	71-68			
3/2	Baylor*	Н	W	106-71				
	SWC Tourn	ament • Dal	las, T	exas				
3/8	Texas		N	W	66-46			
3/9	SMU	nr/13	N	W	68-55			
3/10	Texas Tech		N	L	67-64			
	NCAA West Regional • Salt Lake City, Utah							
3/14	lowa		N	W	63-54			

3/16 St. John's nr/3 N L 68-65 *Southwest Conference games

Line	ир					
Name	9			Pts.	Rebs.	Assts.
6-2	Fr.	G	Allie Freeman	4.5	1.5	
6-3	Fr.	G	Kenny Hutchinson	3.3	1.5	
6-7	So.	G/F	William Mills	9.4	3.5	4.5
6-11	Sr.	C	Joe Kleine	22.1	8.4	
6-6	Sr.	F	Charles Balentine	12.7	5.6	

12-16, 4-12 (7th) Coach: Nolan Richardson

Date	Opponent L	JA/Opp Ran	l Cita	WI	Score		
11/24		ЈА/ОРР ПАП	K SILE N	W	86-72		
11/24		n	N	W	76-75		
		В					
12/1	Southwest Mo. St.		Н	W	68-67		
12/3	San Diego St. @ LR		N	W	76-64		
12/5	Samford		Н	W	72-51		
12/7	@Minnesota		Α	L	71-64		
12/14		nr/20	N	W	79-70 (OT)		
12/18	Alabama St. @ LR		N	W	87-69		
12/21	@Kansas	nr/6	Α	L	89-78		
12/28	@Oral Roberts		Α	W	54-51		
1/2	SMU*		Н	L	71-66		
1/4	@TCU*		Α	L	71-62		
1/8	@Texas*		Α	L	59-55		
1/11	Texas Tech*		Н	L	48-46		
1/15	Houston*		Н	L	87-85 (OT)		
1/18	@Rice*		Α	W	58-50		
1/25	Southern California		Н	L	88-74		
1/27	Baylor*		Н	W	81-76 (OT)		
1/29	@Texas A&M*		Α	L	81-67		
2/1	@SMU*		Α	L	90-80		
2/5	TCU*		Н	L 7	3-71 (2 OT)		
2/8	Texas*		Н	L	61-57		
2/12	@Texas Tech*		Α	W	79-72 (OT)		
2/15	@Houston*		Α	L	93-83		
2/19	Rice*		Н	W	60-59		
2/26	@Baylor*		Α	L	65-64		
3/1	Texas A&M*		Н	L	93-76		
	SWC Tournament • Dallas, Texas						

3/7 Texas A&M 67-51 *Southwest Conference games

Lineup	(most	stari	S)
Name			

Nam	е			Pts.	Rebs.	Assts
6-2	So.	G	Allie Freeman	5.5	1.4	
6-4	Jr.	G	Mike Ratliff	13.1	4.4	
6-4	So.	G	Byron Irvin	9.9	2.8	
6-7	Jr.	G/F	William Mills	13.8	5.7	2.
6-11	So.	C	Andrew Lang	8.2	6.5	

19-14, 8-8 (5th) NIT Second Round Coach: Nolan Richardson

UA/Opp Rank Site W/L

Date	Орронені	ONJOPP Hai	IK OILE	AAIL	OCUIE
11/28	Grambling @ PB		N	W	84-65
11/29	Louisiana Tech @	LR	N	W	90-64
12/3	Ole Miss @ Memp	ohis	N	W	70-56
12/6	Kansas	nr/6	Н	W	103-86
12/10	@Alabama+	20/18	N	L	87-76
12/13	Morgan St.	20/nr	Н	W	106-57
12/18	Miss. Valley St.		Н	W	98-79
12/20	Virginia @ PB		N	L	78-66
12/22	@Southwest Mo.	St.	Α	L	56-49
	Rainbow Clas	ssic • Honol	lulu, H	awai	ii
12/28	Ohio St.		N	W	97-94
12/29	Pittsburgh	nr/14	N	L	114-82
12/30	California		N	W	74-58
1/3	TCU*		Н	L	80-77
1/5	North Texas @ LF	₹	N	W	99-96 (OT)
1/8	Texas*		Н	W	79-62
1/10	@Texas Tech*		Α	L	95-73
1/14	Rice*		Н	W	62-54
1/17	@Houston*		Α	L	60-55
1/22	@Baylor*		Α	L	63-62
1/25	Texas A&M*		Н	W	87-69
1/27	SMU*		Н	W	76-63
1/31	@TCU*	nr/16	Α	L	73-66
2/4	@Texas*		Α	L	78-73
2 7	Texas Tech*		Н	W	93-75
2/11	Houston*		Н	L	57-54
2/14	@Rice*		Α	W	88-68
2/18	Oral Roberts @ LF	₹	N	W	95-75
2/21	Baylor*		Н	W	71-67
2/24	@Texas A&M*		Α	W 1	00-97 (2 OT)
3/1	@SMU*		Α	L	93-76
	SWC Tourna	ament • Dal	las, Te	exas	
3/6	Texas Tech		N	L	73-59
Nati	onal Invitational	Tournament	• Fay	ette	ville, Ark.
2/12	Arkonogo Ct		ш	W	C7 C4 (OT)

H W 67-64 (OT) 3/13 Arkansas St. National Invitational Tournament • Lincoln, Neb.

3/17 Nebraska A L +at Birmingham, Ala. | | *Southwest Conference games

Lineup (most starts)

Ivaille	:			r to.	neus.	Hoolo.
6-3	So.	G	Keith Wilson	4.8	2.1	2.6
6-3	Jr.	G/F	Tim Scott	11.9	2.7	
6-6	Fr.	G/F	Ron Huery	11.7	3.5	2.7
6-10	Jr.	F/C	Shawn Baker	6.5	4.2	
6-11	Jr.	C	Andrew Lang	8.1	7.5	

1987-88 21-9, 11-5 (T-2nd) NCAA First Round Coach: Nolan Richardson

Date	Opponent	UA/Opp Rank			
11/27	Chicago St. @ PB		N	W	78-68
11/29	@Tulsa		Α	L	68-47
12/3	N'western (La.) S	t. @ LR	N	W	77-55
12/5	Southwest Mo. S	t.	Н	W	53-47
12/9	Ole Miss @ PB		N	W	79-40
12/12	Virginia		Н	W	66-52
12/15	Alcorn St.		Н	W	101-55
12/19	Miss. Valley St.		Н	W	91-71
12/23	Alabama @ LR		N	W	80-55
12/30	@Maryland		Α	L	88-61
1/2	Coastal Carolina (@ LR	N	W	81-59
1/6	Texas*		Н	W	91-62
1/9	TCU*		Н	W	96-53
1/13	@SMU*		Α	W	85-83 (OT)
1/16	@Texas A&M*		Α	L	74-67
1/20	Baylor*		Н	W	70-62
1/27	@Rice*		Α	W	80-61
1/30	Houston*		Н	W	71-62
2/3	Texas Tech*		Н	W	69-48
2/6	@Texas*		Α	L	79-72
2/10	@TCU*		Α	W	63-61
2/13	SMU*		Н	L	73-63
2/17	Texas A&M*		Н	W	79-58
2/20	@Baylor*		Α	L	58-57

YEAR - BY - YEAR RESULTS



The Razorbacks celebrate winning the 1989 Southwest Conference Tournament Championship.

2 27	Rice*	Н	W	112-87				
3/3	@Houston*	Α	L	82-77				
3/6	@Texas Tech*	Α	W	75-65				
	SWC Tournament ◆ Dallas, Texas							
3/11	Texas A&M	N	W	76-64				
3/12	Baylor	N	L	74-73				
	NCAA Southeast Regional	• Cincin	nati,	Ohio				
3/18	Villanova	N	L	82-74				
*Sout	*Southwest Conference games							

Lineup (most starts)

Nam	е			Pts.	Rebs.	Assts.
6-2	Sr.	G	Allie Freeman	6.2	1.9	
6-3	Sr.	G	Tim Scott	11.8	3.1	
6-6	So.	G/F	Ron Huery	13.4	4.0	2.4
6-9	So.	F/C	Mario Credit	9.8	4.7	
6-11	Sr.	C	Andrew Lang	9.3	7.3	

1988-89

25-7, 13-3 (1st)
SWC champion
SWC Tournament champion
NCAA Second Round
Final Ranking: No. 17 (AP)|No. 20 (ESPN/USA Today)
Coach: Nolan Richardson

Date	Opponent	UA/Opp F	Rank Site	W/L	Score
11/27	Rider		Н	W	98-69
11/30	@Virginia		Α	L	75-65
12/10	Maryland		Н	W	73-68
12/13	Ole Miss @ Memp	his	N	W	74-68
12/21	Texas So. @ LR		N	W	97-79
12/23	Sam Houston St.	@ LR	N	W	97-79
12/28	@Missouri	nr/11	Α	L	83-78
1/2	South Ala. @ PB		N	W	103-71
1/4	Texas Tech*		Н	W	69-62
1/7	@Texas*		Α	W	99-92
1/11	@TCU*		Α	L	51-45
1/14	SMU*		Н	W	93-73
1/16	Texas A&M*		Н	W	75-60
1/18	Florida St. @ LR	nr/14	N	L1	12-105 (OT)
1/21	@Baylor*		Α	W	88-58
1/24	Southern Utah @	PB	N	W	109-76
1/28	Rice*		Н	W	81-77

2/1	@Houston*		Α	W	88-87			
2/4	@Texas Tech*		Α	L	84-73			
2/8	Texas*		Н	W	105-82			
2/11	TCU*		Н	W	100-60			
2/15	@SMU*		Α	W	81-68			
2/18	@Texas A&M*		Α	L	82-71			
2/22	Baylor*		Н	W	89-54			
2/25	Tulsa		Н	W	118-69			
3/1	@Rice*		Α	W	83-70			
3/5	Houston*		Н	W	107-79			
	SWC Tournam	ent • Dal	las, T	exas				
3/10	Rice		N	W	108-72			
3/11	Texas A&M		N	W	94-84			
3/12	Texas		N	W	100-76			
	NCAA Midwest Reg	ional • In	diana	polis	, Ind.			
3/16	Loyola-Marymount		N	W	120-101			
3/18	Louisville	nr/12	N	L	93-84			
*Sout	*Southwest Conference games							

Lineup (most starts)

Name				Pts.	Keds.	ASSIS
6-3	Sr.	G	Keith Wilson	13.1	4.6	4.
6-2	Fr.	G	Lee Mayberry	12.9	3.2	4.
6-4	Jr.	G/F	Lenzie Howell	14.6	7.0	
6-7	So.	F	Larry Marks	6.2	4.8	
6-9	Jr.	C	Mario Credit	11.4	4.6	

1989-90 30-5, 14-2 (1st) SWC champion SWC Tournament champion NCAA Final Four Final Ranking: No. 4 (ESPN/USA Today)/No. 7 (AP)/No. 8 (UP)

Date	Opponent	UA/Opp Rank	Site	W/L	Score
11/24	Samford @ PB	9/nr	N	W	97-67
11/26	Oregon @ LR	9/nr	N	W	102-75
11/29	@South Alabama	11/nr	Α	W	105-90
12/5	Ole Miss @ PB	10/nr	N	W	90-76
12/9	U.S. International	10/nr	Н	W	166-101
12/13	Missouri	7/4	Н	L	89-88
12/18	Bethune-Cookman	7/nr	Н	W	91-61
12/23	VMI @ LR	10/nr	N	W	92-61

Coach: Nolan Richardson

12/26	Delaware St. @ LR	11/nr	N	W	117-75
12/30	@NevLas Vegas	11/12	Α	L	101-93
1/3	@Houston*	14/nr	Α	W	82-78
1/6	@Texas Tech*	14/nr	Α	W	92-75
1/10	Baylor*	12/nr	Н	W	99-84
1/13	TCU*	12/nr	Н	W	93-79
1/17	@SMU*	12/nr	Α	W	80-61
1/20	@Texas A&M*	12/nr	Α	W	100-84
1/22	Houston*	12/nr	Н	W	100-89
1/25	Texas*	6/nr	Н	W	109-100
1/27	@AlaBirmingham	6/nr	Α	W	109-95
1/31	@Rice*	3/nr	Α	W	70-66
2/4	@Texas*	3/nr	Α	W	103-96 (OT)
2/7	Texas Tech*	3/nr	Н	W	100-77
2/10	@Baylor*	3/nr	Α	L	82-77
2/14	@TCU*	8/nr	Α	L	81-79
2/17	SMU*	8/nr	Н	W	77-46
2/21	Texas A&M*	13/nr	Н	W	114-100
3/3	Rice*	12/nr	Н	W	104-80
	SWC Tournan	nent • Dall	as, T	exas	5
3/9	SMU	9/nr	N	W	84-51

3/9 SMU 9/nr N W 84-51 3/10 Baylor 9/nr N W 115-75 3/11 Houston 9/nr N W 96-84 NCAA Midwest Regional - Vacuum Tring N W 68-64 3/15 Princeton 7/nr N W 68-64 3/17 Dayton 7/nr N W 86-84

NCAA Midwest Regional ● Dallas, Texas								
3/22	North Carolina	7/nr	N	W	96-73			
3/24 Texas		7/nr N		W	88-85			
	NCAA Final	Four • Den	ver, C	olo.				
3/31	Duke	7/15	N	L	97-83			

Lineup (most starts)

*Southwest Conference games

Name	е			Pts.	Keds.	ASSIS
5-10	Jr.	G	Arlyn Bowers	5.5	1.8	
6-2	So.	G	Lee Mayberry	14.5	2.9	5.2
6-7	So.	G/F	Todd Day	19.5	5.4	
6-9	Sr.	C	Mario Credit	9.4	3.9	
6-5	Sr.	F	Lenzie Howell	13.9	5.4	

1990-91 34-4, 15-1 (1st)

34-4, 15-1 (181)

Preseason NIT Finalist

SWC champion

SWC Tournament champion

NCAA Regional Final (Elite Eight)

Final Ranking: No. 2 (AP & UPI)/No. 5 (ESPN/USA Today)

Coach: Nolan Richardson

Date	Opponent	UA/Opp Rank	Site	W/L	Score
	Dodge	Preseason N	IT		
11/14	Vanderbilt	2/nr	Н	W	107-70
11/16	Oklahoma	2/15	Н	W	110-88
	Dodge Preseas	on NIT • New	Yo	rk, N.	Y.
11/21	Duke	2/6	N	W	98-88
11/23	Arizona	2/3	N	L	89-77
11/27	Miss. College @ P	B 3/nr	N	W	96-57
12/1	Kansas St.	3/nr	Н	W	112-88
12/5	La. Tech @ LR	3/nr	N	W	114-97
12/8	@Missouri	3/nr	Α	W	95-82
12/11	South Alabama	2/nr	Н	W	101-91
12/22	@Oregon	2/nr	Α	W	71-68
12/29	Jackson St. @ LR	2/nr	N	W	126-88
12/31	Northeast La. @ P	B 2/nr	N	W	114-92
1/2	@Rice*	2/nr	Α	W	86-62
1/6	Houston*	2/nr	Н	W	95-79
1/10	Texas*	2/nr	Н	W	101-89
1/12	@Texas Tech*	2/nr	Α	W	113-86
1/15	@TCU*	2/nr	Α	W	93-73
1/19	SMU*	2/nr	Н	W	98-70
1/21	@Florida St.	2/nr	Α	W	109-92
1/23	Texas A&M*	2/nr	Н	W	113-88
1/26	@Baylor*	2/nr	Α	W	73-68
1/30	AlaBirmingham	2/nr	Н	W	104-72
2/2	Rice*	2/nr	Н	W	100-87
2 7	@Houston*	2/nr	Α	W	81-74
2/10	UNLV	2/1	Н	L	112-105
2/13	Texas Tech*	3/nr	Н	W	87-69
2/16	TCU*	3/nr	Н	W	97-61
2/20	@SMU*	3/nr	Α	W	79-70
2/23	@Texas A&M*	3/nr	Α	W	111-72
2/26	Baylor*	3/nr	Н	W	106-74
3/3	@Texas*	3/23	Α	L	99-86

Year - by - Year Results

SWC Tournament • Dallas, Texas									
3/8	Texas A&M	5/nr	N	W	108-61				
3/9	Rice	5/nr	N	W	109-80				
3/10	Texas	5/23	N	W	120-89				
	NCAA Southeast Regional • Atlanta, Ga.								
3/15	Georgia St.	2/nr	N	W	117-76				
3/17	Arizona St.	2/nr	N	W	97-90				
	NCAA Southeas	t Regional •	Charl	otte,	N.C.				
3/21	Alabama	2/19	N	W	93-70				
3/23	Kansas	2/12	N	L	93-81				
*Sout	*Southwest Conference games								

Lineup (most starts)

warm	е			PIS.	neus.	ASSIS.
5-10	Sr.	G	Arlyn Bowers	11.1	1.9	
6-2	Jr.	G	Lee Mayberry	13.2	3.4	5.5
6-8	Jr.	G/F	Todd Day	20.7	5.3	
6-8	Jr.	F/C	Isaiah Morris	7.5	4.1	
6-9	Jr.	C	Oliver Miller	15.5	7.7	

1991-92 26-8, 13-3 (1st) SEC champion NCAA Second Round Final Ranking: No. 8 (UPI)/No. 9 (AP)/No. 10 (ESPN/USA Today) Coach: Nolan Richardson

Date	Opponent	UA/Opp Rank	Site	W/L	Score				
	Maui Classic • Maui, Hawaii								
11/25	Minnesota	2/nr	N	W	92-83				
11/26	Chaminade	2/nr	N	W	99-84				
11/27	Michigan St.	2/nr	N	L	86-71				
12/2	Alabama St. @ PE	11/nr	N	W	96-80				
12/4	Bethune-Cookman	11/nr	Н	W	128-46				
12/7	Missouri	11/nr	Н	L	87-76				
12/10	@Kansas St.	19/nr	Α	W	70-59				
12/19	Montevallo @ LR	19/nr	N	W	91-70				
12/21	Arizona	19/2	Н	W	65-59				
12/23	@Tulsa	15/nr	Α	W	74-64				

12/28	Jackson St. @ LR	15/nr	N	W	89-66
12/30	@South Alabama	16/nr	Α	W	101-82
1/2	Quincy Coll. @ PB	16/nr	N	W	123-60
1/4	Auburn*	16/nr	Н	W	110-92
1/8	@Alabama*	13/16	Α	L	65-63
1/11	@LSU*	13/nr	Α	W	101-90
1/15	Mississippi St.*	12/nr	Н	W	99-78
1/18	@Ole Miss*	12/nr	Α	W	114-93
1/22	Florida*	9/nr	Н	W	75-62
1/25	@Kentucky*	9/8	Α	W	105-88
2/5	@Tennessee*	5/nr	Α	L	83-81
2/8	@Memphis	5/nr	Α	L	92-88
2/12	Vanderbilt*	11/nr	Н	W	91-71
2/15	South Carolina*	11/nr	Н	W	89-73
2/18	@Georgia*	10/nr	Α	L	87-78
2/22	Alabama*	10/14	Н	W	90-87
2/26	@Auburn*	9/nr	Α	W	82-74
2/29	@Mississippi St.*	9/nr	Α	W	84-76
3/3	LSU*	7/23	Н	W	106-92 (OT)
3/7	Ole Miss*	7/nr	Н	W	100-83
	SEC Tourname	nt • Birmii	nghan	ı, Al	a.
3/13	Georgia	6/nr	N	W	73-60
3/14	Alabama	6/17	N	L	90-89
	NCAA Midwest Re	gional • M	ilwau	kee	, Wis.
3/19	Murray St.	9/nr	N	W	80-69
3/21	Memphis	9/nr	N	L	82-80

*Southeastern Conference games

6-2	Sr.	G	Lee Mayberry	15.2	2.3	5.
6-1	Jr.	G	Shepherd	6.7	2.5	
6-9	Sr.	G/F	Todd Day	22.7	7.0	
6-9	Sr.	C	Miller	13.5	7.7	
6-8	Sr.	F	Morris	10.2	5.0	

1992-93 22-9, 10-6 (3rd) NCAA Regional Semifinal (Sweet 16) Final Ranking: No. 10 (ESPN/USA Today)/No. 12 (AP & UPI) Coach: Nolan Richardson

Date	Opponent	UA/Opp Rank	Site	W/L	Score
12/2	Memphis	nr/8	Н	W	81-76
12/3	Tennessee-Martin		Н	W	90-72
12/6	@Arizona	nr/9	Α	W	86-80
12/17	SE Mo. St. @ PB	12/nr	N	W	96-72
12/19	@Missouri	12/nr	Α	W	73-68
12/21	Jackson St. @ PB	10/nr	N	W	123-76
12/23	Tulsa	10/nr	Н	W	101-87
12/28	Coastal Carolina @	R 9/nr	N	W	93-74
12/30	Northeast La. @ L	R 9/nr	N	L	87-78
1/4	@SMU	13/nr	Α	W	72-53
1/6	Ole Miss*	13/nr	Н	W	90-78
1/9	@South Carolina*	13/nr	Α	W	86-76
1/12	Alabama*	9/nr	Н	W	74-66
1/20	@Vanderbilt*	8/19	Α	L	102-89
1/23	Auburn*	8/nr	Н	L	100-89
1/27	@Mississippi St.*	16/nr	Α	L	80-76 (OT)
1/30	Georgia*	16/nr	Н	W	97-79
2/2	@LSU*	17/nr	Α	W	91-79
2/6	@Florida*	17/nr	Α	W	74-66
2/10	Kentucky*	14/2	Н	W	101-94
2/13	@Alabama*	14/nr	Α	L	93-82
2/16	Tennessee*	13/nr	Н	L	101-91
2/20	Mississippi St.*	13/nr	Н	W	115-58
2 27	@Ole Miss*	15/nr	Α	W	85-63
3/3	LSU*	13/nr	Н	W	88-75
3/6	@Auburn*	13/nr	Α	L	81-80
	SEC Tourna	nent • Lexir	gton	, Ky.	
3/12	Georgia	14/nr	N	W	65-60
3/13	Kentucky	14/4	Α	L	92-81
	NCAA East Regio	nal • Winst	on-Sa	lem,	N.C.
3/18	Holy Cross	14/nr	N	W	94-64
3/20	St. John's	14/nr	N	W	80-74

NCAA East Regional • East Rutherford, N.J.

3/26	North Carolina	14/4	N	L	80-74
* Court	hazetara Canfaranca	gamae			

Lineup (most starts)

Nam	е			Pts.	Kebs.	Assts.
6-2	So.	G	Corey Beck	7.0	3.8	3.6
6-1	Sr.	G	Robert Shepherd	11.3	3.5	
6-9	So.	C	Dwight Stewart	6.9	3.6	
6-5	Sr.	F	Darrell Hawkins	13.3	4.5	
6-5	Fr.	F	Scotty Thurman	17.4	4.4	

31-3, 14-2 (1st) SEC champion NCAA Final Four NCAA National Champion Final Ranking: No. 1 (ESPNJUSA Today & UPI)/No. 2 (AP) Coach: Nolan Richardson

	O dd dii.	Wordin Hiloman	uoo		
Date	Opponent	UA/Opp Rank	Sito	W/I	Score
11/29	Murray St.	2/nr	Н	W	93-67
	•				
12/2	Missouri	2/nr	Н	W	120-68
12/4	Northwestern (La	.) St. 2/nr	Н	W	111-76
12/8	@Memphis	1/nr	Α	W	96-78
12/11	Delaware St.	1/nr	Н	W	123-66
12/18	Jackson St.	1/nr	Н	W	96-80
12/23	@Tulsa	1/nr	Α	W	93-91 (OT)
12/28	Texas Southern	1/nr	Н	W	129-63
1/3	SMU	1/nr	Н	W	96-70
1/5	Ole Miss*	1/nr	Н	W	87-61
1/8	@Alabama*	1/nr	Α	L	66-64
1/11	LSU*	4/nr	Н	W	84-83
1/15	@Auburn*	4/nr	Α	W	117-105
1/19	@Mississippi St.*	3/nr	Α	L	72-71
1/22	South Carolina*	3/nr	Н	W	79-53
1/29	@Tennessee*	5/nr	Α	W	65-64
2/1	Vanderbilt*	6/nr	Н	W	89-76
2/5	Montevallo	6/nr	Н	W	131-63



YEAR - BY - YEAR RESULTS



Corliss Williamson was the Most Outstanding Player of the 1994 NCAA Final Four.

Date Opponent

2/9	@Kentucky*	3/4	Α	W	90-82			
2/12	Florida*	3/20	Н	W	99-87			
2/16	Alabama*	1/nr	Н	W	102-81			
2/19	@Ole Miss*	1/nr	Α	W	90-73			
2/22	@Georgia*	1/nr	Α	W	74-65			
2/26	Auburn*	1/nr	Н	W	91-81			
3/2	@LSU*	1/nr	Α	W10	8-105 (OT)			
3/5	Mississippi St.*	1/nr	Н	W 80-62				
SEC Tournament • Memphis, Tenn.								
3/11	Georgia	1/nr	N	W	95-83			
3/12	Kentucky	1/10	N	L	90-78			
NCAA Midwest Regional • Oklahoma City, Okla.								
N	CAA Midwest Regio	nal • Ukl	ahoma	ı City,	Okla.			
N 3/18	CAA Midwest Regio No. Carolina A&T	nal • Ukl 2/nr	ahoma N	u City, W	Okla. 94-79			
	•							
3/18	No. Carolina A&T	2/nr 2/nr	N N	W	94-79 85-73			
3/18	No. Carolina A&T Georgetown	2/nr 2/nr	N N	W	94-79 85-73			
3/18 3/20	No. Carolina A&T Georgetown NCAA Midwest R	2/nr 2/nr egional •	N N Dalla:	W W s, Tex	94-79 85-73 as			
3/18 3/20 3/25	No. Carolina A&T Georgetown NCAA Midwest R Tulsa	2/nr 2/nr egional • 2/nr 2/11	N N Dalla: N N	W W s, Tex W	94-79 85-73 as 103-84			
3/18 3/20 3/25	No. Carolina A&T Georgetown NCAA Midwest R Tulsa Michigan	2/nr 2/nr egional • 2/nr 2/11	N N Dalla: N N	W W s, Tex W	94-79 85-73 as 103-84			
3/18 3/20 3/25 3/27	No. Carolina A&T Georgetown NCAA Midwest R Tulsa Michigan NCAA Final Fo	2/nr 2/nr egional • 2/nr 2/11 our • Char	N N Dallas N N	W W s, Tex W W	94-79 85-73 as 103-84 76-68			

.ineup (most	starts)

Nam	е			Pts.	Rebs.	Assts.
6-2	Jr.	G	Corey Beck	8.8	3.9	5.0
6-4	Jr.	G	Clint McDaniel	8.1	2.8	
6-9	Jr.	C	Dwight Stewart	8.0	5.0	
6-6	So.	F	Scotty Thurman	15.9	4.5	
6-7	So.	F	Corliss Williamson	20.4	7.7	

1994-95 32-7, 12-4 (T-1st West) SEC Western Division champion NCAA Final Four NCAA National Runner-up Final Ranking: No. 2 (ESPNUSA Today)|No. 6 (AP & UP)) Coach: Nolan Richardson

UA/Opp Rank Site W/L Score

				_						
	Tipoff Classic	• Springfi	eld, N	lass						
11/25	Massachusetts	1/3	N	L	104-80					
BCA Classic • Memphis, Tenn.										
11/27	Georgetown	1/14	N	W	97-79					
11/30	Jackson St.	4/nr	Н	W	103-87					
12/3	@Missouri	4/nr	A	W	94-71					
12/6	Centenary	3/nr	Н	W	121-94					
12/8	@SMU	3/nr	Α	W	78-66					
12/10	Murray St.	3/nr	Н	W	94-69					
12/21	Florida A&M	3/nr	Н	W	97-57					
12/23	Tulsa	3/nr	Н	W	82-63					
	Rainbow Class	ic • Honoli	ulu, H	awa	ii					
12/28	Oklahoma	3/nr	N	W	86-84					
12/29	Cincinnati	3/20	N	W	84-75					
12/30	lowa	3/nr	N	W	101-92					
1/4	@Ole Miss*	3/nr	Α	L	76-71					
1/7	Tennessee*	3/nr	Н	W	97-79					
1/11	Mississippi St.*	5/nr	Н	W	79-74					
1/14	@Auburn*	5/nr	Α	L	104-90					
1/18	Georgia*	9/nr	Н	W	84-82					
1/21	@South Carolina*	9/nr	Α	W	88-73					
1/24	Alabama*	9/nr	Н	L	88-70					
1/29	Kentucky*	9/5	Н	W	94-92					
1/31	LSU*	8/nr	Н	W	105-81					
2/4	@Mississippi St.*	8/nr	Α	L	83-62					
2/9	Memphis	12/nr	Н	W	88-87					
2/11	@Vanderbilt*	12/nr	Α	W	97-94 (OT)					
2/15	@Alabama*	10/18	Α	W	86-80					
2/18	Ole Miss*	10/nr	Н	W	85-70					

2/22	@LSU*	8/nr	Α	W	92-90					
2/25	Montevallo	8/nr	Н	W	122-64					
2/28	@Florida*	7/nr	Α	W	94-85					
3/4	Auburn*	7/nr	Н	W	68-66					
	SEC Tourn	ament • Atla	inta,	Ga.						
3/10	Vanderbilt	5/nr	N	W	73-72					
3/11	Alabama	5/20	N	W	69-58					
3/12	Kentucky	5/3	N	L	95-93 (OT)					
	NCAA Midwest Regional ● Austin, Texas									
3/17	Texas Southern	6/nr	N	W	79-78					
3/19	Syracuse	6/25	N	W	96-94 (OT)					
	NCAA Midwest R	legional • Ka	ınsas	City	, Mo.					
3/24	Memphis	6/nr	N	W	96-91 (OT)					
3/26	Virginia	6/13	N	W	68-61					
	NCAA Final	Four • Seatt	le, W	ash.						
4/1	North Carolina	6/4	N	W	75-68					
4/3	UCLA	6/1	N	L	89-78					
*Sout	heastern Conferenc	e games								
Lineu	p (most starts)									
			_	_						

Name			Pts.	Rebs.	Assts.				
6-2	Sr.	G	Corey Beck	7.9	4.8	5.3			
6-4	Sr.	G	Clint McDaniel	11.5	3.1				
6-9	Sr.	C	Dwight Stewart	7.3	4.7				
6-6	Jr.	F	Scotty Thurman	15.4	3.9				
6-7	Jr.	F	Corliss Williamson	19.7	7.5				
(6-8 Sr. F Elmer Martin, 1.8 ppg, 1.9 rpg, tied for fifth with									
15 s	tarts)								

20-13, 9-7 (T-2nd West) NCAA Regional Semifinal (Sweet 16) Final Ranking: No. 18 (ESPN/USA Today) Coach: Nolan Richardson

Preseason NIT
11/15 Northeast Louisiana 16/nr H W

Date Opponent

UA/Opp Rank Site W/L

75-67

11/13	IVUI (IICast Luuisialla	10/111	- 11	**	10.01
11/17	Arizona	16/19	Н	L	83-73
-	reat Eight Tournam	ent • Au	burn Hi	Ils, Mic	h.
	Michigan St.	25/nr	N	L	75-72
11/30	No. Carolina A&T		Н	W	103-49
12/2	Alcorn St.		Н	W	116-75
12/5	Missouri	nr/11	Н	W	104-93
12/9	Cincinnati	nr/17	Н	L	82-67
12/21	SMU		Н	W	73-46
12/23	Tennessee St.		Н	W	86-67
12/30	Jackson St.		Н	W	86-77
1/3	Florida*		Н	W	75-60
1/6	@Auburn*		Α	L	101-76
1/10	@Ole Miss*		Α	W	63-62
1/13	Vanderbilt*		Н	L	80-73
1/18	@Memphis	nr/9	Α	L	94-72
1/20	Mississippi St.*	nr/21	Н	W	80-68
1/23	@Alabama*		Α	W	71-63
1/27	Oral Roberts		Н	W	66-65
1/30	LSU*		Н	W	76-68
2/3	South Carolina*		Н	W	81-69
2/6	@Mississippi St.*		Α	L	78-63
2/11	@Kentucky*	nr/2	Α	L	88-73
2/14	Ole Miss*		Н	W	79-73
2/17	Auburn*		Н	W	87-77
2/21	@Tennessee*		Α	L	66-59
2/25	@Georgia*		Α	L	71-59
2/28	Alabama*		Н	L	98-89
3/2	@LSU*		Α	W	94-79
	SEC Tournamen	t • New	Orleans	s, La.	
3/8	South Carolina		N	W	80-58
3/9	Kentucky	nr/1	N	L	95-75
	NCAA East Regio	nal • Pro	videnc	e, R.I.	
3/14	Penn St.	nr/18	N	W	86-80
3/16	Marquette	nr/20	N	W	65-56
	NCAA East Reg	jional • A	tlanta,	Ga.	
3/21	Massachusetts	nr/1	N	L	79-63
*South	neastern Conference g	ames			
Lineup	(most starts)				
Name			Pts.	Rebs.	Assts.
6-2 F	r. G Pat Bradle	у	10.2	2.0	
5-11 F	r. G Kareem Re	id	12.9	3.1	6.6
6-11 J	r. C Darnell Ro	binson	12.7	7.0	

6-11 Jr. C Lee Wilson

6-8 Fr. F Derek Hood

6.3 4.4

7.5 6.1

1996-97 18-14, 8-8 (2nd West) NIT Final Four Coach: Nolan Richardson

Date	Opponent	UA/Opp Rank			Score
11/22	Jackson St.	16/nr	Н	W	124-74
11/27	@Oral Roberts	16/nr	Α	L	86-81
11/30	San Francisco	16/nr	Н	W	77-63
12/7	@Missouri	22/nr	Α	W	80-76
12/10	Troy St.	20/nr	Н	W	137-70
12/19	McNeese St.	19/nr	Н	W	95-68
12/21	Louisville	19/18	Н	L	91-88 (OT)
12/28	Southern Utah	22/nr	Н	W	92-52
1/2	Ole Miss*		Н	L	91-74
1/5	@Florida*		Α	L	75-62
1/8	@Auburn*		Α	W	56-55
1/11	LSU*		Н	W	82-57
1/15	@Alabama*		Α	W	72-68
1/18	@Cincinnati	nr/4	Α	L	92-57
1/21	Mississippi St.*		Н	W	98-64
1/26	Kentucky*	nr/3	Н	L	83-73
1/29	@Ole Miss*		Α	L	71-52
2/1	Memphis		Н	W	79-63
2/5	Tennessee*		Н	W	77-54
2/8	@Vanderbilt*		Α	L	87-83 (OT)
2/11	Auburn*		Н	W	75-42
2/15	Georgia*		Н	W	79-74
2/18	@South Carolina*	nr/9	Α	L	78-65
2/23	@Mississippi St.*		Α	L	93-77
2/26	Alabama*		Н	W	73-53
3/1	@LSU*		Α	L	66-64
	SEC Tournan	nent • Memp	his, 1	enn	-
3/7	Georgia	nr/24	N	L	65-63
		• Fayettevil	le, Aı	k.	
3/12	Northern Arizona		Н	W	101-75
3/17	Pittsburgh		Н	W	76-71
3/19	UNLV		Н		86-73
	Chase NIT Fina	al Four • Nev			
3/25	Michigan		N	L	77-62
3/27	Connecticut		N	L	74-64
*South	eastern Conferenc	e games			
Lingur	(most starts)				
Name	(most starts)		Pts.	R	ebs. Assts.

Name			Pts.	Rebs.	Assts.
6-5 Fr.	G	Glendon Alexander	9.6	2.6	
6-2 So.	G	Pat Bradley	14.4	2.3	
5-10 So.	G	Kareem Reid	9.8	2.7	5.7
6-11 Sr.	C	Lee Wilson	7.2	4.2	
6-8 So.	F	Derek Hood	9.7	8.0	

1997-98 24-9, 11-5 (2nd West) NCAA Tournament Second Round Final Ranking: No. 17 (AP)|No. 22 (ESPN/USA Today) Coach: Nolan Richardson

. .					
Date		UA/Opp Ran			
11/16	Northeastern Illinoi	is	Н	W	114-56
11/21	Jackson St.		Н	W	97-71
11/25	Oral Roberts		Н	W	81-75
	Premier Clas	ssic • Phoe	nix, A	riz.	
11/29	Fresno St.	nr/12	N	W	70-69
12/2	Bethune-Cookman	18/nr	Н	W	108-42
12/6	Missouri	18/nr	Н	W	75-46
12/9	@Louisville	15/nr	Α	W	100-83
12/18	Centenary	13/nr	Н	W	61-48
	Puerto Rico Cl	assic • Saı	ı Juai	n, P.I	R.
12/24	American UnivPR	12/nr	Α	L	64-59
12/25	Murray St.	12/nr	N	L	94-83
12/26	Saint Louis	12/nr	N	W	78-70
12/31	Alabama St.	23/nr	Н	W	103-48
1/4	LSU*	23/nr	Н	W	62-59
1/7	Mississippi St.*	22/nr	Н	W	83-70
1/10	@Memphis	22/nr	Α	W	75-72
1/14	Florida*	22/nr	Н	W	89-84
1/17	@Kentucky*	22/6	Α	L	80-77 (OT)
1/21	@Auburn*	18/nr	Α	W	79-65
1/24	Alabama*	18/nr	Н	W	77-70
1/28	@LSU*	15/nr	Α	W	85-68
1/31	@Mississippi St.*	15/nr	Α	W	76-73
2/5	Ole Miss*	14/17	Н	W	100-87
2 7	Vanderbilt*	14/nr	Н	W	93-83

Year - by - Year Results

2/10	@Georgia*	12/nr	Α	L	86-70					
2/14	@Tennessee*	12/nr	Α	L	74-71					
2/18	South Carolina*	16/13	Н	W	96-88					
2/21	Auburn*	16/nr	Н	W	107-83					
2/25	@Ole Miss*	12/13	Α	L	81-65					
2/28	@Alabama*	12/nr	Α	L	65-63					
SEC Tournament • Atlanta, Ga.										
3/6	Tennessee	16/nr	N	W	102-96					
3/7	Kentucky	16/7	N	L	99-74					
	NCAA West R	egional • B	oise,	ldaho						
3/12	Nebraska	17/nr	N	W	74-65					
3/14	Utah	17/7	N	L	75-69					
*Southeastern Conference games										

Lineup ((most	starts)
----------	-------	---------

Date Opponent

Nam	е			Pts.	Rebs.	Assts.
6-2	Jr.	G	Pat Bradley	14.8	2.7	
5-10	Jr.	G	Kareem Reid	11.9	2.1	5.2
6-9	Sr.	F	Nick Davis	10.4	9.8	
6-8	Jr.	F	Derek Hood	8.4	6.1	
6-7	Sr.	F	Landis Williams	7.4	3.3	

23-11, 9-7 (2nd West) NCAA Tournament Second Round Final Ranking: No. 17 (AP)/No. 25 (ESPN/USA Today) Coach: Nolan Richardson

UA/Opp Rank Site W/L Score

Duto	оррононс от	ijopp iidi	iii Oito	••,-	00010						
11/15	Jackson St.	19/nr	Н	W	83-72						
11/17	Alabama St.	19/nr	Н	W	73-43						
Top of the World Classic • Fairbanks, Alaska											
11/20	Virginia	19/nr	N	W	85-83						
11/21	New Mexico St.	19/nr	N	W	66-60						
11/22	Villanova	19/nr	N	L	76-63						
11/28	Northeast Louisiana	21/nr	Н	W	92-70						
12/5	@Oklahoma	19/nr	Α	L	87-57						
12/7	Western Carolina	19/nr	Н	W	90-54						
12/16	Southeastern La.	20/nr	Н	W	95-57						
12/19	Memphis	20/nr	Н	W	99-74						
12/23	@Wake Forest	19/nr	Α	W	75-59						
12/30	North Texas	20/nr	Н	W	100-77						
1/2	@LSU*	20/nr	Α	W	80-75						
1/6	@Auburn*	18/14	Α	L	83-66						
1/9	Ole Miss*	18/nr	Н	L	76-65						
1/13	@Mississippi St.*	24/nr	Α	W	61-59						
1/16	Georgia*	24/nr	Н	W	82-79						
1/20	Alabama*	22/nr	Н	L	67-60						
1/23	Providence	22/nr	Н	W	118-79						
1/27	LSU*	21/nr	Н	W	86-64						
1/30	@Ole Miss*	21/nr	Α	L	89-81						
2/2	Tennessee*	23/nr	Н	W	69-52						
2/6	@Vanderbilt*	23/nr	Α	L	73-69						
2/10	@South Carolina*		Α	W	72-66						
2/13	Mississippi St.*		Н	W	82-62						
2/16	@Florida*	nr/23	Α	L	74-61						
2/20	Kentucky*	nr/6	Н	W	74-70						
2/24	Auburn*	nr/2	Н	W	104-88						
2/27	@Alabama*		Α	L	84-79						
	SEC Tournam	ent • At	lanta,	Ga.							
3/5	Florida	22/21	N	W	75-74						
3/6	Mississippi St.	22/nr	N	W	84-79 (OT)						

Lineup (most starts)

Kentucky

*Southeastern Conference games

3/7

3/11 Siena

3/13 lowa

Name			Pts.	Rebs.	Assts.		
6-2 Sr.	G	Pat Bradley	14.1	2.5			
5-11 Sr.	G	Kareem Reid	10.4	2.5			
6-5 Jr.	G	Chris Walker	7.1	3.9			
6-8 Sr.	F	Derek Hood	12.4	10.3			
6-8 Fr.	F	Chris Jefferies	7.7	3.9			
(7-0 So. C Jason Jennings, 4.3 ppg, 2.7 rpg, tied for fifth							
with 17 starts)							

22/14

17/21

NCAA West Regional • Denver, Colo. 17/nr N W

N L

76-63

94-80

82-72

19-15, 7-9 (3rd West) SEC Tournament champion NCAA Tournament First Round Coach: Nolan Richardson

Date	Opponent	UA/Opp Rank	Site	W/L	. Scor							
11/22	Texas-Arlington		Н	W	102-95 (01							
Big Island Invitational ● Hilo, Hawaii												
11/26	Mercer		N	W	71-5							
11/27	lowa St.		N	L	77-7							
11/28	Santa Clara		N	W	79-6							
12/4	Jackson St.		Н	W	98-6							
12/7	Oklahoma		Н	L	66-5							
12/15	UT-Pan American	@ NLR	N	W	70-5							
12/18	Mercer		Н	W	85-6							
12/20	Wake Forest	nr/25	Н	L	70-6							
12/23	@Providence		Α	L	87-8							
12/28	Alcorn St.		Н	W	102-5							
12/30	Centenary @ NLR		N	W	73-5							
1/3	@Memphis		Α	L	76-7							
1/5	Ole Miss*		Н	W	71-6							
1/8	South Carolina*		Н	L	76-6							
1/12	@Georgia*		Α	W	74-5							
1/19	@Alabama*		Α	L	73-6							
1/22	Mississippi St.*		Н	W	83-7							
1/26	@LSU*		Α	L	96-7							
2/2	@Ole Miss*		Α	L	87-8							
2/5	@Auburn*	nr/10	Α	L	73-5							
2/9	Alabama*		Н	W	81-6							
2/12	@Mississippi St.*		Α	W	87-8							
2/15	Florida*	nr/11	Н	L	80-7							
2/19	LSU*	nr/16	Н	L	78-6							
2/23	Vanderbilt*	nr/24	Н	W	78-6							
2/26	@Kentucky*	nr/18	Α	L	60-5							
3/1	@Tennessee*	nr/11	Α	L	73-6							
3/5	Auburn*	nr/19	Н	W	64-5							

SEC Tournament • Atlanta, Ga.						
3/9	Georgia		N	W	71-64	
3/10	Kentucky	nr/16	N	W	86-72	
3/11	LSU	nr/10	N	W	69-67	
3/12	Auburn		N	W	75-67	
	NCAA South R	egional • Na	shvill	e, Ten	n.	
3/17	Miami (Fla.)	nr/23	N	L	75-71	
*Southeastern Conference games						

Lineup (most starts)

Nam	е			Pts.	Rebs.	Assts.
6-1	So.	G	Brandon Dean	8.5	2.0	
6-4	So.	G	Teddy Gipson	8.7	2.5	
6-5	Sr.	G	Chris Walker	10.8	4.5	
6-8	Fr.	G/F	Joe Johnson	16.0	5.7	2.2
6-7	Fr.	F	Alonzo Lane		7.9	4.1
(6-8	Fr. F	Carl E	Baker, 4.4 ppg, 4.2 r	pg, tied for	fifth wi	th
1/1 0	tarte					

20-11, 10-6 (2nd West) NCAA Tournament First Round

	Odden.	Wordin Tillonia	1430		
Date	Opponent	UA/Opp Rank	c Site	W/L	Score
John T	hompson Foundation				
11/17	Tennessee St.	15/nr	Н	W	90-68
11/18	Southern Miss.	15/nr	Н	L	63-54
11/22	Jackson St.	24/nr	Н	W	107-78
11/25	Louisiana-Monroe	24/nr	Н	W	99-59
11/28	Centenary	25/nr	Н	W	88-57
12/2	Memphis	25/nr	Н	W	74-68
12/5	North Texas	21/nr	Н	W	97-77
12/9	Oklahoma St.+	21/nr	N	L	74-73
12/20	Northwestern (La.	.) St.25/nr	Н	W	115-47
12/23	@Oklahoma	25/18	Α	L	88-79 (OT)
12/30	Grambling St.		Н	W	121-66
1/2	MdEastern Shore	е	Н	W	100-40

1/6	@Mississippi St.*		Α	L	87-73	
1/10	Ole Miss*	nr/20	Н	L	53-48	
1/13	@Vanderbilt*		Α	L	81-64	
1/17	Auburn*		Н	W	82-72	
1/20	Alabama*	nr/15	Н	W	87-58	
1/27	@LSU*		Α	W	59-52	
1/31	@Ole Miss*		Α	L	84-73	
2/3	Mississippi St.*		Н	W	83-72	
2/7	Tennessee*	nr/10	Н	W	82-77 (OT)	
2/10	@Florida*	nr/8	Α	L	73-63	
2/14	@Auburn*		Α	L	71-63	
2/17	LSU*		Н	W	87-70	
2/20	@South Carolina*		Α	W	69-67	
2/25	Kentucky*	nr/13	Н	W	82-78	
2/28	@Alabama*	nr/20	Α	W	66-63	
3/3	Georgia*		Н	W	82-67	
	SEC Tourname	nt • Nash	ville,	Tenr	1.	
3/9	LSU		N	W	77-72	
3/10	Kentucky	nr/15	N	L	87-78	
	NCAA West Re	gional • E	loise,	ldah	0	
3/15	Georgetown	nr/21	N	L	63-61	
+ at Tulsa, Okla. *Southeastern Conference games						

Lineup (most starts)

Nam	е			Pts.	Kebs.	Assts.
6-4	Jr.	G	Teddy Gipson	8.1	2.1	
6-2	Jr.	G	Jannero Pargo	12.3	2.1	
6-8	So.	G/F	Joe Johnson	14.2	6.4	2.6
6-8	So.	F	Carl Baker		5.2	4.0
6-9	So.	F	Larry Satchell		3.7	3.5

14-15, 6-10 (4th West) Coach: Nolan Richardson#

Date	Opponent U	A/Opp Rani	k Site	W/L	Score
	Pres	eason NIT			
11/12	Maine		Н	W	64-47
11/16	Wake Forest		Н	L	76-71
11/18	Oral Roberts		Н	W	71-57
11/28	@Tulsa		Α	W	79-75
11/30	Oklahoma		Н	L	69-54
12/4	Southwest Texas S	t.	Н	W	90-68
12/8	Illinois @ Chicago	nr/5	N	L	94-91
12/10	UNC-Greensboro		Н	W	89-74
12/20	TennChattanooga		Н	W	98-84
12/22	Oklahoma St. @ NL	R nr/6	N	L	85-76
12/29	Elon		Н	W	96-52
1/2	@Memphis		Α	W	90-73
1/5	@Auburn*		Α	W	83-77
1/8	Mississippi St.*	nr/22	Н	W	75-64
1/13	@LSU*		Α	L	75-69
1/16	South Carolina*		Н	L	62-60
1/19	Ole Miss*		Н	L	70-64
1/23	!@Georgia*	nr/15	Α	L	81-67
1/26	Florida*	nr/5	Н	W	94-92 (OT)
1/30	@Alabama*	nr/7	Α	L	109-94
2/2	Auburn*		Н	W	62-60
2/9	@Ole Miss*		Α	L	79-67
2/13	@Tennessee*		Α	L	64-53
2/16	LSU*		Н	L	67-63
2/20	Alabama*	nr/5	Н	W	67-59
2/23	@Kentucky*	nr/12	Α	L	71-58
2 27	@Mississippi St.*		Α	L	89-83
3/2	Vanderbilt*#		Н	W	81-67
	SEC Tournar	nent • Atla	anta,	Ga.	
3/7	Tennessee#		N	L	68-61

*Southeastern Conference games

#Mike Anderson went 1-1 as interim head coach !Georgia victory vacated by the NCAA

Lineup (most starts)

Nam	е			Pts.	Rebs.	Assts.
6-1	Sr.	G	Brandon Dean	12.2	2.9	
6-2	Sr.	G	Jannero Pargo	16.6	2.4	3.3
6-4	Sr.	G	Teddy Gipson	7.6	1.8	
6-5	Fr.	G	J.J. Sullinger	9.4	3.0	
6-8	Jr.	F	Dionisio Gomez	5.1	5.0	
(6-9	Jr. F	Larry	Satchell, 2.8 ppg, 2.8	3 rpg, tied	for fifth	with
12 starts)						



Joe Johnson set a school record for freshmen when he averaged 16.0 points per game his first year.

9-19, 4-12 (T5th West)

Year - by - Year Results

	Coac	ch: Stan Hea	ath		
Date	Opponent	UA/Opp Rani	k Site	W/L	Score
11/22	Jackson St.		Н	W	81-44
11/26	@Oral Roberts		Α	L	76-64
11/30	Tulsa	nr/22	Н	L	61-60
12/3	Troy St.		Н	L	74-66
12/7	Illinois @ NLR	nr/25	N	L	62-58
12/10	Louisiana Tech		Н	W	72-60
12/18	Sam Houston St.		Н	W	78-67
12/21	Southwest Texas	St.	Н	W	70-60
12/28	Centenary		Н	W	75-51
12/30	@Oklahoma St.		Α	L	71-45
1/2	Memphis		Н	L	72-67
1/8	@Alabama*	nr/4	Α	L	61-51
1/11	Auburn*		Н	L	52-37
1/18	!Georgia*	nr/20	Н	L	81-64
1/22	LSU*		Н	W	73-65
1/25	@Ole Miss*		Α	L	73-54
2/1	@Florida*	nr/4	Α	L	77-66
2/5	Alabama*	nr/22	Н	W	81-70
2/8	@Mississippi St.*	nr/23	Α	L	84-54
2/12	Tennessee*		Н	L	70-62
2/15	@South Carolina*	,	Α	L	72-65
2/19	Kentucky*	nr/2	Н	L	66-50
2/22	@LSU*		Α	L	75-56
2/26	@Vanderbilt*		Α	W	60-50
3/1	Mississippi St.*	nr/20	Н	W	53-51
3/5	@Auburn*		Α	L	69-54
3/8	Ole Miss*		Н	L	64-54
	SEC Tournam	ient • New (Orlear	ıs, La.	
3/13	LSU		N	L	85-56
*South	neastern Conferenc	e games			

Lineup (most starts)

!Georgia victory vacated by the NCAA

Nam	ie			Pts.	Kebs.	ASSTS.
6-1	Fr.	G	Eric Ferguson	10.9	3.1	3.3
6-4	Fr.	G/F	Jonathon Modica	11.5	4.5	
6-8	Sr.	F	Carl Baker	3.3	4.1	
6-7	Sr.	F	Alonzo Lane	4.0	2.9	
6-8	Sr.	F	Dionisio Gomez	8.3	6.6	

2003-04 12-16, 4-12 (6th West) Coach: Stan Heath

Date	Opponent	UA/Opp Ran			Score
11/21	Nicholls St.		Н	W	89-60
11/25	Grambling St.		Н	W	64-46
11/29	Jacksonville @ NL	.R	N	W	85-65
12/3	Oral Roberts		Н	W	77-71
12/6	Illinois @ Chicago	nr/11	N	L	84-61
12/9	Southeast Missou	ri St.	Н	W	78-68
12/17	Louisiana Tech		Н	W	68-56
12/20	Oklahoma St.		Н	L	73-58
12/22	Western Carolina		Н	L	62-59 (OT)
12/30	@Tulsa		Α	W	81-74
1/3	North Texas		Н	W	96-61
1/6	LSU*		Н	L	66-55
1/10	@Mississippi St.*	nr/22	Α	L	80-62
1/14	@Alabama*		Α	L	81-65
1/17	Ole Miss*		Н	W	86-78
1/21	@Auburn*		Α	L	70-63
1/24	Vanderbilt*	nr/22	Н	W	70-62
1/31	@Georgia*		Α	L	71-50
2/4	Auburn*		Н	W	74-52
2/7	@LSU*		Α	L	65-52
2/11	@Tennessee*		Α	L	69-65
2/14	Mississippi St.*	nr/6	Н	L	77-70
2/18	@Kentucky*	nr/9	Α	L	73-56
2/21	South Carolina*	nr/25	Н	W	82-66
2/28	Florida*		Н	L	73-68
3/3	Alabama*		Н	L	72-68 (OT)
3/6	@Ole Miss*		Α	L	55-45
	SEC Tourna	ament • Atl	anta,	Ga.	
3/11	South Carolina		N	L	91-81
*South	eastern Conference	e games			

Lineup (most starts)							
Nam	е		Pts.	Rebs.	Assts.		
6-1	So.	G	Eric Ferguson	8.1	2.6	2.8	
6-7	Fr.	G/F	Ronnie Brewer	12.2	5.5	3.4	
6-4	So.	F	Jonathon Modica	16.5	4.5		
6-8	Sr.	F	Billy Pharis	5.5	2.9		
6-5	Fr.	F	Olu Famutimi	7.0	3.5		

2004-05 18-12, 6-10 (4th West) Coach: Stan Heath

Date	Opponent				
P	aradise Jam • St.	Thomas, U.S	S. Vi	gin I	slands
11/19	Winthrop		N	W	72-49
11/21	Troy		N	W	89-54
11/22	Eastern Michigan		N	W	82-64
11/27	Gardner Webb		Н	W	79-63
11/30	Tulsa		Н	W	85-73
12/4	Illinois @ NLR	nr/3	N	L	72-60
12/7	@Missouri		Α	W	62-52
12/16	Tennessee St.		Н	W	96-68
12/18	Prairie View A&M		Н	W	102-50
12/20			Н	W	83-54
12/23	Hartford		Н	W	87-55
12/29	Jacksonville St.		Н	W	73-67
12/31	Louisiana-Monroe		Н	W	85-43
1/5	Ole Miss*		Н	W	69-46
1/8	@Florida*		Α	L	82-74
1/11	Alabama*	nr/21	Н	L	64-61
1/15	@Mississippi St.*	nr/11	Α	L	80-55
1/19	@LSU*		Α	L	66-63 (OT)
1/22	Auburn*		Н	W	95-59
1/29	Kentucky*	nr/6	Н	L	68-67
2/2	@South Carolina*		Α	L	64-52
2/5	@Ole Miss*		Α	W	66-65
2/9	Georgia*		Н	W	62-47
2/12	LSU*		Н	W	65-62
2/16	@Alabama*	nr/16	Α	L	72-63
2/19	@Vanderbilt*		Α	L	79-65
2/26	Tennessee*		Н	W	70-68
3/1	Mississippi St.*		Н	L	57-55
3/5	@Auburn		Α	L	77-64
	SEC Tourna	ament – Atla	nta,	Ga.	
3/10	Tennessee		N	L	65-46
*South	eastern Conference	e games			

Lineup (most starts)

Nam	е			Pts.	Kebs.	Assts
6-1	Jr.	G	Eric Ferguson	8.8	2.7	4.3
6-7	So.	G	Ronnie Brewer	16.2	4.8	3.4
7-0	Fr.	C	Steven Hill	2.3	2.3	1.8 bll
6-7	Fr.	F	Charles Thomas	5.5	2.7	
6-5	So.	F	Olu Famutimi	9.4	4.2	

2005-06 22-10, 10-6 (T-2nd West) NCAA Tournament First Round Coach: Stan Heath

Date	Opponent	UA/Opp Ran	l Cita	WII	Score
11/18	Portland St.	ом/орр пап	H	W	107-69
11/10					107-08
	Maui Invitat				
11/21	Connecticut	nr/3	N	L	77-68
11/22	Kansas		N	W	65-64
11/23	Maryland	nr/23	N	L	75-62
11/26	Radford		Н	W	75-55
11/30	Southern Miss		Н	W	77-35
12/2	Missouri		Н	W	66-63
12/6	Texas St.		Н	W	73-67
12/15	Missouri St.		Н	W	79-75
12/17	Rice @ NLR		N	W	80-61
12/21	Texas Tech @ Dall	as	N	W	78-65
12/30	Texas-Pan America	an	Н	W	66-38
1/1	Western Illinois		Н	W	83-54
1/7	@Mississippi St.*		Α	L	69-67
1/11	LSU*		Н	L	63-58
1/14	Vanderbilt*		Н	W	78-66
1/18	@Alabama*		Α	L	78-75 (OT)
1/21	@Auburn*		Α	W	68-52
1/25	Ole Miss*		Н	W	71-58
1/29	@Kentucky*		Α	L	78-76
214	South Carolina*		н	W	73-59

		-			
2/8	@LSU*		Α	L	78-77
2/11	Auburn*		Н	W	84-64
2/15	@Ole Miss*		Α	L	73-70
2/18	Florida*	nr/10	Н	W	85-81 (OT)
2/21	Alabama*		Н	W	65-63
2/25	@Tennessee*	nr/10	Α	W	73-69
3/1	Mississippi St.*		Н	W	80-70
3/5	@Georgia*		Α	W	74-57
	SEC Tournam	ent – Nash	ville,	Tenr	1.
3/10	Georgia		N	W	80-67
3/11	Florida	nr/16	N	L	74-71
	NCAA Oakland I	Regional –	Dallas	, Te	xas

3/17 Bucknell
*Southeastern Conference games

Line	up (m	ost :	starts)			
Nam	ie			Pts.	Rebs.	Assts.
6-5	Sr.	G	Dontell Jefferson	3.2	3.1	4.4
6-7	Jr.	G	Ronnie Brewer	18.4	4.8	3.3
6-5	Sr.	G	Jonathon Modica	16.1	4.0	
7-0	So.	C	Steven Hill	3.0	3.5	2.8 blk
6-8	So.	F	Charles Thomas	9.7	5.0	

2006-07 21-14, 7-9 (3rd West) NCAA Tournament First Round Coach: Stan Heath

Date	Opponent	UA/Opp Rani	k Sito	W/I	Score
11/10	Southeast Missou		H	W	92-52
	Stephen F. Austin		н.	w	70-59
11/10		lassic • Orla			70-33
11/23	•	100010 - 0110	N N	w	61-53 (OT)
11/24			N	w	73-64
11/26			N	w	71-64
11/30	@Missouri		A	ï	86-64
12/2	Missouri-Kansas (City	Н	w	71-61
12/5	Central Michigan	,	Н	W	75-59
12/14	Oakland		Н.	w	91-57
	Texas Tech @ NL	R	N	Ĺ	71-56
12/20			A	Ĺ	80-76
12/22	Oral Roberts		Н	W	68-56
12/30	Louisiana Tech		Н	W	80-50
1/2	Tulsa		Н	W	68-59
1/6	Alabama*	nr/8	Н	W	88-61
1/9	@Florida*	nr/2	Α	L	79-72
1/13	@Ole Miss*		Α	L	74-72
1/17	Georgia*		Н	L	67-64
1/20	LSU*	nr/16	Н	W	72-52
1/24	@South Carolina*		Α	L	66-60
1/27	@Alabama*	nr/12	Α	W	63-57
2/3	Kentucky*	nr/24	Н	L	82-74
2/7	Auburn*		Н	W	65-57
2/10	@LSU*		Α	L	71-67
2/14	@Mississippi St.*		Α	L	84-60
2/17	Ole Miss*		Н	W	83-66
2/21	@Auburn*		Α	L	67-59
2/24	Tennessee*		Н	L	83-72
2/28	Mississippi St.*		Н	W	67-58
3/3	@Vanderbilt*	nr/19	Α	W	82-67
	SEC Tourn	ament – Atla	anta,	Ga.	
3/8	South Carolina		N	W	82-52
3/9	Vanderbilt		N	W	72-71

Lineup (most starts)

3/10 Mississippi St.

3/16 Southern California

* Southeastern Conference games

3/11 Florida

Nam	е			Pts.	Rebs.	Assts.
6-0	Jr.	G	Gary Ervin	9.9	3.6	4.8
6-1	Fr.	G	Patrick Beverley	13.9	4.5	3.1
7-0	Jr.	C	Steven Hill	6.2	4.4	2.8 blk
6-8	Jr.	F	Charles Thomas	10.7	5.7	
6-6	Jr.	F	Sonny Weems	11.8	4.8	2.1

nr/6

NCAA East Regional – Spokane, Wash.

N L

N L

2007-08 23-12, 9-7 (2nd West) NCAA Tournament Second Round Coach: John Pelphrey

Date	Opponent	UA/Opp Rani	k Site	W/L	Score
11/9	Wofford	19/nr	Н	W	67-45
	Reilly Auto Parts		rto Ri	co T	ip-Off •
	Sa	ın Juan, P.R.			
11/15	Coll. of Charleston	n 18/nr	N	W	75-49
11/16	Providence	18/nr	N	L	67-51
11/18	Va. Commonweal	th 18/nr	N	W	70-60
11/24	Delaware St.		Н	W	89-67
11/28	Missouri		Н	W	94-91
12/1	Oral Roberts		Н	W	62-51
12/3	Missouri St.		Н	W	70-51
12/12	Texas-San Antoni	io	Н	W	67-42
12/15	@Oklahoma		Α	L	83-72
12/19	Northwestern St.		Н	W	90-59
12/22	Appalachian St. @	NLR	N	L	74-67
12/29	Louisiana-Monroe		Н	W	85-60
1/5	Baylor @Dallas		N	W	85-78
1/10	@Auburn*		Α	W	76-70
1/13	Alabama*		Н	W	71-67 (OT
1/16	South Carolina*		Н	L	70-66
1/19	@Georgia*		Α	L	82-69
1/26	@LSU*		Α	W	68-52
1/30	Mississippi St.*	nr/25#	Н	W	78-58
2/2	Florida*	nr/20	Н	W	80-6
2/9	Ole Miss*		Н	W	75-69
2/13	@Tennessee*	nr/4	Α	L	93-7
2/16	@Mississippi St.*		Α	L	80-74
2/20	LSU*		Н	W	87-6
2/23	@Kentucky*		Α	L	63-58
2 27	@Albama*		Α	L	59-56
3/1	Vanderbilt*	nr/18	Н	W	78-73
3/4	@Ole Miss*		Α	L	81-72
3/8	Auburn*		Н	W	77-64
	SEC Tourn	ament – Atla	anta,	Ga.	
3/14	Vanderbilt	nr/18	N	W	81-75
3/15	Tennessee	nr/4	N	W	92-91
3/16	Georgia		N	L	66-57
	NCAA Tourr	nament – Ral	leigh,	N.C.	-
3/21	Indiana	nr/24#	N	W	86-72
3/23	North Carolina	nr/1	N	L	108-77
	heastern Conferen	•			
# USA	Today/ESPN Coac	hes Poll			
Lineup	(most starts)				
Name			Pts	. R	lebs. Assts
6-2 8	o. G Stefan	Welsh	5.3	3	1.4 2.

2008-09 14-16, 2-14 (6th West) Coach: John Pelphrey

Patrick Beverley

Charles Thomas

Sonny Weems

Steven Hill

6-1 So. G

7-0 Sr. C

6-8 Sr. F

81-72

77-56

77-60

12.1

4.2

9.2 4.5

15.0 4.5 2.6

6.6 2.4

2.9 2.1 blk

Date	Opponent	UA/Opp Rank	Site	W/L	Score
11/14	Southeastern La.		Н	W	91-87 (OT)
11/20	California-Davis		Н	W	68-59
11/22	@Missouri St.		Α	L	62-57
11/26	@South Alabama		Α	W	79-77
11/29	Florida A&M		Н	W	86-61
12/3	Texas Southern		Н	W	80-61
12/10	North Carolina Ce	ntral	Н	W	98-70
	Jim Thorpe Cla	ıssic – Fayet	tevil	le, A	rk.
12/17	Austin Peay		Н	W	89-80
12/20	Stephen F. Austin		Н	W	67-51
12/27	Northwestern St.		Н	W	95-56
12/30	Oklahoma	nr/4	Н	W	96-88
1/3	North Texas @ NL	.R	N	W	86-75
1/6	Texas	nr/7	Н	W	67-61
1/10	Mississippi St.*		Н	L	70-56
1/14	@Ole Miss*		Α	L	74-65
1/17	@Florida*		Α	L	80-65
1/24	Auburn*		Н	L	73-51
1/29	Alabama*		Н	W	89-80
1/31	@LSU*		Α	L	79-69
2/4	Tennessee*		Н	L	74-72
2 7	@Mississippi St.*		Α	L	86-77

Year - by - Year Results

2/11	@Auburn*		Α	L	75-62
2/14	Kentucky*		Н	L	79-63
2/18	LSU*	nr/23	Н	L	72-69
2/21	@South Carolina		Α	L	82-78 (OT)
2/25	@Alabama*		Α	L	88-67
3/1	Georgia*		Н	W	89-67
3/4	Ole Miss*		Н	L	98-91 (OT)
3/8	@Vanderbilt*		Α	L	75-58
	SEC Tourname	nt – Tan	npa, I	la.	
3/12	Florida		N	L	73-58
* Sout	theastern Conference ga	imes			

Lineup (most starts)

wam	e			Pts.	Kebs.	ASSIS.
5-11	Fr.	G	Courtney Fortson	14.8	5.5	5.9
6-0	Fr.	G	Rotnei Clarke	12.2	1.9	
6-3	Jr.	G	Stefan Welsh	11.5	2.9	2.1
6-9	Jr.	F	Michael Washington	15.5	9.8	
6-8	Fr.	F	Michael Sanchez	5.9	4.9	

14-18, 7-9 (T3rd West) Coach: John Pelphrey

Date	Opponent	UA/Opp Rank	Site	W/L	Score
11/13	Alcorn St.		Н	W	130-68
	Hall of	Fame Showd	ase		
11/17	Louisville @ STL	nr/20	N	L	96-66
11/20	Appalachian St.		Н	W	81-72 (OT)
11/24	Morgan St.		Н	L	97-94
11/27	East Tennessee S	t.	Н	L	94-85
11/29	South Alabama		Н	L	74-61
12/2	@Oklahoma		Α	L	67-47
12/5	Mississippi Valley	St.	Н	W	91-54
12/7	Delaware St.		Н	W	71-53
12/16	Alabama St.		Н	W	76-51
12/19	Stephen F. Austin		Н	W	72-69
12/22	Missouri St.		Н	W	66-62 (OT)
12/30	Baylor @ NLR		N	L	70-47
1/2	AlaBirmingham	nr/24	Н	L	73-72
1/5	Texas	nr/2	Н	L	96-85
1/14	@Mississippi St.*		Α	L	82-80
1/16	Alabama*		Н	W	71-59

1/21	Florida*		Н	L	71-66
1/23	@Kentucky*	nr/2	Α	L	101-70
1/28	Mississippi St.*		Н	W	67-62
1/31	@Ole Miss*	nr/18	Α	W	80-73
2/3	@Georgia*		Α	W	72-68
2/6	Auburn*		Н	W	82-79 (OT)
2/10	LSU*		Н	W	87-52
2/13	@Alabama*		Α	L	73-68
2/17	South Carolina*		Н	W	92-79
2/20	@Auburn*		Α	L	92-83
2/24	@LSU*		Α	L	65-54
2/27	Vanderbilt*	nr/16	Н	L	89-72
3/3	@Tennessee*	nr/16	Α	L	80-73
3/6	Ole Miss*		Н	L	68-66
	SEC Tourna	ment – Tai	npa, F	la.	
3/11	Georgia		N	L	77-64

3/11 Georgia * Southeastern Conference games

Lineup (most starts)

wam	е			Pts.	Kebs.	ASSI
5-11	So.	G	Courtney Fortson	17.9	5.2	5
6-0	So.	G	Rotnei Clarke	15.1	2.4	
6-3	Jr.	G	Marcus Britt	3.9	2.7	
6-9	Sr.	F	Mike Washington	12.5	6.1	
6-7	Fr.	F	Marshawn Powell	14.9	6.7	

18-13, 7-9 (T3rd West) Coach: John Pelphrey

Date	Opponent	UA/Opp F	Rank	Site	W/L	Score
	Razor	back Sho	wca	se		
11/18	Grambling St.			Н	W	75-52
11/22	Florida Gulf Coast	1		Н	W	90-47
11/24	Southeast Missou	ıri St.		Н	W	66-56
11/26	AlaBirmingham (@ NLR		N	L	70-65 (OT
12/1	Oklahoma			Н	W	84-74
12/4	Troy			Н	W	75-60
12/8	Seton Hall @ Loui	s.		N	W	71-62
12/15	Mississippi Valley	St.		Н	W	87-64
12/18	Texas A&M @ Da	illas nr/25	i	N	L	71-62 (OT
12/22	Texas Southern			Н	W	67-59
12/29	North Carolina A8	kΤ		Н	W	87-59

12/31	Texas-Arlington		Н	W	87-74
1/4	@Texas	nr/12	Α	L	79-46
1/8	Tennessee*		Н	W	68-65
1/12	@LSU*		Α	L	56-53
1/15	Alabama*		Н	W	70-65
1/19	@South Carolina*		Α	L	81-74
1/22	@Florida*		Α	L	75-43
1/25	Auburn*		Н	W	73-64
1/29	@Vanderbilt*	nr/19	Α	W	89-78
2/2	Georgia*		Н	L	60-59
2/5	Ole Miss*		Н	L	69-60
2/9	@Mississippi St.*		Α	L	67-56
2/12	LSU*		Н	W	80-61
2/16	Florida A&M		Н	W	94-55
2/19	@Alabama*		Α	L	69-56
2/23	Kentucky*	nr/22	Н	W	77-76 (OT)
2/26	@Auburn *		Α	W	57-55
3/2	Mississippi St.*		Н	L	88-78
3/5	@Ole Miss*		Α	L	84-74
SEC Tournament - Tampa, Fla.					

3/10 Tennessee * Southeastern Conference games

Lineup (most starts)

Nam	е			Pts.	Rebs.	Assts.
6-0	Jr.	G	Jeff Peterson	6.3	2.2	2.4
6-0	Jr.	G	Rotnei Clarke	15.2	3.0	
6-3	Sr.	G	Marcus Britt	5.3	2.1	
6-9	Sr.	F	Delvon Johnson	9.6	7.2	
C 7	c.	Е	Marahaum Dausell	10.0	4 5	

6-U	Jr.	G	Jeff Peterson	6.3	2.2	2.4
6-0	Jr.	G	Rotnei Clarke	15.2	3.0	
6-3	Sr.	G	Marcus Britt	5.3	2.1	
6-9	Sr.	F	Delvon Johnson	9.6	7.2	
6-7	So.	F	Marshawn Powell	10.8	4.5	

<u>Legend</u>

AP - Associated Press KC - Kansas City, Mo. LR - Little Rock, Ark. M - Memphis, Tenn.

NLR - North Little Rock, Ark. NR - not ranked

PB - Pine Bluff, Ark.

UPI - United Press International (poll discontinued following

the 1996 season)

Note: Rankings reflected are from the Associated Press.



The 2008 Razorbacks earned Arkansas' 30th bid to the NCAA Tournament and advanced to the second round with a win over No. 24 Indiana.

MEDIA 2 OPPONENTS

ARKANSAS BASKETBALL



MEDIA INFORMATION

The following policies have been prepared in consideration of your needs, as well as the needs of our student-athletes, coaches and staff, in hopes of creating a positive working environment for us all. As always, we welcome your suggestions and will try to accommodate special needs.

Game Credentials

All requests for media and/or photo credentials mist be made online at www.SportsSystems.com/Arkansas. Requests should be made at least one week in advance of the game.

Credentials must be requested and will be granted on a game-by-game basis only. No multi-game or full season credentials will be issued.

Please see the media credentialing guidelines online at www. SportsSystems.com/Arkansas.

Only fully accredited personnel directly involved in the coverage of the game will be admitted. Credentials are non-transferable. The Media Relations Office reserves the right to revoke any credential: (1) used by an individual other than the one to whom it was granted; (2) any individual who refused to comply with press row and/or photographic guidelines; (3) any individual who is not an accredited member of the media; and (4) any individual under the age of 16.

Credentials will not be mailed. They must be picked up beginning two hours before tipoff at the media will call door to the right of the south entrance to Bud Walton Arena. Be prepared to present a photo identification when picking up credentials.

Media Will Call

Located on the south side of Bud Walton Arena, just right of the main ticket window. All passes are left at media will call - no credentials are mailed.

Gameday Parking

A limited number of spaces are available in the lot south of Bud Walton Arena, located at the corner of Sixth Street and Razorback Road. All requests should be made to Associate Media Relations Director Phil Pierce along with credential requests.

Media Services

The University of Arkansas has one of the top statistical crews in college basketball. Our crew has worked NCAA Tournament regional championships and conference tournaments. Media will be provided play-by-play, halftime and final box scores, and shot charts for each half.

Media Work Room

Bud Walton Arena's work room is one of the most spacious in the nation. It is located on the arena floor level, next to and adjoining the interview room. Weekly press briefings and Mike Anderson's post-game press conferences are held in the interview room. Media members can work from and file from the work room or the press seating area on the floor. Wireless Internet is available in the work room and at courtside. Please see Associate Media Relations Director Phil Pierce or a member of the Media Relations staff for login information. In addition, a minimum of eight telephones are available in the work room.

Photographers

Bud Walton Arena features two photo "wells," located on the baselines next to each team bench. Tripods are not allowed on the floor at any time during play and photographers must sit on the floor so as to not block the view of spectators. Spots in the photo wells are limited and must be requested in advance of any Arkansas contest. Photographers are not allowed to shoot from either sideline due to space limitations. Media Relations reserves the right to limit the number of strobe units used and requests to hang strobe lights at Bud Walton Arena must be made in writing one week prior to any contest. The hanging of strobe lights on game day is allowed, but must be completed prior to team shoot arounds and only with the accompaniment of a member of the Athletic Department.

Radio Broadcasts

Visiting teams may utilize the four courtesy phone lines available in Bud Walton Arena. ISDN is available. No banners are allowed to hang in front of any broadcast position.

Wireless Internet

Wireless internet logins and passwords are available for Bud Walton Arena. Please contact a member of the Arkansas Media Relations Department on game day if you have any problems logging on.

Interview Policy

Members of the media who wish to arrange interviews with Arkansas basketball student-athletes or coaches must first contact the Media Relations Office. Requests should be made at least 24 hours in advance and no player interviews will be granted the day of an event or during practice without prior arrangement. Student-athletes are instructed to not participate in phone interviews, unless they are arranged by the Media Relations Office.

The University of Arkansas Athletic Media Relations Office appreciates your interest in Razorback basketball and strives to assist you in your coverage. A list of our staff members, our address, and our telephone and fax numbers follows:

Office: 479-575-2751 Fax: 479-575-7481 Press Row: 479-575-6622

Mailing Address: UA Athletic Media Relations P.O. Box 7777 Fayetteville, AR 72702-7777 800-982-4647

Ticket Office: 479-575-5151 or

Overnight Address: University of Arkansas Athletic Media Relations 131 Barnhill Arena Fayetteville, AR 72701





Zack Higbee Dir. of Football



Jeri Thorpe Associate Director



Robby Edwards Associate Director



Chad Crunk Assistant Director



Zach Lawson Assistant Director



Derek Satterfield Assistant Director



Tyler Maland Assistant



Emily
l Robinson
t Assistant



Thomas

Assistant

7 O**n**



Mary Lynn Gibson Secretary

RAZORBACKS

SEC Weekly Teleconferences

Each Monday from early January through the beginning of March the SEC teleconference features each league head coach for seven minutes on a broadcast quality hookup. The teleconference runs from 10 a.m. to approximately 11:30 a.m. (central). Mike Anderson's time slot is from 10:49 to 10:56. Media members must obtain the teleconference access numbers from Craig Pinkerton at the SEC Media Relations Office (205-458-3010 or cpinkerton@sec.org) in order to ask questions during teleconferences.

Razorback FTP Services

The Arkansas Media Relations Office will have highlight packages and press conference video available for media to download through the Razorbacks' FTP server throughout the season. For access to the Razorback FTP server, please contact a member of the Arkansas Media Relations Office

MEDIA INFORMATION

ArkansasRazorbacks.com

The latest information on all Razorback athletics is at ArkansasRazorbacks.com - the official Web site of University of Arkansas Athletics. Game notes, previews, blogs and game stories are a few of the items included. The site also offers biographical information on Arkansas coaches and student-athletes, statistics and schedules. Fans can also access live stats of most Razorback events. RazorVision is a premium site available for a subscription fee.



RAZORBACK SPORTS PROPERTIES

The University of Arkansas Athletic Department and Razorback Sports Properties formed a partnership in the fall of 2008. As the multi-media rights-holder, Razorback Sports Properties is responsible for all Web site, broadcasts, corporate partnerships and marketing of the university's athletics program. Razorback Sports Properties brings a national presence to the overall marketing of Razorback sports.

Razorback Sports Properties exclusively produces and markets a variety of radio and television opportunities surrounding Arkansas Athletics, through the Razorback Sports Network from IMG, including all radio and television play-by-play broadcasts, Pay-Per-View broadcasts, and television and radio head coaches' shows.



Chuck Barrett is in his second season with the Razorback men's basketball team. He has worked with Arkansas for nearly 20 years as the radio personality of the baseball program and took on football duties prior to the 2007 season. The Director of Broadcasting for the Razorback Athletic Department, Barrett has been on both sides of the radio as a

talk show host and play-by-play announcer. He has called numerous moments in Arkansas history including two College World Series runs and multiple bowl game appearances.



Rick Schaeffer is in his eighth year as the analyst, but his 31st year overall. Schaeffer was not on basketball broadcasts from 2000-04, but the former Arkansas sports information director returned for the 2004-05 season.



Scott Inman is in his sixth season as the play-by-play voice for Razorback basketball on television. The co-anchor of KATV's 5, 6 and 10 p.m. newscasts, the Stuttgart native graduated from Arkansas State University in 1995.



Jimmy Dykes is in his 18th year on the television broadcast team. He serves as a college basketball analyst for ESPN. A 1985 graduate of Arkansas, he was a three-year letterman at Arkansas and a member of two Southwest Conference championship teams.



ING
sports · entertainment · media

2011-12 RSN Basketball Radio Network

171107 F) (100.0	D 4 111 4 1
KWOZ-FM	103.3	Batesville, Ark.
KTHS-AM	1480	Berryville, Ark.
KLCN-AM	910	Blytheville, Ark.
KAMD-FM	97.1	Camden, Ark.
KSAR-FM	92.3	Cherokee Village, Ark.
KBKG-FM	93.5	Corning, Ark.
KCCB-AM	1260	Corning, Ark.
KAGH-AM	800	Crossett, Ark.
KAGH-FM	104.9	Crossett, Ark.
KDQN-FM	92.1	De Queen, Ark.
KMRX-FM	96.1	El Dorado, Ark.
KAGL-FM	93.3	El Dorado, Ark.
KEZA-FM	107.9	Fayetteville, Ark.
KQSM-FM	92.1	Fayetteville, Ark.
KUOA-AM	1290	Fayetteville, Ark.
KUOA-FM	105.3	Fayetteville, Ark.
KBFC-FM	93.5	Forrest City, Ark.
KHGG-FM	103.1	Fort Smith, Ark.
KFPW-AM	1230	Fort Smith, Ark.
KWXI-AM	670	Glenwood, Ark.
KWXI-FM	98.9	Glenwood, Ark.
KHMB-FM	99.5	Hamburg, Ark.
KHOZ-AM	900	Harrison, Ark.
KHOZ-FM	102.9	Harrison, Ark.
KAWW-AM	1370	Heber Springs, Ark.
KFFA-AM	1360	Helena, Ark.
KFFA-FM	103.1	Helena, Ark.
KHPA-FM	104.9	Hope, Ark.
KKIK-FM	106.5	Horseshoe Bend, Ark.
KLAZ-FM	105.9	Hot Springs, Ark.
KEGI-FM	100.5	Jonesboro, Ark.
KABZ-FM	103.7	Little Rock, Ark.
KZHE-FM	100.5	Magnolia, Ark.
KTTG-FM	96.3	Mena, Ark.
	99.9	
KGPQ-FM		Monticello, Ark.
KVOM-FM	101.7	Morrilton, Ark.
KCTT-FM	101.7	Mountain Home, Ark.
KOMT-FM	107.5	Mountain Home, Ark.
KDYN-AM	1540	Ozark, Ark.
KDYN-FM	96.7	Ozark, Ark.
KPOC-FM	104.1	Pocahontas, Ark.
KPOC-AM	1420	Pocahontas, Ark.
KCAB-AM	980	Russellville, Ark.
KCJC-FM	102.3	Russellville, Ark.
KSMD-FM	99.1	Searcy, Ark.
KWAK-FM	105.5	Stuttgart, Ark.
KCMC-AM	740	Texarkana, Texas
KCFO-AM	970	Tulsa, Okla.
KWYN-AM	1400	Wynne, Ark.
KWYN-FM	92.5	Wynne, Ark.
IX V V I IN-LIVI	74.3	vv yiiile, Afk.

RSN Basketball Television Network

KATV (Ch. 7)	Little Rock, Ark.
KAIT (Ch. 8)	Jonesboro, Ark.
KFTA (Ch. 24)	Fayetteville, Ark.

2011-12 OPPONENTS

ALABAMA

Jan. 28 Tuscaloosa, Ala. 12:30 p.m. Feb. 23 Fayetteville 6 p.m.

 LOCATION:
 Tuscaloosa, Ala.

 ENROLLMENT:
 30,232

 NICKNAME:
 Crimson Tide

 COLORS:
 Crimson and White

 ARENA (CAPACITY):
 Coleman Coliseum

 (15,383)

STARTERS RETURNING:.....3

TOP RETURNEES:

G Trevor Releford (11.0 ppg)
F JaMychal Green (15.5 ppg)

F Tony Mitchell (15.2 ppg)

BASKETBALL SID: Ty Patton
OFFICE PHONE: 205:348-5401
EMAIL: tpatton@ia.ua.edu



AUBURN

Jan. 25Fayetteville8 p.m.Feb. 25Auburn, Ala.3 p.m.

 LOCATION:
 Auburn, Ala

 ENROLLMENT:
 25,078

 NICKNAME:
 Tigers

 COLORS:
 Burnt Orange and Navy Blue

 ARENA (CAPACITY):
 Auburn Arena

 (9 121)

HEAD COACH: _______ Tony Barbee

RECORD AT SCHOOL (YEARS): _____ 11-20 (1)

CAREER RECORD (YEARS): _____ 93-72 (5)

2010-11 RECORD: ______ 11-20

CONFERENCE RECORD (FINISH): _____ 4-12

(5th, SEC West)

POST-SEASON: _____ None

STARTERS RETURNING: ____ 4

TOP RETURNEES:

F Kenny Gabriel (10.3 ppg, 5.8 rpg) F Rob Chubb (7.6 ppg) G Josh Wallace (5.7 ppg, 3.9 apg) F Allen Payne (5.6 ppg)



CHARLOTTE

Dec. 28 Fayetteville 7 p.m.

 LOCATION:
 Charlotte, N.C

 ENROLLMENT:
 25,063

 NICKNAME:
 49ers

 COLORS:
 Green & White

 ARENA (CAPACITY):
 Halton Arena

 (9,105)

CONFERENCE RECORD (FINISH):......2-14
(13th, Atlantic 10)
POST-SEASON:.....None

F Chris Braswell (11.1 ppg, 6.9 rpg) G Javarris Barnett (8.0 ppg)

BASKETBALL SID:.....Thomas E. Whitestone
OFFICE PHONE:(704) 687-6310
EMAIL:tewhites@uncc.edu



EASTERN KENTUCKY

Dec. 20 Fayetteville 7 p.m.

 LOCATION:
 Richmond, Ky.

 ENROLLMENT:
 16,515

 NICKNAME:
 Colonels

 COLORS:
 Maroon and White

 ARENA (CAPACITY):
 McBrayer Arena

 (6,500)

HEAD COACH:......Jeff Neubauer RECORD AT SCHOOL (YEARS):... 102-86 (6) CAREER RECORD (YEARS):...... 102-86 (6)

 2010-11 RECORD:
 15-16

 CONFERENCE RECORD (FINISH):
 9-9

 (6th, Ohio Valley)

 POST-SEASON:
 None

BASKETBALL SID:.....Michael Clark

OFFICE PHONE:.....859-622-6170

EMAIL:....michael.clark@eku.edu

CONNECTICUT

Dec. 3 Hartford, Conn. 2:15 p.m.

 LOCATION:
 Storrs, Conn.

 ENROLLMENT:
 28,677

 NICKNAME:
 Huskies

 COLORS:
 Navy and White

 ARENA (CAPACITY):
 XL Center

 (16,294)

HEAD COACH:.....Jim Calhoun RECORD AT SCHOOL (YEARS):....607-230 (25) CAREER RECORD (YEARS):....855-367 (36)

STARTERS RETURNING:.....4
TOP RETURNEES:

G Jeremy Lamb (11.1 ppg) F Alex Oriakhi (9.6 ppg, 8.7 rpg) F Roscoe Smith (6.3 ppg, 5.2 rpg) F Tyler Olander (1.5 ppg)

BASKETBALL SID:......Kyle Muncy
OFFICE PHONE:.....860-486-3531
EMAIL:....kyle.muncy@uconn.edu



FLORIDA

Feb. 18 Fayetteville 5 p.m.

 LOCATION:
 Gainesville, Fla.

 ENROLLMENT:
 50,844

 NICKNAME:
 Gators

 COLORS:
 Orange and Blue

 ARENA (CAPACITY):
 Stephen C. O'Connell

 Center (12,000)

HEAD COACH:.....Billy Donovan RECORD AT SCHOOL (YEARS): 389-155(16) CAREER RECORD (YEARS): 324-175 (18)

STARTERS RETURNING: 2
TOP RETURNEES:
G Erving Walker (14.6 ppg, 3.4 apg)
G Kenny Boynton (14.2 ppg, 2.6 apg)

BASKETBALL SID: Denver Parler
OFFICE PHONE:352-375-4683, x6135
EMAIL:denverp@gators.ufl.edu





7 p.m.

2011-12 OPPONENTS

GEORGIA Feb. 8 Athens, Ga.

LOCATION:	Athens, Ga.
ENROLLMENT:	34,677
NICKNAME:	Bulldogs
COLORS:	Red and Black
ARENA (CAPACITY):	Stegeman Coliseum
	(10,523)

HEAD COACH:RECORD AT SCHOOL (YEARS	
CAREER RECORD (YEARS):	
2010-11 RECORD:	21.12
CONFERENCE RECORD (FINIS	
POST-SEASON:	·3rd, SEC East) None

STARTERS RETURNING:.....2

TOP RETURNEES:G Dustin Ware (8.0 ppg)
G Gerald Robinson (12.2 ppg)

BASKETBALL SID:	Tim Hix
OFFICE PHONE:	706-542-1621
EMAIL:	thix@sports.uga.edu

GRAMBLING ST.

_		_	
Nov. 26	Favetteville		7 p.m

, .
LOCATION: Grambling, La. ENROLLMENT: 5,161 NICKNAME: Tigers COLORS: Black and Gold ARENA (CAPACITY): Fred Hobdy Assembly Center (7,500)
HEAD COACH:Bobby Washington RECORD AT SCHOOL (YEARS): 19-42 (2) CAREER RECORD (YEARS): 19-42 (2)
2010-11 RECORD:
STARTERS RETURNING:
BASKETBALL SID:TBA

HOUSTON

Nov. 18 N. Little Rock, Ark. 7 p.m.

LOCATION:	Houston, Texas
ENROLLMENT:	38,752
NICKNAME:	Cougars
COLORS:	Scarlet & White
ARENA (CAPACITY):	Hofheinz Pavilion
	(8,479)

HEAD COACH:	James Dickey
RECORD AT SCHOOL (YEARS):	12-18(1)
CAREER RECORD (YEARS):	. 176-141(11)

2010-11 RECORD:	12-18
CONFERENCE RECORD (FINISH):	4-12
(11th, Confere	nce USA)
POST-SEASON:	None

STARTERS RETURNING:.....3 TOP RETURNEES:

G Darian Thibodeaux (8.3 pts) F Alandise Harris (9.4 pts, 5.4 rpg) F Kirk Van Slyke (6.4 pts)

BASKETBALL SID:	Jeff Conrad
OFFICE PHONE:	713-743-9410
EMAIL:	jaconrad@central.uh.edu



	Jan. 17	Lexington, Ky.	8 p.m.
;	LOCATIO	ON:	Lexington, Ky.
	ENROLL	MENT:	28,000
	NICKNA	ME.	Wildooto

ENKULLIVIEN I:	28,000
NICKNAME:	Wildcats
COLORS:	Blue and White
ARENA (CAPACITY):	Rupp Arena
	(23,500)

HEAD COACH:J	ohn Calıparı
RECORD AT SCHOOL (YEARS):	64-12 (2)
CAREER RECORD (YEARS): 4	37-150 (18)

2010-11 RECORD:	29-9
CONFERENCE RECORD (FINISH):	10-6
(2nd, SEC	C East)
POST-SEASON: NCAA Final Fou	ır (4-1)
STARTERS RETURNING:	3

TOP RETURNEES: F Terrence Jones (15.7 ppg, 8.8 rpg)

G Doron Lamb (12.3 ppg) G Darius Miller (10.9 ppg)

BASKETBALL SID:	DeWayne Peevy
	John Hayden
OFFICE PHONE:	859-227-1779
EMAIL:	. dewayne.peevy@uky.edu





LOUISIANA ST.

Jan. 14	Fayetteville	8 p.m.
Feb. 4	Baton Rouge, La.	12:30 p.m

LOCATION:	Baton Rouge, La.
ENROLLMENT:	28,771
NICKNAME:	Tigers
COLORS:	Purple and Gold
ARENA (CAPACIT	Y):Pete Maravich
	Assembly Center (13,215)

HEAD COACH:	.Trent Johnson
RECORD AT SCHOOL (YEARS	6): 49-49 (3)
CAREER RECORD (YEARS):	208-170 (12)
2010.11 RECORD:	11.21

CONFERENCE RECORD (FINISH):.....3-13

POST-SEASON:	(6th, SEC West)
STARTERS RETURNING: TOP RETURNEES:	3

G Andre Stringer (11.2 ppg) G Rolston Turner (12.3 ppg) F Malcolm White (7.6 ppg, 5.1 rpg)

BASKETBALL SID:	Kent Lowe
OFFICE PHONE:	225-578-8226
EMAIL:	clowe@lsu.edu





OFFICE PHONE:TBA

LOUISIANA TECH

Dec 22	Favetteville	7 p.m.
DU. 22	rayetteville	/ p.iii.

Dec. 22 Tayetteville	7 p.m.
LOCATION:	Ruston, La.
ENROLLMENT:	
NICKNAME:	
COLORS:	
ARENA (CAPACITY):	
7112111 (0711 71011 771111111	Center (8,000)
HEAD COACH:	Michael White
RECORD AT SCHOOL (YE	ARS):First Year
CAREER RECORD (YEARS	
2010-11 RECORD:	12-20
CONFERENCE RECORD (F	INISH):2-14
(9tl	n, Western Athletic)
POST-SEASON:	None
STARTERS RETURNING: TOP RETURNEES:	3
G Kenyor	n McNeaill (8.7 ppg)

F Romario Souza (3.7 ppg)
G Brandon Gibson (9.2 ppg, 5.1 rpg)

BASKETBALL SID:......Malcolm Butler

OFFICE PHONE:318-257-3144

..... mbutler@latech.edu





MICHIGAN

Jan. 21	Fayetteville	1 p.m.
---------	--------------	--------

LOCATION:	Ann Arbor, Mich.
ENROLLMENT:	41,924
NICKNAME:	Wolverines
COLORS:	Maize and Blue
ARENA (CAPACITY):	Crisler Arena (TBD)
HEAD COACH:	John Beilein
RECORD AT SCHOOL	(YEARS): 67-67 (4)
CAREER RECORD (YE	ARS): 618-385 (33)
2010-11 RECORD:	21-14
CONFERENCE RECOR	D (FINISH):9-9
	(T-4th, Big 10)
POST-SEASON:	ICAA Third Round (1-0)
STARTERS RETURNII	NG:4
TOP RETURNEES:	
G Tim H	ardaway Jr. (13.9 ppg)
E Jandon Ma	

G Tim Hardaway Jr. (13.9 ppg) F Jordan Morgan (9.2 ppg, 5.4 rpg) G Zack Novak (8.9 ppg, 5.8 rpg) F Evan Smotrycz (6.3 ppg)

BASKETBALL SID:	Tom Wywort
OFFICE PHONE:	734-647-1268
EMAIL:	twywo@umich.edu





2011-12 OPPONENTS

MISSISSIPPI (OLE	MISSI
WIIOOIOOIFFI	OLE	IVIIOOI

LOCATIO	N:	Oxford,
Feb. 28	Fayetteville	6 p.m.
Jan. 11	UXIOTA, MISS.	/ p.m.

LOCATION:	Oxford, Miss.
ENROLLMENT:	20,824
NICKNAME:	Rebels
COLORS: Cardinal	Red and Navy Blue
ARENA (CAPACITY):	C.M. "Tad" Smith
	Coliseum (9,061)

HEAD COACH:	Andy Kennedy
RECORD AT SCHOOL (YEA	RS): 105-64(5)
CAREER RECORD (YEARS)	: 126-77(6)
2010-11 RECORD:	20-14
CONFERENCE RECORD (FI	NISH):7-9
	(T-3rd, SEC West)
POST-SEASON:	NIT First Round
(0-1)	
STARTERS RETURNING:	3
TOP RETURNEES:	

G	Nick Williams (6.2 ppg)
F	Terrance Henry (9.7 ppg, 6.0 rpg)
F	Reginald Buckner (6.8 ppg4 rpg

BASKETBALL SID:	Joey Jones
OFFICE PHONE:	662-915-7526
EMAIL:	joeyj@olemiss.edu





MISSISSIPPI ST.

Jan. 7	Fayetteville	8 p.m.
Mar. 3	Starkville, Miss.	4 p.m.
LOCATIO)N:	Starkville, Miss.
ENROLLI	VIENT:	20,000
NICKNA	ME:	Bulldogs
COLORS	:	Maroon and White
ARENA (CAPACITY):H	umphrey Coliseum
		(10,575)
HEAD CO)ACH:	Rick Stansbury
RECORD	AT SCHOOL (YEAR	S): 272-154 (13)

CAREER RECORD (YEARS):S	ame
2010-11 RECORD: 1: CONFERENCE RECORD (FINISH):	
POST-SEASON:	
STARTERS RETURNING:TOP RETURNEES:	
G Dee Bost (15.3 ppg, 6.2	apg)

BASKETBALL SID:	Gregg Ellis
OFFICE PHONE:	662-325-3595
EMAIL:gellis@	athletics.msstate.edu

F Renardo Sidney (14.2 ppg, 7.6 rpg)



OKLAHOMA

Dec. 10 Norman, Okla. 2 p.m.

LOCATION:Norman, Okla.
ENROLLMENT: 30,092
NICKNAME: Sooners
COLORS:Crimson and Cream
ARENA (CAPACITY):Lloyd Noble Center
(12,000)
HEAD COACH:Lon Kruger
RECORD AT SCHOOL (YEARS):First Year
CAREER RECORD (YEARS): 479-304 (25)
2010-11 RECORD : 14-18
CONFERENCE RECORD (FINISH):5-11
(T-10th, Big 12)
POST-SEASON:None
STARTERS RETURNING:4
TOP RETURNEES:
G Carl Blair Jr. (7.5 ppg, 4.7 apg)
G Cameron Clark (9.3 ppg)
F Andrew Fitzgerald (12.6 ppg, 5.0 rpg)
G Steven Pledger (10.9 ppg)
PACKETRALL CID. Mike Hearly

BASKETBALL SID:	Mike Houck
OFFICE PHONE:	405-325-8227
EMAIL:	mhouck@ou.edu



MISSISSIPPI VALLEY ST.

Nov. 30 Fayet	tteville 7 p.m.
LOCATION:	Itta Bena, Miss.
ENROLLMENT:	3,767
NICKNAME:	Delta Devils
COLORS:	Forest Green and White
ARENA (CAPA)	CITY):R.W. Harrison Complex
	(6,000)

HEAD COACH:.....

RECORD AT SCHOOL (YEARS): 22-42 (2)
CAREER RECORD (YEARS): Same
2010-11 RECORD: 13-19
CONFERENCE RECORD (FINISH):12-6
(2nd, Southwestern Athletic)
POST-SEASON:None

.....Sean Woods

OP RETURNEES:	
	F Falando Jones (8.0 ppg)
F Jason	Holmes (6.9 nng 6.1 rng)

G Kevin Burwell (6.4 ppg)

BASKETBALL SID:	TBA
OFFICE PHONE:	662-254-3011
EMAIL:	sportsinfo@mvsu.edu



SAVANNAH STATE

Jan. 3 Fayetteville

LOCATION:	Savannah, Ga.
ENROLLMENT:	N/A
NICKNAME:	Tigers
COLORS:	Blue and Orange
ARENA (CAPACITY):	Tiger Arena
HEAD COACH:	Horace Broadnax
RECORD AT SCHOOL (YEA	ARS): 53-89(6)
CAREER RECORD (YEARS): 95-177 (12)
2010.11 BECORD.	12 19

CONFERENCE RECORD (FINISH):	
POST-SEASON:	None
STARTERS RETURNING:	4

G Preston Blackmon (12.5 ppg)
F Joshua Montgomery (10.3 ppg, 5.5 rpg)
G Cedric Smith (5.6 ppg)
F Jyles Smith (4.5 ppg, 7.2 rpg)

BASKETBALL S	GID:Opio Mashariki
OFFICE PHONE	:912-358-3430
EMAIL:	masharik@savannhstate.edu



OAKLAND

	Nov. 16	Fayetteville	7 p.m.
	LOCATIO)N:	Rochester, Mich.
7	ENROLLI	MENT:	19,053
3	NICKNA	ME:	Golden Grizzlies
,	COLORS	:	Black and Gold
(ARENA (CAPACITY): Ath	letics Center O'Rena

HEAD COACH:Greg Ki	amne
RECORD AT SCHOOL (YEARS):470-333	
CAREER RECORD (YEARS):	Same
2010-11 RECORD:	5-10
CONFERENCE RECORD (FINISH):	.17-1
(1st, Sur	nmit)
POST-SEASON: NCAA Second Round	(0-1)

(3,000)

TOP RETURNEES:
G Travis Bader (10.5 ppg)
F Drew Balentine (7.9 ppg, 5.6 rpg)
G Reggie Hamilton (17.6 ppg, 5.3 apg)

BASKETBALL SID: .	Scott MacDonald
OFFICE PHONE:	248-370-4008
EMAIL:	.macdona2@oakland.edu



SOUTH CAROLINA

Feb. 11 Fayetteville 12:30 p.m.

LOCATION:	Columbia, S.C.
ENROLLMENT:	29,957
NICKNAME:	Gamecocks
COLORS:	Garnet and Black
ARENA (CAPACITY):	Colonial Life Arena
	(18,000)
HEAD OO AOH	D : 11

HEAD COACH:	Darrin Horn
RECORD AT SCHOOL (YEARS):.	50-42(3)
CAREER RECORD (YEARS):	161-90(8)

2010-11 NEGUND	14-10
CONFERENCE RECORD (FINISH):	5-11
(6th, SEC	East)
POST-SEASON:	.None

STARTERS RETURNING:.....4 **TOP RETURNEES:** F Lakeem Jackson (7.8 ppg, 5.6 rpg)

G Bruce Ellington (12.8 ppg) F Malik Cooke (9.4 ppg, 6.4 rpg) G Brian Richardson (5.9 ppg)

BASKETBALL SID:	Emily Feeney
OFFICE PHONE:	803-777-7743
EMAIL:	efeeney@mailbox.sc.edu



RAZORBACKS

SOUTHEASTERN LOUISIANA

Dec. 17 Fayetteville

2 p.m.

•	•	
LOCATION:	Hammond, La.	L
ENROLLMENT:	15,414	E
NICKNAME:	Lions	N
COLORS:	Green & Gold	C
ARENA (CAPACITY):	University Center	A

(7,500)

HEAD COACH:Jim	Yarbrough
RECORD AT SCHOOL (YEARS):	96-82(6)
CAREER RECORD (YEARS): 19	3-124(11)

2010-11 RECORD:	. 15-14
CONFERENCE RECORD (FINISH):	9-7
(3rd, Southla	nd East)
POST-SEASON:	None

STARTERS RETURNING:......2 TOP RETURNEES: G Brandon Fortenberry (11.9 ppg, 4.2 apg)

G/F DeShawn P	atterson (6.3	ppg)
AAVETRALL OID		

BASKETBALL SID:	Matt Sullivan
OFFICE PHONE:	985-549-2142
EMAIL:	rsullivan@selu.edu

TENNESSEE

eb. 15 Knoxville,	Tenn.	7 p.m.
-------------------	-------	--------

LOCATION:	Knoxville, Tenn.
ENROLLMENT:	27, 523
NICKNAME:	Volunteers
COLORS:	Orange and White
ARENA (CAPACITY):	.Thompson-Boling Arena
	(21,678)

HEAD COACH:	Cuonzo Martın
RECORD AT SCHOOL (YEA	RS):First Year
CAREER RECORD (YEARS):	61-41(3)

2010-11 RECORD):	19-15
CONFERENCE RE	CORD (FINISH):	8-8
	(5th, SE	C East
DOCT CEACON.	NCAA Second Pour	nd (0 1

STARTERS RETURNING:1
TOD DETUDNICES.

 •			
G Cameron	Tatum	(8.8)	ppg

BASKETBALL SID:	Tom Satkowiak
OFFICE PHONE:	865-974-7501
EMAIL:	tomsid@utk.edu

2011-12 OPPONENTS

TEXAS SOUTHERN

Dec. 30 Fayetteville 7 p.m.

LOCATION:	Houston, Texas
ENROLLMENT:	9,500
NICKNAME:	Tigers
COLORS:	Maroon and Gray
ARENA (CAPACITY):	H&PE Arena
	(8.100)

HEAD CUACH:	I ony B. Harvey
RECORD AT SCHOOL (YEAR	RS): 43-54 (3)
CAREER RECORD (YEARS):	Same

2010-11 RECORD:	19-13
CONFERENCE RECORD (FINISH):	16-2
(1st, Southwestern At	hletic)
POST-SEASON:NIT First	Round
(0-1)	
CTARTERS RETURNING.	2

TOP RETURNEES:

G Lawrence Johnson-Danner (13.1 ppg)
F Daniel King (5.0 ppg, 5.5 rpg)
F Timothy Price (2.1 ppg)

BASKETBALL SID:	Rodney Bush
OFFICE PHONE:	713-313-7603
EMAIL:	bushrr@tsu.edu

USC-UPSTATE

Nov. 11 Fayetteville 7 p.m

LOCATION:	Spartanburg, S.C
ENROLLMENT:	5,485
NICKNAME:	Spartans
COLORS:	Green, White & Black
ARENA (CAPACITY): G.B Hodge Center
	(818)

HEAD COACH:..... Eddie Payne RECORD AT SCHOOL (YEARS):..120-146(9)

CAREER RECORD (YEARS): 380-379(26)
2010-11 RECORD:5	-25
CONFERENCE RECORD (FINISH):4	-16
(11th, Atlantic S	un)
POST-SEASON:No	one
STARTERS RETURNING:	2

TOP RETURNEES: F Torrey Craig (14.4 ppg, 7.2 rpg) F Ricardo Glenn (5.4 ppg, 5.6 rpg)

BASKETBALL SI	D:Alex Edwards
OFFICE PHONE: .	864-503-5166
EMAIL:	aedwards@uscupstate.edu



UTAH VALLEY

Nov. 22 Fayetteville 7 p.m.

LOCATION:	Orem, Utah
ENROLLMENT:	32,670
NICKNAME:	Wolverines
COLORS:	. Green, White & Gold
ARENA (CAPACITY):	UCCU Center
	(8,500)

HEAD COACH:	Dick Hunsacker
RECORD AT SCHOOL (YE	ARS): 167-97 (9)
CAREER RECORD (YEARS	3): 334-170 (17)

2010-11 RECORD: 19-11
CONFERENCE RECORD (FINISH):11-1
(1st, Great West)
POST-SEASON:None

C Ben Aird (12.0 ppg, 7.8 rpg) G Holton Hunsacker (11.1 ppg) F Geddes Robinson (8.7 ppg, 9.4 rpg)

BASKETBALL SID:	Clint Burgi
OFFICE PHONE:	801-863-8644
EMAIL:	clint.burgi@uvu.edu



VANDERBILT

Jan. 31 Fayetteville 8 p.m.

LOCATION:	Nashville, Tenn.
ENROLLMENT:	6,738
NICKNAME:	Commodores
COLORS:	Black and Gold
ARENA (CAPACITY):.	Memorial Gymnasium
	(14,316)

HEAD CUACH:	. Kevin Stallings
RECORD AT SCHOOL (YEARS):	:236-148 (12)
CAREER RECORD (YEARS):	359-211 (18)

2010-11 RECORD:	. 23-11
CONFERENCE RECORD (FINISH):	9-7
(3rd, SE	C East)

POST-SEASON:.... NCAA Second Round (0-1)

STARTERS RETURNING:.....5 TOP RETURNEES:

G John Jenkins (19.5 ppg) F Jeffery Taylor (14.7 ppg, 5.5 rpg) C Festus Ezeli (13.0 ppg, 6.3 rpg) G Brad Tinsley (10.6 ppg, 4.6 apg)

BASKETBALL SI	D:Andy Boggs
OFFICE PHONE:	615-343-1847
EMAIL:	.andy.boggs@vanderbilt.edu









THE SOUTHEASTERN CONFERENCE



Commissioner Mike Slive



Director of Media Relations Craig Pinkerton (basketball contact)



SEC Members

University of Alabama
University of Arkansas
Auburn University
University of Florida
University of Georgia
University of Kentucky
Louisiana State University
University of Mississippi
Mississippi State University
University of South Carolina
University of Tennessee
Vanderbilt University

SEC Office

2201 Richard Arrington Blvd. North Birmingham, AL 35203

Switchboard: 205-458-3000 Media Relations: 205-458-3010 Men's Basketball Contact: Craig Pinkerton

Fax: 205-458-3030

Web site: www.secsports.com

2012 SEC Tournament

March 8-11 New Orleans Arena – New Orleans, La.

Future SEC Tournament Sites

2013 - March 14-17,

Bridgestone Arena, Nashville, Tenn.

2014 - March 13-16,

The Georgia Dome, Atlanta, Ga.

2015 - March 12-15,

Bridgestone Arena, Nashville, Tenn.

POLL WORTHY

The SEC is one of just two conferences in the country to have all of its members ranked at least one week in the Associated Press top 25 (excluding pre-season polls) since 1999-2000. Simply stated, every SEC team has been a top 25 team nationally at one point in the last nine seasons.

EVERYBODY DANCE

Every team in the SEC has made at least one NCAA Tournament appearance in the last decade.

Arkansas has earned an NCAA Tournament bid in three of the last five seasons.

RECORD ATTENDANCE

More than 2.5 million fans have witnessed SEC basketball in each of the last four seasons. The SEC posted the fourth-largest attendance season attendance in league history, totaling 2,518,749 fans for games featuring SEC teams in 2009-10. A record 2,638,852 fans saw SEC basketball in 2008-09 while 2,562,073 were in attendance in 2006-07 and 2,561,545 for the 2007-08 season. Arkansas was No. 25 in national attendance average, the 17th straight season the Razorbacks have ranked among the top 25.

SEC AMONG FINAL FOUR LEADERS

In the last 19 NCAA tournaments (1993-2011), the SEC's 13 Final Four appearances are the third-most of any conference. The SEC has had a total of five different teams make the Final Four to trail only the Big Ten and Big East with seven appearances each. Arkansas is one of the five SEC programs to reach the national semifinals over that span.

NATIONAL TITLES

Throughout its history, the Southeastern Conference has captured 10 NCAA championships and four NIT titles.

SEC ACADEMIC CONSORTIUM

The SEC's Academic Consortium is housed on Arkansas' campus. It was established in April 2008 to share resources and coordinate efforts by the 12 league universities to bolster teaching, research, public service and other educational activities.

HISTORY OF THE SEC

SEC schools began athletic competition with one another more than 100 years ago as members of the Southern Intercollegiate Athletic Association. Seven institutions (Alabama, Auburn, Georgia, Georgia Tech, North Carolina, Sewanee and Vanderbilt) attended the SIAA organizational meeting of faculty representatives in Atlanta on Dec. 22, 1894.

The SIAA expanded to 19 institutions in 1895 with Central, Clemson, Cumberland, Kentucky, LSU, Mercer Mississippi State, Nashville, Southwestern Presbyterian, Tennessee, Texas and Tulane joining the fold, and by 1920 there were 30 members.

The larger schools reorganized as the Southern Conference at a meeting in Gainesville Dec. 12-13, 1920, including Alabama, Auburn, Clemson, Georgia, Georgia Tech, Kentucky, Maryland, MSU, UNC, North Carolina State, Tennessee, Virginia, Virginia Tech and Washington & Lee. In 1922, Florida, LSU, Mississippi, South Carolina, Tulane, Vanderbilt, Virginia and VMI joined while Sewanee and Duke became members in 1923 and 1928, respectively. The 13 members west and south of the Appalachian Mountains reorganized (UA, AU, UF, UG, GTU, UK, LSU, UM, MSU, Sewanee, UT, Tulane and VU) as the SEC at the Southern Conference meetings of Dec. 8-9, 1932, in Knoxville while the 10 coast members remained in the SC. Sewanee withdrew on Dec. 13, 1940, Georgia Tech on June 1, 1964, and Tulane on June 1, 1966. The league maintained that membership until Arkansas joined on Aug. 1, 1990, and South Carolina on Sept. 25, 1990.

2012 NCAA Tournament

Selection Show: March 11

First Round:

March 13-14

Univ. of Dayton Arena - Dayton, Ohio

Second & Third Rounds:

March 15 & 17

The Pit – Albuquerque, N.M. KFC Yum! Center – Louisville, Ky. Consol Energy Center – Pittsburgh, Pa. Rose Garden Arena – Portland, Ore.

March 16 & 18

Nationwide Arena – Columbus, Ohio Greensboro Coliseum – Greensboro, N.C. Bridgestone Arena – Nashville, Tenn. CenturyLink Center – Omaha, Neb.

Future NCAA Final Four Dates & Sites

2013 April 6 & 8 Georgia Dome – Atlanta, Ga. 2014 April 5 & 7 Cowboys Stadium – Dallas, Texas 2015 April 4 & 6 Lucas Oil Stadium – Indianapolis, Ind.

Regionals:

March 22 & 24

TD Garden – Boston, Mass. US Airways Center – Phoenix, Ariz. March 23 & 25

Georgia Dome – Atlanta, Ga. Edward Jones Dome – St. Louis, Mo.

Final Four:

March 31 & April 2

Louisiana Superdome - New Orleans, La.



ALL - TIME SEC LEADERS

Arkansas joined the Southeastern Conferene in 1991-92 and was a member of the Southwest Conference from 1924-1991.

Arkansas' SEC Championships

2000 Tournament

1995 Western Division

1994 Overall, Western Division

1993 Western Division

1992 Overall, Western Division



Ronnie Brewer led the SEC in steals in 2006 with 2.6. In SEC play only, he was the league's top scorer with 18.8 points.

Arkansas' Individual SEC Leaders

Rebounding – Michael Washington, 2009 (9.8); Derek Hood, 1999 (8.0); Nick Davis, 1998 (9.8); Derek Hood, 1997 (8.0)

Field Goal Percentage – Derek Hood, 1999 (.565, 173-306)

Three-Point Field Goal Percentage – Scotty Thurman, 1995 (.427, 102-239); Rotnei Clarke, 2010 (.427, 100-234)

Three-Point Field Goals Per Game – Jannero Pargo, 2002 (3.28); Pat Bradley, 1999 (2.7); Pat Bradley, 1998 (2.8); Pat Bradley, 1997 (3.1)

Assists – Kareem Reid, 1997 (5.7)

Assist-to-Turnover Ratio – Blake Eddins, 2003 (5.0)

Steals – Ronnie Brewer, 2006 (2.6); Robert Shepherd, 1993 (2.8)

Arkansas' SEC Team Leaders

Scoring Offense – 1998 (82.3), 1995 (87.6), 1994 (93.4), 1992 (89.8)

Scoring Margin – 1994 (+17.9), 1992 (+12.9) Field Goal Percentage Defense – 2001 (.404, 712-1763)

Field Goal Percentage Differential – 1994 (+8.6, .488/.402)

Three-Point Field Goal Percentage – 1995 (.394, 361-917)

Three-Point Field Goals Per Game – 2001 (8.8), 2000 (8.6), 1997 (8.6), 1995 (9.3)

Three-Point Field Goal Defense – 2005 (.309, 162-524), 1994 (.296, 217-732)

Free-Throw Percentage – 1992 (.741, 604-815) Turnover Margin – 2002 (+5.41), 2001 (+7.0), 2000 (+6.7), 1998 (+5.8), 1994

(+5.4), 1993 (+7.4) **Rebounding** – 1994 (41.6), 2003 (38.0)

Offensive Rebounds – 2003 (14.54) Steals – 2002 (10.55), 2001 (11.8), 2000 (11.2), 1998 (10.8), 1995 (11.4), 1993

(11.4), 1992 (10.5)

Blocked Shots – 2005 (5.20)

Arkansas' SEC Records Individual Game:

Three-Point Field Goals Made – 13, Rotnei Clarke vs. Alcorn St. (11/13/09) (17 attempts)

Three-Point Field Goal Attempts – 22, Pat Bradley vs. North Texas (12/30/98) (made 10); Al Dillard vs. Delaware St. (12/11/93) (made 12)

Season:

Steals – 102, Clint McDaniel (1995)

Career:

Consecutive Games with at Least One Three-Point Field Goal Made – 60, Pat Bradley (1996-98)

Team Game:

Assists – 40 vs. Troy St. (12/10/96) **Free Throws Made** – 48 vs. Ole Miss (1/17/04) (53 attempts)

Blocked Shots – 18 vs. Missouri (12/5/95)

Three-Point Field Goals – 21 vs. Troy State (12/10/96) (37 attempts)

Three-Point Field Goal Attempts – 54 vs. North Texas (12/30/99) (19 made)

Team Season:

Points Scored – 3,416 (1995)

Three-Point Goals Made – 361 (1995) (917 attempts) (NCAA record)

Three-Point Field Goal Attempts – 917 (1995) (361 made)



Nick Davis led the SEC in rebounding in 1998 with 9.8 boards per game, one of three times a Razorback has led the league.



Michael Washington led the league in rebounding as a junior in 2009 (9.8).

THE SOUTHEASTERN CONFERENCE TOURNAMENT

Arkansas in the SEC Tournament

1992 (Birmingham, Ala.) Arkansas 73. Georgia 60 Alabama 90, Arkansas 89 (semifinals)

1993 (Lexington, Ky.) Arkansas 65, Georgia 60 Kentucky 92, Arkansas 82 (semifinals)

1994 (Memphis, Tenn.) Arkansas 95, Georgia 83 Kentucky 90, Arkansas 78 (semifinals)

1995 (Atlanta, Ga.) Arkansas 73, Vanderbilt 72 Arkansas 69, Alabama 58 Kentucky 95, Arkansas 94 (OT) (finals)

1996 (New Orleans, La.) Arkansas 80, South Carolina 58 Kentucky 95. Arkansas 75 (semifinals)

1997 (Memphis, Tenn.) Georgia 65, Arkansas 63 (quarterfinals)

1998 (Atlanta, Ga.) Arkansas 102, Tennessee 96 (finals) Kentucky 99, Arkansas 74 (semifinals)

1999 (Atlanta, Ga.) Arkansas 75, Florida 74 Arkansas 84, Miss. St. 79 (OT) (finals) Kentucky 76, Arkansas 63 (finals)

2000 (Atlanta, Ga.) Arkansas 71, Georgia 64 Arkansas 86, Kentucky 72 Arkansas 69, LSU 67 Arkansas 75. Auburn 67 (finals)

2001 (Nashville, Tenn.) Arkansas 77, LSU 72 Kentucky 87, Arkansas 78 (semifinals)

2002 (Atlanta, Ga.) Tennessee 68. Arkansas 61 (first round)

2003 (New Orleans, La.) LSU 85, Arkansas 56 (first round)

2004 (Atlanta, Ga.) South Carolina 91, Arkansas 81 (first round)

2005 (Atlanta, Ga.) Tennessee 65, Arkansas 46 (first round)

2006 (Atlanta, Ga.) Arkansas 80, Georgia 67 Florida 74. Arkansas 71 (quarterfinals)

2007 (Atlanta, Ga.) Arkansas 82, South Carolina 52 Arkansas 72. Vanderbilt 71 Arkansas 81, Mississippi St. 72 Florida 77, Arkansas 56

2008 (Atlanta, Ga.) Arkansas 81, Vanderbilt 75 Arkansas 92, Tennessee 91 Georgia 66, Arkansas 57

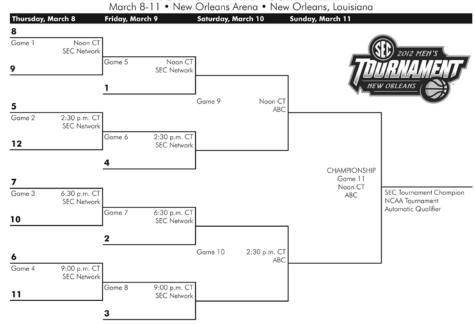
2009 (Tampa, Fla.) Florida 73, Arkansas 58

2010 (Nashville, Tenn.) Georgia 77, Arkansas 64

2011 (Atlanta, Ga.) Tennessee 74, Arkansas 68

CONFERENCE SOUTHEASTERN

MEN'S BASKETBALL TOURNAMENT





The 2012 SEC Men's Basketball Tournament will be held at New Orleans Arena in New Orleans, La.

Arkansas' Record Against the Field in the SEC Tournament

Opponent	Record	Last Meeting_
Alabama	1-1	1995, Arkansas W 69-58 (semifinals)
Auburn	1-0	2000, Arkansas W 75-67 (finals)
Florida	1-3	2007, Florida L 73-58 (1st)
Georgia	5-3	2010, Georgia W 77-64 (1st)
Kentucky	1-7	2001, Kentucky W 87-78 (semifinals)
LSU	2-1	2003, LSU W 85-56 (1st)
Ole Miss	0-0	NA
Mississippi St.	2-0	2007, Arkansas W 81-72 (semifinals)
South Carolina	2-1	2007, Arkansas W 82-52 (1st)
Tennessee	2-3	2011, Tennessee L 74-68 (1st)
Vanderbilt	3-0	2008, Arkansas W 81-75 (quarters)

Arkansas' Record By Round

	Record	Appearances
First Round:	3-7	9 (2000, 2002-07, 2009-11)
Quarterfinals:	11-2	12 (1992-2001, 2006-07-08)
Semifinals:	5-6	10 (1992-96, 1998-2001, '07-08)
Finals:	1-4	4 (1995, '99, 2000, '07-08)

SEC To	urnam	ent F	Recor	ds							
Team	Years	Won	Lost	Pct.	Titles	Team	Years	Won	Lost	Pct.	Titles
Kentucky	48	117	22	.842	27	South Carolina	19	16	20	.444	0
Alabama	50	59	45	.567	6	Georgia	50	39	49	.443	2
Tennessee	50	60	47	.561	4	Vanderbilt	49	32	49	.395	1
Arkansas	19	20	19	.513	1	Auburn	48	27	48	.360	1
LSU	51	43	51	.457	1	Mississippi St.	50	27	48	.360	3
Florida	45	35	43	.449	3	Ole Miss	48	24	48	.333	1

THE UNIVERSITY



The U of A boasts one of the most unique features and traditions found on any college or university campus: Senior Walk, a nearly three-mile stretch of concrete sidewalks criss-crossing campus into which the names of every U of A graduate is engraved. More than 140,000 names currently appear, grouped alphabetically by year of graduation. Senior Walk epitomizes the university's emphasis on "putting students first," a philosophy captured in its tag line, "the YOU of A."

The U of A features distinctive architecture, including its signature building, Old Main, finished in 1875. As the original administrative facility, the iconic building now houses the J. William Fulbright College of Arts and Sciences. The college is named in honor of former U of A President (and, later, U.S. Senator) J. William Fulbright, who helped create the prestigious international scholarship and fellowship programs that bear his name. The U of A's distinctive Fulbright Peace Fountain, designed by architect Fay Jones, recognizes its namesake's role in promoting peaceful resolution of world conflicts.

Academically, the U of A is organized into ten schools and colleges: the Dale Bumpers College of Agricultural, Food and Life Sciences; the College of Education and Health Professions; the College of Engineering; the J. William Fulbright College of Arts and Sciences; and the Sam M. Walton College of Business. The university also features the Fay Jones School of Architecture, the Graduate School, the Honors College, the School of Law and the Global Campus, which provides academic outreach and programs to more than 15,000 learners a year.

The U of A's total annual operating budget for FY2011 is \$528 million. Tuition and fee revenues make up the largest source of revenues, followed by an annual state appropriation. Almost 77 percent of all full-time undergraduate students receive some form of financial aid. U of A undergraduate tuition rates were ranked 38th lowest in the nation among land-grant universities, in keeping with the university's emphasis on keeping itself accessible and affordable.

COLLEGES AND SCHOOLS

Honors College - http://honorscollege.uark.edu/

Dale Bumpers College of Agricultural, Food and Life Sciences - http://bumperscollege.uark.edu/

Fay Jones School of Architecture - http://architecture.uark.edu/

J. William Fulbright College of Arts and Sciences http://fulbright.uark.edu/

Sam M. Walton College of Business - http://waltoncollege.uark.edu/

College of Education and Health Professions - http://coehp.uark.edu/

College of Engineering - http://www.engr.uark.edu/home/

Global Campus - http://globalcampus.uark.edu/

Graduate School - http://grad.uark.edu/

School of Law - http://law.uark.edu/

In September 2010, the U of A enrolled a record 21,406 students. The student body consisted of students from all 50 states and more than 100 countries. More than 300 student organizations also exist on campus. There are plenty of things to do on- and off-campus. The HPER Center, the university's state-of-the-art recreational facility, offers a great place to climb, swim, run, lift weights, do aerobics and yoga, or play basketball. Cultural and recreational options include attending lectures, readings, and theatrical performances, shopping opportunities, and listening to live music on nearby Dickson Street.

In 2009, University Chancellor G. David Gearhart presented a long-range strategic plan that was formally endorsed by the elected leaders of the faculty, staff, and student body. The plan emphasizes a commitment to "students first," and outlines goals and strategies to ensure that all students receive the resources and support they need to achieve their academic goals. The plan also emphasizes the U of A's commitment to transparency and accountability to the people of Arkansas in its operation.

More information about the U of A may be found at www.uark.edu.

SENIOR WALK

The University of Arkansas is proud to be the last university in the nation maintaining what once was a common tradition of etching its graduates' names into the campus sidewalks. The 100,000th graduate's name went down in cement during the 1990s. The names on Senior Walk stretch over three miles of campus sidewalks.

The story of Senior Walk is a perfect example of how the University of Arkansas brings its commitment to the past together with innovations for the future. When the costs involved in hand-etching names into concrete forced numerous other universities to give up, the University of Arkansas turned to its physical plant and engineering school grads to create a one-of-a-kind computerized sandblasting machine -- the SandHog. Each summer, the SandHog roars across the front lawn of Old Main, etching the names of graduates into sidewalks.





Founded in 1871, The University of Arkansas is the flagship institution of the University of Arkansas System. Located in Fayetteville in Arkansas' northwest corner, the U of A is the state's foremost partner and resource for education and economic development.

The U of A offers 213 baccalaureate, master's, doctoral, professional and specialist degree programs. In keeping with its status as Arkansas' land-grant university, the U of A has a 140-year-old mandate to educate, to conduct basic and applied research, and to extend knowledge and resources to the people of Arkansas and beyond through public engagement and service. The Carnegie Foundation for the Advancement of Teaching recently classified the U of A as a national research university with a very high level of research activity, based on the number of doctoral degrees awarded, research grants received, and other factors. The U of A is the only Arkansas institution with such a ranking, and is among just 108 institutions in the United States (out of 4,633) to have received that classification.

The U of A has enormous influence over Arkansans' social, cultural, and recreational life, especially the widespread passion for the university's athletics teams, the Arkansas Razorbacks. The U of A's location in northwest Arkansas is viewed as one of the univer-

sity's strongest attributes. Fayetteville is widely recognized as one of the best college communities in the U.S. The city's Dickson Street district abuts the U of A campus and features scores of restaurants, shops, and entertainment venues. Northwest Arkansas is a vibrant economic region with a national reputation for its high quality of life.

Three of the U.S.'s largest corporations have their world headquarters in the region: Tyson Foods, J.B. Hunt Transportation, and the world's largest retailer, Walmart Corp. Because of their presence, many other corporations have established primary or secondary headquarters in Northwest Arkansas. Their close proximity to the U of A campus, along with their executives' and employees' active involvement in university life, offers students and faculty exceptional opportunities for research partnerships, internships, and post-graduation employment.

OLD MAIN


One of the original buildings on Arkansas' campus, Old Main symbolizes the strong connection to the past and the focus upon the future which come together in the present at the University of Arkansas. Completed in 1875, Old Main stood the test of time until the mid-1980s when age and modern building codes threatened to send it to the wrecking ball as had happened to its sister building at the University of Illinois. A major fund-raising campaign by alumni totally renovated Old Main. Reopening in 1992, the building maintains the feel of a Victorianera building with high ceilings and elaborate wooden trim. Just below the surface of the period hardwood floors, Old Main is hard-wired to the internet and built to last well into its second century.

Even with renovation, Old Main remained unfinished until 2005. One of the gifts during the Campaign for the Twenty-First Century specified the installation of a clock, originally planned for the blank faces of the south tower.

As mentioned, Old Main was built from shared plans with its counterpart on the Illinois campus, with one important difference. The north tower of Arkansas' Old Main is taller than the south tower. Legend says this was symbolic of the Civil War as the lead engineer was a northern veteran.

IMPORTANT LINKS FOR FUTURE RAZORBACKS

- -Arkansas Razorbacks.com -- the official site of the Razorback Athletic Department
- -http://www.uark.edu -- the official site of the University of Arkansas
- -http://admissions.uark.edu the official site of the Arkansas Admissions Office
- -http://finaid.uark.edu the official site of the Arkansas Financial Aid Office
- -http://www.uark.edu/home/visitor.php welcome visitors
- -http://www.uark.edu/home/11374.php about Fayetteville /Northwest Arkansas
- -http://parking.uark.edu/ where to park
- -http://www.uark.edu/ua/bookstor/ the bookstore
- -http://www.arkansasalumni.org/traditions/index.php Arkansas traditions
- -http://www.uark.edu/home/11028.php campus life
- -http://newswire.uark.edu/ today's news on campus



CHANCELLOR DR. G. DAVID GEARHART

Dr. G. David Gearhart became the chancellor of the University of Arkansas on July 1, 2008, following 10 years of service to the university as vice chancellor for university advancement. Previously he was senior vice president of Penn State University, during which time he was named a Fulbright Scholar, studying at Oxford University in Oxford, England.

His Bachelor of Arts degree is from Westminster College in Missouri. Both his law degree and his doctor of education degree are from the University of Arkansas. He is a native of Fayetteville.

Prior to being appointed chancellor, Dr. Gearhart oversaw the Campaign for the Twenty-First Century, the most successful capital campaign in Arkansas history, which raised more than \$1 billion for academic programs.



As chancellor, Dr. Gearhart instituted the first tuition freeze in 24 years and implemented a \$220 million campus building renovation and refurbishment plan, as well as a campus-wide energy savings plan. He has also undertaken a renewed emphasis on the arts on campus, including the establishment of the "All Steinway Campus."

Dr. Gearhart has additionally implemented a major cost savings program that has already resulted in over \$29.4 million in cost reduction and savings to the flagship campus. Campus enrollment has also grown by nearly 4,000 students in the past three years to almost 22,000 students. At the same time, diversity in the student body has increased significantly.

He and his wife of more than 35 years, Jane, have two children and two grandchildren.

Faculty Athletic Representative Dr. Sharon Hunt

Chancellor G. David Gearhart appointed Dr. Sharon Hunt to be the faculty athletics representative (FAR) for the University of Arkansas in August 2010.

Dr. Hunt is the first woman and non-lawyer to hold the post. Dr. Hunt has been on the University of Arkansas faculty for 21 years and has served as head of the recently renamed Department of Health, Human Performance and Recreation in the College of Education and Health Professions for that entire time except for the 2000-01 academic year, when she served as interim dean of the college. On June 30, 2011 Dr. Hunt stepped down as Department Head and returned to the faculty at the rank of Professor giving her more time to devote to the FAR position.

A high school athlete, Hunt's involvement with collegiate athletics dates back to her own college days at the University of Arkansas when she played extramural sports with the women's basketball and tennis teams prior to the enactment of Title IX.

After receiving her bachelor's and master's degrees in physical education from the university, she went on to earn a doctor of education degree from the University of Georgia, where she taught a variety of sportactivity courses as a graduate assistant. Upon the completion of her doctoral degree, she joined the faculty of the University of Kentucky for 13 years, where she taught both undergraduate and graduate courses and served as the graduate coordinator for the Department of Health, Physical Education and Recreation. In 1990, she and her family returned to Fayetteville.



The FAR's responsibilities lie in three broad areas: academic integrity within the athletics program, student-athlete well-being, and institutional control of the athletics program. Dr. Hunt is involved in the student-athlete advisory council on campus and chairs the Academic Credential Review Committee and Athletic's Academic Integrity Committee, and serves as an ex-officio member of the Faculty Athletics Committee. In addition, she travels to represent the University of Arkansas at various SEC and NCAA meetings.

Dr. Hunt was instrumental in establishing the graduate athletic training education program in the College of Education and Health Professions, and she has worked closely with athletics on that program. The athletics department provides support to students in the athletic training education program in the form of a stipend, books and travel to the Arkansas Athletic Trainers' Association annual meeting. Two endowed scholarships for athletic training students in honor of longtime Razorback trainers Dean Weber and the late Bill Ferrell were established through the athletics department.

Dr. Hunt has been married to David Hunt since 1973, and they have an adult son and daughter as well as a grandson.

VICE CHANCELLOR FOR INTERCOLLEGIATE ATHLETICS & DIRECTOR OF ATHLETICS JEFF LONG

Entering his fourth full year as Vice Chancellor and Director of Athletics, Jeff Long has guided the University of Arkansas' Department of Intercollegiate Athletics through a period of unprecedented transition while revitalizing a tradition-rich athletics program encompassing 19 sports and more than 460 student-athletes.

Long leads a comprehensive athletics program uniformly committed to the development of student-athletes academically, athletically and socially. A part of Chancellor G. David Gearhart's Executive Committee, Long is helping to chart the course for the future of higher education at the University of Arkansas while integrating Razorback Athletics into the campus community. In each of the past two years, Razorback Athletics has made a \$1 million gift to support the university's academic mission bringing the department's support of the greater university community to nearly \$4 million.

In Long's tenure, Arkansas has captured eight conference championships and advanced to 53 post-season competitions, including the school's first Bowl Championship Series appearance in football, while drawing more than a million fans annually to campus to cheer on the Razorbacks. In 2010-11, Arkansas finished in the top 25 of the NACDA Sports Directors Cup for the third time in the past four years, marking the first time in school history that has been accomplished.

In the classroom, the Razorbacks continue to set new standards including posting a student-athlete grade point average exceeding 3.0 for an unprecedented third consecutive year. Arkansas exceeds the national APR multi-year rate by more than 10 points in 18 sports and has seen a steady rise in graduation success rates.

Student-athlete development has also been a priority including the establishment of the Razorback Leadership Academy, the first of its kind in the Southeastern Conference. In the community, Razorback student-athletes are more active than ever volunteering more than 3,300 hours of time for more than 80 agencies, organizations and schools.

Long was selected to replace legendary athletic director and former Razorback football coach Frank Broyles and even before he officially took the reins on Jan. 1, 2008, Arkansas announced that it would combine its previously independent men's and women's athletic programs into one combined athletic program. Long adeptly blended the men's and women's athletic departments into one unified department and established a new administrative structure.

He has recruited some of the nation's most successful coaches to Arkansas including head football coach Bobby Petrino and head men's basketball coach Mike Anderson. He also signed head baseball coach Dave Van Horn to a long-term deal to remain in Fayetteville. In fact, Arkansas is one of only four schools in the nation to boast coaches who have made a BCS bowl game, the Elite Eight and the College World Series.

Long has also worked tirelessly to maintain long-time relationships and to forge new relationships for the benefit of the Razorback program including extending Arkansas' relationship with War Memorial Stadium and helping re-establish the Razorbacks' presence in Texas, partnering with former Razorback Jerry Jones to develop the Southwest Classic, a 10-year football series with Texas A&M played at the spectacular Cowboys Stadium.



The Longs: (l-r): Stephanie, Christina, Jeff and Fanny.

As economic indicators were beginning to point toward challenging economic times, Long signed Arkansas to a deal with IMG College to form Razorback Sports Properties that guarantees the Razorback program \$73 million during the course of the decade-long agreement. Long also negotiated an extensive all sports apparel and footwear agreement with NIKE, Inc. that will outfit all 19 Razorback sports programs through the 2014-15 season.

Working alongside the Razorback Foundation leadership team, the athletic department recently launched the "Answer the Call" campaign to help meet the growing financial needs of fielding a nationally competitive all sports program. More than 2,600 new members have

joined the Razorback Foundation while helping generate much needed support for Razorback student-athletes.

A number of athletic facilities have also seen a transformation with Bud Walton Arena undergoing extensive renovations, including replacement of the lower seating bowl and the addition of courtside seating, ribbon boards and a courtside club room. In the spring of 2009, a new synthetic playing surface was installed at Donald W. Reynolds Razorback Stadium.

With an eye towards the future, Long commissioned a master plan to assess the future facility needs of the program. Construction of a new football center is already underway with a targeted completion date in 2013.

A veteran administrator with a track record of the highest commitment to the concept of "student-athlete," Long has had more than two decades experience in athletic administration at the Division I level including at the University of Pittsburgh, University of Oklahoma, University of Michigan, Virginia Tech University, Eastern Kentucky University and Rice University. Long also understands the coach's perspective from time spent in coaching staff positions at Duke University, University of Michigan and North Carolina State University.

His experience as an athletic director and administrator in America's most prestigious conferences – the Big 12, Big Ten, Big East, Atlantic Coast and now SEC - gives Long a uniquely informed perspective on intercollegiate athletics. During his career, Long has served in five of the six Bowl Championship Series leagues.

On the forefront of NCAA governance, Long has served on the NCAA Management Council, the NCAA's Sports Wagering Task Force and as a member of the Executive Committee of the Division I-A Athletic Directors' Association. Long currently serves on the NCAA Championships\Sports Management Cabinet.

Prior to assuming his current roles at Arkansas, Long served for four years as the athletic director at the University of Pittsburgh. Long redefined Pitt athletics, most notably through the "Quest for Excellence" campaign that raised nearly \$34 million to enhance the student-athlete experience. During his tenure the Panthers' were selected as the No. 17 overall program in the nation in the December 2006 Sports Illustrated on Campus' All-Sport Rankings.

Before arriving at Pitt, Long was senior associate athletic director at Oklahoma for two and a half years overseeing external affairs for the Sooners. In addition, Long was the primary administrator for the Sooners' highly successful football and men's basketball programs, along with sport supervision of baseball, wrestling and both golf teams.

Long's first appointment as a director of athletics was at Eastern Kentucky where he served for two and a half years. Prior to Eastern, Long had a brief stay with Virginia Tech as an associate athletics director.

He began his career in college athletic administration at Michigan, hired by legendary coach and athletics director, the late Bo Schembechler. During his seasons with the Wolverines, Long was promoted through a series of posts to the position of associate athletics director.

A former two-sport athlete at Ohio Wesleyan, Long earned seven varsity letters for the Bishops in football and baseball before completing his degree in economics in 1982. He started his post-graduate career in athletics working on head coach Tom Reed's staff as a graduate assistant football coach at the cradle of coaches, Miami University of Ohio. Long earned his master's in education at Miami in 1983, moving on to football staff positions at Rice, Duke and N.C. State prior to joining Michigan.

An Ohio native from Kettering, Long is married to the former Fanny Gellrich of Ann Arbor, Mich. The Longs have two daughters, Stephanie and Christina.



ARKANSAS SENIOR STAFF



BEV LEWISAsso. Vice Chancellor & Executive Associate AD

Bev Lewis has served the University of Arkansas and its Razorback athletic programs for more than three decades.

The former women's athletic director prior to the department merger in 2007-08, Lewis now serves as the associate vice chancellor and executive associate athletic director for administration and sport programs. Lewis is also the coordinator of a five-member sport administrator group that provides day-today administrative support for each of Arkansas' 19 sports. Lewis is the sport administrator for men's and women's cross country, men's and women's track and field, men's and women's golf, gymnas-tics, softball and volleyball. In addition, Lewis is the primary administrator working with the Razorbacks' strength and conditioning units and athletic training and sports medicine program as well as overseeing the media relations and new media divisions. She also serves as a liaison to the faculty senate and the faculty athletic committee, and coordinates the department's NCAA certification, Title IX compliance and strategic planning. Lewis was elected to the 2011-12 Southeastern Conference Executive Committee assisting the league office in a leadership role.

The largest portion of her service to the university was her 19-year tenure as the Director of Women's Athletics. As a result of her strong emphasis on the classroom, Razorback female student-athletes received numerous academic honors including national academic All-American of the year, team academic national titles and the university's first two SEC/H. Boyd McWhorter Scholar-Athletes of the Year.

Her leadership was also a part of the success of the university's Campaign for the Twenty-First Century. Lewis directed Women's Athletics to over \$11.5 million in direct support for women's teams. During the campaign, Lewis received one of her greatest personal honors as Bob and Marilyn Bogle requested that Arkansas' \$6 million facility be named the Bev Lewis Center for Women's Athletics.

In 1998, she was voted into the University Of Arkansas Hall Of Honor by the university's letterwinners in recognition of her contributions both as a coach and an administrator.

and an administrator.
Lewis served collegiate athletics at the highest level as an administrator, first with the NCAA Championship Cabinet and recently on the NCAA Management Council. Prior to assuming the duties of AD, Lewis was women's cross country and track coach. Her Arkansas coaching milestones included the first women's squad to achieve a national ranking and the first conference championship team with the 1988 Southwest Conference Cross Country Championships

try Championships.
Lewis earned her bachelor's degree from Central Michigan in 1979 and followed it with her master's from Purdue prior to her arrival at Arkansas in 1981.

Her husband, Harley, is the former athletic director at the University of Montana, former assistant director of championships with the NCAA, and former



MATT TRANTHAM Senior Associate AD for Internal Operations

Overseeing Razorback facilities, event management and equipment operations, Matt Trantham joined the University of Arkansas in 2008 as the senior associate athletic director for internal operations.

Supervising several major projects in his first year with the Razorbacks, Trantham guided the \$2.5 million renovation of Bud Walton Arena and the \$1.3 million restoration of synthetic playing surface at Donald W. Reynolds Razorback stadium in 2008-09.

This year, he is overseeing the Master Plan currently underway for all athletic facilities. One of the first projects within the master plan is scheduled to begin in the 2011-12 academic year with the expansion of the football practice facilities including meeting rooms, academic center and offices.

Prior to joining Arkansas, Trantham began his career with the University of Oklahoma in July 1999 as the promotions director for the athletic department where he worked with all 20 of OU's teams. He was named assistant athletic director for event management in 2004 and was promoted to associate athletic director in 2006.

In his role as associate AD for event management, Trantham oversaw more than 500 events a year. coordinated the efforts of more than 1,500 event staff members and was responsible for activities within 13 athletic facilities. He also served as OU's liaison with all postseason events including both Big 12 and NCAA championship competitions. Prior to joining the Sooners, Trantham spent five seasons in professional sports in Washington, D.C. Trantham earned his bachelor's of science degree in business management from Centenary College in 1990 and a master's degree in sports management from the United States Sports Academy in 1998.

Trantham and wife Kristen are parents of two sons, Will and Davis; and two daughters, Morgan and Paige.



JON FAGG

Senior Associate AD for Compliance and Student-Athlete Services

Jon Fagg joined the University of Arkansas as a senior associate athletic director for compliance and student-athlete services in the summer of 2008, overseeing all aspects of compliance and academics. He serves as a member of the senior management group for the Razorbacks.

Fagg supervises NCAA and Southeastern Conference rules compliance and education. He reports directly to the vice chancellor and director of athletics, and has an informational reporting relationship on compliance issues with the university's Office of the General Counsel

In addition to compliance, Fagg also supervises the studentathlete services department which advises and offers support to more than 450 Razorback student-athletes.

Fagg joined the Razorback staff after spending the past seven years at North Carolina State. Hired in March 2001, he served four and half years as an assistant athletics director for compliance before being promoted to associate athletics director for compliance in the fall of 2005.

While with the Wolfpack, Fagg's responsibilities included coordinating all aspects of the NCAA compliance program, including rules education for intercollegiate staff and related university personnel, and advisement, education and interpretations regarding NCAA rules and regulations.

Prior to his tenure at North Carolina State, Fagg spent three years as the assistant athletics director for compliance at Fresno State. He also served one year as director of compliance for the Big South Conference.

His first athletics administrative experience came at Mars Hill College where he handled compliance duties as well as serving as an assistant coach for the football team for three seasons. His coaching experience also includes a stint as an assistant coach at Davidson from February 1992 to June 1993 and as a GA coach at his alma mater, the University of Arizona, from January 1991 to February 1992.

Fagg and his wife Amanda have three children: Jon Madison and twins, Reed and Ellie.



CHRIS WYRICK

Senior Associate AD for Development

Chris Wyrick joined the University of Arkansas in May 2008 and returns to the Athletic Department as a senior associate athletic director for development after spending the past year leading the highly successful Razorback Seat Value Plan (RSVP) as part of the Answer the Call Campaign for the Razorback Foundation. Wyrick's duties for Razorback Athletics include leading the capital gifts and major gift fund-raising efforts to support of the department's facilities master plan. He will continue to be the primary contact between Razorback Athletics and the Razorback Foundation. He also oversees the Razorback Ticket Office and serves as the liaison with Associated Student Government.

Prior to spending the past year assisting the Razorback Foundation, Wyrick served as the senior associate athletic director for external affairs, which included oversight for marketing and promotions, collegiate licensing program, media relations, multi-media partners and the athletic department web site. He also worked with the associate athletic director for finance and business in supervision of the Razorback Ticket Office while also serving as the sport administrator for men's basketball and men's and women's golf at Arkansas

In 2010, Wyrick served as the executive director of RSVP, or Razorback Seat Value Plan, working with the department to develop a plan that aligned fans' seat locations with their Razorback Foundation donor classifications. The year-long effort, which generated more than 2,600 members, encouraged fans to "Answer the Call" giving them the opportunity to select their football seat location.

A native of Greensboro, N.C., Wyrick joined Arkansas after two years at South Carolina where he was associate athletics director for development. Prior to USC, he spent six years at Vanderbilt as an administrator.

A 1992 graduate of North Carolina State with a degree in political science, Wyrick and his wife Merrily have two daughters, Caroline and Caitlin.

ARKANSAS SENIOR STAFF



CLAYTON HAMILTON

Associate AD Chief Financial Officer

Clayton Hamilton joined the Razorbacks in January 2010, assuming the role of Chief Financial Officer with oversight of the department's financial affairs, business operations, and human resources. Hamilton has over 15 years of financial management experience, including stops at Colorado, Florida State, the Dallas Cowboys, and the Cleveland Cavaliers. He is an active member of

the College Athletic Business Management Association, having most recently served as president in 2009, and has served on various NCAA strategic task forces. He is also a past recipient of the College Athletic Business Manager of the Year Award. A native of Arkansas, Hamilton graduated from the University of Arkansas in 1994 with a bachelor's degree in accounting. He obtained a master's degree in sports management from the US Sports Academy in 1997, and his CPA certification from the State of Arkansas in 1998. Hamilton and his wife Stephanie have two children, Lauren and Caylee.



MELISSA HARWOOD-ROM

Associate AD for Student-Athlete **Academic Support and Achievement**

Serving as the lead coordinator for academic support for all 19 Razorback sports, Melissa Harwood-Rom brings over 20 years of experience at Arkansas. Joining the university in 1989 after working with football and men's basketball at Washington State, she developed the former women's athletics department academic system

before being named to oversee all teams in the summer of 2008. She and university professor Curt Rom have two children, Zoe and Clio.



CHRIS POHL

Associate AD for Events

A former championships director for the NCAA, Chris Pohl joined Arkansas in 2002 to manage marketing and promotion for the women's sports after 11 years at the NCAA. Pohl moved into event management in 2008 and oversees the event management department which coordinates all home and postseason events for the Razorbacks. Her primary sport responsibilities include football, men's and women's basketball and

swimming and diving. A 1981 graduate of Central Michigan and basketball letterwinner, she earned her master's in 1984 from Penn State.



BRIAN PRACHT

Associate AD for Marketing

Brian Pracht joined the Razorbacks in July 2010, with more than 15 years of collegiate marketing and promotions experience working at Wichita State, Long Beach State and the Southland Conference. His responsibilities at Arkansas include overseeing marketing, promotions, ticket sales, licensing, in addition to serving as the staff liaison with International Sports Properties (IMG

College) and Razorback Sports Properties (RSP).

Pracht graduated in 1994 with a bachelor's degree in business administration from Emporia State in Kansas. He and his wife Amy have two daughters, Caroline and Lily.



TRACEY STEHLIK

Associate AD for Compliance

Starting her 28th year with the University of Arkansas, Tracey Stehlik serves as associate athletic director for compliance. In addition, Stehlik serves as the sport administrator for women's basketball, swimming and diving and men's and women's tennis. She began her career as an assistant women's basketball coach and was a part of

the staff that won the only women's hoops conference championships at Arkansas. Stehlik worked in a variety of administrative roles since leaving the court including compliance and game management. She and husband Wayne have two daughters, Mollie and Maggie.



KEVIN TRAINOR

Associate AD for Public Relations

Starting his 17th season at Arkansas, Kevin Trainor is in his fourth year as associate athletic director and his second as the department's Public Relations Director. He also serves as a sports administrator for baseball. Trainor was a nearly 20year veteran in the media relations office before assuming his current role. A university graduate in journalism in 1994, he earned his master's at

Arkansas in 2005. Trainor and his wife, the former Ruth Whitehead, are the parents of two daughters, Emma and Ellie.



JUSTIN MALAND

Assistant AD for Facilities

Justin Maland joined the Razorbacks in 1999 and is beginning his fifth year as an assistant AD for facilities in 2011. A Harrison, Ark., native and former college student-athlete, Maland oversees all competition and practice venues, offices and facility expansion for the Razorbacks. He is currently working on the Razorbacks' master plan for facilities which includes upcoming additions for football.

Maland earned his master's in sports management from Arkansas in 2001. He is married to the former Sarah Parnell, and the Malands are the parents of two children, Macy and Jack.



ERIC A. WOOD

Assistant AD for Student-Athlete Development

Eric A. Wood joined the university in 2009 working to develop programs that contribute to the personal growth and character development of Razorback student-athletes. Wood worked in a similar role at the ACC and is the current chair of the NCAA Student-Athlete Affairs Advisory Committee. He also spent a year at Wake Forest and at

the University of New Haven. Wood is a 1998 graduate of Sacred Heart University and was a three-year letterman in football. He earned his Master's Degree from Clemson in 2000. Wood and his wife Celia have a daughter, Eliana Jewel.

RAZORBACK SUPPORT SERVICES



ACADEMIC SERVICES

Recognizing the difficulty of balancing the demands of athletic competition at the highest level and completion of the rigorous academic standards of a Carnegie research-level university, the Razorback Athletic Department provides support services through both facilities and personnel to guide Arkansas student-athletes to their ultimate goal: University of Arkansas diploma.

The key components of the Student-Athlete Academic Support and Achievement (SAASA) are personal development, career development, academic tutoring, study hall facilities, class attendance monitoring and incentive awards recognizing academic achievement.

THE BOGLE ACADEMIC CENTER

There is no higher priority for the University of Arkansas Athletic Department than the academic progress of its scholarathletes. Thanks to the generous gift of Bob and Marilyn Bogle, the home of the Razorback Athletic Department's Student-Athlete Academic Support and Achievement program is the Bob and Marilyn Bogle Academic Center. The 15,000-square foot Bogle Academic Center is located in the east side of Donald W. Reynolds Razorback Stadium. Under the overall direction of Senior Associate Athletic Director Jon Fagg, the Bogle Academic Center houses the Arkansas Razorbacks Academic Support Program, the Razorback Office of Student Life and the Career Development Program.

Associate Athletic Director for Student-Athlete Support Services Melissa Harwood-Rom oversees the staff of professionals dedicated to directing student-athletes to reach their personal academic goals, and to do so in ways that balance their academic, athletic and personal lives.

STUDY HALL AND TUTORS

A quiet setting for uninterrupted study, the Bogle Academic Center provides three types of study hall space. The computer lab has more than 30 stations for individual computer-based study. An open study hall is available for group or individual study, and monitored by staff members of the SAASA. There are 17 individual study carrels that provide space for tutors to meet with student-athletes for individual instruction in specific subjects.


Each Razorback team sets its own criteria for study hall attendance. The use of tutors is a key element for academic success, allowing for individualized assistance and for reaching academic excellence in advanced subjects.

STUDENT-ATHLETE DEVELOPMENT

The mission of the Student-Athlete Development Office is to contribute to the personal growth and character development of Razorback student-athletes through holistic programming for success in life.

The Student-Athlete Development Office continues to expand its commitment to the offerings and opportunities in the following areas:

- * Academic Excellence
- * Athletic Excellence
- * Career Development and Graduate School Preparation
- * Community Service
- * Personal Development
- * Health and Wellness
- * Leadership and Character Development
- * Financial Planning



OUR GOALS

- * Provide the resources to support the academic progress toward intellectual development and graduation for our studentathletes.
- * Provide career development programs that will enable our student-athletes to develop and pursue career and life goals.
- * Engage our student-athletes in experiences involving the university, local, state, national, and global communities through services.
- * Support the development of a well-balanced lifestyle, decision-making skills, encouraging emotional well-being, and personal growth for our student-athletes.
- * Invest in the personal development of our student-athletes through various programs that enable them to be successful in the classroom, the community, and in their athletic activities.

The Student-Athlete Development Office coordinated more than 3,000 hours dedicated to service in Northwest Arkansas and worldwide. Razorback student-athletes worked with more than 80 agencies giving of their time and energy last season.

Razorback student-athletes took advantage of the Razorback Leadership Academy, the first of its kind in the SEC in 2010-11 as well. Student-athletes, coaches and staff were shown steps to become better leaders on their teams, in the classroom, in the workplace and in life.

Finally, student-athletes participated in Hogs in Transition, a program designed to help Razorbacks make the move to life after college and athletics. Student-athletes took part in career fairs, corporate office visits and interview training.

RAZORBACK SUPPORT SERVICES

COMPLIANCE

The University of Arkansas Department of Intercollegiate Athletics is proud to have your interest and support in the Razorbacks. The Razorback Athletics Compliance Office works hard to educate its student-athletes, coaches, staff and boosters on the rules and regulations mandated by the Southeastern Conference and the NCAA.

SEC and NCAA rules and regulations can be complex, and every situation is different. The Razorback Compliance Office makes every effort to disseminate information, and they encourage student-athletes, coaches, staff and boosters to contact them if there are questions.

The Razorback Athletics Department is proud of your support of the Razorbacks, but we caution you that inadvertent actions by our fans may jeopardize the department, current student-athletes or potential student-athletes.

MARKETING

The excitement of the University of Arkansas athletic teams continues to grow each season in the Southeastern Conference. Razorback football began a new era under head coach Bobby Petrino. Basketball coaches Mike Anderson and Tom Collen are bringing great excitement to Bud Walton Arena. Razorback baseball has witnessed an explosion of fans at Baum Stadium.

State-of-the-art facilities, the nation's best coaches and players and the greatest fans in college athletics come together for some of the most exciting events that take place in the state of Arkansas.

The Razorback marketing staff is a big part of the behindthe-scenes success of all 19 teams at the university. They assist in the branding of our image, getting information to our fans and helping to fill our venues.

Their work is evident in our stadiums, on the scoreboards and during pre-event, halftime and post-events. They work with sponsors, maintain the department's Facebook page and welcome new fans with creative ticket and suite packages.

The Razorback Marketing Office also handles the department's licensing and trademark guidelines making sure the fans get the Razorback quality they have come to expect.

SPIRIT SQUAD

Along with being a Razorback, serving as a Razorback cheerleader has a long tradition at the University of Arkansas. Currently, the Razorbacks have two squads, a Red and White, that inspire the crowds at all home sporting events.

Arkansas also has a dance team, the Razorback Pom Squad, which performs at halftime of many events. Members of the Pom Squad also serve at baseball games as RBI Girls. Arkansas has a team of uniformed mascots, led by the original Big Red, the Fighting Razorback. Sue E. joined the family along with kidsized Pork Chop in the late 1990s. Boss Hog is a 9-foot-tall inflatable mascot that rounds out the team.

Iean Nail serves as the coordinator for cheerleaders and mascots. She is assisted by Kraig Jimenez and Brooke Bailey. For more information on the cheer squads and tryouts, go to the Spirit Squad section of ArkansasRazorbacks.com.

SPORTS MEDICINE

The University of Arkansas Sports Medicine staff is committed to provide each Razorback student-athlete with state-of-theart medical care. The goal of our sports medicine program is to assist every student-athlete in staying healthy and injury free. The athletic training staff, in conjunction with our team physicians, will coordinate the delivery of professional and comprehensive preventative, treatment, rehabilitation, and counseling services.



RAZORBACK FOUNDATION, INC.

Performing the vital role of supporting the student-athletes at the University of Arkansas with financial support, the Razorback Foundation, Inc., is in its fourth decade of working alongside the athletic department to advance Razorback Athletics

The goal of the foundation is ensuring that the more than 460 student-athletes at Arkansas have the equipment, facilities and overall support to achieve the goals of graduation and athletic achievement.

The Foundation embarked on a new campaign "Answer the Call" for the 2011 football season

At the close of this campaign, approximately 2,600 new donors joined the Razorback Foundation. Every membership level saw an increase with a thirty percent increase in the top three classifications. The number of former letterwinners supporting the Razorback Foundation has grown to over 1,000, and with the recent hiring of head basketball coach Mike Anderson, membership numbers are expected to continue to in-





Harold Horton Executive Director



Norm DeBrivn Associate Director



Sean Rochelle Associate Director



Marvin Caston Assistant Director



Jessica Dorrell Assistant Director



Stacy Allen Receptionist



Chief Financial Officer



Charlotte Faucette Member Relations



Jackie Rollins Chief Financial Officer



Debbie Scoggin Member Relations Member Relations



The Foundation, officially incorporated and relocated off campus in 1988, has helped provide financial aid for the construction of the Broyles Athletic Center (football and administrative offices), Charlie Baum Stadium at George Cole Field (baseball), John McDonnell Field (outdoor track and field), Randal Tyson Track Center (indoor track and field), Dills Indoor Tennis Center, the George M. Billingsley Tennis Center (outdoor), Donald W. Reynolds Razorback Stadium (football) and has already begun fundraising efforts for several of the Capital Campaign Master Plan facilities.

MISSION STATEMENT

The stated mission of the Razorback Foundation, Inc., is to support the athletic endeavors of the University of Arkansas Ra-

The Foundation assists our student-athletes by providing for scholarships, facilities and various programs that enable them to realize their dreams of achieving a quality college education while participating in athletics on a nationally competitive level.

MEMBERSHIP LEVELS

The opportunity to participate in the annual fund giving to the Razorback Foundation, Inc., has several levels, beginning at the \$50 Razorback level and continuing up to Broyles-Matthews Scholarship Platinum (\$20,000 or more). For more information about levels of giving and benefits, please visit the foundation's website at RazorbackFoundation.com.



FRANK BROYLES

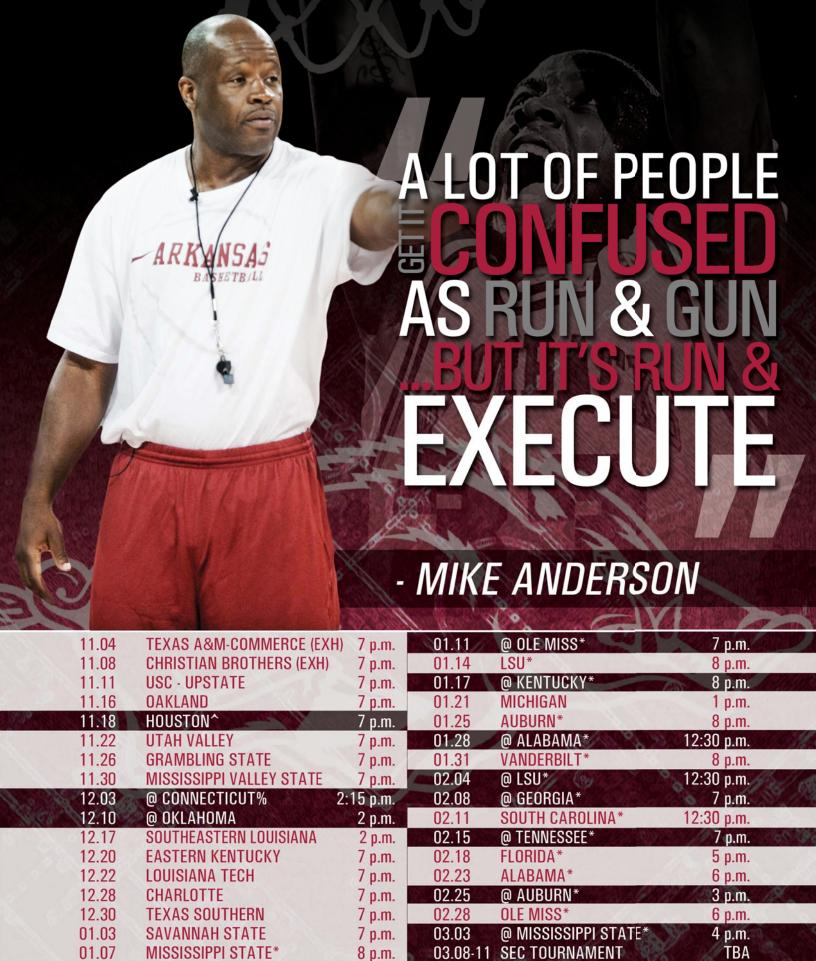
Athletic Director Emeritus

J. Frank Broyles and long-time assistant, Donita Ritchie, joined forces with the Razorback Foundation in 2008 and are instrumental in all facets of the fundraising process. Coach Broyles closed out a 50-year career of service to the university and now offers consultation and expertise for various fundraising opportunities, facility planning and donor relations.



Admin. Asst. to Frank Broyles





ALL TIMES CENTRAL & SUBJECT TO CHANGE | HOME GAMES IN CARDINAL

^ GAME PLAYED AT VERIZON ARENA IN NORTH LITTLE ROCK, ARK. | % SEC/BIG EAST CHALLENGE | *SOUTHEASTERN CONFERENCE GAME